

NAGRANTB 90 - 20SKBTRUK-DOEWR90 - 042

Poços de Caldas Report No. 2

Mineralogy, petrology and geochemistry of the Poços de Caldas analogue study sites, Minas Gerais, Brazil.

I. Osamu Utsumi uranium mine

JANUARY 1991

An international project with the participation of Brazil, Sweden (SKB), Switzerland (NAGRA), United Kingdom (UK DOE) and USA (US DOE). The project is managed by SKB, Swedish Nuclear Fuel and Waste Management Co.

Mineralogy, petrology and geochemistry of the Poços de Caldas analogue study sites, Minas Gerais, Brazil.

I. Osamu Utsumi uranium mine

N. WABER¹, H.D. SCHORSCHER², T. PETERS¹

¹Mineralogisch-Petrographisches Institut, Universität Bern, Baltzerstrasse 1, 3012 Bern (Switzerland).

²Universidade de São Paulo, Instituto de Geociências-DMP., C.P. 20.899, 01498 São Paulo (Brazil).

Abstract

The lithology of the Osamu Utsumi mine is composed mainly of a sequence of volcanic and subvolcanic phonolites and nepheline syenite intrusions similar to those of the Poços de Caldas caldera complex; volcanic breccia pipes about 80 m in diameter also occur, characterised by U-Th-Zr-REE mineralisation concentrated in the matrix. A strong hydrothermal alteration, related to the formation of the breccias, has resulted in the potassic alteration and pyritisation of the phonolites and syenites, with a low-grade mineralisation of disseminated pitchblende. The potassic alteration has transformed all feldspars into pure potash feldspars, nepheline into illite and kaolinite, and clinopyroxenes, which are the primary REE-bearers, into mixtures of TiO₂-rich minerals, clay minerals and pyrite. The enrichment of K, S, U, Th, Pb, Rb, Ba and Mo was accompanied by a strong depletion in Ca, Na, Mg and Sr. Fluid inclusion data indicate temperatures around 250°C and a KCl-H₂O mixture with approximately 7 wt.% KCl for the hydrothermal fluids. For fluids in the breccia pipes that transported additional Zr, Hf and F, the inclusions indicate boiling and give temperatures of 210°C with 40-45 wt. % KCl for a KCl-NaCl-H₂O brine containing FeSO₄ and KF. Ultramafic dykes (dated to 76 Ma) with carbonatitic affiliation put a younger age limit on the hydrothermal event.

As a result of supergene weathering below a lateritic soil cover 20 to 40 m thick and a saprolite zone 15 to 60 m thick, the pyrites in the rocks have been oxidised to varying depths of 80 to 140 m below surface, resulting in a redox front marked by a contrasting colour change in the rock from oxidised (yellow/buff) to reduced (grey/green) rock. In the vicinity of water-bearing fissures these redox fronts have penetrated to greater depths. Due to mobilisation in the oxidised zone and precipitation immediately below the redox front, a secondary pitchblende mineralisation, partly occurring as nodules associated with

i

secondary pyrite, has been developed. This secondary pyrite is sometimes related with CdS and has a & of -13 \odots compared to & values of -3.63 to +1.24 \odots for hydrothermal pyrites; the low & values of the former the attributed to bacterial action. In the immediate vicinity of the redox front, dissolution of the potash feldspar becomes apparent and the kaolinite content begins to increase. The marked colour change at the redox front is caused by the presence of hydrous ferric oxides that, with time, evolve from amorphous Fe-hydroxides to goethite and hematite. On the oxidised side alunite-jarosite minerals are frequent. The porosity increases by 5 to 8% (almost doubled) at the redox front.

Gibbsite is present when potash feldspar has been removed at the saprolite-laterite contact. Many of the REEs are associated with phosphate-rich clays (including the crandallite group minerals) and seem to be hardly mobilised by the oxidising weathering fluids. Only a slight general loss of REEs was observed between oxidised and reduced rock, with the degree of loss being greater for the light REEs. Certain indications of a fractionation of Ce and Eu from the other REEs are present.

Zusammenfassung

Die Lithologie der Osamu Utsumi Mine ist im wesentlichen bestimmt durch eine Folge von vulkanischen und subvulkanischen Phonoliten und Nephelin-Syenit-Intrusionen, ähnlich wie diejenigen im übrigen Poços-de-Caldas-Caldera-Komplex. Es existieren auch vulkanische Brekzien-Schlote von etwa 80 m Durchmesser, die durch U-Th-Zv-SEE-Mineralisationen in der Matrix charakterisiert sind. Eine starke hydrothermale Umwandlung, die mit der Bildung der Brekzien zusammenhängt, führte zu einer K-Umwandlung und Pyritisierung der Phonolite und Syenite sowie zu einer schwachen Mineralisierung mit feinverteilter Pechblende. Die K-Umwandlung führte alle Feldspäte in reine K-Feldspäte über, desgleichen Nephelin in Illit und Kaolinit sowie Klinopyroxene (als primäre Träger der SEE) in Mischungen von TiO₂-reichen Mineralien, Tonmineralien und Pyrit. Die Anreicherung von K, S, U, Th, Pb, Rb, Ba und Mo war gekoppelt mit einer Verarmung an Na, Ca, Mg und Sr. Flüssigkeitseinschlüsse deuten auf Temperaturen um 250°C und KCl-H2O-Mischungen mit etwa 7 Gew.% KCl für die hydrothermalen Lösungen. Für die Fluide in den Brekzien-Schloten, die zusätzlich Zr, Hf und F transportierten, deuten die Einschlüsse auf Sieden bei 210°C und KCl-Gehalte von 40-45 Gew.% in einer KCl-NaCl-H₂O-Lösung, die auch FeSO₄ und KF enthält. Ultrabasische, karbonatitische Gänge (datiert auf 76 Ma) liefern eine untere Altersgrenze für die hydrothermale Phase.

Als Ergebnis einer deszendenten Verwitterung unter einer tonigen Erdschicht von 20-40 m und einer Saprolitzone von 15-60 m wurde der Pyrit in den Gesteinen bis zu variablen Tiefen von 80-140 m unter der Oberfläche oxidiert. So entstand eine Redoxfront, die durch einen auffälligen Farbwechsel von oxidiertem (gelb/ocker) zu reduziertem (grau/grün) Gestein gekennzeichnet ist. Im Bereich wasserführender Klüfte drangen diese Redoxfronten in grössere Tiefen vor. Durch Auflösung in der oxidierten Zone und Abscheidung unmittelbar unter der Redoxfront entstand eine sekundäre Pechblende-Mineralisation, z.T. als Knollen in Verbindung mit sekundärem Pyrit. Dieser sekundäre Pyrit ist manchmal vergesellschaftet mit CdS und hat ein SS von -13 ‰ verglichen mit SS-Werten von -3.63 bis +1.24 ‰ für hydrothermale Pyrite. Der niedrige δS-Wert von -13 ‰ deutet auf bakterielle Prozesse. In unmittelbarer Nähe der Redoxfront wird die Auflösung von K-Feldspat und die Zunahme des Kaolinitgehaltes beobachtet. Der auffällige Farbwechsel an der Redoxfront wird durch amorphe, hydratisierte Ferrihydroxide erzeugt, die mit der Zeit zu Goethit und Hämatit umgewandelt werden. Auf der oxidierten Seite sind Alunit-Jarosit-Mineralien häufig. Die Porosität steigt von 5 auf 8 % an der Redoxfront.

sekundäre Pyrit ist manchmal vergesellschaftet mit CdS und hat ein δ S von -13 ‰ verglichen mit δ S-Werten von -3.63 bis +1.24 ‰ für hydrothermale Pyrite. Der niedrige δ S-Wert von -13 ‰ deutet auf bakterielle Prozesse. In unmittelbarer Nähe der Redoxfront wird die Auflösung von K-Feldspat und die Zunahme des Kaolinitgehaltes beobachtet. Der auffällige Farbwechsel an der Redoxfront wird durch amorphe, hydratisierte Ferrihydroxide erzeugt, die mit der Zeit zu Goethit und Hämatit umgewandelt werden. Auf der oxidierten Seite sind Alunit-Jarosit-Mineralien häufig. Die Porosität steigt von 5 auf 8 % an der Redoxfront. Gibbsit ist vorhanden, wenn der K-Feldspat am Saprolit-Laterit-Kontakt verschwunden ist. Eine Anzahl der SEE sind an phosphatreiche Tone (einschliesslich der Crandallit-Mineralien) gebunden und werden durch die oxidierenden Lösungen kaum mobilisiert. Nur ein geringer allgemeiner Verlust an SEE zwischen oxidiertem und reduziertem Gestein wurde beobachtet, wobei der Verlust für die leichten SEE grösser ist. Es existieren einige Hinweise auf eine Fraktionierung von Ce und Eu von den anderen SEE.

1.44

1000.8

. .

Résumé

Les roches de la mine d'uranium de Osamu Utsumi sont constituées principalement de la même séquence volcanique et subvolcanique que celle du complexe de caldera de Poços de Caldas, caractérisée par des intrusions de phonolites et syénites néphélitiques. On y trouve aussi des brèches de cheminée volcanique d'environ 80 m de diamètre, dont la matrice est concentrée en minéraux U-Th-Zr-TRs(Terres rares). Une forte phase hydrothermale, liée à la formation des brèches, a produit une altération potassique et une pyritisation des phonolites et syénites, ainsi qu'une minéralisation de faible degré de pechblende disséminée. L'altération potassique a transformé tous les feldspaths en purs feldspaths potassiques, la néphéline en illite et kaolinite, et les clinopyroxènes, qui sont les supports primaires des TRs, en mélanges riches en TiO2, minéraux argileux et pyrite. L'enrichissement en K, S, U, Th, Pb, Rb, Ba et Mo a été accompagné d'un fort appauvrissement en Ca, Na, Mg et Sr. Les données des inclusions fluides indiquent que les fluides hydrothermaux possédaient une température d'environ 250°C et se composaient d'une mixture d'eau et d'environ 7 % de KCl, en pourcentage pondéral. Quant aux fluides hydrothermaux dans les brèches de cheminée, qui véhiculaient encore du Zr, Hf et F, ils devaient bouillir sous des températures d'environ 210°C, et se composaient d'une saumure eau-KCl-NaCl contenant du FeSO4 et du KF, avec 40 à 45 % en poids de KCl. Des filons ultramafiques d'affiliation carbonatitique, datés à 76 m.a., permettent de situer la fin de la phase hydrothermale.

Sous une couverture latéritique de 20 à 40 m d'épaisseur et une zone altérée de 15 à 60 m d'épaisseur, les pyrites ont subi une altération secondaire par oxydation jusqu'à des profondeurs de 80 à 140 m. Le front redox est marqué par une couleur de roche passant du jaune-ocre au gris-vert. Au voisinage des fissures aquifères, le front redox atteint de plus grandes profondeurs. La mobilisation minérale dans la zone oxydée et la précipitation juste en dessous du front redox a produit une minéralisation secondaire. Cette dernière, parfois liée à du Cd, présente un rapport δS de -13 ‰, alors que les pyrites hydrothermales ont un rapport δS de -3.63 à +1.24 ‰. La faible valeur du premier rapport est attribuée à une action bactérienne. Au voisinage immédiat du front redox, la dissolution des feldspaths potassiques devient visible, et la teneur en kaolinite commence à augmenter. Le changement de couleur au front redox est causé par la présence d'oxydes hydreux de fer qui, avec le temps, se transforment d'hydroxydes amorphes de fer en goethite et hématite. Du côté oxydé du front, on trouve fréquemment de l'alun et de la jarosite. Au front redox, la porosité passe de 5 à 8 % (presque doublée).

On trouve de la gibbsite au contact latérite-roche altérée, lorsque les feldspaths potassiques ont été éliminés. Beaucoup des TRs sont associées à des argiles riches en phosphates, comprenant aussi les minéraux du groupe crandallite. Ces TRs semblent difficilement mobilisables par les fluides d'altération oxydants. On n'a observé qu'une légère décroissance des teneurs en TRs de la roche oxydée à la roche réduite, la décroissance étant toutefois plus marquée pour les Terres Rares légères. Il y a certains indices d'une séparation de Ce et Eu des autres TRs.

Preface

The Poços de Caldas Project was designed to study processes occurring in a natural environment which contains many features of relevance for the safety assessment of radioactive waste disposal. The study area, in the State of Minas Gerais, Brazil, is a region of high natural radioactivity associated with volcanic rocks, geothermal springs and uranium ore deposits. It contains two sites of particular interest on which the project work was focussed: the Osamu Utsumi uranium mine and the Morro do Ferro thorium/rare-earth ore body. The first site is notable in particular for the prominent redox fronts contained in the rock, while Morro do Ferro was already well-known as one of the most naturally radioactive locations on the surface of the Earth, owing to the high thorium ore grade and the shallow, localised nature of the deposit.

The features displayed by these two sites presented the opportunity to study a number of issues of concern in repository performance assessment. The four objectives set after the first-year feasibility study were:

- 1. Testing of equilibrium thermodynamic codes and their associated databases used to evaluate rock/water interactions and solubility/speciation of elements.
- 2. Determining interactions of natural groundwater colloids with radionuclides and mineral surfaces, with emphasis on their role in radionuclide transport processes.
- 3. Producing a model of the evolution and movement of redox fronts, with the additional aim of understanding long-term, large-scale movements of trace elements and rare-earths over the front (including, if possible, natural Pu and Tc).
- 4. Modelling migration of rare-earths (REE) and U-Th series radionuclides during hydrothermal activity similar to that anticipated in the very near-field of some spent-fuel repositories.

The project ran for three and a half years from June 1986 until December 1989 under the joint sponsorship of SKB (Sweden), NAGRA (Switzerland), the Department of the Environment (UK) and the Department of Energy (USA), with considerable support from a number of organisations in Brazil, notably Nuclebrás (now Urânio do Brasil). The first-year feasibility study was followed by two and a half years of data collection and interpretation, focussed on the four objectives above. This report is one of a series of 15, summarising the technical aspects of the work and presenting the background data. A complete list of reports is given below. Those in series A present data and interpretations of the sites, while those in series B present the results of modelling the data with performance assessment objectives in mind. The main findings of the project are presented in a separate summary (no. 15).

The work presented in this report is a detailed description of the mineralogy, geochemistry and uranium ore genesis of the Osamu Utsumi mine, which forms the basis for many of the modelling calculations and interpretations, with direct input into all four major objectives.

Poços de Caldas Project Report Series


Series A: Data, Descriptive, Interpretation

Report No.	Topic	Authors (Lead in Capitals)
1.	The regional geology, mineralogy and geochemistry of the Poços de Caldas alkaline caldera complex, Minas Gerais, Brazil.	SCHORSCHER, Shea.
2.	Mineralogy, petrology and geochemistry of the Poços de Caldas analogue study sites, Minas Gerais, Brazil. I: Osamu Utsumi uranium mine.	WABER, Schorscher, Peters.
3.	Mineralogy, petrology and geochemistry of the Poços de Caldas analogue study sites, Minas Gerais, Brazil. 11: Morro do Ferro.	WABER.
4.	Isotopic geochemical characterization of selected nepheline syenites and phonolites from the Poços de Caldas alkalinc complex, Minas Gerais, Brazil.	SHEA.
5.	Geomorphological and hydrogeological features of the Poços de Caldas caldera and the Osamu Utsumi mine and Morro do Ferro analogue study sites, Brazil.	HOLMES, Pitty, Noy.
б.	Chemical and isotopic composition of groundwaters and their seasonal variability at the Osamu Utsumi and Morro do Ferro analogue study sites, Poços de Caldas, Brazil.	NORDSTROM, Smellie, Wolf.
7.	Natural radionuclide and stable element studies of rock samples from the Osamu Utsumi mine and Morro do Ferro analogue study sites, Poços de Caldas, Brazil.	MacKENZIE, Scott, Linsalata, Mickeley, Osmond, Curtis.
8.	Natural series radionuclide and rare-earth element geo- chemistry of waters from the Osamu Utsumi mine and Morro do Ferro analogue study sites, Poços de Caldas, Brazil.	MIEKELEY, Coutinho de Jesus, Porto da Silveira, Linsalata, Morse, Osmond.

Report No.	Торіс	Authors (Lead in Capitals)
9.	Chemical and physical characterisation of suspended particles and colloids in waters from the Osamu Utsumi mine and Morro do Ferro analogue study sites, Poços de Caldas, Brazil.	MIEKELEY, Coutinho de Jesus, Porto da Silveira, Degueldre.
10.	Microbiological analysis at the Osamu Utsumi mine and Morro do Ferro analogue study sites, Poços de Caldas, Brazil.	WEST, Vialta, McKinley.
1.	Testing of geochemical models in the Poços de Caldas analogue study.	BR UNO, Cross, Eikenberg, McKinley, Read, Sandino, Sellin.
11.	analogue study.	Eikenberg, McKinley, Read, Sandino, Sellin.
12.	Testing models of redox front migration and geo- chemistry at the Osamu Utsumi mine and Morro do Ferro analogue study sites, Poços de Caldas, Brazil.	Ed: McKINLEY, Cross, Haworth, Lichtner, MacKenzie, Moreno, Neretnieks, Nordstrom,
12.	chemistry at the Osamu Utsumi mine and Morro do	Cross, Haworth, Lichtner, MacKenzie, Moreno, Neretnieks,
12.	chemistry at the Osamu Utsumi mine and Morro do	Cross, Haworth, Lichtner, MacKenzie, Moreno, Neretnieks, Nordstrom, Read, Romero, Scott, Sharland,

15.	The Poços de Caldas Project: Summary and implications	
	for radioactive waste management.	

CHAPMAN, McKinley, Shea, Smellie.



Contents

		page
Abstrac	t .	i
Preface		vii
1.	Introduction	1
2.	Geological setting	1
3.	Analytical methods	7
4.	Borehole description and sampling	9
5.	Host rock mineralogy and geochemistry	10
5.1.	Petrography, mineralogy and mineral chemistry	11
5.1.1.	Phonolitic rocks	11
5.1.1.1.	Modal composition	13
5.1.1.2.	Porosity measurements	13
5.1.1.3.	Hydrothermal mineral assemblage	17
5.1.1.4.	Mineralisation assemblages	20
5.1.1.5.	Fluid inclusions	25
5.1.1.6.	Clay mineralogy	28
5.1.2.	Nepheline sygnites	32
5.1.2.1.	Modal content	32
5.1.2.2.	Hydrothermal assemblage	33
5.1.2.3.	Mineralisation assemblage	34
5.1.2.4.	Clay mineralogy	34
5.1.3.	Breccia bodies	36
5.1.3.1.	Nepheline syenite fragments	37
5.1.3.2.	Phonolitic fragments	38
5.1.3.3.	Breccia matrix	38
5.1.4.	Oxidised zone	44
5.1.4.1.	Modal content	46
5.1.4.2.	Porosity measurements	46
5.1.5.	Weathering cover	47
5.1.5.1.	Saprolite	48
5.1.5.2.	Laterite	49
5.1.5.3.	Modal content	50
5.1.5.4.	Porosity measurements	50
5.1.5.5.	Mineralogy	50
5.2.	Geochemistry	59
5.2.1.	Phonolites	59
5.2.1.1.	Major elements	68
5.2.1.2.	Trace elements	69 76
5.2.1.3.	Rare-earth elements (REEs)	76 82
5.2.2.	Nepheline syenites	84 82
5.2.2.1.	Major elements	82 87
5.2.2.2.	Trace elements	87
5.2.2.3.	Rare-earth elements	87 90
5.2.3.	Breccia bodies	90 90
5.2.3.1.	Major elements	90 95
5.2.3.2.	Trace elements	95 95
5.2.3.3.	Rare-earth elements	99 99
5.2.4.	Weathering cover	77


			page
6.	Fracture mine	eralogy	108
6.1.		n of selected water-bearing fractures	108
7.	Ultramafic la	mprophyres	115
7.1.		hy and mineralogy	116
7.1.1.		pite-bearing ultramafic lamprophyre	116
7.1.2.	"Carbo	nate-apatite" ultramafic lamprophyre	121
7.2.	Geochemi		123
7.2.1.	Major e	elements	123
7.2.2.	Trace e	lements	125
8.	Uranium min	eralisation	128
8.1.	Mineralog	y and mineral chemistry	128
8.1.1.		hermal hypogene mineralisation	128
8.1.2.		ene mineralisation	129
8.2.	Geochemi	stry	131
9.	Redox fronts		131
9.1.	Mineralog	y	134
9.2.	Autoradio	graphy	138
9.3.	Porosity		138
9.4.	Geochemi	stry	142
10.	Discussion		153
10.1.		e alteration	154
10.2.	Supergene	alteration	157
11.	Acknowledge	ments	158
12.	References	·	159
13.	Plates		165
	APPENDICI	ES:	
	Appendix 1:	Mineralogical, geochemical and sulphur isotope	
		studies of selected pyrite samples and pyrite	
		generations from the Osamu Utsumi mine site,	
		Poços de Caldas, Brazil	173
	Appendix 2:	Selective phase extraction analyses on four rock	
		samples from the Osamu Utsumi mine site,	
		Poços de Caldas, Brazil	225
	Appendix 3:	Mineral chemistry studies of rocks from the	
		Osamu Utsumi uranium mine, Poços de Caldas, Brazil	249
	Appendix 4:	Whole-rock geochemical data and geochemical	
	.,	profiles of boreholes F1, F3 and F4	321
	Appendix 5:	Mineralogy of borehoie F4	361
	Appendix 6:	Mineralogy and geochemistry of redox front I (RFI)	409
	Appendix 7:	Detailed geological logs of boreholes F1, F3 and F4	485

Abbreviations

LAT	-	laterite
SAP	-	saprolite
LPh	-	leucocratic phonolite
VLPh	-	volcanic leucocratic phonolite
CpxPh	-	clinopyroxene-bearing phonolite
PlcPh	-	pseudoleucite-bearing phonolite
PlcCpxPh	-	pseudoleucite-clinopyroxene-bearing phonolite
NeS	-	nepheline syenite xenolith
VBr	-	volcanic breccia
UMD	-	ultramafic dyke (lamprophyre)
PhD	~	phonolite dyke
PL	-	phlogopite-bearing lamprophyre
RF	-	redox front
ox.	~	oxidised
red.		reduced
a.	~	argillic
Ь.	-	brecciated
f.		fractured
1.	-	leached
m.	-	mineralised
vm.	-	vein mineralisation
red	_	red
br	-	brown
whi	~	white
yel	-	yellow
gre	~	green

Analysed Sample Series F4-353

Ns	-	nepheline syenite xenolith
VB	-	volcanic breccia
PhD	_	phonolite dyke



1. Introduction

The Osamu Utsumi uranium deposit is located 15 km to the south of the city of Poços de Caldas in the state of Minas Gerais, Brazil (Fig. 1). It is closely related to a circular internal structure positioned within the larger ring structure of the Poços de Caldas Alkaline Complex (Almeida Filho and Paradella, 1977). This ring structure is of Mesozoic age and comprises a suite of alkaline volcanic, subvolcanic and plutonic rocks, generally containing whole-rock concentrations of U, Th and rare-earth elements (REEs) typical for alkaline rocks. Regional postmagmatic (deuteric) hydrothermal alteration of the complex resulted in widespread pervasive argillation and zeolitisation of the rocks. Some mobilisation and concentration of U, Th and REEs probably also occurred at this stage (Schorscher and Shea, this report series; Rep. 1). Subsequently, several different hydrothermal events of local extent, related to the formation of volcanic breccia pipes, led to the formation of a number of radioactive anomalies of economic importance.

In the Osamu Utsumi mine area, extensive prospecting began in 1971 and, six years later, open-pit mining activity commenced; processing of uranium into yellow cake began in 1982. With some short interruptions, the production of uranium continued until 1988 when, for economic reasons, mining activities were finally stopped.

2. Geological setting

The Osamu Utsumi open-pit mine covers an area of about two square kilometres located in the rounded hilly landscape surrounding Poços de Caldas (see Plates 1 and 2). Drainage of the area is controlled by a network of small, shallow valleys which discharge into the main valley heading towards the north-north-west. This valley crosses the northern part of the mine area. The uranium deposit is defined by a primary low-grade disseminated U-Zr (REE-Mo)-mineralisation and a high-grade stockwork vein Zr-REE-U-Th-Mo mineralisation emplaced in various host rocks that have been altered by hydrothermal solutions in a roughly concentric zonal pattern. In the literature these host rocks are described as "potassic rocks" to stress their main geochemical characteristic (Utsumi, 1971; Oliveira, 1974; Gorsky and Gorsky, 1974; Almeida Filho and Paradella, 1977; Ulbrich, 1984). They consist of a suite of hydrothermally and metasomatically altered (fenitised) intrusive bodies and flows of volcanic to subvolcanic phonolites, varying in their proportions of mafic minerals, and nepheline syenites. The

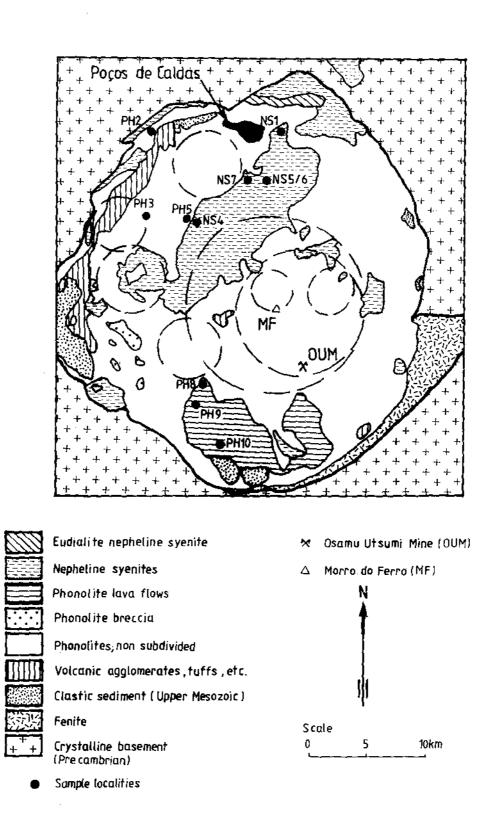


Figure 1. A simplified geological map (after Ellert et al., 1959, and Almeida Filho and Paradella, 1977) of the Poços de Caldas caldera showing the location of all the regional nepheline syenite (NS) and phonolite (PH) samples. Circular features within the caldera are mainly derived from topographic analysis.

hydrothermal alteration and the primary mineralisation are closely related to the intrusion of two major breccia pipes. Late-stage lamprophyric dykes crosscut all rock units, including the breccia pipes, remaining unaffected by these hydrothermal events.

Intense weathering under semi-tropical conditions has resulted in a lateritisation of the uppermost exposed rock, and in a secondary supergene enrichment of uranium along redox fronts, assumed to be the result of downward migrating oxidising groundwaters (Fig. 2). These redox fronts are observed as a marked colour change from reddish-brown to bluish-grey and the transition is sharp, in the order of a few millimetres. The reddish-brown colouration results from the deposition of hydrous ferric oxides. The redox fronts extend to variable depths, following deeply plunging fracture zones and heterogeneities in physical rock properties. The secondary enrichment of uranium on the reduced side of a redox front is very much restricted in its dimensions and occurs adjacent to the front over a distance of a few centimetres to decimetres at the most. The degree of weathering is strongly dependent on the intensity of the hydrothermal alteration and the textural and physical properties of the underlying rock types. A present-day vertical profile within the mine area displays a lateritic cover (including the top soil horizon), followed by a saprolitic horizon, the oxidised hydrothermally altered rock and, finally, the reduced, hydrothermally altered rock (Fig. 3).

For mining activity, the Osamu Utsumi mine has been subdivided into three different areas corresponding to ore bodies A, B and E shown in Figure 4. The ore bodies differ primarily in the type and grade of mineralisation and less in their main geological characteristics (Miranda Filho, 1983; Magno Jr., 1985).

The predominant rock in ore body A is a clinopyroxene-bearing phonolite associated with a leucocratic phonolite and a pseudoleucite-phonolite. A suite of volcanic breccia pipes have intruded these rocks along an old fault system (Miranda Filho, 1983), causing intense fracturing and alteration of the country rocks. The major volcanic breccia pipes have a diameter of about 15 m and intrude the overlying rocks in a near-vertical direction (Fraenkel *et al.*, 1985). Intense brecciation of the country rock induced by these breccia pipes took place over several tens of metres. Late-stage ultramafic lamprophyric dykes not affected by the hydrothermal alteration crosscut the whole lithology. Primary mineralisation mainly occurs within and in the near-vicinity of the volcanic breccia pipes. In contrast, secondary mineralisation along the redox fronts is poorly developed.

Ore body B has a more complex lithology, being composed of nepheline syenites, leucocratic phonolites, clinopyroxene-bearing phonolites and pseudoleucite-phonolites. The intrusion of a major breccia pipe, accompanied by a suite of small-sized breccia pipes, has altered all these rocks to varying degrees of intensity. The major breccia pipe is less

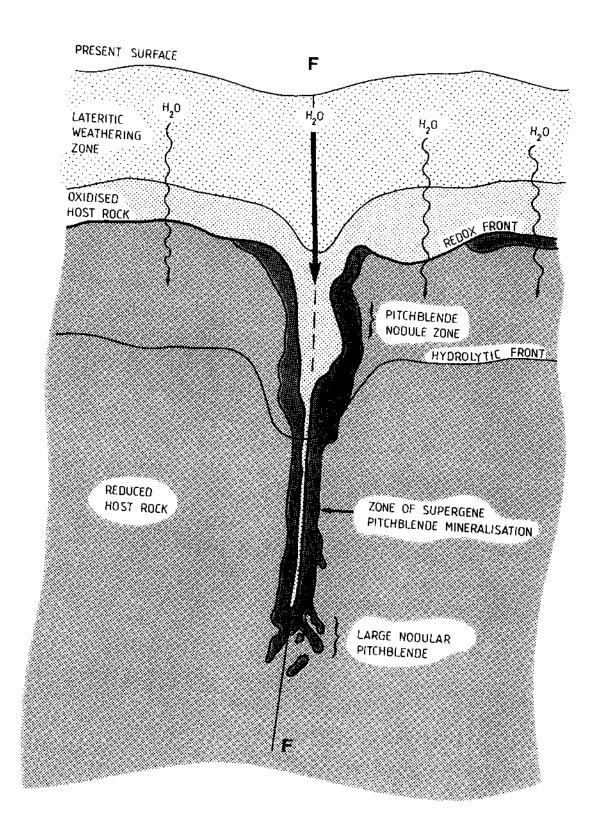
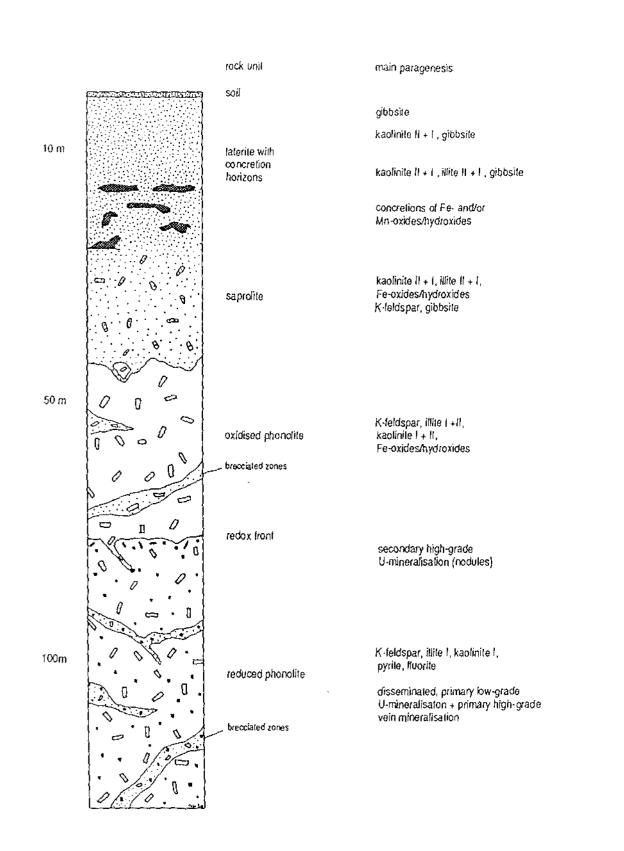
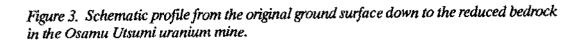


Figure 2. Schematic cross-section from the Osamu Utsumi mine showing the sequence of oxidation with depth, accompanied by supergene uranium mineralisation along the redox front and at greater depths marginal to the conductive fracture zone (F). (After Urânio do Brasil; unpublished report).








Figure 4. Osamu Utsumi mine showing the main geological subdivisions, the borehole locations, the groundwater sampling points and the surface exposure rock sampling profiles.

well defined compared to the ones in ore body A and intense brecciation of the country rock occurs to a much larger extent. A well-developed primary vein-type mineralisation dominates, although a similar disseminated mineralisation also occurs to a much more widespread extent than in ore body A. Secondary mineralisation along the redox front is better developed than in ore body A, but is still less intense than in ore body E.

In ore body E, leucocratic phonolites of volcanic and subvolcanic origin and clinopyroxene-bearing phonolites are the predominant rock types. A true volcanic breccia pipe is, however, missing, although the rocks are brecciated to varying degrees. Primary impregnation of the rocks occurred along a complex fracture system and led to a disseminated, medium-grade mineralisation accompanied by a strong vein-type mineralisation. Here, the secondary enrichment along the redox front is best developed, reaching values of up to 2.5 wt.% uranium oxide.

3. Analytical methods

X-ray diffraction (XRD) was used for whole-rock mineral determination and the $<2\mu$ fraction for clay mineral identification. Whole-rock modal content analyses were carried out with a Philips PW1729 diffractometer on a random orientated powder sample using LiF as an internal standard. Using internal calibration curves allowed the quantitative determination of quartz, alkali feldspar, albite, calcite and dolomite with an accuracy of ± 3 wt.%. The internal calibration allows the estimation of the sum of wt.% minerals as compared to 100 wt.%. The difference between the two is then the amount of accessories and sheet silicate minerals. Minerals not detected by this method (amounts of less than about 3 wt.%) were estimated from thin section and verified by pointcounting.

For clay mineralogy investigations, the $<2\mu$ clay fraction was separated through sedimentation of the crushed rock material in an Atterberg cylinder; this procedure was repeated three times. The clay fraction was treated with 2n HCl and saturated with Ca²⁺. A suspension (clay + solution) was then placed on a glass slide and allowed to evaporate in order to obtain orientated samples. Three preparations were done on each sample (air-dried, glycolated and heated to 550°C) and all were analysed on a Philips APDsystem (PW1710) with monochromatic CuK α -radiation. Clay mineral abundance was estimated using the intensity ratios of the corresponding basal reflections. This method allows only a semi-quantitative determination of the clay mineral content due to variations in crystallinity and mineral chemistry. Illite-crystallinity was determined to estimate the temperature of formation according to the method of Kübler (1968); a smaller set of samples was corrected according to the methods proposed by Środoń (1980, 1984).

Trace mineral identification was performed using a Guinier camera with FeK_{α} radiation.

Mineral chemical analysis (Appendix 3) was performed on an ARL-SEMQ microprobe equipped with 6 crystal spectrometers and an energy-dispersive system (EDS). Raw data were corrected for beam current drift, dead-time and background (COMIC-ED; Sommerauer, 1981). Final data reduction was performed with a ZAF-correction (EMMA-5/1-86).

Bulk chemical composition (Appendix 4) was determined by automated X-ray fluorescence (XRF) spectrometry on a Philips PW1400 system. Major elements were corrected on-line and trace elements were corrected according to the method of Nisbet *et al.* (1979), modified by Reusser (1986, XRF-System V-86). Glass pellets of fused rock powder mixed with $Li_2B_4O_7$ in the ratio 5:1 were used to determine major elements, and pressed rock powder pills were used for trace elements. Several samples were analysed for U and Th using a manual XRF-system (Philips PW1410) with internal calibration based on international standards. The advantage of this method compared to the routine analytical XRF-method is the lower detection limit (1 ppm) for U and Th, coupled with better accuracy at low concentrations.

Sulphur and CO₂ were determined by coulometric methods (Coulomat 702).

Atomic absorption was used to determine Cd using a VARIAN SpectrAA300spectrometer with a graphite tube atomiser (GTA-96).

Scanning electron microscope (SEM) investigations were performed on a CamScan S4 microscope equipped with an energy-dispersive system (Tracor Norton TN 5600). Both secondary and backscatter electron methods were used.

Fluid inclusion analysis was performed on polished sections $(100\mu$ in thickness) using microthermometric methods on a LEITZ microscope equipped with a FLUID INC. adapted USGS gas-flow heating-freezing stage. With this system it is possible to measure temperatures in the range of -180°C to 700°C.

Cathodoluminescence investigations were carried out with a hot cathode instrument with directly heated tungsten filament (Ramseyer *et al.*, 1989). Work conditions were 70 keV and 30 Amps, with exposure times varying from 30 to 240 seconds.

Bulk density (ρ) measurements were also made. The samples were first dried, weighed and coated with molten paraffin wax, followed by immersion in mercury to measure their displaced volume. This method produces errors in the range of 2%. Average grain density (ρg) was determined using He-gas in a Multipycnometer. Total porosity (P) was calculated from grain density and bulk density according to the formula $P = (1-\rho/\rho g) \cdot 100$.

REE and selected trace element analyses were performed by Inductively-Coupled Plasma Mass Spectrometry (ICP-MS) at the Scottish Universities Reactor Research Centre (S.U.R.R.C.) at East Kilbride, Scotland (see MacKenzie *et al.*, this report series; Rep. 7).

4. Borehole description and sampling

Five deep boreholes (F1 to F5) were drilled in the Osamu Utsumi mine (Fig. 4). Drillcore logging and sampling of boreholes F1, F3 and F4 was carried out immediately following core extraction at the drill-site (Appendix 7); borehole F5 was percussiondrilled and used only for groundwater sampling.

Borehole F1 (mine coordinates 9-1WC11) was drilled vertically in ore body E from level 9 of the mine (1324 m.a.s.l.) down to a depth of 126 m. The drillcore consisted mainly of oxidised and reduced volcanic and subvolcanic leucocratic phonolites. Redox fronts were encountered at three different depths in the borehole (34 m, 42 m and 67 m), the two deeper fronts being clearly fracture-related. A strong secondary U-mineralisation was present at the 42 m front.

Borehole F2 (mine coordinates 9-1VC24) was located some 30 m away from borehole F1 and reached a depth of 60 m. It was drilled in the same rock suite as F1, although here the phonolites were more intensely brecciated and mineralised. Oxidised bedrock was encountered in the first 21 m of the drillcore and between 36 - 39 m and 43 - 44 m within fracture-related zones.

Borehole F3 (mine coordinates 9-1NH47), located close to ore body A, was drilled to 80 m at an inclination of 55° to the horizontal plane in a south-west direction from level 9 of the mine. The top and bottom of the drillcore consisted of leucocratic pseudoleucite-phonolite with enclosed clinopyroxene-bearing pseudoleucite-phonolite. Generally, the leucocratic phonolite was more strongly affected by brecciation. Mineralisation mainly occurred in breccia veins and along the contact zones of the two rock types. Oxidised bedrock was crossed only in a small zone marginal to a fracture at a depth of 4.5 m.

Borehole F4 (mine coordinates 8-1UK11) was drilled in the brecciated zone of ore body B to study the sequence of hydrothermal alteration and mineralisation around the breccia pipe. The inclined borehole (55°) extends from mine level 8 (1332 m.a.s.l.) and

pseudoleucite-phonolite with enclosed clinopyroxene-bearing pseudoleucite-phonolite. Generally, the leucocratic phonolite was more strongly affected by brecciation. Mineralisation mainly occurred in breccia veins and along the contact zones of the two rock types. Oxidised bedrock was crossed only in a small zone marginal to a fracture at a depth of 4.5 m.

Borehole F4 (mine coordinates 8-1UK11) was drilled in the brecciated zone of ore body B to study the sequence of hydrothermal alteration and mineralisation around the breccia pipe. The inclined borehole (55°) extends from mine level 8 (1332 m.a.s.l.) and good core recovery was obtained over the entire length (414.76 m). The core mainly consists of strongly brecciated phonolitic and nepheline-syenitic rocks; unfortunately, unaltered nepheline syenite was not penetrated. Deep-seated U-mineralisations were encountered mainly in two zones at depths of 210 - 250 m and 270 - 275 m respectively within the borehole. The main redox front was crossed at a depth of 42 m and two small, fracture-related oxidised zones occurred at 34 m and 70 m. None of the zones contained secondary U-mineralisation.

To further study the redox front phenomenon, and to understand how weathering processes respond to different parent rocks, additional sampling was done along profiles within the mine area (Fig. 4). In all the ore bodies, weathering processes have been studied in mine exposures representing the lowest mine level up to the original surface. Redox front paragenesis has been studied in four profiles (RFI – RFIV) selected from leucocratic phonolite (RFI and RFIII), clinopyroxene-bearing phonolite (RFI) and phonolitic breccia (RFIV).

From the drillcore samples, one third was kept as reference material, and the remaining two thirds were used for mineralogical, geochemical and isotope analyses. Thin and polished sections were first prepared for microscopic investigations and the remaining core material was then crushed and milled using agate. The rock powder was subsequently split into equal aliquots used for different analytical methods. Special care was taken during the preparation to avoid any contamination of the samples.

5. Host rock mineralogy and geochemistry

The rocks in the Osamu Utsumi mine can be divided into four major units: the phonolitic rocks, the nepheline-syenitic rocks, the breccias and the ultramafic dyke rocks. Phonolitic and nepheline-syenitic rocks suffered intense hydrothermal alteration related to the intrusion of the volcanic breccia pipes. The hydrothermal alteration resulted in very K-feldspar-rich rocks similar to K-feldspar fenites found around the topmost part of certain carbonatite intrusions, for instance at Songwe, Tanzania (Brown, 1964), Kaiserstuhl, Germany (Sutherland, 1967), and Zambia (Bailey, 1966). A subdivision of these host rocks based on inferred primary compositions (e.g. tinguaite, khibinite, foyaite; see Utsumi, 1971; Magno Jr., 1985) was therefore omitted due to the strong alteration which ocurred. Thus a classification of the rocks is impossible in the strict sense of the IUGS Subcommission on the Systematics of Igneous Rocks (Streckeisen and Le Maître, 1979).

The intrusion of the ultramafic dykes post-dates the hydrothermal alteration of the bulk rocks at the Osamu Utsumi mine. The dykes did not suffer hydrothermal alteration and display only minor deuteric alteration phenomena.

5.1. Petrography, mineralogy and mineral chemistry

5.1.1. Phonolitic rocks

Hydrothermally altered phonolites represent the major part of the exposed mine area; their occurrence within the mine area and the boreholes is given in Figure 4 and described for the drillcores in Appendix 7. All the phonolites are genetically closely related and represent different phases of emplacement during magmatic activity. Contact phenomena between the single phonolitic stocks and flows are lacking, or only poorly developed, both in the recovered drillcores and mine walls. Well-developed reaction zones only occur around dykes that were intruded during a late stage of the hydrothermal activity.

The phonolitic rocks may be subdivided into the following types according to differences in textural features and modal and chemical composition:

- subvolcanic leucocratic phonolite,
- subvolcanic clinopyroxene-bearing phonolite,
- subvolcanic pseudoleucite phonolite,
- subvolcanic pseudoleucite-clinopyroxene-bearing phonolite,
- volcanic leucocratic phonolite,
- leucocratic phonolitic dykes.

The leucocratic phonolite is the most abundant phonolite within the Osamu Utsumi mine. This light-grey to reddish-grey rock is porphyritic in texture with a fine-grained matrix. Heterogeneously distributed alkali feldspar and pseudomorphically replaced nepheline form the only phenocrysts, varying in size from 1 to 20 mm. The matrix ranges between 40 and 80% of the total rock volume, with an average of about 60%. It is composed of non-orientated small-sized alkali feldspar laths with diameters of 0.2-0.6 mm and clay minerals. Pseudomorphs of primary mafic components and magmatic accessories are rare.

Angular to subrounded xenoliths, either of phonolitic or nepheline-syenitic composition, with diameters ranging from 5 to 30 mm, occur throughout the leucocratic

phonolite. Less frequent are amygdaloidal structures (3 - 20 mm in diameter) with radially arranged intergrowths of alkali feldspar and clay minerals, both pseudomorphic after pseudoleucite.

The clinopyroxene-bearing phonolite (cpx-phonolite) is fine-grained, porphyritic in texture and grey to dark greenish-grey in colour, depending on its alteration state. In the north-western part of the mine this rock is virtually unaffected by the hydrothermal alteration developed in the more central part of the mine. In this state, the cpx-bearing phonolite exhibits preserved clinopyroxene (0.3 - 3 mm), alkali feldspar (0.5 - 2 mm) and pseudomorphically replaced nepheline (0.5 - 2 mm) and minor pseudoleucite as phenocrysts. The fine-grained matrix constitutes up to 75% of the total rock volume and consists of alkali feldspar (0.01 - 0.1 mm), clinopyroxene (0.05 - 0.1 mm) and clay minerals, together with minor amounts of giannettite and traces of apatite and sphene.

In the central part of the mine, clinopyroxene and giannettite are completely replaced by cryptocrystalline phases. Here alkali feldspar and clay minerals, together with leucoxene, are the major components of the cpx-phonolite.

Xenoliths of mainly nepheline-syenitic composition and amygdaloidal structures are less frequent than in the leucocratic phonolite.

The pseudoleucite phonolite (plc-phonolite) is mainly exposed in the southern part of the mine (Fig. 4). It is a hololeucocratic porphyritic rock with alkali feldspar and pseudoleucite as the main phenocrysts. The grain-size of the alkali feldspar phenocrysts varies between 0.5 and 5 mm and seldom reaches diameters up to 10 mm. Pseudoleucite, by contrast, has a much larger variation in grain-size (0.5 - 30 mm); in certain cases it may even reach 6 cm in diameter. Pseudomorphic nepheline is only rarely found as phenocrysts (0.5 - 3 mm) but is always present in the fine-grained matrix. Alkali feldspar (0.02 - 0.1 mm) is the main component of the matrix, which makes up about 60-70% of the total rock volume. In addition, clay minerals and very few magmatic accessories occur. In various parts, the matrix alkali feldspar laths display a flow orientation.

Xenoliths of both phonolitic and nepheline-syenitic origin are common. Subordinate amygdaloidal structures with radially arranged infillings of alkali feldspar and clay minerals occur.

The pseudoleucite-clinopyroxene-bearing phonolite (plc-cpx-phonolite) is very similar to its pseudoleucite-free counterpart. It is a leucocratic fine-grained porphyritic rock that has its largest extent in the western part of the mine. This phonolite is characterised by pseudoleucite (0.3 - 20 mm) as a major phenocryst, besides alkali feldspar (0.3 - 10 mm), and by the occurrence of pseudomorphically replaced clinopyroxene as a minor component in the matrix. Pseudomorphic nepheline is present

in minor amounts both as phenocrysts (0.2 - 5 mm) and as a matrix component. The fine-grained matrix varies between 55 - 65% of the total rock volume and has an average grain-size of about 0.05 mm. Matrix alkali feldspars are often flow-orientated, especially in marginal parts of the single units where accumulations of xenoliths also occur.

The volcanic leucocratic phonolite has, in contrast to its subvolcanic counterpart, a very fine-grained aphanitic matrix with an average grain-size less than 0.02 mm. Recrystallised vitreous parts may often be observed. The matrix is mainly composed of very fine-grained alkali feldspar and makes up 60 - 70% of the total rock volume. Alkali feldspars in the matrix and as phenocrysts are often flow-orientated. Besides alkali feldspar (0.5 - 10 mm), pseudomorphic nepheline (0.3 - 2 mm) is the only other phenocryst present. Pseudomorphs of mafic components and primary magmatic accessories are very rare.

5.1.1.1. Modal composition

A qualitative compilation of the mineralogical composition derived from microscopic and X-ray diffractometric investigations of the different phonolitic rocks is given in Table I. Components that occur only sporadically in trace or minor amounts, but are important for genetic considerations, are listed in the column labeled "other". The weight percent modal abundance of alkali feldspar, together with the relative abundance of the clay minerals in the $<2\mu$ fraction (determined by XRD), are listed in Table II.

5.1.1.2. Porosity measurements

Total porosity, density and grain density display a very heterogeneous pattern in the hydrothermally altered rocks of the mine. Strongly leached zones of high porosity randomly alternate with more dense zones of low porosity. There is no doubt that the porosity encountered today in the mine rocks is of hydrothermal and recent weathering origin. Porous zones developed during the hydrothermal alteration act today as conductive zones. During the rainy seasons the high water-flow flushes out the clay minerals, continually increasing the porosity of the zone.

Table III gives a compilation of physical rock properties for the different rock types; it becomes obvious that all the hydrothermally altered phonolites of the mine have elevated porosity when compared to their unaltered counterparts. The increase in

TABLE I

Qualitative mineralogical composition of the different hydrothermally altered rock types from the Osamu Utsumi uranium mine.

	Hyd	rothern	nal mir	neral as	sembla	age							Mine	eralisati	on and	l gangue mine	eral assemblage
Hydrothermally altered rocks	Kf	Ne	Psi	Срх	Ab	Sphe	Ap	II	Kao	Chi	Sm	Other	Ру	Spha	стуР	U-P	
Reduced zone																	
nepheline syenite	М	М*	m	m*	0-tr	tr*		М	m	tr	m	tr	m	0-tr	m	0-tr	
eucocratic phonolite	М	M*	0-tr	0-tr	0-tr			М	М	tr	tr	tr	m	0-tr	tr-m	0-tr	
cpx-bearing phonolite	М	M*	tr	М*	0-tr	tr*	0-tr	М	m	tr	m	tr	tr-m		m	0-tr	
pseudoleucite-phonolite	М	m*	Μ					М	М			tr	'n		tr-m	0-tr	
plc-cpx-bearing phonolite	М	m*	m	m*		tr*	0-tr	М	М	0-tr	tr	tr	m		m	0-tr	
volcanic leucocratic phonolite	М	М*	0-tr	0-tr	0-tr			m	М	0-tr	0-tr	tr	tr-m	0-tr	tr-m	0-tr	
Oxidised zone																	
nepheline syenite	М	М*	m	m*	0-tr	tr*		М	m	tr	tr	tr			m		
leucocratic phonolite	М	M*	0-tr	0-tr	0-tr			М	М	tr	tr	tr			m		
cox-bearing phonolite	М	М*	tr	М*	0-tr	tr*		М	m	tr	m	tr			m		
pseudoleucite-phonolite	М	m*	М					М	М			tr			m		
plc-cpx-bearing phonolite	М	m*	m	m*		tr*		Μ	М	0-tr	tr	tr			m		
volcanic leucocratic phonolite	M	M*	0-tr	0-tr	0-tr			M	М	tr	0-tr	tr			m		
Components:			- alk		•		-	Ch		chlor						Flu –	fluorite
						blaced		Sm D-	-	smec						Carb –	carbonate
M - major, > 10 vol.%				udole		*repla	cad	Py Sei	 1a	pyrite sphai						FeOx –	hematite, goethite,
m - minor, 1-10 vol.%		- r			жене,	repia	ceu	cry				alline pha	see (m	inly F	а. Т і)	Other -	amorph. Fe-hydroxide
tr – trace, <1 vol.%			-	ute iene, *	renta	ređ		U-J		•••	-	alline U-j		пшу г			pyrophyllite, alunite, jarosite,
		<u>,</u>	-	atite	repra	uu		-				alline Mo					florencite, goyazite
		- 11		te and	serici	te		Zi				. cryptocr			hacer		gorceixite
		77		olinite	301 101							toup mine		NEC P	mases		Routine

_.___ ____

_ _ _ _

TABLE II

Modal and clay mineralogical composition of the different hydrothermally altered rock types from the Osamu Utsumi uranium mine.

	Who	ole-rock	Clay fraction					
Hydrothermally altered rocks	Kf wt.%	Cpx* vol.%	Other*	III %	Ка о %	Sm %	Chl %	
Reduced zone								
nepheline syenite	76 (60-85)	<10	5-10	60	18	20	2	
leucocratic phonolite	63 (50-75)	<1	3-10	43	52	2	3	
cpx-bearing phonolite	38 (33-45)	15-25	5-10	71	14	14	<1	
pseudoleucite-phonolite	60 (55-80)	<1	2-5	32	66	<1	<1	
plc-cpx-bearing phonolite	44 (40-50)	< 10	5-10	58	40	<1	<1	
volcanic leucocratic phonolite	63 (60-66)	<1	2-5	11	84	2	3	
Oxidised zone								
nepheline syenite	51 (40-65)	< 10	3-7	75	18	6	<1	
leucocratic phonolite	50 (40-60)	<1	3-10	47	44	2	7	
cpx-bearing phonolite	38 (35-45)	15-20	5-10	62	35	2	<1	
pseudoleucite-phonolite	48 (40-57)	<1	2-5	48	46	5	<1	
plc-cpx-bearing phonolite								
volcanic leucocratic phonolite	55 (50-65)	<1	2-5	47	47	<1	5	

Abbreviations:

Kf	•	alkali feldspa r	111		illite
Срх	-	clinopyroxene	Kao	-	kaolinite
Other		pyrite, fluorite,	Sm	-	smectite
		REE-phases,	Chl	-	chlorite
		Zr-phases etc.			

*Contents estimated from thin sections.

TABLE III

Rock physical properties of hydrothermally unaltered regional rocks and altered rocks from the Osamu Utsumi mine.

	Density (g/cc)	Grain density (g/cc)	Porosity (%)
17			
Hydrothermally unaltered regional sai	npies		
phonolites	2.57-2.62	2.63	<1-2
nepheline syenites	2.49-2.55	2.6	1-3.5
Hydrothermally altered mine samples			
Reduced zone			
leucocratic phonolite	2.33-2.53	2,59-2.62	3.5-12
cpx-bearing phonolite, unaltered	2.61	2,57	<1
cpx-bearing phonolite, altered	2,37	2.56	7
cpx-bearing phonolite, argillaceous	2,37	2.58	12
pseudoleucite-phonolite	2.21-2.34	2.58-2.63	9-16
Oxidised zone			
nepheline syenite	2.21-2.3	2,56-2.61	12-15
leucocratic phonolite	2.2-2.62	2.62-2.64	1-17
cpx-bearing phonolite	2.28	2.58	12
volcanic leucocratic phonolite	2.11-2.24	2.58-2.84	12-22

porosity ranges from 2% up to 15% for strongly leached samples. Differences in porosity between the single phonolite types can hardly be established. A representative evolution of the porosity during the processes that affected the rocks is displayed by a profile in the cpx-phonolite; the unaltered cpx-phonolite has a porosity of less than 1%. The hydrothermally altered cpx-phonolite with moderate pyrite impregnation has a porosity of about 7%; this is further increased to about 12% in the cpx-phonolite, which displays a strong argillic alteration. The lateral distance between the unaltered sample and the argillic sample is about 30 m. Inbetween these samples occurs a zone with a high pyrite impregnation (<7 vol.%) and a very low porosity of less than 2%.

5.1.1.3. Hydrothermal mineral assemblage

The potassium-rich hydrothermal event resulted in a very similar alteration pattern for all the different phonolites from the Osamu Utsumi mine. In all phonolites, alkali feldspar, illite/sericite and kaolinite are the predominant mineral phases with, depending on the original rock composition, additional pseudomorphically replaced clinopyroxene.

The hydrothermal mineral assemblage, as defined here, comprises all the exchange and replacement products, which includes the accessories of the undisturbed texture of the original igneous rock. Such minerals are mainly alkali feldspar, the replaced nepheline and mafic minerals, and the magmatic accessories.

The clay minerals, which occur as replacement products and precipitates, were formed during the deuteric and hydrothermal events and are described separately. In the oxidised rock, clay minerals are also formed during weathering.

Minerals formed during different stages of the hydrothermal event, and found as disseminated impregnations in the rocks and/or as vein- and void infillings (e.g. sulphides, fluorite, U-, Th-, REE- and Zr-bearing minerals), are defined here as mineralisation assemblages. K-feldspar precipitated during the hydrothermal event should also be included here; for better comparison, however, it is described together with the bulk of the exchanged alkali feldspar.

A compilation of the chemical analyses for individual minerals is given in Appendix 3.

Alkali feldspar

Alkali feldspar mainly occurs in the phonolites and exhibits four textural variations:

- a) sanidine-shaped euhedral laths and prisms of the matrix,
- b) euhedral laths and tabular phenocrysts,
- c) euhedral tabular alkali feldspar within the amygdaloidal structures, and
- xenomorphic to idiomorphic interstitial alkali feldspar that actually belongs to the mineralisation assemblage.

The matrix alkali feldspar and the phenocrysts normally show Karlsbad twinning and exhibit zoning, i.e. a core rich in minute hematite and fluid inclusions grading to a more clear growth rim free of hematite and with few fluid inclusions. The twinning does not continue into this growth rim. A cloudy pigmentation comprising cryptocrystalline material with an easily discernible hematite dissemination is frequently developed along cleavage planes and microfissures. Additionally, magmatic microperthitic exsolution structures are commonly observed in the centre of the phenocrysts. A slight argillic alteration is developed in the hematite-dusted cores and along microfissures and grain boundaries.

In the amygdaloidal structures the alkali feldspar occurs as radially arranged euhedral crystals free of hematite inclusions. The slightly argillically altered crystals have a grain-size intermediate between the matrix and the phenocrysts. Clear xenomorphic to idiomorphic alkali feldspar, commonly inclusion-free except for a weak cloudy pigmentation with cryptocrystalline material, is developed in interstices and along fracture planes.

Two different structural states have been distinguished by XRD. The matrix alkali feldspars and the phenocrysts are intermediate microclines varying slightly in the degree of Al-Si ordering. The hydrothermally-formed, clear interstitial alkali feldspars, by contrast, show a readily discernible pattern of a fully ordered, triclinic low microcline.

Under cathodoluminescence, the intermediate microcline phenocrysts show an irregular, patchy red-orange-coloured luminescence in the centre, and a light lilac colouration towards their rims. The same colour zoning occurs in the feldspars of the amygdaloidal structures and the matrix, the latter being mainly lilac-coloured. In contrast, the low microcline which occurs as growth rims and void infillings has a characteristically dull yellow-brown luminescence colouration.

Red luminescence colours in alkali feldspar are due to lattice impurities with Fe³⁺. Red colours are well-pronounced, for example, in rocks that underwent fenitisation (Marshall, 1988). On the other hand, the dull yellow-brown colour is a characteristic feature of alteration, caused by prolonged electron bombardment of a short-lived luminescence of K-feldspar precipitated from low-temperature solutions (Ramseyer *et al.*, 1989).

Microprobe analyses of all the alkali feldspars yield almost pure orthoclase compositions. Significant chemical variations do not occur between matrix crystals and phenocrysts, between the replaced igneous and the hydrothermally precipitated alkali feldspars, or in the single crystals themselves. Despite the different optical orientation, the albite component of the matrix and phenocryst alkali feldspars have been completely replaced during the hydrothermal events by almost pure, inclusion-free K-feldspar. In a few cases, alkali exchange was not complete so that part of the albite component is still preserved (maximum Ab 9%). Average compositions are:

matrix alkali feldsparOr 96.2 Ab 1.8 Anoalkali feldspar phenocrystsOr 99.8 Ab 0.2 Anohydrothermally precipitated low microclineOr 98.8 Ab 1.2 Ano

In the matrix alkali feldspars and the phenocrysts, iron occurs sporadically as an impurity in measurable contents $(0.1 - 0.8 \text{ wt.}\% \text{ Fe}_2\text{O}_3)$, whereas the hydrothermal low microcline is free of iron impurities. None of the analysed alkali feldspars showed evidence of actinide or lanthanide impurities.

Nepheline

Nepheline is always completely pseudomorphically replaced by illite, kaolinite and, occasionally, subordinate zeolites. Fine-grained illite and kaolinite may be randomly intergrown in such pseudomorphs, but more frequently display a zonal arrangement from a kaolinite-rich central domain to an illite-rich border zone. In the central domain kaolinite is intimately intergrown with similar fine-grained pyrite. In the illite-rich border zone, textural evidence indicates a substitution of kaolinite by somewhat coarser-grained illite/sericite, which also encloses the fine-grained pyrite.

Clinopyroxene

The cryptocrystalline aggregates of iron- and titanium-oxides, together with silicate phases, display an idiomorphic to hypidiomorphic prismatic or acicular habit. By analogy with hydrothermally less altered zones, where relict clinopyroxene (complex zoned aegirine-augite) is still preserved in such aggregates, all these pseudomorphs are considered to be replaced clinopyroxenes. The titanium phases of these aggregates are mainly composed of very fine-grained needle-shaped rutile, but the existence of anatase cannot be excluded. Chemical analyses of the TiO₂-minerals are given in Appendix 3. Iron and niobium are present in minor amounts of up to 4.7 wt.% and 2.8 wt.% respectively; silica, aluminium and yttrium are sporadically present as impurities in trace amounts. The possible presence of REEs was checked by searching for lanthanum, cerium and ytterbium; however, in all the analysed samples these elements were below the level of detection. Uranium and thorium were detected in trace amounts in one sample each, both of which occurred in a massive uranium nodule, and the detected

uranium and thorium concentrations are thought to be contamination from the nodule matrix.

Magmatic accessories

Both magmatic accessory minerals and magmatic mafic minerals occur either in small amounts (<1 and 0-5%, respectively) or are totally absent. Small euhedral zircons (0.05 – 0.6 mm) are sporadically present together with a xenotime-like mineral and apatite. Sphene, otherwise common in the regional rocks, most probably suffered decomposition to Ti-oxides and clay minerals.

Rare metal silicates

A wide variety of these minerals are known from the unaltered regional rocks of the Poços de Caldas complex. They include astrophyllite, aenigmatite, eudialite, låvenite, catapleite, lamprophyllite and giannettite (Schorscher and Shea, this report series; Rep. 1; Ulbrich, 1984). None of these minerals have been observed in the hydrothermally altered rocks of the mine. Their initial presence, however, is supported by the occurrence of relict giannettite, lamprophyllite and astrophyllite in the unaffected (or only slightly affected) phonolites from the NW delimitation of the open-pit.

5.1.1.4. Mineralisation assemblages

These assemblages include minerals that were formed during the different stages of the hydrothermal event and are found as disseminated impregnations in the rocks and/or as vein and void infillings. They include sulphides, fluorite, U-, Th-, REE-, Ti- and Zr-bearing minerals; K-feldspar and clay minerals, also precipitated during the hydrothermal event, have been described above.

Sulphides other than pyrite (sphalerite, Mo-sulphides, etc), carbonates and Ti-oxides other than the ones replacing mafic minerals sporadically occur in trace amounts in the phonolites, but are more abundant in the breccias (see Section 5.1.3.).

A compilation of the chemical analyses of the individual minerals is given in Appendix 3.

Pyrite

Pyrite is the main ore mineral present in the hydrothermally altered phonolites. Based on textural relationships, pyrite populations of pre-, syn- or post-breccia formation may be discerned. Pre-breccia pyrite, the most important pyrite population in the phonolites, formed during the potassium-rich hydrothermal event, occurs as a finely disseminated mineralisation throughout the phonolites. Syn- and post-breccia pyrites occur in small breccia veins cutting the rocks, in open cavities, and on fracture planes (see below).

The intensity of the pre-breccia pyrite impregnation is strongly dependent on the physical properties of the different phonolite types. The very fine-grained volcanic phonolite is commonly less strongly impregnated than its coarser-grained counterparts. Similarly, zones with strong argillic alteration are devoid of pyrite impregnation. On the other hand, pyrite may easily reach up to six volume-percent in the more porous and leached zones. An average content is difficult to estimate due to irregular distribution, but may lie between 2 and 3 vol.%.

Pre-breccia pyrite exhibits an euhedral cubic shape and ranges in size from very fine-grained to fine-grained (0.005 - 1 mm). Very fine-grained pyrite occurs as a pigmentation throughout the rocks, whereas the somewhat coarser pyrite is more concentrated along grain boundaries and in interstices. There, pyrite often forms clusters of intimately intergrown grains. In the cpx-bearing phonolites, pyrite, together with Ti-oxides and clay minerals, substitutes magmatic aegirine-augite. Frequently, pre-breccia pyrites contain relicts of hematite, indicating earlier hydrothermal (deuteric) processes with lower sulphur activities and/or higher oxygen fugacities.

Chemical compositions of different pyrites are given in Appendix 3. All the analysed grains show an almost pure pyrite composition with an atomic S:Fe ratio of close to 2. Minor detected impurities include Mo (0 - 0.7 wt.%), Pb (0 - 3.7 wt.%) and As (0 - 0.17 wt.%). The impurities of Pb and As are at least partly due to contamination by the sample polishing disk. None of the analysed pyrites indicated detectable amounts of Zn, Co, Ni, Cu, Se, Mn or U.

Pyrites of different textural populations were separated for S-isotope analyses. The sulphur isotope compositions of pre-, syn- and post-breccia pyrites lie within the narrow range of $\delta^{34}S = +1.24$ to $-3.63^{\circ}/_{\infty}$. Such an isotopic composition is typical for fluids from upper mantle-derived igneous rocks. A detailed description of the S-isotope investigations is given in Appendix 1.

Zircon and Zr-minerals

In the phonolitic rocks zircon and Zr-minerals occur mainly as three morphological types:

- a) fine-grained (<1 mm) idiomorphic to hypidiomorphic zircons randomly distributed as isolated grains in the rock matrix,
- b) idiomorphic to hypidiomorphic zircons of variable grain-size (0.5 5 mm) in voids, interstices and along fractures, and
- c) skeletally developed zircons in interstices and along grain boundaries.

Type (a) is subordinate to types (b) and (c). Inhomogeneities in zoning and colour indicate compositional variabilities within single crystals and all are metamict to various degrees. Fine-grained idiomorphic zircon is the least metamict; it is the only zircon that produces a radiation halo in contact with the neighbouring minerals. The other two types of zircon are often merely present as cryptocrystalline mixtures of zircon, baddeleyite and amorphous (hydrous?) Zr-oxide. Single baddeleyite crystals not associated with zircon are present in several phonolite samples.

Microprobe analysis of zircon (Appendix 3) proved to be difficult due to the extent of metamictisation and to an inhomogeneous Zr-standard. Zircon analyses which give a reasonable stoichiometric Zr/Si-ratio normally contain trace amounts of Yb₂O₃ (0 – 0.26 wt.%), Ce₂O₃ (0 – 0.37 wt.%) and Y₂O₃ (0 – 0.68 wt.%); Ce and Y are most probably present as minute monazite and xenotime phases, substituting zircon. HfO₂ is present between 0 – 0.8 wt.% with a ZrO₂/HfO₂ ratio ranging from 0 – 0.012, values typical for non-metamict zircons from nepheline syenites (Rankama and Sahama, 1950). None of these zircons show measurable contents of U or Th.

Not presented in Appendix 3 is a group of analyses with ZrO_2 -contents which are too high when compared to their SiO₂-contents, which can be explained by decomposition of zircon to baddeleyite and/or Zr-hydrates during metamictisation. Another group yields similar features, although with additionally high Y₂O₃-contents (1.2 – 6.3 wt.%), which are most probably due to xenotime substitution. In this group the only detected Th impurities (up to 0.82 wt.%) occur.

Uranium minerals

Cryptocrystalline uranium minerals occur in the phonolites as finely disseminated impregnations. The very fine grain-size of less than 1μ for most of these minerals makes an optical identification very difficult and their localisation is only possible using autoradiography. Higher concentrations of these uranium minerals could be observed in association with aggregates of pyrite and cryptocrystalline semi-opaque phases finely distributed throughout the phonolites and along fractures and in veins. Powder diffraction of uranium mineral concentrates from the pyrite aggregates yielded pure uranium-oxide (pitchblende) ranging between UO_{2.25} and U₃O₇. Such uranium-oxides were further observed as inclusions in pyrite. Of the many cryptocrystalline semi-opaque phases, only brannerite (UTiO₆) could be amongst other less well-defined associations of uranium and titanium.

Fluorite

In the phonolitic rocks, fluorite (mostly violet coloured) mainly occurs in interstices and voids and on fracture planes; small amounts of colourless, light yellowish and greenish fluorite can also occur. Grain-size varies from very fine-grained fluorite (<0.2 mm) in interstices to medium-grained, idiomorphic crystals (>10 mm) in open cavities. Interstitial fluorite is always intimately intergrown with pyrite, zircon and low microcline. All the fluorites show abundant fluid inclusions of different generations and inclusions and/or intergrowths of fine-grained carbonate.

Microprobe analyses were performed with F as a fixed element (Appendix 3). All the fluorite investigated was virtually pure; minor impurities found were Ce_2O_3 (0.5 wt.%) in one sample and Y_2O_3 (max. 0.2 wt.%) in seven samples. In all the fluorite samples, K_2O (0.70 – 0.95 wt.%) was detected, and sometimes traces of Na₂O (0 – 0.1 wt.%). At least part of these alkali contents originates from fluid inclusion contamination (see below).

Barite

Barite is a rare mineral in the phonolites. It occurs as well-defined euhedral crystals, mainly in interstices and on fracture planes, where it forms on aggregates of well-preserved K-feldspar, pyrite and clay minerals. Textural evidence indicates that barite formed during late-stage hydrothermal alteration; in the near-vicinity of the redox fronts, barite is still idiomorphically preserved on corroded K-feldspar.

REE-phases

In the reduced phonolites a broad variety of REE-bearing mineral phases occurs. The list presented below probably does not cover the whole range of REE-phases that occur in the Osamu Utsumi mine. Because of the very fine grain-size and intergrowths of different REE minerals, quantitative chemical analysis was often impossible.

The following REE minerals have been identified by various analytical methods:

monazite (Ce,La,Nd)PO₄ cheralite (Ca,Ce,Th)(P,Si)O₄ bastnaesite (Ce,La)(CO₃)F crandallite (Ca,REE)Al₃(PO₄)₂(OH)₅·H₂O florencite CeAl₃(PO₄)₂(OH)₆ gorceixite (Ba,REE)Al₃(PO₄)₂(OH)₅·H₂O goyazite (Sr,REE)Al₃(PO₄)₂(OH)₅·H₂O

Of the REE-minerals identified, monazite and cheralite are the most abundant. They occur as very fine-grained, idiomorphic crystals disseminated throughout the phonolites, but preferentially cluster around the more porous parts of the rock (Fig. 52). The average grain-size varies between $1-4\mu$, and, in rare cases, crystals of up to 15μ are observed. Monazite and cheralite occur intimately intergrown with illite, kaolinite, pyrite and K-feldspar and, in several cases, as inclusions in pyrite and fluorite. The textural relationships indicate a purely hydrothermal origin for monazite and cheralite, most probably during an early-stage mineralisation event. The same origin may account for the likewise idiomorphic bastnaesite. Bastnaesite, however, is preferentially found in cavities and interstices and less frequently disseminated throughout the rock matrix.

Less certain is the origin of REE-bearing phases of the crandallite group minerals (crandallite, florencite, gorceixite and goyazite). As discussed below, these minerals are more abundant in the oxidised and lateritic zone. In the reduced zone these minerals occur as small-sized crystals ($<3\mu$) of euhedral shape mainly in open cavities, interstices and on fracture planes. In a few cases crandallite group minerals are found in pyrite as inclusions. Florencite additionally occurs in close association with monazite without

displaying any reaction phenomena. Such textural evidence suggests a hydrothermal origin for the crandallite group minerals. To the authors' knowledge, however, crandallite group minerals have been reported in the literature as being only of supergene origin (e.g. Mariano, 1989, and literature cited therein).

5.1.1.5. Fluid inclusions

Fluid inclusion studies have been performed on three fluorites from the leucocratic phonolite in core samples from borehole F1. The fluorites represent different textural relationships: a xenomorphic, interstitial fluorite (sample WC11-75), a euhedral fluorite from an open cavity (sample WC11-78), and a xenomorphic fluorite mass embedded in clay minerals from a fracture infill (sample WC11-87). All the fluorites are more or less homogeneously violet-coloured.

All inclusions observed in the samples have been investigated for phase transitions in the -80° C to $+500^{\circ}$ C temperature interval. The following phase transitions were measured (Table IV):

- "first melting" or eutectic temperature (T_{tm}) which indicates the type of dissolved salts,
- liquidus temperature (T_{m, inc}) which indicates the amount of salts present,
- homogenisation temperature (T_{hom}) of the liquid and gas phases which generally gives the minimum temperature at the time the inclusion was trapped in the mineral.

Three different populations of fluid inclusions could be distinguished; all of them are believed to be of secondary origin (J. Mullis, pers. comm., 1990).

Population I

These fluid inclusions have a homogenisation temperature (T_{hom}) of 250° – 260°C with a liquidus temperature $T_{m,ice}$ of -2.9° ±0.3°C. The liquid phase belongs to the fluid system H₂O-KCl with 7–9wt.% equivalent KCl. Salt hydrates were observed in all the inclusions. The volume of the gas phase makes up about 15 ±3 vol.% of the inclusion; no indication of a gas phase other than vapour was detected. This population is found in fluorites occurring interstitially and in fracture infillings (samples WC11-75 and WC11-87), but not in the open cavity fluorites (WC11-78).

TABLE IV

Sample	Rock	Host mineral	Р 	N .	Туре	Gas (vol.%)	S.I.	T _{fm} (°C)	T _{m, ice} (°C)	T _{hom} (°C)	H2O (wt.%)	KCl (wt.%)	CO2 (wt.%)
WC11-75	WC11-75 leucocr. phonolite	fluorite, interstital	I	3	sec.	15	yes	-11	-2.8±0.2	250-260	92-93	7-9	0
		II	4	sec.	10	yes	-10	-2.5 ± 0.3	200-220	92-93	7	0	
WC11-78	leucoer. phonolite	fluorite, cavity	п	4	sec.	10	yes	-10	-2.5 ± 0.3	200-220	92-93	7	0
			III	2	sec.	90	yes	-22	-10 ± 1	200-220	55-58	42-45	0 0
WC11-87	leucocr. phonolite	fluorite, fracture	I	7	sec.	15	yes	-11	-2.9 ± 0.3	250-260	92-93	7-9	0
			Ц	9	sec.	10	yes	-10	-2.5 ± 0.3	195-220	92-93	7	0
			III	5	sec.	95	yes	-23	-11 ±1	200-210	55-58	42-45	0

Abbreviations:

Type - sec. = secondary inclusion

- first melting temperature in °C

- inclusion population P

- number of meaured inclusions Ν

- gas volume in % Gas

- solid inclusions at room temperature S.I.

Tfm

KCl

- melting temperature of ice in °C T_{m, ice} -
- homogenisation temperature in ^oC Thom H₂O

- approximate amount of H2O in weight %

approximate amount of salt in weight % equivalent KCl -

Population II

These have similar characteristics to those of population I, but with a lower homogenisation temperature ($T_{box} = 200^{\circ} - 220^{\circ}$ C). The fluid system is again H₂O-KCl with an equivalent KCl of 7±1 wt.%. The gas phase makes up about 10±2 vol.%, consisting mainly of vapour. Crystals of salt hydrates are always present. Population II inclusions were observed in all three different fluorites.

Population III

According to textural relationships, these inclusions are the youngest of all observed. They are very rich in gas, which constitutes 90 ± 5 vol.%, indicating fluid boiling. The homogenisation temperature is $T_{hom} = 210^{\circ} \pm 10^{\circ}$ C and the melting point for ice is $T_{m, ke} =$ $10^{\circ} \pm 1^{\circ}$ C; first melting occurs at -22° to -23°C. The fluid system for the liquid phase is predominantly KCl-NaCl-H₂O, with about 42–45 equivalent wt.% of KCl, and there are indications of small amounts of FeSO₄ and KF also being present (J. Mullis, pers. comm., 1990). Cubic crystals melting at a temperature of $155^{\circ} \pm 3^{\circ}$ C are interpreted to be solid KCl (Roedder, 1984). Raman-spectroscopy of the inclusions yielded no evidence of CO₂, CH₄, H₂S or N₂, and the fluid is therefore thought to be of pure saline composition (M. Hügi, pers. comm., 1990).

Inclusions of population III occur in the open cavity and fracture fluorites (WC11-78 and WC11-87), but not in interstitial fluorite (WC11-75).

The following conclusions can be drawn:

The low-salinity inclusions of population I are observed in interstitial fluorite growing into a nepheline pseudomorph, and in the fracture fluorite. Both fluorites are surrounded by completely exchanged K-feldspar of almost pure orthoclase composition. However, the K-feldspars do not display the characteristics for newly precipitated low microcline as observed, for example, in the open cavity of sample WC11-78, or in certain samples of the breccias. Therefore it is assumed that these inclusions represent the fluid composition at an early stage of the hydrothermal alteration and may in fact represent conditions of major potassic enrichment.

Population II inclusions also have low salinity and are present in all the different fluorites. They represent an intermediate stage in the evolution of the fluid, and are considered to be the "starting-point" for boiling as observed for population III. Open cavity and fracture fluorites with incorporated inclusions of population III are associated with hydrothermally precipitated low microcline, as evidenced by cathodoluminescence and XRD. The highly saline fluid of these inclusions could therefore represent the fluid of formation for low microcline and, taking into account textural relationships, for the major mineralisation as well. Thus, a minimum temperature of formation for the mineralisation would be in the region of 210°C. Unfortunately, all attempts to measure fluid inclusions in the various alkali feldspar types have failed due to the very small size of the inclusions.

5.1.1.6. Clay mineralogy

By far the predominant mineral phases in the $<2\mu$ fraction are illite and kaolinite. Due to their intimate textural relationship, coarser-grained white mica (sericite) is described together with illite. Chlorite and smectite occur as traces in some samples of the cpx-bearing phonolites, although they could not be further identified due to their sparse occurrence in the average phonolite samples. Smectite, which tends to be more abundant in strongly brecciated zones distant from major breccia pipes, was identified as dioctahedral montmorillonite. Chlorite was not found to be more abundant in such zones.

Illite and sericite

The term sericite applies here to a fine-grained $(2-60\mu)$ variety of flaky white mica which is larger than the illite of the clay fraction $(<2\mu)$. Illite occurs both as a hydrothermal precipitate and as an alteration product, mainly of nepheline but also of alkali feldspar. The coarser sericite occurs as a hydrothermal phase within the matrix and as a substitute for kaolinite in the nepheline pseudomorphs (population "c"; see below). It normally has a pale green pleochroism indicating a moderate iron content.

The crystallinity index (Kubler, 1968), based on the peak width at half-height of the 001 XRD reflection, lies between 0.13 and 0.18 for the illites of the phonolitic rocks. The illitic material in the $<2\mu$ fraction proved to be almost pure, non-expanding illite in the set of samples studied (Środoń, 1984). Thus, a temperature of formation above about 360°C, or formation at lower temperatures but with a high K⁺-activity, is indicated by

these illites. Unfortunately, no such data are available for illitic material differing in horizontal distance to the breccia pipes, or for illitic material >2 μ in grain-size (sericite).

Microprobe analyses have been performed on four texturally distinct illite/sericite populations:

- a) illites/sericites within the central zone of nepheline pseudomorphs (number of analyses n=17),
- b) interstitial illites/scricites in association with pyrite and zircon (n=12),
- c) sericites within the border zone of nepheline pseudomorphs (n=4), and
- d) illites/sericites that occur as void infillings (n=5).

The illites/sericites of populations (a), (c) and (d) are similar in composition and any differences are restricted to the interlayer cation occupation, with an average of 1.79 formula units per 22 O for population (a) and 1.5 formula units for population (c), both with 0.03 Na substituted for K. Furthermore, the Mg/Fe_{tot} ratio decreases from 0.22 for population (a) to 0.18 for population (c) and down to 0.12 for the illites in voids (population (d)). In contrast, the illites of the clay-pyrite-zircon assemblage (b) have the highest Al content in the tetrahedral sheet (average of 1.84 formula units per 22 O), the highest Mg/Fe_{vot} ratio, with an average of 0.3, and no Na substituted for K in the interlayer. The average composition of the illites from nepheline pseudomorphs (i) and from the mineralisation assemblage clay-zircon-pyrite (ii) are

- i) $K_{0.8} Na_{0.01} (Al_{1.95} Fe_{0.1} Mg_{0.01}) (Al_{0.67} Si_{3.13}) O_{11} (OH)_2$
- ii) K0.78(Al1.94 Fea.05 Mg0.01)(Al0.95 Si3.05) O11 (OH)2

In Figure 5 the analyses are presented in a muscovite-celadonite-pyrophyllite triangle. There is a visible trend from the high interlayer occupation of the earliest illites formed at the centre of nepheline pseudomorphs towards lower interlayer occupation of the late sericite overgrowths on kaolinite and the rims of sericites from population (c). According to Środoń and Eberl (1984), illite normally has an interlayer occupation of around 1.5 formula units per 22 O. On the other hand, Beaufort and Meunier (1983) indicate that hydrothermal illitic material displays a complete range of K-contents, from 1.48 to 2.0 per 22 O, mainly depending on the K⁺-activity of the hydrothermal fluid.

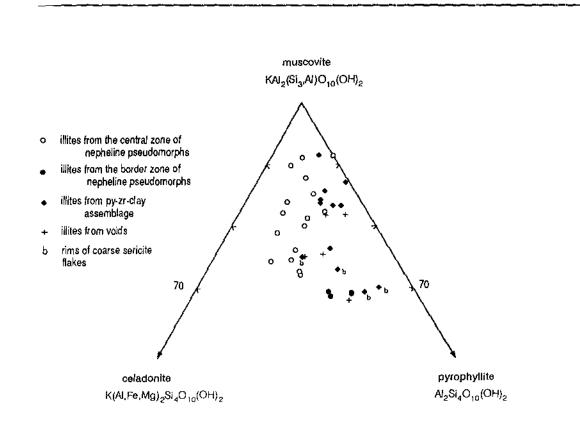
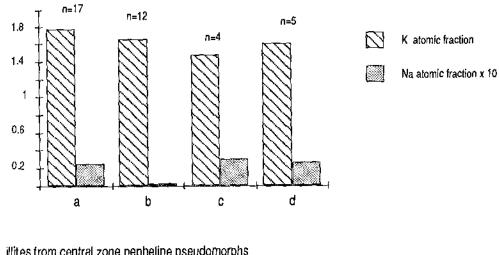


Figure 5. Compositional diagram of illites in different phonolitic rocks from the Osamu Utsumi mine with muscovite, celadonite and pyrophyllite as end members.



a) illites from central zone nepheline pseudomorphs

b) illites from pyrite-zircon-clay assemblage

c) illites from the border zone of nepheline pseudomorphs

d) illites from void infillings

Figure 6. K and Na interlayer occupancy of illites from different parageneses.

Figure 6 shows the interlayer occupation of the different illite populations based on 22 O. Whereas the illites of populations (a), (c) and (d) have nearly the same amount of Na substituted for K, the illites of (b) have a pure K occupation of the interlayer.

Impurities of actinides and lanthanides in the illites are very rare and have no systematic distribution. Only in a few cases were very low concentrations of Y, and in one case of Ce, detected.

Kaolinite

Different populations of kaolinite may be distinguished according to their textural arrangement, grain-size, and by comparison with regional samples. A very fine-grained kaolinite ($<1\mu$), found mainly as an alteration product of alkali feldspar, also occurs in nepheline pseudomorphs and is randomly distributed throughout the matrix. This variety is similar to the small amount of deuteric kaolinite found in regional samples, but is more abundant in the phonolites of the mine. Hence, hydrothermal events must have formed at least part of this kaolinite, although it is no longer discernible from deuteric kaolinite found in the regional rocks.

The predominant kaolinite found in the phonolites from the mine is well-crystallised and forms "booklets" often several tens of microns in thickness. It occurs once again as a hydrothermal alteration product of nepheline and neogenically in rock pores and interstices. It is intimately intergrown with similar fine-grained pyrite of pre-breccia origin, somewhat coarser-grained illite/sericite and, in some cases, zircon. A third major population is kaolinite that occurs as fracture fillings; this is described below in more detail.

The majority of the kaolinite is generally chemically pure; in a few cases impurities of iron (0.32-0.7 wt.%), sodium (0.03-0.11 wt.%) and magnesium (0.05-0.29 wt.%) occur. Both Y and Ce were detected in trace amounts.

Chlorite and smectite

Chlorite and smectite are extremely rare in the hydrothermally altered phonolites. Traces of both were observed in pseudomorphs of clinopyroxene and sphene; smectite additionally occurs on fracture planes.

5.1.2. Nepheline syenites

Nepheline syenites occur in the eastern and southern part of the open-pit, in addition to borehole F4 where they are mainly encountered as fragments and larger bodies (several centimetres to several tens of metres in diameter) incorporated within the brecciated ore body B. In F4, they tend to be more frequent in the lower part, possibly indicating close proximity to the intact massive nepheline syenite country rock.

The major syenite bodies, ranging from several metres to several tens of metres in extent, may in fact represent country nepheline syenite which has intruded older phonolites and subsequently (together with the older phonolites) suffered fracturing, brecciation and injection by younger phonolites, accompanied by highly volatile volcanic phases.

Nepheline syenite samples from the mine walls generally display the same features as the drillcore samples. Unaltered nepheline syenite country rock has not been recovered from the drillcore or the mine walls.

The nepheline syenites are medium- to coarse-grained, equigranular and inequigranular hololeucocratic and leucocratic rocks. Particularly the medium-grained types may be porphyritic. In all the nepheline syenite types studied, there frequently occur pegmatoid veins composed of alkali feldspars (centimetre size), with or without nepheline. Macroscopically, the nepheline syenites have suffered evident hydrothermal alteration, including general pyritisation and argillation, and, less frequently, blue Mo-staining (restricted to distinct zones and individual breccia fragments) and fluorite mineralisation (in voids and fractures). The nepheline syenite fragments in the breccias show evidence of pre-breccia hydrothermal alteration, as do their phonolite equivalents.

5.1.2.1. Modal content

A qualitative compilation of the mineralogy derived from microscopic and XRD investigations is given in Table I. The quantitative alkali feldspar content, together with the relative abundance of clay minerals in the $<2\mu$ fraction determined by XRD, are listed in Table II. A detailed mineralogical account of the F4 drillcore samples (including phonolite fragments) is given in Appendix 5.

5.1.2.2. Hydrothermal assemblage

The hydrothermal mineral assemblage in the nepheline syenite is generally the same as in the phonolitic rocks. The major differences include the much more frequent occurrence of pegmatoid zones consisting of nearly pure K-feldspar (which belongs to the mineralisation assemblage) and the greater abundance of smectites, especially in samples more distant from the breccia pipe.

Alkali feldspar

Two different types of alkali feldspar can be distinguished. The predominant type is a low-temperature alkali feldspar that occurs as a replacement product of its hightemperature magmatic equivalent. It is idiomorphic in shape with grain-sizes varying between 1–10 mm, with an average of about 4 mm; zoning is frequent, from a core rich in inclusions of hematite to a hematite-free growth rim; in both zones abundant tiny fluid inclusions occur. Magmatic microperthitic exsolution structures are common in the centres of these alkali feldspars, but the albite component has been replaced by almost pure K-feldspar during the potassium-rich hydrothermal event. XRD yields a pattern typical for intermediate microcline. All these alkali feldspars show a weak sericitisation and kaolinisation along microfissures and grain boundaries.

The second type belongs to the mineralisation assemblage and occurs mainly along fractures, in open rock pores, interstices and pegmatoid zones; it is normally very closely related to the mineralisation assemblage. These alkali feldspars are hypidiomorphic to idiomorphic in shape and cover a wide range in grain-size (1-30 mm). In contrast to the alkali feldspar of magmatic origin, hydrothermally precipitated K-feldspars are homogeneous, free of hematite inclusions and argillic alteration. Their X-ray pattern is typical of a fully ordered low microcline.

Nepheline

Nepheline is completely replaced by illite and kaolinite, with the idiomorphic pseudomorphs reaching diameters of up to 5 mm. Tectonically undisturbed pseudomorphs, have inclusions of tiny cubic pyrites $(10-30\mu)$, indicating pyrite formation contemporaneous with the alteration of the nephelines. At a later stage the kaolinite is partly substituted by somewhat coarser-grained illite/sericite. In fissured pseudomorphs

coarser-grained pyrite, fluorite, zircon and carbonates of the main mineralisation assemblage can be observed.

Clinopyroxene

Well-defined, acicular structures comprising cryptocrystalline Fe-Ti-oxides, clay minerals, and sometimes pyrite, are interpreted as pseudomorphically replaced clinopyroxenes. Further away from the breccia pipes, relict clinopyroxene could be identified in the core of such pseudomorphs. The replaced clinopyroxene is randomly distributed in the nepheline syenite, displaying a normal magmatic texture; no indications of cumulation textures were observed.

5.1.2.3. Mineralisation assemblage

The mineralisation assemblage of the nepheline syenite fragments and bodies encountered in borehole F4 is generally similar to that observed in the phonolitic rocks. Pyrite and precipitated low microcline are the predominant phases in this assemblage, followed by fluorite, zircon and Zr-minerals, semi-opaque Fe-Ti-Zr-REE aggregates, carbonates, TiO₂-phases, and small amounts of chalcopyrite, sphalerite, galena, Mo-minerals and very fine-grained U-minerals. Because the nepheline syenite bedrock was not encountered, either in borehole F4 or in the mine walls, this assemblage is described in detail in Section 5.1.3. Here it is worth noting that Mn-siderite is the most abundant carbonate that occurs interstitially in the nepheline syenite fragments, and as fracture infillings.

In Appendix 1, a detailed description of the pyrite sulphur isotope composition is given.

5.1.2.4. Clay mineralogy

The clay mineral composition in the nepheline syenite differs somewhat from that of the phonolitic rocks. On average, it is best compared to the clay composition in the cpx-phonolite (Table II).

Illite and kaolinite are the most abundant clay minerals in the near-vicinity of the breccia pipe (the first 120 m in drillcore F4); chlorite and smectite occur in trace amounts.

More distant from the breccia, illite/smectite mixed-layers and smectite increase, with smectite becoming the second most abundant clay mineral. Chlorite does not show such behaviour, occurring with abundances below 5% in all the samples studied.

Illite and sericite

Illite and sericite show similar characteristics in the nepheline syenite as in the phonolitic rocks. However, the bulk of the illite shows a broadening of the X-ray peak pattern with increasing distance from the major breccia pipe (and thus with increasing depth in borehole F4). The bulk illitic material in the nepheline syenite bodies close to the end of drillcore F4 is a mixture of non-expanding pure illite and expanding illite/smectite mixed-layers constituting about 15% of the material (after Środoń, 1980, 1984). The illitic material, separated from nepheline pseudomorphs in samples from such depths, gives an X-ray pattern for pure non-expanding illite. Therefore, the nepheline was pseudomorphically replaced under conditions favourable for pure illite, whereas in the rock matrix the bulk illitic material formed under conditions shifting towards the smectite stability field. Such a shift can be produced by two different factors, namely a decrease in K⁺-activity and/or formation of the illite-illite/smectite mixtures at lower temperatures. Compared to other hydrothermal environments, the maximum temperature of formation for such a mixture lies between 200° - 240° C (Ś rodoń and Eberl, 1984; Innoue and Utada, 1983).

Kaolinite

Kaolinite occurs almost exclusively as a replacement product of nepheline. In the near-vicinity of the breecia pipe, kaolinite additionally occurs as infillings in fractures and open cavities, displaying an X-ray pattern with well-defined peaks. The illite:kaolinite ratio varies between 3:2 and 2:3. Further away from the breecia pipe, the kaolinite peaks become broader, indicating a poorer degree of crystallinity, and the illite:kaolinite ratio changes to 4:1; in some samples it reaches up to 9:1. Halloysite could not be detected.

Smectite

Dioctahedral smectite is found in pseudomorphs after the primary mafic components, together with small amounts of chlorite, at greater distances from the breccia pipe. Deeper in borehole F4, smectite becomes increasingly abundant in fractures and cavities, as well as in the matrix, yielding an X-ray pattern similar to montmorillonite. The illite:montmorillonite ratio is about 3:1 on average, reaching 1:1 in several deep-seated samples.

5.1.3. Breccia bodies

The breccia bodies, which have undergone open-pit excavation, are the main host formations of the Zr-U-Th-REE stockwork mineralisation.

The breccias of ore body B, mainly recovered in drillcore F4, have been investigated in detail. Down to a depth of about 320 metres, the core encountered a volcanic breccia with randomly alternating matrix-supported and clast-supported zones. Coherent rock fragments encountered in these breccias vary in thickness from a few millimetres to 1.5 metres at the most. From 320 metres down to the bottom of the hole (414.76 m), the intensity of brecciation decreases and the core consists of larger coherent rock fragments of decimetre to several metres in size. The single fragments are intercepted by small breccia veins of a few centimetres to a maximum of several decimetres in thickness.

The breccias encountered all belong to the group of subvolcanic conduit breccias (Ulbrich, 1984). They cover a broad range of structural and compositional types ranging from relatively poorly fractured (craquelé) nepheline syenites or phonolites, with quantitatively very subordinate fracture fillings, to chaotic breccias with heterogeneous fragments. The latter consist of different types of nepheline syenite and phonolite, as well as breccia fragments, indicating the reworking of earlier, already lithified breccias.

The characteristics of the potassic alteration are essentially the same in fragments of dimensions down to about 5 mm as they are in the coarse and very coarse varieties. Breccia-related hydrothermal processes only played a role in the very fine-grained portions of the matrix. Hence rock and mineral fragments with dimensions less than 2 mm are classified as matrix sensu strictu (s.s.). The spaces between the fragments of the breccias are partially or totally filled with matrix (s.s.) cements or mineralisations. Mineralisations associated with, or without, matrix (s.s.) are considered in a broader sense as matrix sensu lato (s.l.).

The volumetric content of the matrix (s.s.) covers a broad range varying from clast-supported to matrix-supported breccia types. In addition, breccias with matrix (s.s.) may grade through types with a welded matrix to those with an interstitial, very fine-grained phonolitic (magmatic) matrix and, finally, to xenolithic phonolites. These types were not found to be mineralised.

5.1.3.1. Nepheline syenite fragments

Nepheline syenite fragments occur throughout drillcore F4. In the first 320 metres of the drillcore, nepheline syenite fragments occur subordinate to phonolite fragments, varying in size from millimetres to a few decimetres. Towards the bottom of the core they increase in abundance, as well as in size, reaching diameters in decimetre to the metre range, indicating the proximity of the intrusive nepheline syenite country rock.

In general, the nepheline syenite fragments show very similar mineralogical features to those already described in Section 5.1.2. It is important to note that the degree of pyritisation and impregnation with Mo and fluorite varies between different fragments within the same breccia sample. There is no relationship between this kind of mineralisation and the one observed in the breccia matrix. Hence, the nepheline syenite fragments must have already undergone hydrothermal alteration, including pyritisation, and, in certain cases, Mo- and fluorite-mineralisation, prior to their fragmentation and incorporation into the breccia.

However, the breccia-related hydrothermal alteration affected the fragments marginally, producing, among other changes, an increased argillic alteration of the first few millimetres to centimetres within the fragment rims, and the penetration from the matrix into these rim zones of carbonates (mainly siderite), zircon and, to a minor degree, fluorite. Similarly, a stronger blue Mo-staining can often be observed in the marginal zone compared to the fragment centre. Breccia-related pyrite and low microcline often concentrate around individual fragments; to what degree they also penetrate into the fragments is difficult to determine because of the earlier developed K-feldspathisation and pyritisation in the fragments.

concentrate around individual fragments; to what degree they also penetrate into the fragments is difficult to determine because of the earlier developed K-feldspathisation and pyritisation in the fragments.

5.1.3.2. Phonolitic fragments

Phonolites are the most abundant fragments in the ore body B breccias, consisting of various structural and textural types described in Section 5.1.1. Additionally, several zones in the breccia body display a matrix with a phonolitic composition consisting of fine- to very fine-grained alkali feldspar that occasionally exhibits flow textures. This type of matrix is of high-temperature origin. Xenoliths contained in this matrix include all the different phonolites and nepheline syenites encountered in the mine area. Further breccia activity at lower temperatures reworked these zones, so that today portions with a matrix of high-temperature phonolite composition mainly occur as detached fragments in the breccia with a low-temperature matrix.

All the phonolite fragments in the breccia show the same evidence of pre-breccia hydrothermal alteration, as do their nepheline syncite equivalents.

5.1.3.3. Breccia matrix

As noted above, the different breccia-related hydrothermal processes acted mainly in the breccia matrix, and resulted in the formation of different mineral assemblages often existing in very close spatial relationship. Texturally, the hydrothermal minerals occur as microcrystalline components of the matrix (s.s.) and as cementing microfragments and infillings between the single fragments of the matrix (s.l.). Six major mineral assemblages could be discerned within the different matrix types, in addition to K-feldspar and clay minerals (Table V). Of these, assemblage 3 (fluorite + pyrite + carbonate \pm clay minerals) is the most abundant, followed by assemblages 2 (clay minerals + pyrite) and 6 (clay minerals + zircon \pm semi-opaque phases \pm fluorite). Assemblages 4 and 5, characterised by their Mo-phase(s) and U-phase(s) respectively, show an accumulation in the central part of the breccia but may also occur in the more marginal parts. The monomineralic pyrite assemblage (1) is subordinate and occurs throughout the breccia body. In spite of the often very close association of the different assemblages it was, however, not possible to relate specific sequences to temperature-time conditions.

TABLE V

Hydrothermal mineral assemblages deduced from breccias in borehole F4 (compare Appendix 5).

	Assemblage	Short description	Activity		
1	Pyrite	Monomineratic, microcrystalline masses to millimetric idiomorphic crystals as infillings of open spaces between breccia fragments.	Background		
2	Clay minerals + pyrite	Cryptocrystalline clay masses containing disseminated microcrystalline pyrite; clays are predominantly illite with subordinate kaolinite, montmorillonite and, in certain cases, illite-smectite mixed-layers and chlorite.	Background		
3	Fluorite + carbonate + pyrite ± clay minerals	Microcrystalline components of the matrix and coarser masses cementing the breccia fragments; fluorite mainly violet coloured; carbonate as inclusions in fluorite (calcite) and occasionally free (siderite + calcite).	Minor positive anomalies		
4	Pyrite + clay minerals + Mo-phases	Microcrystalline pyrite-clay assemblage with bluish, secondary Mo-mineral staining (ilsemannite).	Minor to medium positive anomalies		
5	Pyrite + U-oxide phases + unidentified sulphide minerals	Microcrystalline masses filling open spaces between breccia fragments; U-oxides (pitchblende + subordinate uraninite) often as coatings on pyrite and sulphides.	Maximum observed anomaties		
6	Clay minerals + zircon + semi-opaque phases ± fluorite	Microcrystalline masses with somewhat coarser zircon and fluorite; semi-opaque phases include metamict, poorly defined Zr-phases (e.g. caldasite), brannerite, as well as undiscernible rare metal oxides (e.g. leucoxene, columbite group?), silicates (e.g. thorite?) and phosphates (e.g. monazite, xenotime).	Minor to medium positive anomalies		

Pyrite

Based on textural relationships, populations of pre-, syn- and post-breccia pyrites may be discerned. Pre-breccia pyrites, formed during the potassium-rich hydrothermal event, occur as disseminated mineralisation throughout the non-brecciated phonolites and nepheline syenites and their respective fragments in the breccias. There, associated fragments may show different degrees and textures of pre-breccia pyrite impregnation. The pre-breccia pyrites form the most important pyrite population and are described in the sections above (5.1.1.4. and 5.1.2.3.). Syn- and post breccia pyrites occur in open pores and cavities, and in various mutually intersecting generations of veins and fractures that cut through the non-brecciated phonolites and nepheline syenites, and their corresponding fragments in the breccias. The total amount of pyrite in the breccias is higher than in the other rocks of the mine and estimates range between 4–7 vol.% of the total breccia.

Syn-breccia pyrites occur in the breccia matrix and commonly constitute a major part of the major mineral content (>10 vol.%). In certain centimetre-thick zones, syn-breccia pyrite almost forms a monomineralic assemblage of more than 90 vol.%. It is normally of fine grain-size, in the range of 0.5-2 mm, with extremes smaller than 30μ and larger than 1 cm. They occur as idiomorphic single crystals but more frequently as intergrowth masses. Syn-breccia pyrite is frequently intimately intergrown with sphalerite and with Zr- and U-minerals.

The syn-breccia pyrite displays several stages of formation, indicated by inclusion-rich zones and growth rims free of inclusions. Gangue minerals, especially alkali feldspar (intermediate microcline as well as breccia related low microcline), are the predominant inclusions. In a few cases inclusions of sphalerite and pentlandite are present.

Post-breccia pyrite occurs along fracture planes that cut the breccia bodies and is predominantly fine-grained in the range 0.3–3 mm. Growth textures are of isolated idiomorphic single crystals or intergrown clusters and coatings. The most commonly associated silicate mineral is kaolinite. Post-breccia pyrites commonly exhibit inclusions of pyrrhotite. Certain post-breccia pyrites display a silvery coating that was identified as a Ti-oxide coating (mainly anatase).

S-isotope and chemical analyses of the different pyrite populations are described in Appendices 1 and 3.

Sphalerite

Sphalerite occurs sporadically and normally in trace amounts; it may reach minor contents in certain highly U-mineralised breccia zones. In such zones there is an intimate intergrowth of sphalerite with pyrite, Zr- and U-minerals. Sphalerite has a certain importance as host to a cadmium mineral of which a sulphidic form (greenockite, CdS) occurs associated with the supergene U-mineralisation at the redox front.

Other sulphides

Chalcopyrite (Cu FeS₂) was sporadically observed along fractures in nepheline syenite fragments within the deeper zones of the breccia encountered in borehole F4. Pyrrhotite (FeS) and pentlandite ((Fe,Ni)S) occur in some cases as inclusions in pyrite.

Molybdenum minerals

The main Mo-bearing mineral is the blue-coloured ilsemannite ($Mo_3O_8H_2OH_2SO_4$) of supergene weathering origin, which occurs finely disseminated in the breccia matrix with a tendency to accumulate along the borders of xenoliths. This mineral is also responsible for the blue staining of the mine walls and the drillcores shortly after their exposure to air. Ilsemannite is a weathering product of sulphidic Mo-minerals such as molybdenite (MoS_2) and/or jordisite (amorphous MoS_2). Only in a few samples was jordisite detected, whereas molybdenite was never observed. Jordisite, as the most probable precursor of ilsemannite, is of very low-temperature hydrothermal origin (Ramdohr, 1975).

Uranium minerals

Cryptocrystalline uranium minerals occur in the higher-grade mineralised zones of the breccia encountered in borehole F4. They occur as dustings in the breccia matrix and as coatings on minerals (pyrite) and fracture planes, and are always in close association with the other minerals of the mineralisation assemblage, particularly with the sulphides. The U-minerals display the same compositional range (by XRD) as observed in the phonolites (Section 5.1.1.4.). Additionally, in some samples of highly mineralised veins, the X-ray pattern signifies a well-formed crystalline uraninite (UO_2). In aggregates of cryptocrystalline semi-opaque phases, brannerite ($UTiO_6$) could be identified besides other less well-defined associations of uranium and titanium (B. Hofmann, pers. comm., 1990).

Ti-oxides

Besides the Ti-oxides that have resulted from the replacement of the original mafic minerals, there occur microgranular aggregates of needle-shaped Ti-oxides and coatings of Ti-oxides on sulphides. The titanium phases of such aggregates are mainly in the form of very fine-grained needle-shaped rutile phases, most probably accompanied by minor anatase.

Zircon and Zr-minerals

Zircon forms xenomorphic masses up to 4 mm in size in the breccia matrix, and is commonly concentrated in interstices and along xenolith borders. Zircon in the breccia matrix is strongly metamict, present as cryptocrystalline mixtures of zircon, baddeleyite and amorphous (hydrated?) Zr-oxide. In several breccia samples, well-defined baddeleyite crystals occur as an independent phase besides the cryptocrystalline Zr-aggregates. Radial fibrous aggregates of baddeleyite, known as caldasite from other localities of the Poços de Caldas plateau, were not observed. Non-metamict idiomorphic zircons are rare and occur only as void infillings and on late-stage fractures. Such zircons may reach 5 mm in size and are of a reddish-brown colour that could be due to impurities of Nb and U (Fielding, 1970).

Fluorite

Fluorite is nearly always present in the breccia matrix and may occur as a major component cementing the individual breccia fragments. The grain-size of the fluorites varies between very fine-grained interparticle infillings (<0.2 mm) to hypidiomorphic crystals of about 10 – 25 mm. Fluorite is normally violet-coloured and often displays a certain zoning. Colourless, light yellowish or greenish fluorites also occur, sometimes in close association with violet fluorite. Fluorite often contains abundant carbonate inclusions or is intimately intergrown with carbonates, indicating mutual repeated replacement. Polyphase fluid inclusions are also always present, some of them containing minute solid carbonate inclusions.

Carbonates

Carbonates, although mainly associated with fluorite, are much more abundant in the breccia matrix than in all other rock types, with the exception of the ultramafic dykes (Section 7). Siderite, with varying Fe-Mn ratios, is the most abundant carbonate;

subordinate amounts of relatively pure calcite are found in or around fluorite. A late-stage carbonate generation of post-breccia origin occurs on fractures traversing the breccia. This generation is not associated with fluorite and consists exclusively of Mn-rich siderite.

The carbonates may thus be a product of the hydrothermal assemblage (calcite in association with fluorite), the mineralisation assemblage of the breccia matrix (siderite with varying Fe-Mn ratio), and a late process affecting post-breccia fractures (Mn-siderite).

Alkali feldspar

Alkali feldspar always occurs in varying amounts within the breccia matrix, mainly as a low microcline form. Macroscopically, the low microcline of the breccia is normally blue in colour, which suggests a triclinic potassium feldspar of low-temperature origin (<270°C; Oftedal, 1957). Under cathodoluminescence the low microcline displays a homogeneous dull yellow-brown colour with no indication of zoning. This contrasts with the observed colour zoning of the alkali feldspar formed during the potassic event, which normally shows a preserved red luminescence core.

Clay minerals

The relative abundance of the individual clay minerals in the different breccia types exhibits an extremely large variation. Commonly, illite (including the coarser-grained sericite) and kaolinite are the most abundant; XRD indicates that the illite is a well-crystallised form. The amount of expanding layers does not exceed 10% of the illite.

Kaolinite, by contrast, displays an X-ray pattern with broad peaks, completely different to that found for those kaolinites replacing nepheline in the phonolites and nepheline syenites. This may indicate a low degree of crystallisation or mixed-layers with chlorite and/or smectite. Towards the marginal areas of the breccia, the crystallinity of kaolinite increases again. Textural relationships indicate that illite/sericite substitute for earlier kaolinite in assemblages 1 and 3 in the more central parts of the breccia, with pyrite found as inclusions in the coarser illite/sericite flakes. Smectite and chlorite are normally present in trace amounts within the breccia matrix. In a few special cases smectite reaches major amounts with a montmorillonite composition.

5.1.4. Oxidised zone

Prior to mining activities, the downward diffusion of oxygen in groundwaters during weathering had produced a distinct redox front, manifested by a clear colour change from greenish-grey to orange-brown. The change is mainly attributed to ferrous-to-ferric oxidation and the formation of clay phases. The absence of pyrite and other sulphides, fluorite, barite and primary U- and Mo-phases is characteristic for the oxidised zone (Table I). In addition, K-feldspar decomposes to illite and kaolinite, a transformation which becomes more and more complete towards the weathering cover.

The minerals formed in the oxidised zone include:

Fe-hydroxides (mainly ferrihydrate and goethite),

kaolinite,

illite,

Mn-hydroxides (mainly pyrolusite and nsutite),

crandallite group minerals (gorceixite, goyazite, florencite), minerals of the alunite-jarosite family.

Iron-hydroxides

Ferrihydrate (approximately $Fe_3HO_64H_2O$) and goethite (α -FeOOH) are the most abundant among the newly formed iron phases. Completely amorphous Fe-hydroxide and lepidocrocite (γ -FeOOH) occur in subordinate amounts together with hematite. Fe-hydroxides have resulted from the oxidation of pyrite; dissolution occurs according to the equations:

 $\begin{aligned} & \text{FeS}_{2} + \text{H}_{2}\text{O} + 7/2 \text{ O}_{2aq} & \leftrightarrow & \text{Fe}^{2+}{}_{aq} + \text{SO}_{4}^{2-}{}_{aq} + 2\text{H}^{+}{}_{aq} \\ & \text{FeS}_{2} + 7/2 \text{ H}_{2}\text{O} + 15/2 \text{ O}_{2aq} & \leftrightarrow & \text{Fe}(\text{OH})_{3} + \text{SO}_{4}^{2-}{}_{aq} + 2\text{H}^{+}{}_{aq} \end{aligned}$

The oxidation of pyrite is already complete some 2-3 cm from the redox front within the oxidised zone. It is within this narrow zone, adjacent to the front, that a few samples of strongly corroded relict pyrite occur in the centre of Fe-hydroxide – clay mineral aggregates. Further away from the front, pyrite is no longer observed.

Ferrihydrate forms spherical aggregates of up to about 70μ in open pore spaces and along fractures. It is commonly intimately associated with completely amorphous Fe-hydroxide, suggesting formation from the latter through aging. Throughout the oxidised zone ferrihydrate and amorphous Fe-hydroxide form coatings around the other minerals, making microscopic investigations extremely difficult. Such coatings often display a rhythmic alternation of different crystalline Fe-hydroxide zones. In fractures the single Fe-hydroxide zones are often separated by thin layers of Mn-hydroxides. Such textural evidence suggests Fe-hydroxide formation in several stages.

Goethite, often in close association with ferrihydrate, displays well-defined needle-like crystals normally less than 1μ in length. These needles are stacked on top of the ferrihydrate concretions, or sometimes even incorporated in them. However, the goethite grain boundaries are always well-defined against the ferrihydrate, indicating coeval formation under equilibrium conditions; there was no evidence that goethite had recrystallised from ferrihydrate.

A qualitative correlation between the crystallinity of the Fe-hydroxides and uranium was observed using the EDS-SEM system. Amorphous Fe-hydroxide and ferrihydrate often have weak to moderate peak intensities for uranium; this contrasts with the goethite needles which normally have no such peak, or only a weak indication. Microprobe analysis of these poorly crystalline Fe-hydroxide phases failed due to instability under the beam. However, specific investigations of the adsorption of uranium on Fe-hydroxides were carried out on four samples using different leaching techniques (Appendix 2). The results obtained support the above observation that the adsorption of uranium is negatively correlated with increasing crystallinity of the Fe-hydroxides.

Illite and kaolinite

Secondary kaolinite and illite are formed in the oxidised zone through decomposition of K-feldspar; the former is more abundant. The transformation of K-feldspar to kaolinite and illite occurs according to the equations:

 $\begin{aligned} & 2KAlSi_{3}O_{8} + 2H^{+}_{aq} + 9H_{2}O &\leftrightarrow & Al_{2}Si_{2}O_{5}(OH)_{4} + 2K^{+}_{aq} + 4H_{4}SiO_{4}_{aq} \\ & respectively \\ & 3KAlSi_{3}O_{8} + 2H^{+}_{aq} + 12H_{2}O &\leftrightarrow & KAl_{3}Si_{3}O_{10}(OH)_{2} + 2K^{+}_{aq} + 6H_{4}SiO_{4}_{aq} \end{aligned}$

Secondary kaolinite and illite display a sparry textural arrangement with a high amount of micropores. In conducting zones such sparry aggregates are often scoured out.

Alunite and jarosite

Both alunite and jarosite are always found in close association with iron-hydroxides. Their occurrence together with such phases in pyrite pseudomorphs suggests formation from pyrite and possibly other sulphides during their oxidation.

5.1.4.1. Modal content

The average modal abundance of K-feldspar is decreased in the range of 5–20 wt.% compared to the reduced zone, depending on the rock type (Table II). By contrast, the average modal abundance of clay minerals is increased. The distribution of clay minerals is similarly heterogeneous, as in the reduced zone, within any given rock type. However, a general trend towards higher kaolinite:illite ratios is observed in the vertical profile towards the weathering cover.

An indirect estimate of the abundance of Fe-hydroxides can be made from the chemical analyses, based on the assumption that the majority of the iron occurs in Fe-hydroxides. This assumption is reasonable because, apart from the Fe-hydroxides, only illite (0.1–0.2 Fe per formula unit) and, rarely, smectite and chlorite, occur as further Fe-bearing phases. The average abundance of total Fe-hydroxides then ranges between 1 and 3 vol.% depending on the rock type, but reaches values up to 8 vol.% for certain samples. At some redox fronts there are greater accumulations of Fe-hydroxides which may account for as much as 17 vol.% of the total rock volume.

Pseudomorphically replaced clinopyroxene ranges between 15–20 vol.% in the cpx-phonolite and is less than 10 vol.% in the oxidised nepheline syenite. In the other phonolites replaced clinopyroxene occurs in trace amounts.

The remaining minerals occurring in the oxidised zone have an average abundance of less than 5-10 vol.%.

5.1.4.2. Porosity measurements

Compared to their counterparts in the reduced zone (Table III), porosity values in the oxidised zone are greater in all the different rock types. This increase is primarily due to the decomposition of K-feldspar, fluorite and pyrite and is, therefore, strongly dependent on the composition of the reduced rock. The scatter of the porosity values is also greater in the oxidised rocks, ranging from about 9% up to about 25%. The best comparison of

porosity for reduced and oxidised rock can be seen in profiles over the redox front where the average porosity increase is between 4-8% (see Table XX and Fig. 57).

5.1.5. Weathering cover

Climatic conditions in the Poços de Caldas plateau have favoured formation of lateritic soils and bauxites during the last 75 Ma, assuming that the magmatic and hydrothermal activity terminated with the intrusion of the ultramafic lamprophyre dykes; one example yielded an Ar-Ar plateau age of 75.7 ± 0.3 Ma. (Shea, this report series; Rep. 4). Factors influencing the mechanisms of formation of the weathered cover include annual mean temperature, the amount and temporal distribution of precipitation, topography, groundwater flow and fluctuation of groundwater level, the dominance of chemical over mechanical erosion, and the vegetation and character of the bedrock (Norton, 1973).

According to the classification of Brazilian climates by Bernardes (in Azevedo, 1975), the climate of the Poços de Caldas plateau may be classified as a "tropical climate of altitude", characterised by the occurrence of wet and dryseasons. Records over a 30 year period yield average maximum rainfall values of about 3000 mm for the wet season (December – February) and an average minimum rainfall of less than 25 mm during the dry season (May – July); the annual average is about 1700 mm over the same period (INM, 1982). Normal daily temperatures range from 12–24°C, with recorded minimum temperatures around freezing point and maximum temperatures of 35°C. With an annual average of about 17°C, the temperature is lower than for a typical tropical climate (19–20°C; Almeida, 1977).

Within the upper profile of the Osamu Utsumi mine, weathering processes have produced an alteration cover varying in thickness between 40–60 m, reaching extreme values of a minimum of 10 m and a maximum of 100 m, the oxidised bedrock excluded. Deepest weathering is associated with the strongly brecciated and hydrothermally altered zones.

Four profiles were sampled from different bedrock types from the surface down into the mine to obtain information about mineralogical and geochemical changes, in particular the behaviour of U, Th and REEs, produced by the low-temperature weathering cycle (Fig. 4).

The weathered cover in the Osamu Utsumi mine may be divided into an upper laterite horizon and a lower saprolite horizon according to textural characteristics. Laterite and saprolite are separated by a transition zone of about 20–40 cm in thickness. In contrast, the transition from the saprolite horizon to the underlying oxidised bedrock is normally sharp and displays no marked transition zone. Along fractures, the formation of saprolite may penetrate deep into the oxidised bedrock. Remnants of intact oxidised bedrock (corestones) completely surrounded by saprolitic material are often observed in the saprolite and in some cases in the laterite; the contact is usually sharp with no distinct transition zone. All these observations clearly demonstrate the strong dependence between the formation of the weathering cover and the facility for percolation and precipitation.

An important factor controlling the chemical composition of the weathering cover in the Osamu Utsumi mine area is the mineralogical composition of the underlying parent rocks consisting mostly of hydrothermally altered phonolites and nepheline syenites mainly composed of K-feldspar, illite and kaolinite. Of these major components, kaolinite and, to a lesser degree, illite are fairly resistant to weathering in the Poços de Caldas plateau and therefore occur in large amounts within the weathered cover of the mine. This might also explain the lack of bauxite formation on top of hydrothermally altered ("potassic") rocks in the plateau; bauxite deposits usually occur in association with all different kinds of phonolitic and nepheline-syenitic rocks unaffected by hydrothermal alteration (Almeida, 1977).

5.1.5.1. Saprolite

The saprolite horizon is defined as a horizon where the original rock texture is still mainly preserved, although its mineralogical composition is transformed to a major degree. The transformation of the original mineralogical composition is combined with an increase in total porosity and a decrease in bulk density from the bedrock to the saprolite horizon.

Saprolite horizons occur in the mine in variable thicknesses. The most massive horizons are observed capping the coarser-grained bedrock types (nepheline syenite about 50 m; plc-phonolite about 25 m) in ore bodies A and B. In contrast, the horizons are less developed when associated with the more fine-grained bedrock varieties (volcanic phonolite about 12 m; cpx-phonolite about 10 m) in ore body E. The saprolite is generally yellowish-white in colour with heterogeneously distributed zones and spots of various colours (yellow, red, brown, violet, black). Yellow and brown colours are mainly due to accumulations of Fe-hydroxides, whereas red, violet and black colours represent accumulated zones of Fe- and Mn-oxides/hydroxides in varying ratios.

Major crystalline components of the saprolite horizon are kaolinite, illite/sericite and iron-hydroxides (mainly ferrihydrate and goethite). K-feldspar may still be present as a major component near the contact to the bedrock, but its modal abundance drastically decreases higher up in the saprolite horizon. Gibbsite, in contrast, is not observed in the lower levels, only occurring higher up, especially within the more porous saprolites capping the nepheline syenite and plc-phonolite. Resistate minerals (Ti-phases, Zr-phases) and concretions of Mn-hydroxides occur in minor and trace amounts. The most important trace and minor components formed under weathering conditions, for example alunite, jarosite, lithiophorite and the crandallite group minerals florencite, goyazite and gorceixite, tend to be heterogeneously distributed within the saprolite horizons.

5.1.5.2. Laterite

The original rock texture is no longer preserved in the laterite horizons. The transition from saprolite to laterite is continuous, although the contact zone is very irregular. The lowest laterite zone is normally composed of consolidated clay material, mainly yellow and white in colour, and is normally quite thin (0.5–1 m) and not always developed. Further up the vertical profile there occurs a zone where Fe- and Mn-hydroxides become more concentrated, forming nodular aggregates (centimetre to decimetre in size) embedded in a fine-grained clay matrix. This zone displays a mottled yellow-redbrown-black colour and varies in thickness between about 2 m and 20 m. Generally, indurated red-brown-coloured layers strongly enriched in nodules occur towards the top of this zone (ferricrete). Such ferricretes, normally in the range of 0.05–0.5 m thick, repeatedly occur, separated by mottled, less rich zones. In its uppermost zone, which ranges in thickness between 0.5–15 m, the laterite consists of unconsolidated fine-grained crystalline and amorphous material. Finely disseminated Fe- and Mn-hydroxides again occur, and are responsible for the fairly homogeneous yellowbrown colour characteristic of these levels.

Kaolinite and gibbsite are the predominant crystalline phases in the laterite, followed by crystalline Fe- and Mn-hydroxides. Illite, another important component, is mainly derived from the parent rock as evidenced by their stable isotope composition (Waber, 1990). Much more abundant than in the saprolite are amorphous Fe- and Al-gel, and heavy minerals more resistant to weathering are mainly found in association with ferricretes or nodules. Newly formed mineral phases such as alunite, jarosite, lithiophorite and the crandallite group minerals generally show the same heterogeneous distribution as in the saprolite, but are more abundant.

5.1.5.3. Modal content

A compilation of the modal abundance in single samples from the four investigated profiles is given in Table VI. The mineralogical evolution illustrated in the four profiles extending from different bedrock environments to the surface is presented graphically in Figure 7.

5.1.5.4. Porosity measurements

A strong increase in total porosity of 10–15 vol.% occurs at the junction between the oxidised bedrock and the saprolite (Table VII; Fig. 8). This increase is clearly a result of K-feldspar dissolution and its pseudomorphic replacement by sparry clay aggregates. Throughout the saprolite as a whole, total porosity varies between 25–40 vol.%, mainly depending on the original grain-size of the underlying bedrock. A further drastic increase in total porosity of 15–20 vol.% (Table VII; Fig. 8) occurs at the junction between the saprolite and the laterite. In the laterite the porosity (40–60 vol.%) is strongly dependent on the amount of Fe- and Mn-accumulations, resulting in a very heterogeneous distribution. The highest total porosity and the lowest bulk density are recorded for the uppermost laterite zone.

5.1.5.5. Mineralogy

K-felds par

K-feldspar is no longer stable under the conditions occurring within the weathering zone. In the laterite zone K-feldspar is totally decomposed, and in the saprolite the fine-grained K-feldspar of the rock matrix is completely pseudomorphed by kaolinite and illite, whereas coarser K-feldspar phenocrysts are more frequently preserved, especially in the lower levels. Such K-feldspar displays etch pitting which is crystallographically controlled on the surface, clearly indicating dissolution of the K-feldspar. Textural evidence reveals the decomposition of K-feldspar to mainly

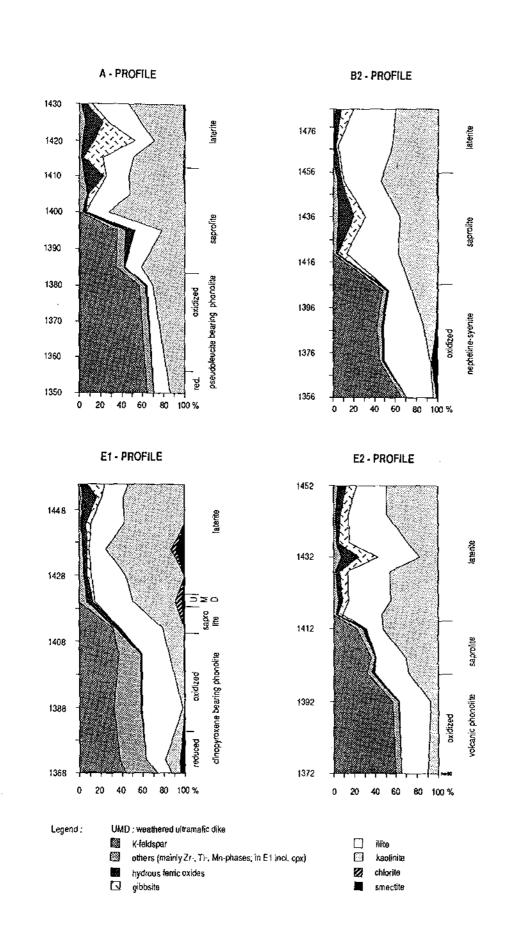


Figure 7. Mineralogical compositions in four weathering profiles from different parent rocks. Profile locations are indicated in Figure 4.

A-60 A-61		KF	Gib	HFO	Ill	Kao	Chi	ition Sm	Alu	Jar	Flor	Gor	Goy	Mn-m	Ti-m	Others
	LAT		m	m	М	M		tr	tr		·····,				tr	tr
10	LAT		m	Μ	Μ	Μ		tr						ш	tr	m
4-62	LAT		Μ	Μ	Μ	М									tr	tr
A-63	LAT		М	m	Μ	Μ	tr		m	tr	tr				tr	tr
\-64	SAP		m	М	Μ	Μ		m	tr		m	tr		tr	m	m
A-65	SAP		m	m	М	М			tr						tr	tr
A-66	SAP			m	Μ	М		tr			tr	tr	tr	m		
A-67	SAP	Μ		m-M	М	М									tr	tr
\-68	SAP	m		m	Μ	М			Щ.			m		m	tr	tr
A-69	SAP	М		tr-m	М	Μ	tr-m		m				tr	tr	tr	tr
4-70	PlcPh ox	Μ		m	Μ	Μ	tr	tr	m						tr	tr
A-84-A	PlcPh red	М			Μ	M	tr	tr							tr	m**
Sample	ni mine, ore body Rock type	KF	Gib	HFO	III	Kao	Chl	Sm	Alu	Jar	Flor	Gor	Goy	Mn-m	Ti-m	Others
B2-41	LAT		M	<u>т</u>	M	M									tr	tr
	LAT				Μ	2.5									tr	tr
B2-43	LAT		m	m	TAT	Μ										
	SAP		tr	m m	M	Μ	m		tr	tr					tr	m
B2-45							m		tr tr	tr				m		
B2-45 B2-47	SAP		tr	m	Μ	Μ	m			tr				m	tr	m
B2-45 B2-47 B2-49	SAP SAP	м	tr M	m M	M M	M M	m m	Ťユ	tr	tr		tr		m tr	tr tr	m tr
B2-43 B2-45 B2-47 B2-49 B2-51 B2-53	SAP SAP SAP	M M	tr M	m M m	M M M	M M M		та та	tr	tr		tr tr	m		tr tr tr	m tr tr
B2-45 B2-47 B2-49 B2-51	SAP SAP SAP SAP		tr M	m M m m	M M M	M M M M			tr	tr	m		m		tr tr tr tr	m tr tr tr

-

TABLE VI Mineralogical composition of four profiles from the original ground surface down to the parent rock in ore bodies A, B and E.

Sample	Rock type	KF	Gib	HFO	111	Kao	CPI	Sm	Alu	Jar	Flor	Gor	Goy	Mn-m	Ti-m	Other
E1-88	LAT	·	M	ůn.	M	M								tr	tr	tr
21-71	LAT		m	М	М	Μ								tr	tr	tr
1-91	LAT		m	m	Μ	Μ								tr	tr	tr
1-72	LAT		m	m	Μ	Μ	m	m			tr			tr	tr	tr
1-92C	LAT		m	m	Μ	Μ	tr	m					tr	m	tr	tr
1-73	UMD		tr	m	М	М	m	m			m	m		m	tr	tr
1-96	SAP	М	tr	Щ	М	М									tr	tr
1-74	CpxPh ox	Μ		m	Μ	Μ		m	tr	tr					m	m
1-75	CpxPh ox	Μ		m	M	Μ			tr		tr				m	m
1-76	CpxPh fresh	Μ			М	Μ	tr	Μ	tr						tr	M*
1-77	CpxPh red	М			М	M	tr	Μ							tr	M*
E1-78	CpxPh red	М			Μ	M	m	M			tr				tr	M*

Sample	Rock type	KF	Gib	HFO	TĚ	Kao	Chl	Sm	Alu	Jar	Flor	Gor	Goy	Mn-m	Ti-m	Othe
E2-110	LAT		M	 m	M	M						tr		m	tr	tr
E2-111	LAT		m	m	М	М									tr	tr
E2-112	LAT		Μ	m	М	М			tr	tr	tr				tr	tr
E2-113	LAT		M	Μ	М	М			, tr	m				tr	tr	tr
E2-114	LAT		m	m	Μ	М									tr	tr
E2-115	LAT		m	m	М	М					tr				tr	m
E2-116	LAT		m	m	Μ	Μ					tr				tr	tr
E2-118	SAP	М	tr	m	М	М		tr					m		tr	tr
E2-119	SAP	М		tr-m	Μ	М			tr						tr	tr
E2-120	SAP	М		m	Μ	Μ				tr			tr		tr	tr
E2-99	VLPh ox	М		tr-m	Μ	M						tr	tr		tr	tr
E2-102	VLPh red	М			М	Μ									tr	tr**

LAT – laterite SAP – saprolite

NeS – nepheline syenite PicPh – pseudoleucite-bearing phonolite CpxPh – clinopyroxene-bearing phonolite VLPh – volcanic leucocratic phonolite

TABLE VII

Porosity in four profiles from the original ground surface down to the parent rock in ore bodies A, B and E.

A-Profile				B2-Profile							
Sample	Rock type	Density	Porosity (%)	Sample	Rock type	Density	Porosity (%)				
A-60	LAT	1.42	45.2	B2-41	LAT	1.18	55				
A-61	LAT	1.15	49.1	B2-43	LAT	1.15	56.5				
A-62	LAT	1.16	57,2	B2-45	SAP	1.16	57				
A-63	LAT	1.29	51.9	B2-47	SAP	1.39	50.5				
A-64	SAP	1.87	34.6	B2-49	SAP	1.19	55.5				
A-65	SAP	1.73	34.5	B2-51	SAP	1.83	30.5				
A-66	SAP	1.52	41.3	B2-53	NeS	2.3	12.5				
A-67	SAP	1.28	52	B2-55	NeS	2.21	15.5				
A-68	SAP	2.18	23.2	B2-57	NeS	2.25	12.5				
A-69	SAP	1.59	38.2								
A-70	PlcPh	1.95	25.1								
A-84-A	PlcPh	2.35	8.9								
E1-Profile	 ¢		··	E2-Profile	 e						

Sample	Rock type	Density	Porosity (%)	Sample	Rock type	Density	Porosity (%)				
E1-88	LAT	1.14	59.3	E2-110	LAT	1.41	46.9				
E1-71	LAT	1.31	50.2	E2-111	LAT	1.41	46.5				
E1-91	LAT	1.27	51.5	E2-112	LAT	1.36	48.6				
E1-72	LAT	1.09	56.9	E2-113	LAT	1.25	55				
E1-92C	LAT	1.21	54.9	E2-114	LAT	1.18	51.5				
E1-73	UMD	1.3	54.7	E2-115	LAT	1.27	51.8				
E1-96	SAP	1.68	35	E2-116	LAT	1.23	53.6				
E1-74	CpxPh	2.27	11.8	E2-118	SAP	1.43	45.5				
E1-75	CpxPh	2.37	7.8	E2-119	SAP	1.68	35				
E1-76	CpxPh	2.61	<1	E2-120	SAP	1.56	41				
E1-77	CpxPh	2.41	6.4	E2-99	VL,Ph	2.3	7.2				
E1-78	CpxPh	2.34	7.5	E2-102	VLPh	2.3	7.2				

Rock types:

LAT	-	laterite
SAP	_	saprolite
UMD	-	ultramafic dyke
PlcPh	-	pseudoleucite-bearing phonolite
NeS	-	nepheline syenite
CpxPh	-	clinopyroxene-bearing phonolite
VLPh	_	volcanic leucocratic phonolite

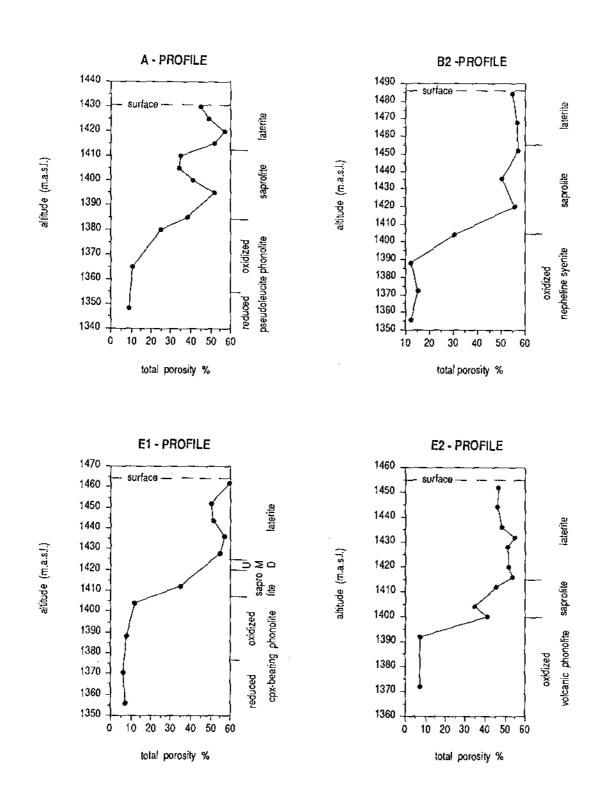


Figure 8. Variation of total porosity in four weathering profiles from different parent rocks. (Profile locations are indicted in Figure 4).

kaolinite and illite and, in certain zones, to gibbsite. This transformation occurs according to the following reactions:

K-feldspar kaolinite \leftrightarrow $2KAISi_{3}O_{8} + 2H_{aq}^{+} + 9H_{2}O$ ---- $Al_2Si_2O_3(OH)_4 + 2K^+_{aq} + 4H_4SiO_{4aq}$ K-feldspar illite ... 3KAlSi₃O₈ + 2H⁺_{aq} + 12H₂O \leftrightarrow $KAl_{3}Si_{3}O_{10}(OH)_{2} + 2K^{+}_{aq} + 6H_{4}SiO_{4aq}$ K-feldspar gibbsite ↔ KAlSi₃O₈ + H^+_{ag} + $7H_2O$ \leftrightarrow Al(OH)₃ + K⁺₃₀ + 3H₄SiO_{4 au}

The transformation of K-feldspar to kaolinite is the most abundant decomposition reaction of K-feldspar. This is reflected in the increase of the kaolinite:illite ratio from the lower to the upper levels in the saprolite horizon, always bearing in mind the strongly heterogeneous distribution of these two components in the bedrock.

Kaolinite

Kaolinite is the most abundant silicate mineral phase formed during weathering. However, to quantify the newly formed kaolinite is impossible due the high and heterogeneous abundance of kaolinite in the hydrothermally altered bedrocks. SEM investigations show that kaolinite resulting from secondary weathering tends to form more sparry aggregates comprising less well-defined crystals than in the bedrock. Densely packed kaolinite "booklets", typical for the hydrothermally altered bedrock, become less frequent towards the higher levels of the saprolite horizon, eventually disappearing in the laterite. The first transformation of kaolinite to halloysite and gibbsite takes place in the upper part of the saprolite; however, transformation of kaolinite to gibbsite in the saprolite is restricted to those horizons covering the nepheline syenite and plc-phonolite, displaying increased total porosity when compared to that above the other bedrock units.

Illite/sericite

In common with kaolinite, difficulties also arise in the case of illite when distinguishing between hydrothermally formed illite/sericite and that formed during weathering. In several saprolite samples a bimodal grain-size distribution is observed. Hydrothermal illite/sericite, mainly occurring along fractures and associated with pseudomorphically replaced nepheline, is present in grain-sizes of about 2μ , with some coarser sericite flakes reaching about 40μ . In contrast, illite/sericite forms larger crystals (about $40-100\mu$) around corroded K-feldspar and again in fissures. Such sericite flakes partially overgrow fine-grained hydrothermal illite in nepheline pseudomorphs, and is thus thought to be of a weathering origin. Higher up in the laterite profile, illite becomes more and more unstable and breaks down to kaolinite and gibbsite. However, dissolving illite/sericite is found in all four profiles up to the surface. The major part of the partially preserved illite/sericite is of hydrothermal origin, as evidenced by its stable isotope composition. Factors isolating the illite/sericite from complete dissolution include Fe- and Mn-hydroxide coatings and being embedded in a dense framework of kaolinite, both of which protect the illite/sericite from further access to water. The chemical composition of the illite/sericite itself is also an important factor (Waber, 1990). Illite-smectite mixed-layers are only observed in the saprolite horizons overlying the plc-phonolite and nepheline syenite.

Gibbsite

Gibbsite occurs in the saprolite horizon only in the uppermost levels capping the plc-phonolite and nepheline syenite. Here it occurs in grain-sizes of about $2-20\mu$, mainly infilling pore spaces and fissures. In the laterite, gibbsite becomes more and more abundant towards the surface. Textural relationships indicate the formation of gibbsite mainly from the decomposition of kaolinite according to the following reaction:

 $Al_2Si_2O_5(OH)_4 + 5H_2O \Rightarrow 2Al(OH)_3 + 2H_4SiO_{4aq}$

In certain zones gibbsite is also formed by the transformation of K-feldspar. Frequently observed is an intimate relationship between gibbsite and amorphous gel material, suggesting gibbsite formation from amorphous Al-gel in the upper zones of the laterite.

Fe-oxides/hydroxides

In contrast to the bedrock oxidised zone, the Fe-hydroxides are no longer dispersed over the whole rock but tend to be more concentrated in specific zones (ferricretes), especially in the laterite. Amorphous to poorly crystalline Fe-hydroxides are the most abundant iron phases in the upper part of the laterite. Within concretions of such phases, goethite and, if further isolated from water, hematite may form through aging. Lower down the profile the abundance of goethite increases compared to the poorly crystalline Fe-hydroxides.

Autoradiography of the laterite and saprolite samples reveals a close relationship between the degree of crystallinity of the iron phases and their capacity for absorbing radionuclides. Thus, around poorly crystalline Fe-hydroxides a more intense α -radiation halo is always developed in contrast to aggregates of goethite and hematite, where such haloes are often lacking. This is further supported by the selective leaching studies performed on samples from the weathering cover (see Appendix 2).

U-, Th- and REE-phases

No secondary uranium phase could be detected in the weathering zone; uranium is mainly absorbed on Fe-hydroxides or partly incorporated in preserved brannerite relicts and in secondary Th- and REE-phases. The latter are fairly abundant in certain zones, the most important among them being florencite, thorogummite, goyazite, gorceixite and crandallite. However, their distribution is very heterogeneous over the entire weathering profile.

Relict minerals

The most important relict minerals unaffected by the weathering solutions are zircon, Zr-minerals, and Ti-oxides (e.g. brannerite, leucoxene). These minerals all become residually enriched towards the surface by the dissolution and removal of the overlying, less resistant minerals. Monazite is also present in such residual mineral assemblages, although it may be of secondary origin.

5.2. Geochemistry

Intense hydrothermal alteration and mineralisation have resulted in the unique chemical composition of the rocks encountered in the Osamu Utsumi mine area, in contrast to analogous rock types generally exposed in the Poços de Caldas alkaline complex (see Ulbrich, 1984; Schorscher and Shea and Shea, this report series; Reps. 1 and 4). As previously stated, the mineralogical investigations revealed three major hydrothermal stages: potassic alteration, disseminated mineralisation (mainly pyritisation) and vein-type mineralisation (mainly Zr-REE-U-Th-Mo). In order to provide a general chemical characterisation of the different rock types, a set of samples were selected which display typical alteration and disseminated mineralisation patterns. Vein-type mineralisation is excluded from these considerations and is discussed in more detail in Section 5.2.3. However, it has to be kept in mind that vein-type mineralisation occurs in all the rocks investigated, although to markedly varying degrees.

Superimposed on the hydrothermal alteration is the oxidation of the rocks due to downward-migrating oxidising groundwaters. These processes which began after hydrothermal activity had ceased, are still taking place at the present time. Oxidation of the rocks occurs at low temperatures and represents the initial stage of meteoric weathering.

5.2.1. Phonolites

The petrography of the phonolite groups, based on relict textural and mineral criteria that survived the magmatic and deuteric stages, shows a marked overlap in chemical composition; within individual groups there is considerable scattering. Comparison of the hydrothermally altered phonolites with those incipiently altered and non-altered phonolites from the mine walls (profile E1, NW-wall, samples E1-77, E1-78 and E1-76, respectively; Table VIII) and the regional phonolites (Table IX) indicates the general trend of the hydrothermalism.

In borehole F1, reduced and oxidised leucocratic phonolites are the predominant rocks, whereas reduced pseudoleucite- and clinopyroxene-bearing phonolites were recovered in borehole F3. Chemical analyses and the elemental variation with depth in these boreholes are given in Appendix 4. Major and trace element distributions for the different phonolitic rocks in the reduced and oxidised states are shown as a Harker diagram in Figure 9. Average compositions are listed in Table VIII.

		Leucocratic phonolite oxidised n=6	Leucocratic phonolite reduced n=21	hermally altered roc Volc. leucocrat. phonolite oxidised n=8	Volc. leucocrat. phonolite reduced n=2	Pseudoleucite phonolite reduced n=6	Pic-Cpx phonolite reduced n=9	Cpx-bearing phonolite oxidised n=2	Cpx-bearing phonolite red. "hydroth." n=2	Cpx-bearing phonolite red. "fresh" n=1
SiO ₂	wt.%	55.74	56.89	56.59	56.13	55.50	55.87	56.57	57.14	53.08
TIO		0.53	0.44	0.47	0.53	0.54	0.41	0.47	0.44	0.39
Al2Õ3		23.28	21.80	23.01	21.83	21.70	22.20	22.73	22.22	20.21
Fetot		3.04	2.53	2.52	2.72	2.75	2.35	1.38	1.37	4.54
MnÖ		0.00	0.04	0.00	0.00	0.00	0.00	0.02	0.02	0.47
MgO		0.03	0.05	0.03	0.10	0.08	0.15	0.16	0.14	0.26
CaO		0.00	0.19	0.00	0.05	0.02	0.06	0.02	0.66	1.49
Na ₂ O		0.29	0.36	0.33	1.00	0.57	0.99	0.41	0.45	4.85
K2Ô		12.96	13.72	13.48	13.14	13.06	13.44	12.83	13.14	9.08
P_2O_5		0.07	0.06	0.04	0.11	0.12	0.10	0.08	0.07	0.04
LÕI		3.27	3.08	2.58	3.34	3.40	2.64	3.89	2.41	2.54
CO_2		n.a.	n.a.	п.а.	0.17	0.21	0.24	0.13	0.14	1.58
F	ppm	1218	2085	п.а.	1324	1280	1466	n.a.	n.a.	D.a .
Ba		583	677	823	487	688	913	558	678	453
Rb		315	309	349	273	297	294	263	289	226
Sr		188	198	170	581	335	575	621	868	2163
Pb		30	4	28	40	30	51	b.d.	b.d.	6
Th		46	30	51	43	60	47	28	48	34
U		185	20	54	25	109	46	6	11	12
Nb		225	188	146	268	234	219	187	224	219
La		309	268	326	438	341	403	382	380	278
Ce		673	311	617	384	357	401	318	341	296
Nd		83	61	73	71	72	82	81	79	52
Y		73	54	58	64	97	111	65	82	45
Zr		1360	1009	738	613	2684	1344	678	762	749
v		239	236	167	333	259	218	183	244	74
Cr		7	6	8	b.d.	b.d.	b.d.	b.d.	b.d.	b.d.
Ni		5	b.d.	6	b.d.	4	b.d.	b.d.	b.d.	b.đ.
Co		6	5	6	4	11	4	b.d.	b.d.	5
Cu		b.d.	b.d.	b.d.	b.d.	b.d.	b.d.	b.d.	b.d.	b.d.
Zn		24	222	8	104	248	220	62	60	171
Hf		12	10	7	5	20	16	n.a.	n.a.	n.a.
Ga		40	38	36	5	36	n.a.	36	43	36
Sc		3	3	3	6	5	6	4	8	2
S		27	8237	34	8524	12574	5925	766	2149	1601

TABLE VIII Geochemical average values of the different hydrothermally altered rocks from the Osamu Utsumi mine (data by XRF; breccia data by ICP-EMS).

XRF-data; n.a. = not analysed, b.d. = below detection.

		Ne-Syenite	Ne-Syenite		Ne	-Syenite	Phonol. dyke	Volc. breccia
		oxidised	reduced		rec	-353 luced	F4-353 reduced	F4-353 reduced
		n=4	n=7		n=		n=1	n=6
SiO2 TiO2	wt.%	56.53 0.52	54.65	SiO ₂ wt TiO ₂	L% 54. 1.3	3	53,7 0.66	56.73 0.43 17.55 5.34 0.36 0.19
TiO2		0.52	0.68	TiO2	1.3	6	0.66	0.43
Al ₂ O ₃ Fe _{tot} MnO		24.61	19.22 4.34	Al2Ö3 Fc2O3 MnO	19.	4	19.6 5.07 0.73	17.55
retot		1.70	4.34	Fe2O3	4.3	2	5.07	5.34
MnO		0.06 0.16	0.61	MilO	0.9 0.2	Z	0.75	0.30
CaO		0.10	0.13 0.62 0.63	CaO	0.0	, 12	0.21 0.17 0.12	0.03
NacO		0.03 0.01	0.62	NaoO	0.1	1	0.17	0.33
K-O		13 21	13.30	K Ô	13.	ģ	13.7	13.8
Pros		13.21 0.08	0.05	P2Os	0.0	4	13.7 0.05	13.8 0.05
iối		2.94	2.72	ĪOĪ	3.7	9	4.16	3.75
MBC MgO CaO Na2O K2O P2O5 LOI CO2		n.a.	0.05 2.72 1.08	MaO CaO Na2O K2O P2O5 LOI CO2	n.;		п.а.	n.a.
F	ppm	n.a.	4009	F DD	ារា ពារ	a.	n.a.	n.a.
Ba Rb		1217	670	Ba	140	6	671 328	489
Rb		313 926 18 54 14 129 307	670 383 215 11 36 56 377 335 357 69 38 1629	Rb Sr Pb Th	30 28	b D	328	360 190
Sr Pb		920	215	5C D5	28	0	584	190
ro Th		10	11	10 Th	n.4	1. 1	n.a. 27 24 272 211 311 64	n.a.
Ū"		14	56	Ŭ"	3 2	4	24	71 29 234 248 327 80
Ňb		129	377	Nb	29		272	234
La		307	335	Ĺa	29 18	Ğ	211	248
Ĉe		299	357	Ce	2 <u>4</u>	1	311	327
Nd		90	69	Ce Nd	24 6	Ö	64	80
Y		299 90 57	38	Y	n.a 81	a.		n.a.
Y Zr V		317	1629	Y Zr V	81	6	п.а. 1050	n.a. 8997 57
V		351	137	V	12	0	140 3	57
Ċr Ni		5	b.d.	Ċr Nî		3	3	2
NI O		'	b.đ. 7	N1		3	b.d. 3	4
0		b.d.		Co		1 c	3 5	1
20		b.đ. 57	b.d. 306	Cu 75	16	נ ד	280	4
Z.I. HIf		п.а.	18	Cu Zn Hf	16 1	5	280 17	133 158
Ga		43	n.a.	Ga	n.a		л.а.	п.а.
Sc		6	4	Sc		1	1	1
Co Cu Zn Hf Ga Sc S S		355	13183	Sc S	n. a	-	n.a.	л.а.
				÷				

TABLE VIII (contd.)

0

XRF-data; n.a. = not analysed, b.d. = below detection.

ICP-MS data; n.a. = not analysed, b.d. = below detection.

TABLE VIII (contd.)

Samples used for average value calculations presented in table.

	Reduced	Oxidised
Leucocratic phonolite	F1-75-1A F1-101-1A F1-11	7-1A F1-45-1A
	F1-75-1B F1-104-1A F1-11	8-1A F1-47-1A
	F1-77-1A F1-106-1A F1-11	9-1A F1-50-1A
	F1-77-1B F1-107-1A F1-12	1-1A F1-55-1A
	F1-78-1A F1-112-1AD F1-12	
		6-1AA F1-63-1A
	F1-95-1A F1-113-1B F1-12	
olcanic leucocratic	F3-10-1A	F1-1-1B
honolite	E2-102	F1-10-1A
		F1-14-1A
		F1-20-1A
		F1-20-1E
		F1-23-1A
		F1-31-1A
		F1-33-1A
seudoleucite-bearing	F1-91-1A	
nonolite	F3-74-1B	
	F3-75-1A	
	F3-79-1A	
	A-84-A	
	A-86-B	
c-clinopyroxene-bearing	F3-20-1B	
ionolite	F3-21-1B	
Jonome	F3-23-1B-A	
	F3-28-1A	
	F3-36-1A	
	F3-46-1B	
	F3-48-1A	
	F3-64-1A F3-69-1A	
linopyroxene-bearing	E1-77	E1-74
honolite	E1-78	E1-75
honolitic dyke	F4-353-PhD	
lepheline syenite	F4-91-1A	F4-22-1A
	F4-129-1A	B2-53
	F4-413-1AA	B2-55
	F4-413-1AB	B2-57
	F4-413-1AC	
	F4-413-1AD	
	F4-413-1AE	
	F4-353: NS1-1 to 11	
Volcanic breccia	F4-353: NS2-1 to 6	

Ň

À. M

TABLE IX

		Reg. subvolc. phonolite	Reg. volcanic phonolite	Reg. hypabyss. Ne-Syenite	Regional Ne-Syenite
		n = 2	n=4	n = 2	n =2
			·		
SiO2	wt.%	52.87	53.11	52.76	52.44
TiO ₂		0.66	0.56	0.66	0.79
Al ₂ O ₃		19.57	19.64	19.39	19.40
Petot		4.14	3.73	4.22	4.00
MnO		0.00	0.00	0.25	0.26
MgO		0,31	0.22	0.31	0.34
CaO		1.85	1.55	1.89	1.67
Na2O		7,55	7.63	7.60	7.03
K2O		8.26	8.26	8.24	7.76
P2O5		0.10	0.06	0.09	0.11
LOI		1,44	1.35	1.32	3.29
CO2		n.a.	п.а.	n.a.	n.a.
F	ррт	1983	1561	2406	1276
Ba		425	50	316	421
Rb		160	154	160	143
Sr		2327	1421	1973	2423
թե		5	2	8	12
Th		8	5	11	20
U		b.d.	b.d.	b.d.	b.d.
Nb		212	261	238	275
La		250	279	261	245
Ce		316	379	340	338
Nd		82	100	87	90
Y		36	41	40	48
Zr		880	885	993	1182
v		72	72	73	46
Cr		b.d.	b.d.	b.d.	b.d.
Ni		b.d.	b.d.	b.d.	b.d.
Co		10	19	8	7
Cu		b.d.	b.d.	b.d.	b.d.
Zn		153	165	166	191
Hf		12	10	13	17
Ga		n.a.	n.a.	n.a.	n.a.
Sc		b.d.	b.d.	b.d.	b.d.
S		8153	6229	1027	712

Geochemical average values for hydrothermally unaffected regional samples (XRF-data from Schorscher and Shea, this report series; Rep. 1).

XRF-data; n.a. = not analysed, b.d. = below detection.

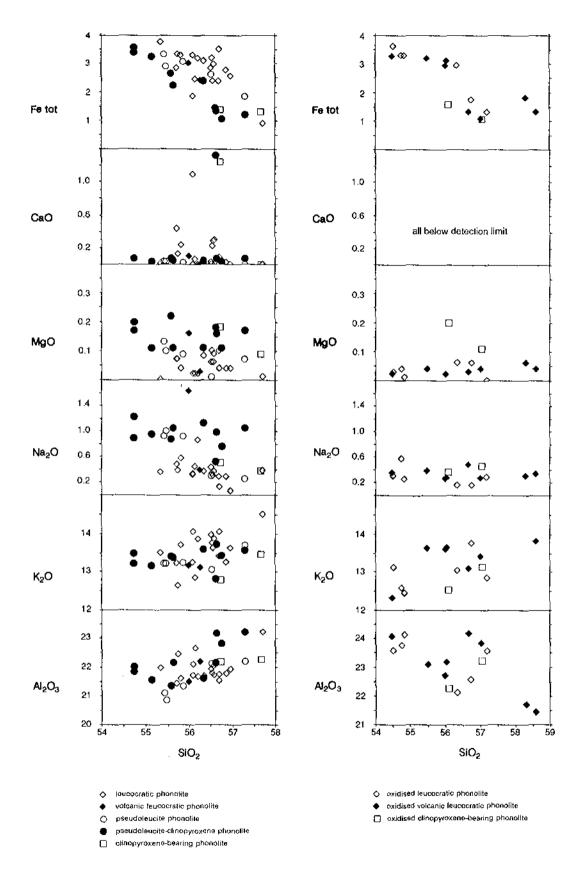


Figure 9. Harker diagrams for selected major and trace elements of hydrothermally altered phonolites from the Osamu Utsumi uranium mine.

(Samples from boreholes F1 and F3; cpx-phonolite from E1-profile: reduced samples E1-77, E1-78, oxidised samples E1-74, E1-75).

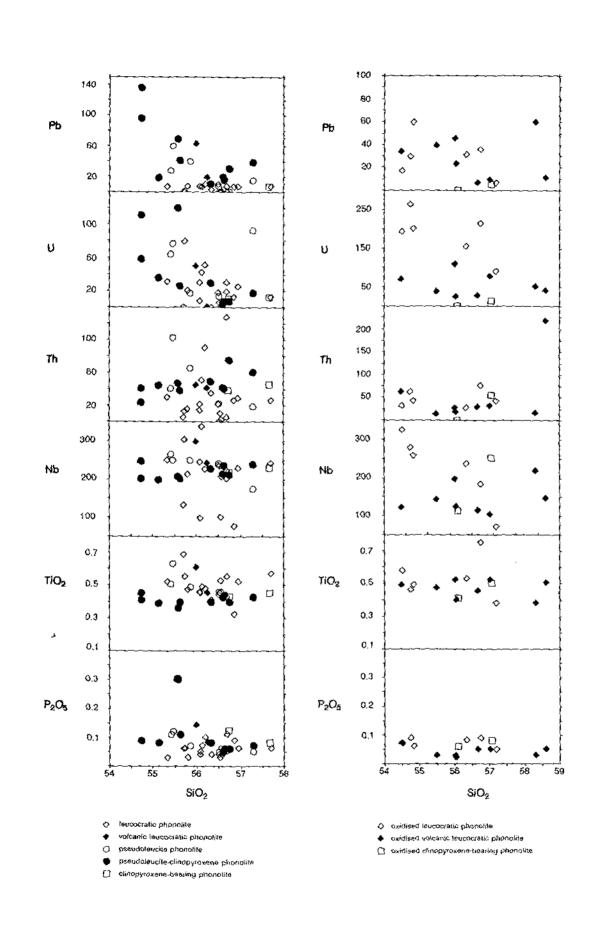


Figure 9 (contd.).

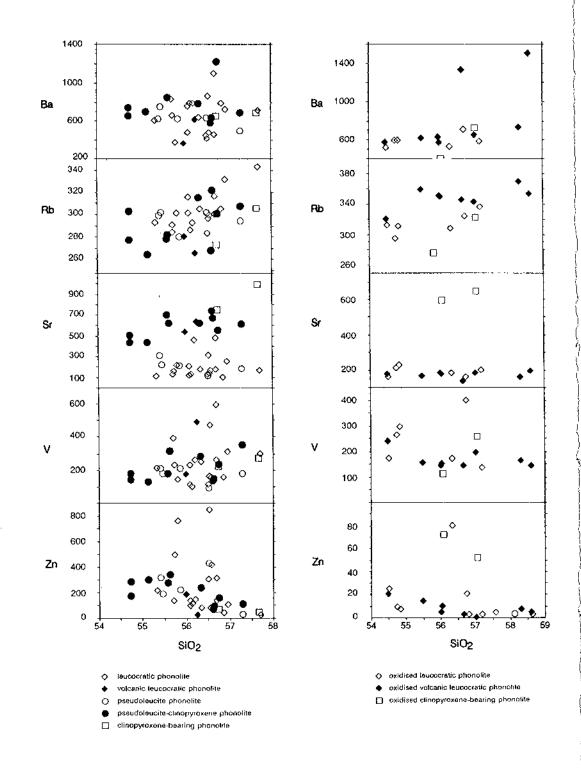
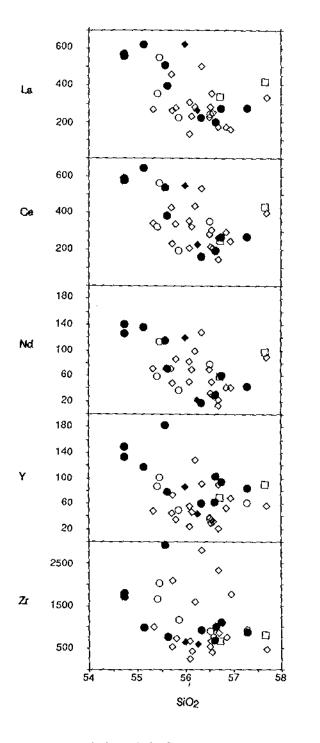


Figure 9 (contd.).

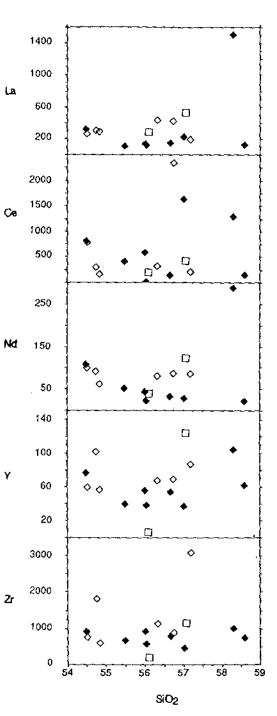


Operation phonolite

volcanic leucoscalic phonolite

pseudoleucita phonofila
 pseudoleucita-clinopyrox.

pseudoleucite-clinopyroxene phonolite
 clinopyroxene-bearing phonolite



O oxidised leucocratic phonolite

oxidised volcanic laucocratic phonolite

oxidised clinopyroxene-bearing phonolite

5.2.1.1. Major elements

The reduced phonolitic rocks are all characterised by their strongly elevated potassium contents, a fact that led to the term "potassic rocks" being commonly used in the earlier literature (e.g. Utsumi, 1971; Almeida Filho and Paradella, 1977; Ulbrich, 1984). The potassium contents for the hydrothermally altered phonolites range from 12.5 - 14.5 wt.% K₂O, compared to an average of about 8 wt.% K₂O (Schorscher and Shea and Shea, this report series; Reps. 1 and 4; Ulbrich, 1984) for regional phonolitic rocks not affected by hydrothermal alteration.

In Figure 10 the average compositions of the different hydrothermally altered phonolitic rocks are normalised to the mean value for the regional rocks. SiO_2 and Al_2O_3 are slightly increased, whereas total iron and particularly Na_2O , CaO, MgO and MnO are always strongly to completely depleted in the mine phonolites when compared to the regional phonolites.

Only rare systematic variations in major elements were observed in the phonolite samples when boreholes F1 and F3 are compared with the mine walls. However, the observed mineralogical zoning around the breccia pipes is also reflected in the chemical composition. Thus, a tendency towards a positive SiO_2 -Al₂O₃ correlation is developed as a function of decreasing distance from the breccia pipes. Such a trend is represented, for example, by the leucocratic phonolite (Fig. 9). In contrast, the pseudoleucite-clinopyroxene phonolites more distant from the breccia pipes have fairly constant K₂O values over the same range in SiO_2 . Al₂O₃ displays an antipathetic pattern with a positive correlation in the pseudoleucite-clinopyroxene phonolite. This is reflected mineralogically in the observed zoning of a central zone rich in K-feldspar when compared to the more argillically altered marginal zones.

The bimodal distribution of Na_2O between the pseudoleucite-clinopyroxene phonolite (average 0.95 wt.%) and the leucocratic phonolite (average 0.37 wt.%) supports the above observations. In the unaltered regional samples sodium mainly occurs in aegirine-augite and, to a lesser extent, in alkali feldspar (Ulbrich, 1983; Ulbrich, 1984). In the potassic rocks clinopyroxene is totally decomposed and the alkali feldspars have suffered an almost complete exchange of the albite component. Yet, this alkali-exchange is less pronounced in the phonolites farther from the breccia pipes, where, in addition, some of the sodium is contained in clay minerals (illite) that occur in the clinopyroxene pseudomorphs. Both MgO and CaO have very low concentrations in all the phonolitic rocks; MgO is mainly present in clay minerals from the clinopyroxene-bearing types. Hydrothermally induced carbonate is responsible for the elevated CaO-contents found in a few samples.

In the reduced rocks, by far the largest contribution of iron is present as ferrous iron in pyrite. The observed spread in total iron reflects, to a certain degree, the intensity of the hydrothermal pyrite impregnation. In the pseudoleucite-clinopyroxene phonolite, Fe_{tot} is negatively correlated with SiO₂ and Al₂O₃. This reflects to a certain degree the mineralogical observation that pyrite impregnation decreases with increasing argillic alteration.

5.2.1.2. Trace elements

Trace element compositions of the different phonolite types are very complex (Fig. 9). From the figure it becomes obvious that the multistage hydrothermal overprint did not result in a homogeneous alteration/mineralisation pattern in the different phonolite types. In addition, primary differences in trace element composition are still partly preserved (e.g. Sr). In Figure 11 the average trace element compositions of the hydrothermally altered phonolites are normalised to the mean values for the regional rocks. In common with all the different phonolite types encountered in the Osamu Utsumi mine are the enhanced average contents of Ba, Rb, Pb, U, Th, Y, V, and S, and the strong depletion in Sr and Co compared to the regional samples. F, Zr, Hf and Zn are enriched in some and depleted in other phonolite types of the mine. Of the LREEs, La is commonly slightly enriched, Ce displays similar values, and Nd is depleted compared to the unaltered regional rocks.

Maximum fluorine contents occur in the leucocratic phonolite, the phonolite nearest to the breccia pipe of ore body B, where its concentration is increased by a factor of two compared to all other phonolites. Fluorine is primarily incorporated in fluorite (CaF_2).

Barium is present in similar amounts within all the different phonolites, with the exception of the pseudoleucite-clinopyroxene phonolite where it is slightly enhanced (880 ppm compared to 600-690 ppm). Barite (BaSO₄) is the most important Ba-mineral, although in the leucocratic phonolite and the pseudoleucite-phonolite, gorceixite (BaAl₃(PO₄)₂OH₅H₂O) is also an important Ba-phase. In these rocks Ba is positively correlated with P₂O₅.

Rubidium displays similar values (289 – 309 ppm) for the hydrothermally altered phonolites. In the weakly hydrothermally altered cpx-phonolite of the NW-wall of the

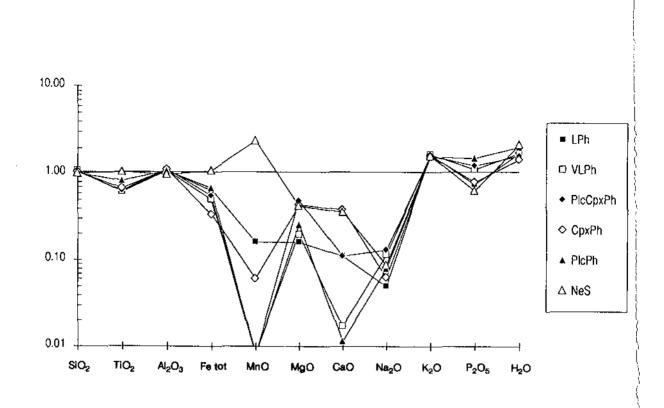


Figure 10. Average major element compositions of hydrothermally altered reduced phonolites and nepheline syenites from the Osamu Utsumi mine normalised to the average composition of unaltered regional rocks.

(LPh: leucocratic phonolite; VLPh: volcanic leucocratic phonolite; PlcCpxPh: pseudoleucite-clinopyroxene bearing phonolite; CpxPh: clinopyroxene-bearing phonolite; PlcPh: pseudoleucite-bearing phonolite; NeS: nepheline syenite).

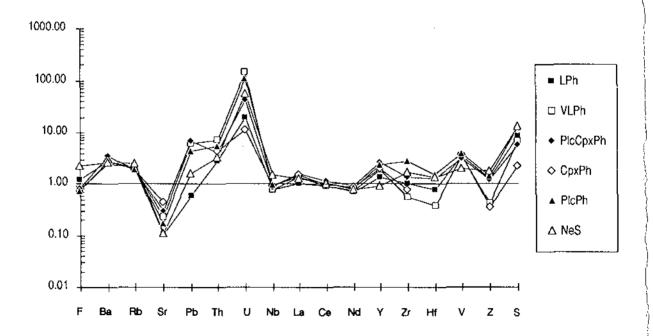


Figure 11. Average trace element compositions of hydrothermally altered reduced phonolites and nepheline syenites from the Osamu Utsumi mine normalised to the average composition of unaltered regional rocks.

(Legend as in Fig. 10).

mine (sample E1-76; Table VIII) rubidium is distinctly lower (226 ppm) but is still higher than in the regional phonolitic rocks (154 - 160 ppm). Rubidium is positively correlated with K₂O and is mainly incorporated into alkali feldspar. The K/Rb-ratio ranges from 399 in the volcanic leucocratic phonolite to 377 in the clinopyroxene-bearing phonolite, compared to K/Rb-ratios of 429 and 445 respectively for the regional subvolcanic and volcanic phonolites. The lowest K/Rb ratio is recorded for the weakly hydrothermally altered cpx-phonolite (sample E1-76) with a value of 334. The Rb/Sr-ratios display a much broader spread, from 1.56 for the leucocratic phonolite to 0.33 for the hydrothermally altered clinopyroxene-bearing phonolite, compared to a Rb/Sr-ratio of 0.10 for the weakly hydrothermally altered cpx-phonolite and of 0.07 and 0.11 for the regional subvolcanic and volcanic phonolites respectively.

Average values for strontium progressively increase from the leucocratic phonolite (198 ppm; n=21) to the pseudoleucite phonolite (335 ppm; n=6), volcanic leucocratic phonolite (436 ppm; n=2), pseudoleucite-clinopyroxene phonolite (591 ppm; n=10) and, finally, clinopyroxene-bearing phonolite (868 ppm; n=2). The cpx-phonolite exposed in the northern mine wall, and only weakly affected by the hydrothermal alteration, has Sr-values of about 2200 ppm. Thus the decreasing Sr-values to a certain degree reflect the proximity of the rock to the breccia pipe. However, one has to bear in mind the primary differences as observed in the unaltered regional samples, where Sr varies between 1421 ppm for the volcanic phonolites and 2327 ppm for the subvolcanic phonolites.

Sr does not show any significant correlation with other elements, except for the pseudoleucite phonolite where it is positively correlated with P_2O_3 due to the occurrence of goyazite (SrAl₃(PO₄)₂OH₅H₂O). The Ba/Sr-ratio is always considerably larger than unity, with the exception of the clinopyroxene-bearing phonolite (0.78). In contrast, the Ba/Sr-ratio is 0.06 for the regional volcanic phonolites and 0.18 for the regional subvolcanic phonolites.

In the regional rocks unaffected by the hydrothermal alteration, Sr is incorporated predominantly in mafic minerals (in miaskitic rocks) and/or in rare metal silicates (in agpaitic rocks, e.g. lamprophyllite). However, it also occurs as a trace constituent in the alkali feldspars (Ulbrich, M., 1983). In the hydrothermally altered phonolites of the mine, mafic minerals and magmatic rare metal silicates are decomposed and the remaining Sr is thought to occur mainly in fluorite, barite and goyazite (pseudoleucite phonolite).

The behaviour of uranium and thorium is discussed in more detail in Section 8. Both elements are strongly enriched compared to the unaltered regional samples; this is most pronounced in the volcanic leucocratic phonolite and the plc-cpx-phonolite (Fig. 11).

The distribution of U and Th in the bulk of the hydrothermally altered mine rocks, however, is very heterogeneous (compare analyses in Appendix 4).

Niobium is present in similar amounts in all the different phonolites of the mine (averages between 188-234 ppm). Together with titanium it shows a general positive trend, which is best developed in the pseudoleucite-clinopyroxene phonolite. It might therefore be assumed that the bulk of Nb is present in Ti-(Fe-) oxides, as confirmed by mineral chemical analysis. The Nb-values detected for the mine phonolites are similar to the ones found for the regional subvolcanic (212 ppm) and volcanic (261 ppm) phonolites.

Yttrium concentrations are highest in phonolites with pseudoleucite (97 ppm; n=6) and lowest in the leucocratic phonolite (54 ppm; n=21) and the unaltered clinopyroxene-bearing phonolite (sample E1-76, 45 ppm). Particularly in the pseudoleucite-bearing varieties, Y shows a positive correlation with Zr and a less well-defined correlation with P_2O_3 . No similar trend is observed for any of the other elements or REEs. This indicates the close relationship between Zr and Y, which might possibly occur in xenotime solid solutions within zircon (compare Section 5.1.1.4.).

The regional phonolites have slightly lower Y-values (36–41 ppm) than the pseudoleucite-free phonolites of the mine. The pseudoleucite-bearing phonolites display a twofold increase in Y compared to the regional phonolites.

Zirconium varies over a wide range in the different phonolites of the mine, with the highest average value associated with the pseudoleucite phonolite (2684 ppm), and the lowest value with the volcanic leucocratic phonolite (530 ppm). Zircon and subordinate baddeleyite are the most important Zr-bearing mineral phases. Zr occurs in all phonolites positively correlated with Hf; a positive trend of Zr with U is observed in the more distant (>200 m) samples of the breccia pipes, especially in the phonolite types containing clinopyroxene. In the phonolites closer to the breccia pipes, the investigated zircons contain no detectable uranium (Section 5.1.1.4.).

The regional volcanic and subvolcanic phonolites show Zr-values (885 ppm and 880 ppm, resp.) in the range of the peripheral clinopyroxene-bearing phonolite (762 ppm), significantly higher than the volcanic leucocratic phonolite (530 ppm), but lower than the other phonolites (1000 and 2684 ppm).

Vanadium occurs in equal amounts in all of the hydrothermally altered phonolites (averaging 210–259 ppm). The weakly hydrothermally altered cpx-phonolite from the peripheral part of the mine (E1-76) contains similar amounts of V (74 ppm) compared to the regional phonolites (72 ppm), all distinctly lower than the hydrothermally altered phonolites.

Zinc is less abundant in the hydrothermally altered clinopyroxene-bearing phonolite (60 ppm) and the volcanic leucocratic phonolite (70 ppm). In all the other types of phonolite it is present in roughly equal amounts ranging from 205 to 248 ppm. Sphalerite is the only important Zn-phase observed in the mine rocks. Average Zn-values for the regional subvolcanic phonolites are 153 ppm, and for the volcanic phonolites 165 ppm.

Analytical comparison of incompatible elements, normalised to chondritic, and upper mantle norm compositions (Sun, 1980; Thompson, 1982) of the hydrothermally altered phonolites and the regional rocks, enables genetic considerations to be evaluated in terms of hydrothermal alteration and the regional phonolite-nepheline syenite magmatism of the Pocos de Caldas complex. Figure 12a shows the very close similarity between the different regional rocks; systematic variations occur only with Ba, Th and Sr between volcanic and subvolcanic rocks. The different hydrothermally altered rock groups of the mine are characterised by the general enrichment of Ba, Rb, Th, K and La, and the strong depletion of Sr (Fig. 12c). Figure 12b compares the mean compositions of unaltered regional volcanic and subvolcanic rocks with the weakly hydrothermally altered cpx-phonolite from the NW-wall of the mine (E1-76) and the mean of incipiently altered samples (E1-77, E1-78). This figure also illustrates the evolutive trend of hydrothermal alteration that has affected the Osamu Utsumi mine site. With increasing hydrothermal influence, one observes a continuous enrichment of the incompatible elements, although the general pattern of the unaltered regional rocks is maintained. Strontium, however, behaves antipathetically and is continuously depleted. This strong relationship in the incompatible element pattern suggests a cogenetic origin for the hydrothermal fluids and for the regional phonolitic-nephelinesygnitic rock suite. However, some characteristic differences between the hydrothermally altered rocks of the mine and the regional rocks have not yet been outlined; these include the overall pyritisation of the mine rocks and their uranium mineralisation.

The oxidised phonolites (Figs. 13 and 14) show, relative to their reduced counterparts, a strong to complete depletion of those elements related with fluorite, carbonate and sulphide dissolution (Ca, Mg, Mn, F, Sr, Zn, S), and an enrichment of elements such as AI, Ba, Pb, U and LREEs, more akin to supergenic enrichment, including secondary mineral formation (e.g. kaolinite, crandallite, gorceixite) and coprecipitation with Fe-hydroxides (e.g. U).

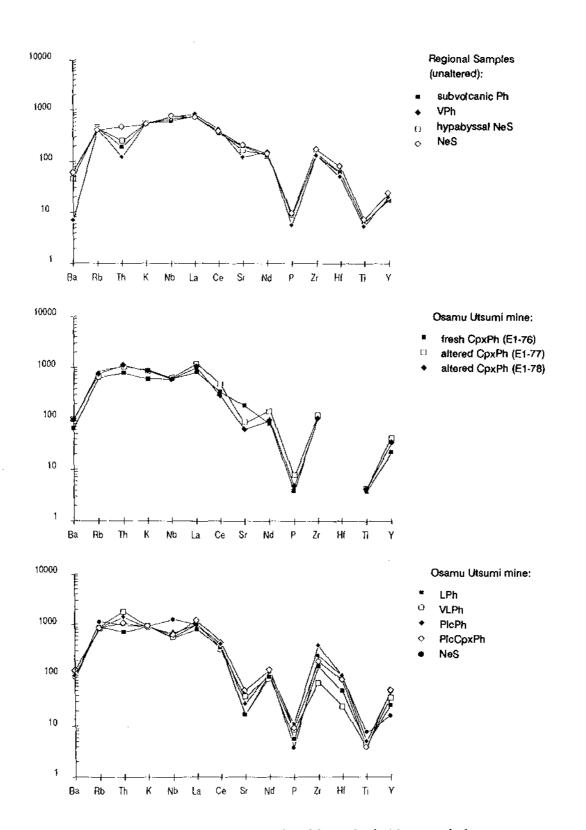


Figure 12. Incompatible elements normalised to chondrite and primitive mantle for:

- a) unaltered regional rocks,
- b) unaltered and incipiently altered rocks from the NW-wall of the Osamu Utsumi uranium mine,
- c) average of hydrothermally altered rocks of the Osamu Utsumi uranium mine.

(Normalisation factors from Thompson, 1982).

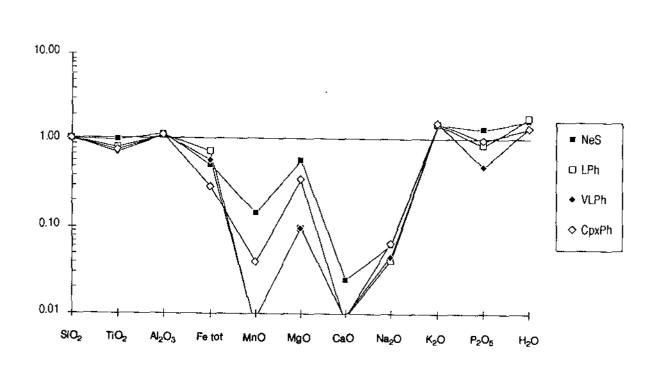
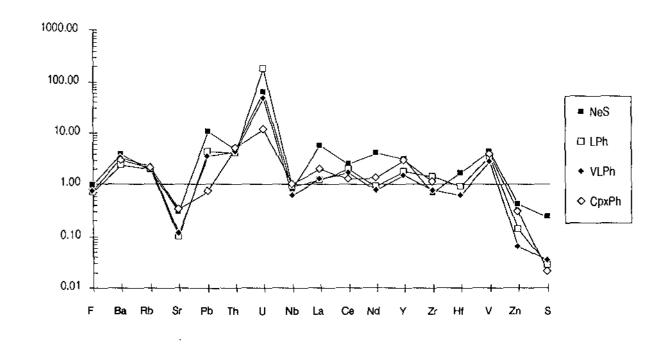
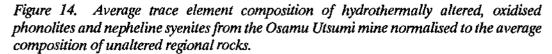


Figure 13. Average major element composition of hydrothermally altered, oxidised phonolites and nepheline syenites from the Osamu Utsumi mine normalised to the average composition of unaltered regional rocks.

(NeS: nepheline syenite; LPh: leucocratic phonolite; VLPh: volcanic leucocratic phonolite; CpxPh: clinopyroxene bearing phonolite).





(Legend as in Figure 13).

5.2.1.3. Rare-earth elements (REEs)

The light rare-earth elements (LREEs) show little variation between the different phonolite types (Table VIII, XRF-data). In the mafic-free phonolites, only La shows a slight increase from the leucocratic phonolite to its volcanic counterpart, and to the plc-phonolite. Ce and Nd are similar in composition in all these phonolites. In comparison with the regional phonolitic rocks, the LREEs are slightly increased (Tables VIII-X; Figs. 11 and 16). In all the mine phonolites the inter-element correlation for La, Ce and Nd is fairly good (Fig. 15), and is best pronounced in those phonolites which are richer in primary mafic components, and in those more distant from the breccia pipes. No correlation is observed between the LREEs and Y, suggesting a different mineral phase hosting Y. As described in Section 5.1.1.4., Y is mainly present in zircon, whereas the LREEs occur in monazite, cheralite and the crandallite group minerals.

Analyses of the whole REE-spectra were performed on four leucocratic phonolite samples that are not believed to be influenced by vein-type mineralisation and/or secondary oxidation processes, and thus represent "average samples" (Table X). In Figure 16 the chondrite-normalised REE-patterns for these samples are compared to the hydrothermally unaffected regional phonolites. The steeper decline from La to Sm in the leucocratic phonolites reflects the introduction of LREEs during the hydrothermal phase. This is supported by the increased La/Lu_{en}-ratio for these phonolites (45.5-82.9) compared to the regional phonolites (28.2 – 33.6). The slight depletion of Eu in the leucocratic phonolite is probably due to the complete exchange of the alkali feldspar to pure orthoclase, and to the removal of plagioclase during the hydrothermal phase.

The heavy rare-earth elements (HREEs) show the same absolute abundance and distribution pattern in both the hydrothermally altered mine phonolites and the unaltered regional samples. Considering the strong preference of clinopyroxene for incorporating HREEs (Henderson, 1984), the regional phonolites would be expected to be richer in HREEs than the leucocratic mine phonolites. However, there are indications that HREEs were introduced during a late stage of the hydrothermal activity (see Section 5.2.3.3.).

A special case is illustrated by the leucocratic phonolite sample WC11-80-1A (Fig. 16). This sample has the same REE-pattern, but with a considerable shift towards lower abundances. This shift can partly be explained by the original spread in REE concentration in the phonolitic rocks of the mine. In addition, the much higher clay content of the total rock volume in the hydrothermal state (45%) compared to the other

TABLE	х
-------	---

Rare-earth element concentrations (ppm) for hydrothermally altered reduced phonolite from the Osamu Utsumi uranium mine, and the hydrothermally unaffected regional samples.

Regional phonolites	La	Ce	Pr	Nd	Sm	Eu	Gđ	—— Тb	Dy	Ho	Er	Tm	Yb	Lu	Eu/Sm
PH-02A	115.09	236.80	22.60	64.45	7.40	2.18	6.66	0.96	4.81	0.93	3.10	0.42	2.95	0.41	0.29
PH-02B	164.72	310.67	29.36	82.80	9.83	2.74	9.49	1.13	6.41	1.41	3.81	0.59	3.31	0.56	0.28
PH-03	92.01	189.93	20.24	64.90	8.64	2.39	6.90	0.94	5.00	0.98	2.76	0.38	2.38	0.34	0.28
PH-05	132.02	323.02	29.79	93.36	12.07	3.18	9.29	1.35	6.70	1.28	3.45	0.49	3.06	0.41	0.26
PH-08	112.29	295.41	25.45	80.11	10.23	2.84	8.12	1.13	6.03	1.13	3.34	0.46	2.79	0.39	0.28
РН-09В	112.14	244.16	26.17	79.75	9.79	2.72	8.14	1.17	6.14	1.19	3.46	0.49	2.89	0.41	0.28
Leucocratic phonolite															
Osamu Utsumi mine															
WC-80-1A	80	127	9.9	25.8	2.67	0.88	2.71	0.32	1.57	0.35	0.98	0.16	1	0.13	0.33
WC-101-1A	195	285	23.1	59.2	5.96	2.11	7.02	1.19	8.33	1.4	3.12	0.39	2.49	0.33	0.35
WC-110-1A	158	313	21	54.4	6.77	2.27	8.54	1.44	9.46	1.67	3.52	0.5	2.74	0.36	0.34
WC-121-1A	208	310	24.2	60.8	5.28	1.77	5.54	0.69	5-23	1.22	3.28	0.41	2.14	0.26	0.34
Normalised to ordinary	chondrite														
Regional phonolites	La	Ce	Pr	Nd	Sm	Eu	Gđ	Тb	Dy	Но	Er	Tm	Yb	Lu	La/Lu
РН-02А	386.97	309.83	200,16	112.43	39.69	30.68	26.73	20.86	15.64	13.20	15.41	13.88	13.56	13.22	29.28
PH-02B	553.85	406.48	260.06	144.45	52.74	38.68	38.09	24.64	20.85	20.06	18.93	19.42	16.30	18.07	30.66
PH-03	309.37	248.50	179.28	113.22	46.38	33.68	27.69	20.47	16.25	13.92	13.69	12.40	14.33	10.97	28.21
PH-05	443,91	422,64	263.84	162.88	64.78	44.78	37.30	29.28	21.80	18.23	17.16	16.14	16.07	13.23	33.56
PH-08	377.56	386.51	225.43	139.77	54.89	39.96	32.59	24.47	19.60	16.00	16.58	15.14	11.56	12.70	29.73
PH-09B	377.06	319.46	231.79	139.14	52.51	38.37	32.66	25.40	19.98	16.92	17.21	15.93	14.88	13.45	28.04
Leucocratic phonolite															
Osamu Utsumi mine							_		_				_		+
WC-80-1A	269.0	166.2	87.7	45.0	14.3	12.4	10.9	7.0	5.1	5.0	4.9	5.2	4.9	4.2	63.73
WC-101-1A	655.7	372.9	204.6	103.3	32.0	29.7	28.2	25.9	27.1	19.9	15.5	12.7	12.1	10.7	61.20
WC-110-1A	531.3	409.5	186.0	94.9	36.3	32.0	34.3	31.3	30.8	23.7	17.5	16.3	13.3	11.7	45.45
WC-121-1A	699.4	405.6	214.3	106.1	28.3	24.9	22.2	15.0	17.0	17.3	16.3	13.4	10.4	8.4	82.85
Norm. coefficient	0.2974	0.7643	0.1129	0.5732	0.1864	0.07095	0.2491	0.04603	0.3075	0.07039	0.2013	0.03061	0.2059	0.0308	

ICP-EMS-data.

Ľ

TABLE X (contd.)

F4-413	La	Ce	Pr	Nd	Sm	Eu	Gd	Тъ	Dy	Но	Er	Tm	Yb	Lu	
NeS-xenolith															
413-1A - A	148.40	272.65	24.15	66.31	7.67	2.05	6.15	0.80	4.46	0.89	2.85	0.53	2.76	0.36	
413-1A-B	158.86	629.85	26.90	73.63	9.03	2.21	9.03	0.97	4.78		3.01	0.44			
413-1A-C	150.14	241.61	21.47	59.57	6.74	1.98	6.11	0.72	4.13		2.34	0.27			
413-1A-D	163.00	352.00	19.90	50.90	5.40	1.60	5.40	0.60	3.20		1.30	0.20			
413-1A-E	139.97	236.27	22,45	62.06	7,39	2.11	6.25	0.70	4.05		2.11	0.35			
413-1A-F	195.00	324.00	п.а.	73.10	7.10	2.40	7.40	0.80	n.a.	0.70	n.a.	0.30			
413-1A-G	172.00	251.00	п.а.	60.50	6.10	2.10	5.90	0.70	n.a.	0.60	n.a.	0.20			
413-1A - H	102.28	180.23	16.03	45.16	6.27	1.87	5.04	0.65	3.17	0.57	1.71	0.33			
413-1A-I	156.72	256.29	24,20	67.39	9.37	2.69	8.15	1.13	6.33	1.39	4.42	0.61			
413-1A - K	150.83	250.08	23.16	63.71	7.94	2.26	6.52	0.84	3.85	0.67	1.84	0.25			
413-1A-L	154.83	258.25	24,29	67.15	8.13	2.14	6.50	0.86	4.02	0.77	2.22	0.26			
413-1A-M	188,93	324.71	29.47	83.39	8.86	2.21	7.33	0.85	3.49	0.68	1.87	0.26			
413-1A-N	104.20	240,69	20.16	55.85	7.14	1.87	6.07	0.80	2.94	0.54	1.87	0.18			
413-1A-O	122.46	225.58	22.12	60.28	7.65	1.97	5.67	0.66	3.45	0.74	1.97	0.33			
413-1A-P	21.55	135.51	5.06	16.16	2.61	0.65	2.37	0.24	1.55	0.33	0.98	0.16			
Normalised to ordinat	v chondrite												0.75	0.10	
F4-413	La	Ce	Pr	Nd	Sm	Eu	Gđ	Тъ	Dy	Но	Er	Tm	Yb	Lu	La/Lu
NeS-xenolith															
413-1A-A	499.00	356.73	213.94	115.69	41.12	28.89	24.69	17.43	14.49	12.66	14.17	17.47	13.42	11.58	43.11
413-1A-B	534.15	824.09	238.30	128.46	48.43	31.18	36.24	21.15	15.54	13.83	14.95	14.46	14.18	14.37	37.18
413-1A-C	504.84	316.11	190.21	103.93	36.15	27.86	24.53	15.62	13.44	10.21	11.61	8.81	11.35	8.75	57.69
413-1A-D	548.08	460.55	176.26	88.80	28,97	22.55	21,68	13.03	10.41	7.10	6.46	6.53	6.07	6.49	84.40
413-1A-E	470.64	309.14	198.83	108.27	39.67	29.78	25.09	15.30	13.17	10.00	10.50	11.50	9.41	8.57	54.89
413-1A-F	655. 68	423.92	n.a.	127.53	38.09	33.83	29.71	17.38	п.а.	9.94	n.a.	9.80	9.23	9.74	67.32
413-1A-G	578.35	328.41	n.a.	105.55	32.73	29.60	23.69	15.21	n.a.	8.52	n.a.	6.53	6.31	6.49	89.07
413-1A-H	343.92	235.82	141.98	78.79	33.61	26.38	20.25	14.14	10.32	8.09	8.49	10.63	9.09	7.93	43.39
413-1A-I	526.97	335.32	214.33	117.57	50.25	37.89	32.73	24.49	20.59	19.71	21.97	19.83	19.80	22.53	23.39
413-1A-K	507.17	327.20	205.14	111.15	42.61	31.82	26.18	18.16	12.51	9.50	9.14	8.19	7.72	5.43	93.41
413-1A-L	520.60	337.88	215.18	117.15	43.60	30.14	26.10	18.58	13.07	10.94	11.05	8,38	9.56	11.11	46.86
413-1A-M	635.27	424.84	261.05	145.48	47.53	31.21	29.41	18.51	11.36	9.68	9.31	8.35	8.27	5.53	114.85
413-1A-N	350,36	314,91	178.58	97.43	38,29	26.40	24.35	17.44	9,57	7.60	9.31	5,83	7.37	5.79	60.48
413-1A-O	411.75	295.15	195.95	105.17	41.03	27.82	22.78	14.29	11.23	10-52	9.81	10.75	9,59	8.01	51.40
413-1A-P	72.46	177.29	44.83	28.20	14.01	9.20	9.50	5.32	5.04	4.64	4,87	5.33	3.57	5.30	13,67
	0.2974	0.7643	0.1129	0.5732	0.1864	0.0710	0.2491	0.0460	0.3075	0.0704	0.2013	0.0306	0.2059	0.0308	

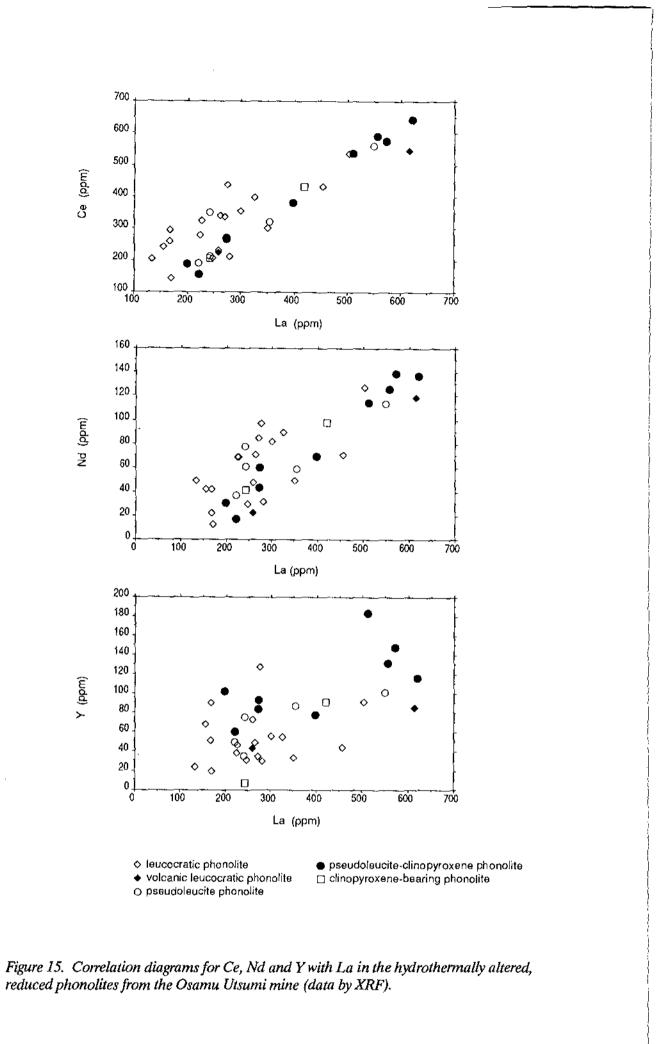
TABLE X (contd.)

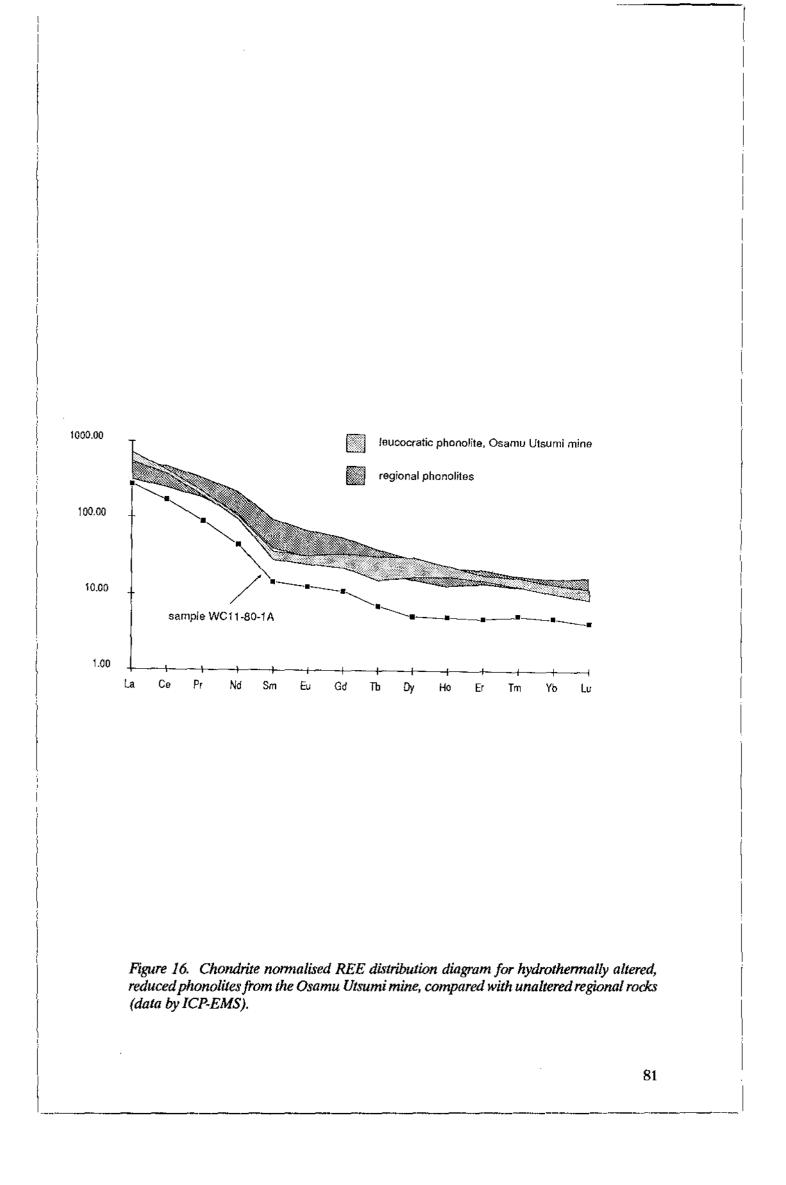
F4-353 xenolith

Nepheline									
syenite	La	Ce	Nd	Sm	Eu	Ть	Yb	L.u	
Ns 1-11	201	255	64	7.44	3.15	1.00	3.21	0.48	
Ns 1-10	195	260	66	7.37	2.98	1.00	3.76	0.57	
Ns 1-9	162	208	52	5.76	2.29	0.90	3.80	0.75	
Ns 1-8	182	262	65	7.32	2.73	1.00	3.91	0.59	
Ns 1-7	226	346	87	10.40	3.94	1.30	4.86	0.75	
Ns 1-6	278	409	104	11.80	4.49	1.30	4.43	0.65	
Ns 1-5	382	579	147	17.00	5.73	2.00	5.48	0.78	
Ns 1-4	275	410	108	12.40	4.44	1.40	4.39	0.64	
Ns 1-3	273	408	105	12.10	4.48	1.40	3.98	0.58	
Ns 1-2	349	535	140	16.20	6.11	1.90	6.10	0.88	
Ns 1-1	265	395	101	11.50	4.23	1.40	4.80	0.70	
Phonolitic d	lyke 211	311	65	8.30	3.17	1.20	6.19	0.99	
Volcanic bro	eccia La	Ce	Nd	Sm	Eu	ТЪ	Yb	Lu	
Volcance or					Eu				
VB 2-1	233	310	73	8.20	3.05	1.30	4.90	0.73	
VB 2-2	218	287	76	7.68	2.93	1.20	4.67	0.70	
VB 2-3	253	312	77	8.92	3.69	1.20	3.98	0.58	
VB 2-4	255	328	75	9.71	3.79	1.40	10.40	1.81	
VB 2-5	254	357	93	11.80	4.84	3.00	30.40	5.47	
VB 2-6	277	366	84	12.10	4.97	2.40	26.60	4.55	
F4-353 xen	olith: RE	E normali	sed to ord	linary cho	ondrite				
Nepheline									
syenite	La	Ce	Nđ	Sm	Eu	Тb	Yb	Ľu	La/Lu
Ns 1-11	675,86	333.64	111.65	39.91	44.40	21,72	15.59	15.58	43,37
Ns 1-10	655.68	340.18	115.14	39.54	42.00	21.72	18.26	18.51	35.43
Ns 1-9	544.72	272.14	90.72	30.90	32.28	19,55	18.46	24.35	22.37
Ns 1-8	611.97	342.80	113.40	39.27	38,48	21.72	18.99	19.16	31.95
Ns 1-7	759,92	452.70	151.78	55.79	55.53	28.24	23.60	24.35	31.21
Ns 1-6	934.77	535.13	181.44	63.30	63.28	28.24	21.52	21.10	44.29
Ns 1-5	1284,47	757.56	256.45	91.20	80.76	43,45	26.61	25.32	50.72
Ns 1-4	924,68	536.44	188.42	66.52	62.58	30.41	21.32	20.78	44.50
Ns 1-3	917.96	533.82	183.18	64.91	63.14	30.41	19.33	18.83	48.75
Ns 1-2	1173.50	699.99	244.24	86.91	86.12	41,28	29.63	28.57	41.07
Ns 1-1	891.06	516.81	176.20	61.70	59.62	30.41	23.31	22.73	39.21
Phonolitic dyke	709.48	406.91	113.40	44.53	44.68	26.07	30.06	32.14	22.07

Phonolitic dyke	709.48	406.91	113.40	44.53	44.68	26.07	30.06	32.14	22.07
Volcanic breccia	La	Ce	Nd	Sm	Eu	Ть	Yb	Lu	La/Lu
VB 2-1 VB 2-2 VB 2-3	783.46 733.02 850.71	405.60 375.51 408.22	127.36 132.59 134.33	43.99 41.20 47.85	42.99 41.30 52.01	28.24 26.07 26.07	23.80 22.68 19.33	23.70 22.73 18.83	33.06 32.25 45.18
VB 2-4 VB 2-5 VB 2-6	857.43 854.07 931.41	429.15 467.09 478.87	130.84 162.25 146.55	52.09 63.30 64.91	53.42 68.22 70.05	30.41 65.17 52.14	50.51 147.64 129.19	58.77 177.60 147.73	14.59 4.81 6.30
Norm. coefficient	0.2974	0.7643	0.5732	0,1864	0.07095	0.04603	0.2059	0.0308	

ICP-EMS-data.





hydrothermally altered phonolites (25 – 35%) might have prevented this rock from a more pervasive fluid circulation. This could therefore be an indication that intense argillic alteration had already taken place before the redistribution and minor addition of REEs (mainly LREEs) by the hydrothermal solutions. A leaching effect, either by late-stage hydrothermal solutions or by meteoric weathering processes, can be rejected as an explanation for this phenomenon because of the much more selective behaviour of REEs in such processes.

The distribution of the REEs in reduced and oxidised phonolites is discussed in more detail by MacKenzie et al. (this report series; Rep. 7).

5.2.2. Nepheline syenites

As no nepheline syenite stocks were encountered in the boreholes, and only strongly weathered stocks are exposed in the mine, large nepheline syenite breccia components in the F4 core were taken as being representative. As a consequence, there is a continuous transition between nepheline syenite and breccias. The presence or absence of mineralisations was used as a discrimination criterion.

Besides the oxidised samples from 19 m, 22 m, and 39 m, together with oxidised samples from the mine walls (B2 profile: B2-53, B2-55 and B2-57) and reduced bulk samples from 91 m, 107 m, 123 m, 129 m and 265 m in the F4 core, detailed samples were analysed from the 353 m (Ns 1-1 to Ns 1-11) nepheline syenite-phonolite dyke-breccia xenolith, and the 413 m xenolith. The data are presented in Table VIII and Appendix 4 in addition to Figures 17 to 27.

5.2.2.1. Major elements

The major elements of the reduced nepheline syenites are very similar to those of the phonolites. This can be illustrated by comparing Figures 17, 18 and 19 (nepheline syenites) with Figure 10 (phonolites); both are normalised to the mean of the values for the regional samples. In general, there is an enrichment in K_2O and H_2O and a decrease in MgO, CaO and Na₂O, although there is quite a distinction in degree. For the 353 m xenolith samples the changes are remarkable (Fig. 18), whereas in samples from 107 m, for example, the changes are less dramatic (Fig. 17). MnO and P_2O_3 show increases in some samples and decreases in others. The behaviour of MnO seems to be related to

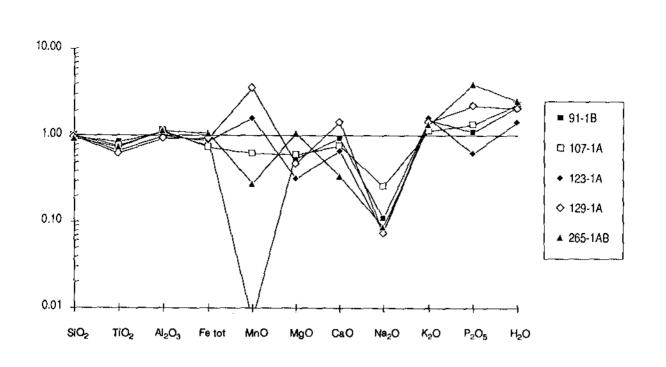


Figure 17. Average major element composition of hydrothermally altered, reduced nepheline syenite xenoliths from borehole F4 normalised to the average composition of the unaltered regional rocks.

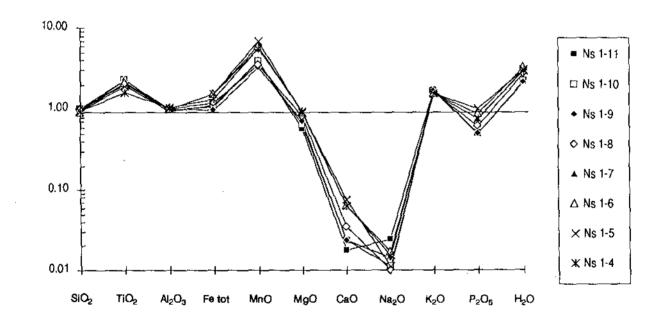


Figure 18. Average major element composition of a hydrothermally altered, reduced nepheline syenite xenolith at 353 m depth from borehole F4, normalised to the average composition of unaltered regional rocks.

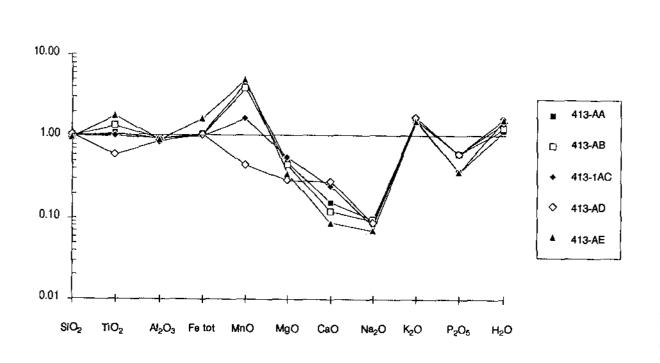
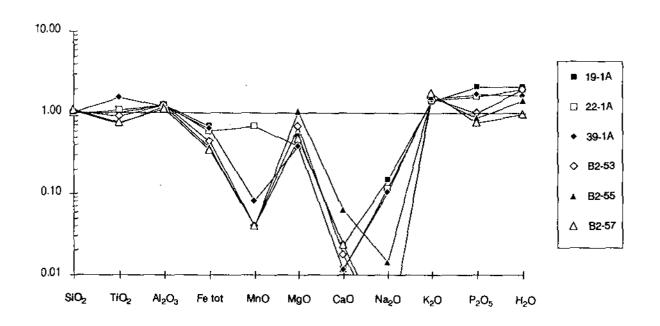
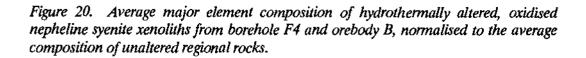


Figure 19. Average major element composition of hydrothermally altered, reduced nepheline syenite xenolith at 413 m depth from borehole F4, normalised to the average composition of unaltered regional rocks.





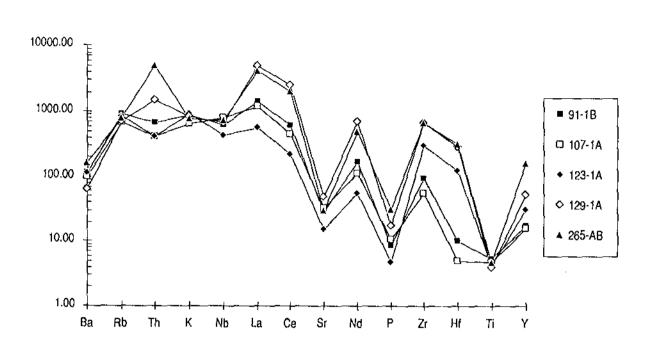


Figure 21. Incompatible elements normalised to chondrite and primitive mantle for hydrothermally altered, reduced nepheline syenite xenoliths from borehole F4, (normalisation factors from Thompson, 1982).

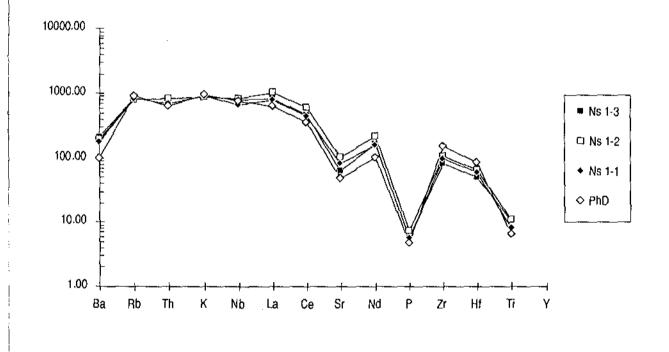


Figure 22. Incompatible elements normalised to chondrite and primitive mantle for hydrothermally altered, reduced nepheline syenite xenolith at 353 m depth from borehole F4 (samples Ns1-1 to 3) and the phonolitic dyke (sample PhD), (normalisation factors from Thompson, 1982).

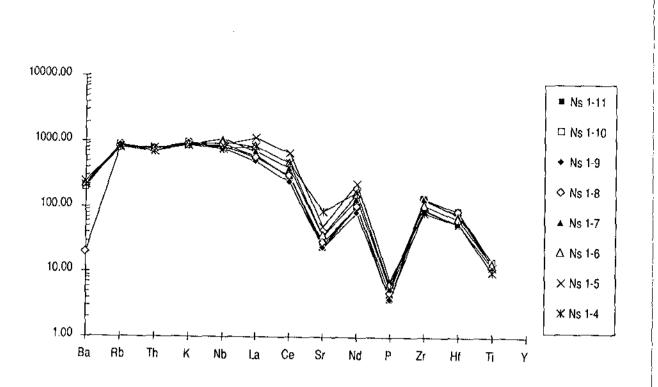


Figure 23. Incompatible elements normalised to chondrite and primitive mantle for hydrothermally altered, reduced nepheline syenite xenolith at 353 m depth from borehole F4; samples Ns 1-4 to 11 (normalisation factors from Thompson, 1982).

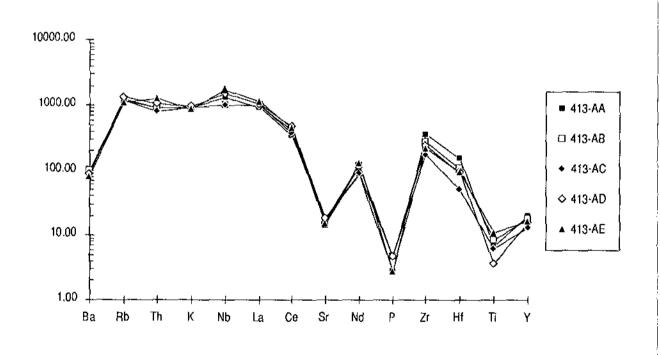


Figure 24. Incompatible elements normalised to chondrite and primitive mantle for hydrothermally altered, reduced nepheline syenite xenolith at 413 m depth from borehole F4, (normalisation factors from Thompson, 1982).

the presence of fissures (Mn-siderite), and for P_2O_5 to the presence of mineralisation (monazite among others). In the oxidised nepheline syenites (Figs. 13 and 20) MnO and FeO contents are depleted in comparison to the reduced rocks.

5.2.2.2. Trace elements

The trace element contents in the nepheline syenites are, like the major elements, very similar to those of the phonolites. The incompatible trace elements normalised to chondrite (Figs. 21-24) show a strong enrichment from Ba to Ce and a somewhat weaker enrichment for the other incompatible elements. Within one xenolith (353 m, Ns 1-6; Figs. 22 and 23; 413 m, Fig. 24) the distribution is very homogeneous, but among different xenoliths (Fig. 21) there is a large spread. In comparison with the non-hydrothermally altered nepheline syenites (Figs. 25 and 26; see also Figs. 10 and 11), the enrichment of U, Th and S is strong and is also significant for F, Ba, Rb, Pb, Zr, Hf and Zn. Only Sr is strongly depleted compared to the non-hydrothermally altered syenites of the Poços de Caldas plateau.

In the oxidised nepheline syenites (Figs. 20 and 27; see also Figs. 13 and 14), as compared to the reduced ones, there is a very strong decrease in sulphur, zinc, uranium and fluorine. The latter explains the high fluorine content in the groundwaters of the mine (Nordstrom *et al.*, this report series; Rep. 6).

5.2.2.3. Rare-earth elements

For the nepheline syenite xenolith sample series from 413 m depth, the whole REE-spectrum has been analysed (Table X; see also Shea, this report series; Rep. 4). The xenolith is fractured and hydrothermally altered but does not display vein-type U-mineralisation (U>70 ppm in all the samples). The chondrite normalised pattern of these samples (Fig. 28) is generally similar to that of the reduced phonolites (Fig. 16). Compared to the regional samples (Schorscher and Shea, this report series; Rep. 1), the xenolith differs in that it exhibits a partial depletion of the intermediate REEs from Pr to Dy. The La/Lu_{en} ratio for the 15 samples varies between 14–115, falling, for 9 samples, within the range of the hydrothermally altered phonolites (La/Lu_{en} = 45 – 83). Three nepheline syenite samples display a higher La/Lu_{en} ratio (89–115); characteristically, all of these samples are cut by a fracture filled with pyrite, zircon and fluorite. Lower La/Lu_{en}

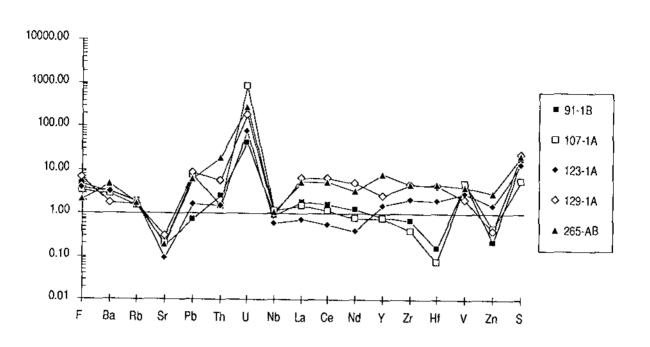
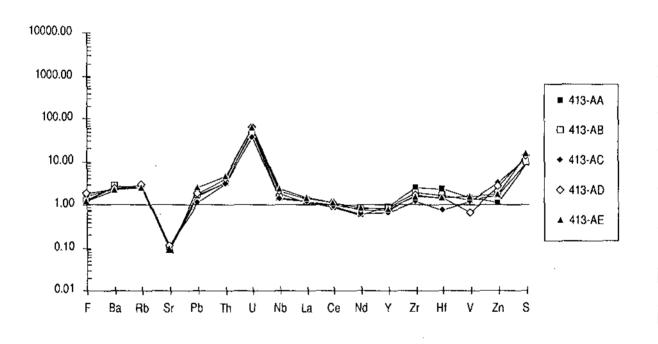
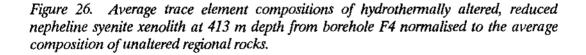


Figure 25. Average trace element compositions of hydrothermally altered, reduced nepheline syenite xenoliths from borehole F4 normalised to the average composition of unaltered regional rocks.





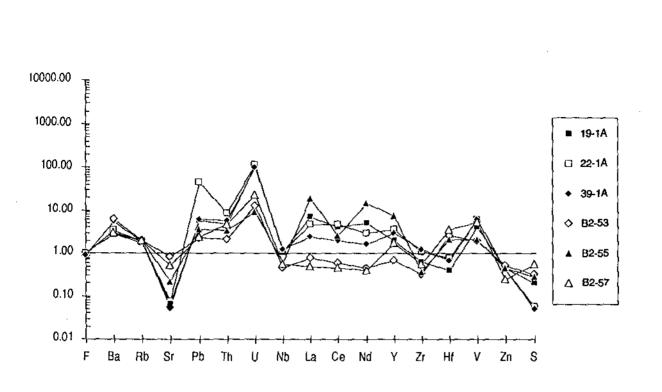


Figure 27. Average trace element compositions of hydrothermally altered, oxidised nepheline syenite xenoliths from borehole F4 and orebody B, normalised to the average composition of unaltered regional rocks.

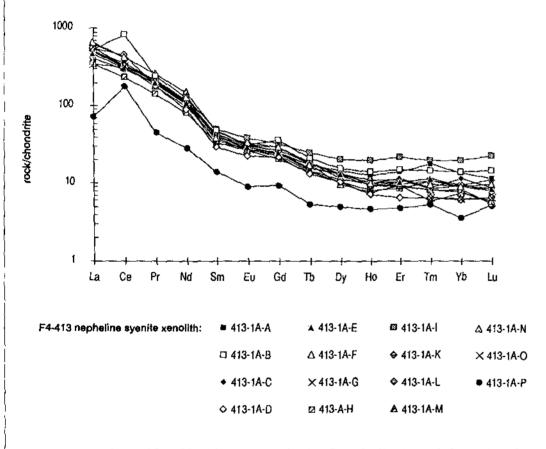


Figure 28. Chondrite normalised REE distribution of the reduced nepheline syenite xenolith at 413 m from borehole F4.

ratios (14 – 37), when compared to the phonolites, occur in three samples that either come from the border zone of the xenolith (sample 413-1A-P, La/Lu_{en} = 14) or are cut by open fractures. Two of the samples with low La/Lu_{en} ratios also display a pronounced positive Ce anomaly (samples 413-1A-B and 413-1A-P). The low La/Lu_{en} ratios, together with the positive Ce anomaly, might indicate preferential LREE leaching under oxidising conditions (weathering), where Ce is retained compared to the other LREEs due to oxidation to less soluble Ce⁴⁺.

5.2.3. Breccia bodies

The heterogeneity of the breccias, with their varying ratios of rock fragments and matrix, complicates geochemical characterisation. Added to this, the different degrees of mineralisation makes this task even more difficult. The analyses of the breccias, mainly carried out on samples from drillcore F4, are listed in Table VIII and Appendix 4, and are illustrated in Figures 29 to 40. The nepheline syenite and phonolite fragments of the breccias are geochemically very similar to their non-fractured, hydrothermally altered equivalents from the mine. They represent essentially the pre-breccia stage of the hydrothermal alteration. The syn-breccia hydrothermal stage is represented by the composition of the breccia matrices, whereas the post-breccia stage resulted in hydrothermal mineralisation along minor fracture zones crosscutting the breccias.

One sample at a depth of 353 m from borehole F4 (F4-353 series) represents a profile across a phonolitic dyke (PhD) that separated a nepheline syenite xenolith (samples Ns 1-1 to 11; see section 5.2.2.) from a mineralised, matrix-supported breccia (samples VB 2-1 to 6).

5.2.3.1. Major elements

Compared to the average non-hydrothermally altered phonolites and nepheline syenites from the plateau, MgO, CaO and Na₂O contents are considerably depleted, whereas K_2O and H_2O are enhanced; TiO₂ and Fe_{tot} may show an increase depending on the intensity and type of mineralisation. The behaviour of MnO is highly variable, either slightly enriched or strongly depleted (Figs. 29 – 32). As a whole, the major element composition of the breccias is very similar to that of the hydrothermally altered phonolites and nepheline syenites.

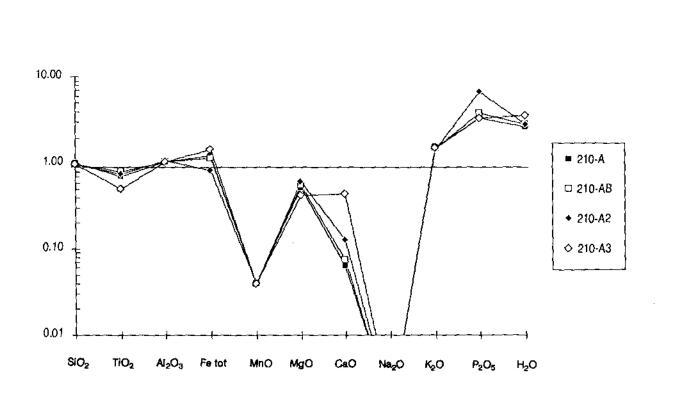
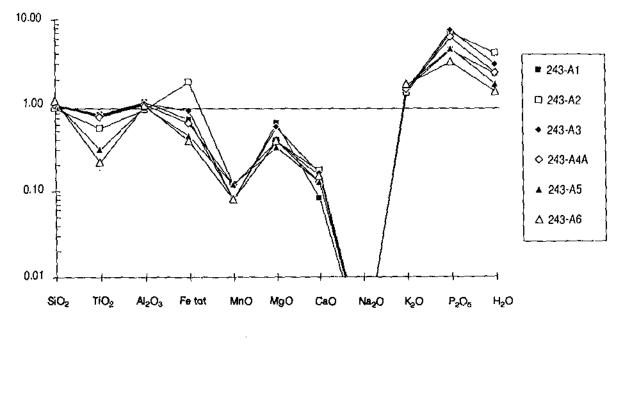
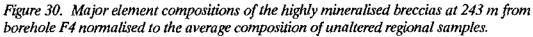


Figure 29. Major element compositions of the highly mineralised breccias at 210 m from borehole F4 normalised to the average composition of unaltered regional samples.





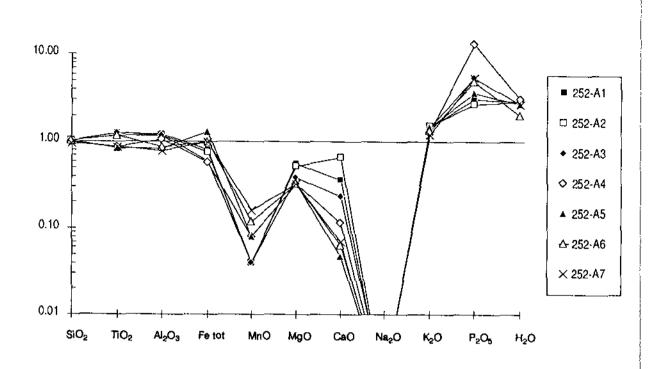


Figure 31. Major element compositions of the highly mineralised breccias at 252 m from borehole F4 normalised to the average composition of unaltered regional samples.

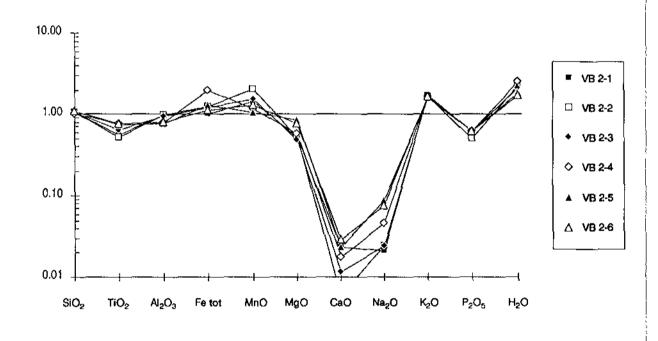


Figure 32. Major element compositions of the mineralised breccias in contact with the nepheline syenite xenolith at 353 m from borehole F4 normalised to the average composition of unaltered regional samples.

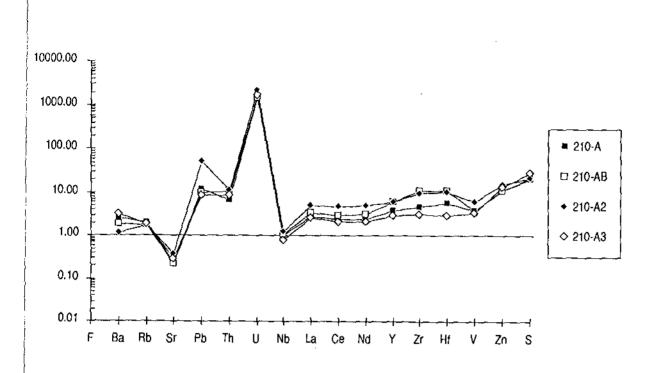
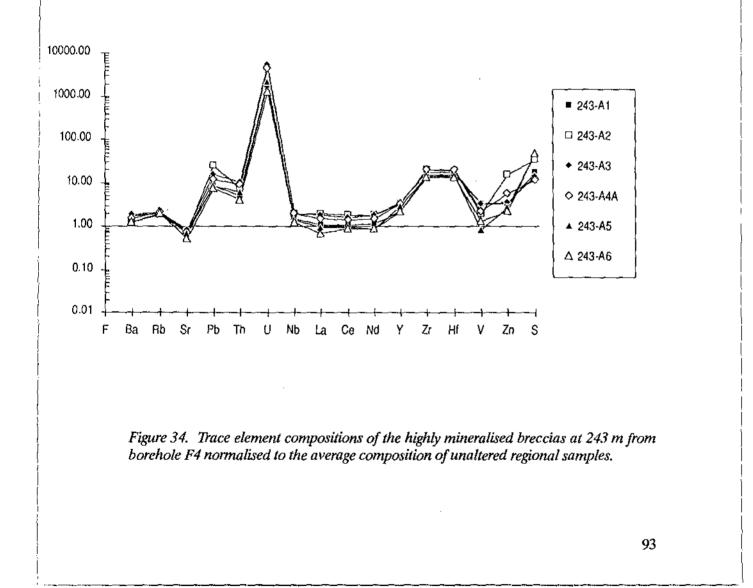


Figure 33. Trace element compositions of the highly mineralised breccias at 210 m from borehole F4 normalised to the average composition of unaltered regional samples.



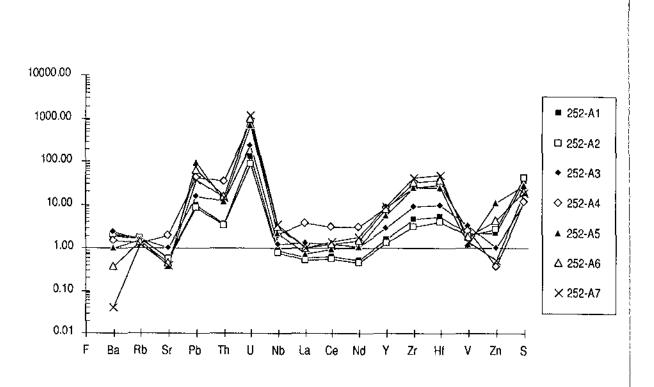


Figure 35. Trace element compositions of the highly mineralised breccias at 252 m from borehole F4 normalised to the average composition of unaltered regional samples.

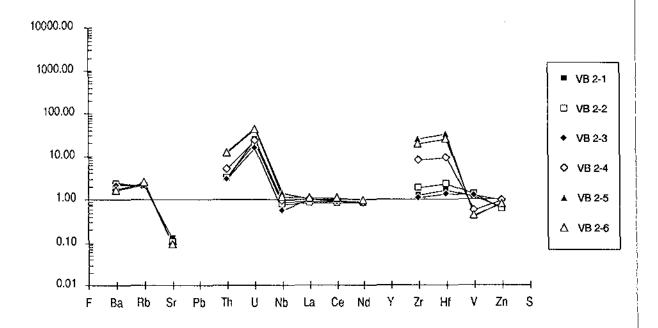


Figure 36. Trace element compositions of the mineralised breccias in contact with the nepheline syenite xenolith at 353 m from borehole F4 normalised to the average composition of unaltered regional samples.

5.2.3.2. Trace elements

Due to the varying degree of mineralisation, the enrichment of certain incompatible elements such as Th, U, Nb, Zr and Hf is extremely high. This results in very high trace element totals (25000 to 65000 ppm) and high ratios shown in the chondrite normalised plots (Figs. 37 - 40). In comparison to the average non-hydrothermally altered regional phonolites and nepheline syenites (Figs. 33-36), the enrichment of Pb, Th, U, Zr, Hf and S is strongly variable and may reach very high values (on average up to 20 ppm, with U up to 1000 ppm). As in all the other rock types, Sr is strongly depleted.

The enrichment of trace elements in the breccias follows a similar pattern to that observed in the hydrothermally altered rocks (compare Figs. 11, 12 and 21-26). This supports the hypothesis that the hydrothermal alteration took place coevally with the volcanic events that resulted in the breccias.

5.2.3.3. Rare-earth elements

In a few breccias, e.g. sample F4-353 from the drillcore F4 profile, the light and heavy REEs were partly determined (Table X; see also Shea, this report series; Rep. 4). The nepheline syenite samples Ns 1-1 to 11 display a similar chondrite normalised pattern (Fig. 41) as observed for the F4-413 nepheline syenite xenolith (compare Fig. 28), only with enhanced total abundances of all REEs. The phonolitic dyke and the breccia matrix samples (VB 2-1 to 6) display a marked enrichment in HREEs, best pronounced in samples VB 2-4 to 6. These three samples have the highest modal abundance of zircon, pyrite and fluorite of this series, and furthermore have the highest values for U and Th, although not of ore grade (<100 ppm). The La/Lu_{en} ratios for the nepheline syenite samples (Ns 1-1 to 11), ranging from 31 to 51 (with one sample giving a ratio of 22), lie in the same range as in the F4-413 nepheline syenite xenolith and the hydrothermally altered phonolites. In contrast, the La/Lu_{en} ratio for the breccia samples VB 2-4 to 6 is much lower, with values between 5–15. This might be an indication that the hydrothermal fluid was progressively enriched in HREEs towards its final stage.

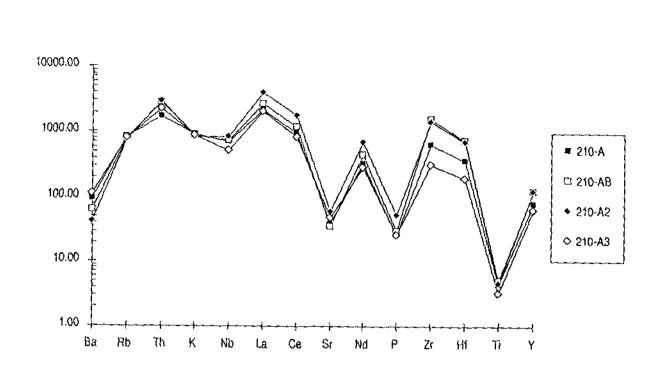


Figure 37. Incompatible elements normalised to chondrite and primitive mantle of the highly mineralised breccias at 210 m from borehole F4 (normalisation factors from Thompson, 1982).

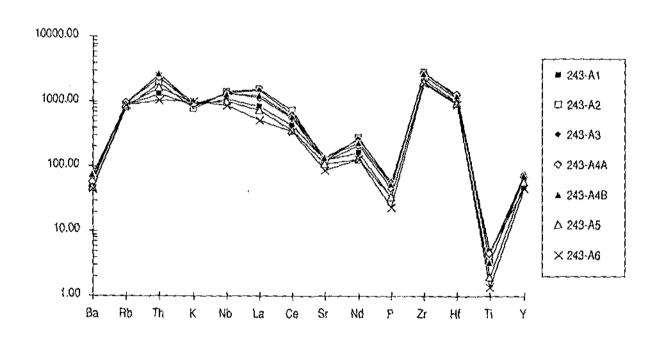


Figure 38. Incompatible elements normalised to chondrite and primitive mantle of the highly mineralised breccias at 243 m from borehole F4 (normalisation factors from Thompson, 1982).

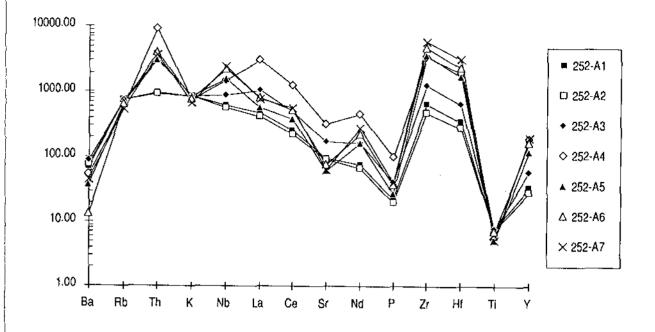


Figure 39. Incompatible elements normalised to chondrite and primitive mantle of the highly mineralised breccias at 252 m from borehole F4 (normalisation factors from Thompson, 1982).

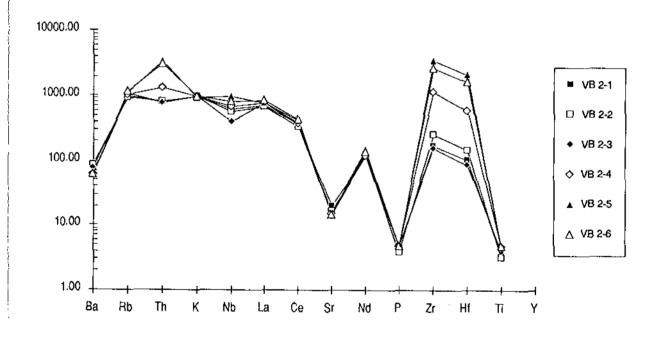
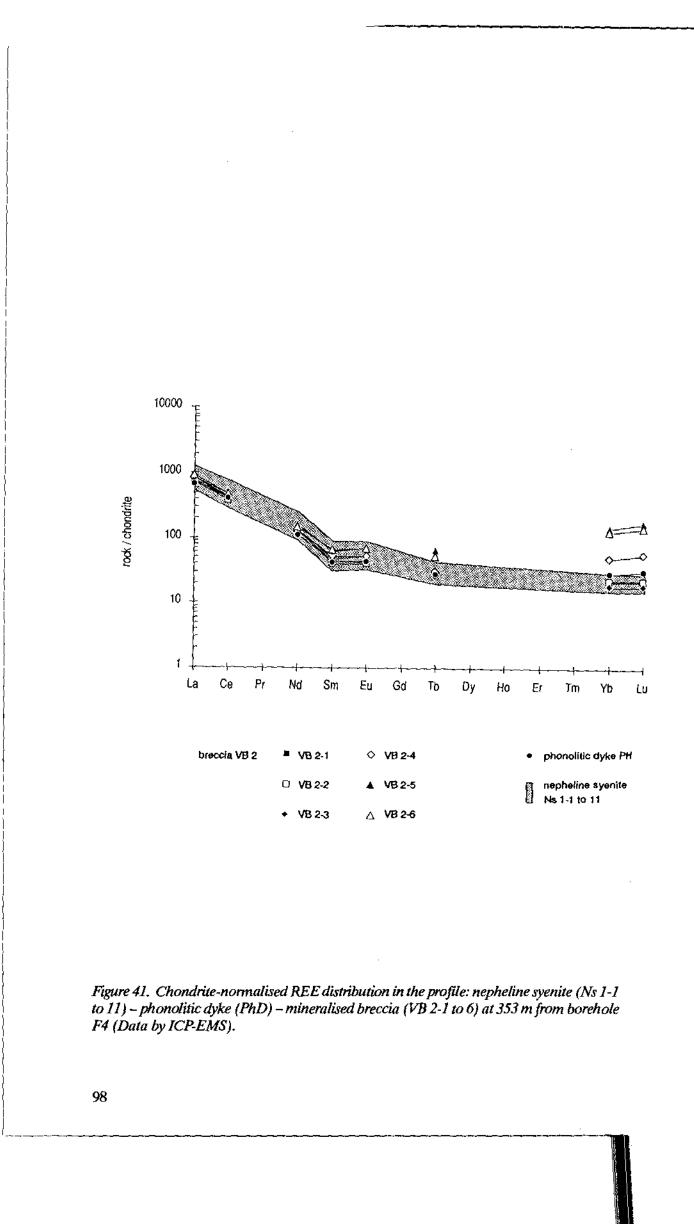


Figure 40. Incompatible elements normalised to chondrite and primitive mantle of the mineralised breccias in contact with the nepheline syenite xenolith at 353 m from borehole F4 (normalisation factors from Thompson, 1982).



A slight positive Eu anomaly is observed in the nepheline syenite samples adjacent to the dyke, in the phonolitic dyke itself, and in the breccia samples (Fig. 41). This anomaly, considering that feldspars invariably show a pronounced positive Eu anomaly, may be related to the formation of hydrothermal low microcline as a result of the potassic alteration. Such low microcline is very abundant in the breccia samples and also occurs in the phonolitic dyke and the nepheline syenite samples adjacent to the dyke.

5.2.4. Weathering cover

With the infiltration of oxidising groundwaters, weathering processes become established, but it is only in higher levels that the geochemical conditions are "stabilised". Within the first few decimetres above the present redox front, previous redox enrichments (i.e. "fossil" redox fronts) are still being dissolved. In Tables XI - XIV the geochemical data from the four weathering profiles (for location see Fig. 4) are shown and the elemental variation with depth is given in Figures 42 to 45.

The major SiO₂ and K₂O oxides decrease towards the surface, with an accelerated decrease occurring at the foot of the saprolite zone. The behaviour of Al₂O₃ and Fe_{tot}, which increase towards the surface, is totally antipathetic. TiO_2 and P₂O₅ contents generally increase towards the surface; the more erratic TiO₂ distribution reflects primary magmatic enrichments.

In the non-mineralised parent rocks uranium has almost disappeared from the profiles; only in some mineralised Ti- and Zr-rich samples do high U contents occur. These observations support the experience from the U-enrichment plant at the mine that part of the uranium is concentrated in phases resistant to weathering, that prove difficult to dissolve with HCl. This is further sustained by selective leaching experiments of oxidised and laterite samples (Appendix 2). Thorium tends to increase towards the top of the profile, thus confirming its general behaviour of being quite resistant to dissolution during weathering. Rubidium and strontium, in contrast, tend to decrease, as for K_2O and CaO.

La and Ce also show a tendency to decrease, but this general trend is easily offset by the presence of hydrothermally mineralised zones. In most of the profiles Ce increases slightly in the topmost lateritic samples, whereas La remains low. This is related to the less soluble 4+ oxidation state of Ce in the immediate aerated soil horizon (compare also the behaviour of the LREEs in the Morro do Ferro Th-REE deposit; Waber, this report series; Rep. 3).

Sample	A-60	A-61	A-62	A-63	A-64	A-65	A-66	A-67	A-68	A-69	A-70	A-84-A
Altitude m.a.s.l.	1430	1425	1420	1415	1410	1405	1400	1395	1390	1385	1380	1350
Rock type	LAT	LAT	LAT	LAT	SAP	SAP	SAP	SAP	sap	SAP	PicPh	PicPh
	br	br	red	whi	yei	whi	whi	br	Whi	whi	os/a.	red.
	33.83	33.91	32.19	35.94	36.28	40.05	46.25	47.41	42.19	53.99	56.81	57.29
	0.79	0.71	0.87	0.92	2.73	1.13	0.96	0.46	1.58	0.65	0.45	0.42
	36.14	32.35	36.84	39.23	28.79	37.48	32.45	23.18	32.84	26.62	22.80	22.20
	4.49	14.85	10.08	3.09	15.42	2.36	2.64	8.12	2.83	0.97	1.97	1.85
	0.02	0.12	0.03	0.01	0.07	0.01	0.31	0.08	1.82	0.02	0.01	0.00
	0.17	0.10	0.10	0.15	0.20	0.15	0.12	0.14	0.22	0.07	0.05	0.07
	0.00	0.00	0.00	0.00	0.20	0.00	0.00	0.00	0.00	0.00	0.00	0.00
	0.28	0.24	0.22	0.31	0.25	0.15	0.23	0.27	0.23	0.38	0.38	0.26
	3.33	3.26	4.53	3.96	5.86	4.48	6.61	10.23	9.14	9.81	13.09	13.71
	0.04	0.13	0.19	0.08	0.23	0.09	0.09	0.16	0.33	0.12	0.06	0.05
	19.21	13.05	13.17	14.24	8.42	12.03	8.53	8.82	6.01	5.54	2.98	2.61
CÕ ₂	0.60	0.23	0.15	0.18	0.17	0.10	0.05	0.13	0.18	0,07	0.00	0.11
Total wt.%	98.90	98.95	98.37	98.11	98.42	98.03	98.24	99.00	97.37	98.24	98.60	98.57
Ba ppm Rb Sr Pb Th U Nb La Ce Nd Y Zr V Cr Ni Co Cu Ga Sc S S	47 132 99 28 90 30 450 160 897 47 72 1933 182 5.d. 5.d. 11 5.d. 116 72 5.d. 36	65 148 58 10 112 82 507 446 615 147 79 1849 202 17 4 17 5.d. 124 80 5.d.	64 175 93 33 106 78 487 662 950 193 116 2046 295 10 8 12 b.d. 86 86 b.d. 628	22 135 106 39 56 33 509 809 653 201 75 1985 173 b.d. 105 74 b.d.	341 194 184 204 183 62 1469 1056 1340 344 105 3044 284 20 b.d. 35 b.d. 142 61 b.d.	62 161 47 7 45 39 374 667 443 200 88 1020 242 b.d. 56 60 b.d.	314 179 222 59 32 19 295 1073 882 356 61 711 81 8,d, 5,d, 5,d, 40 52 b,d, 29	674 271 91 66 49 32 246 974 949 339 57 209 170 12 b.d. 19 b.d. 117 39 4	1870 256 211 174 142 38 396 1674 2393 554 119 245 247 19 5.d. 9 5.d. 9 5.d. 48 59 4	238 297 602 38 98 43 345 1213 827 330 92 1018 116 5.d. 5.d. 5.d. 5.d. 8.d. 33 47 4	350 363 247 33 54 35 310 1318 677 319 72 874 158 5.d. 5.d. 5.d. 5.d. 40 43 6	603 307 191 5.d. 25 88 182 243 212 61 75 981 312 5 5.d. 5.d. 5.d. 5.d. 5.d. 36 43 8

XRF-data; n.a. = not analysed, b.d. = below detection.

TABLE XII

Sample Altitude	m.a.s.l.	B2-41 1 48 4	B2-43 1468	B2-45 1452	B2-47 1436	B2-49 1420	B2-51 1404	B2-53 1388	B2-55 1372	B2-57 1356
Rock typ		LAT	LAT	SAP	SAP			NeS		
		whi-br	red-whi	whi	yel-whi	gre	gre	ox/a.	OX.	OX.
SiO ₂	wt.%	41.22	33.23	43.4	35.25	41.91	54.43	56.18	57.56	58.99
ПO ₂		0.71	1.18	0.71	1.34	0.86	0.46	0.6	0.47	0.49
Al2Õ3		33.94	44.91	36.97	33.5	38.67	26.71	24.57	23.93	22.54
Fe _{tot} MnO		4.45	4.8	3.44	12.53	1.92	1.85	1.82	1.51	1.42
мпО		0.01	0.01	0.01	1.29	0.03	0.16	0.01	0.01	0.01
MgO		0.22	0.25	0.26	0.22	0.19	0.11	0.21	0.33	0.15
CaÕ		0.03	0.01	0.01	0.01	0.02	0.01	0.03	0.11	0.04
Na ₂ O		0.01	0.01	0.01	0.01	0.01	0.01	0.01	0.1	0.01
K ₂ Õ		4.14	5.31	4.79	4.9	5.87	12.43	12.62	13.17	14.58
P2O5 H2O		0.18	0.13	0.05	0.16	0.23	0.11	0.08	0.07	0.06
H ₂ O		15.43	10.65	10.45	10.9	10.7	3.57	3_54	2.51	1.71
CÕ2		n.a.	n.a.	n.a.	n .a.	n.a.	n.a.	n.a .	n.a .	n.a.
Fotal	wt.%	100.34	100.49	100.1	100.11	100.41	99.85	99.67	99.77	100
Ba	ррт	b.d.	b.d.	b.d.	989	51	1373	1542	684	736
Rb	••	183	174	140	187	220	308	315	299	316
Sr		383	194	496	274	550	195	1569	416	1014
Pb		31	9	17	46	3	22	16	25	17
Th		74	64	122	48	61	22 86	24	36	Ŝí
U		85	82	228	20	19	4	13	Ĩ	24
Nb		429	82 373	337	302	227	146	109	140	131
La		164	53	259	322	413	593	201	4922	127
Ce		655	106	354	398	460	531	208	4922 865	157
Nd		37	28	107	103	187	194	42	1312	35
Y		69	97	180	37	120	72	27	315	71
Ĉr V		1884	2682	6514	754	463	106	307	371	537
v		236	145	476	245	385	567	130	137	537 357
Cr		11	6	8	19	5	8	b.d.	21	5
Ni		6	10	19	b.d.	11	8	4	32	8
Co		9	b.d.	14	21	b.d.	b.d.	b.d.	6	b.d.
Cu		b.d.	b.d.	b.d.	b.d	b.đ.	b.d.	b.d.	b.d.	b.d.
Zn		64	70	49	173	52	40	88	75	43
Hf		81	70	76	48	57	51	33	27	46
Ga		42	52 352	120	13	11	1	7		ĩĩ
S		157	352	531	409	193	204	318	276	542

101

XRF-data; n.a. = not analysed, b.d. = below detection.

	Jtsumi min	e, ore body E,	-					_					
Sample Altitude	m.a.s.i.	E1-88 1456	E1-71 1452	E1-91 1444	E1 -72 1 436	E1-92C 1428	E1-73 1420	E1-96 1412	E1-74 1404	E1-75 1388	E1-76 1372 w	E1-77 1372 e	E1-78 1368
Rock typ	e	LAT yel-br	LAT red-br	LAT yel-whi	LAT yel-whi	LAT red-whi	UMD red-br	SAP yel-whi	CpxPh ox.	CpxPh ox/a.	CpxPh "fresh"	CpxPh red.	CpxPh red.
SiO ₂ TiO ₂	wt.%	34.90	33.68	40.95	39.89	40.24	34.79	48.93	57.06	56.07	53.08	57.67	56.60
TiO_2		0.79	0.79	0.80	0.59	0.77	0.62	0.48	0.50	0.43	0.39	0.45	0.43
Al ₂ Ô ₃		38.04	33.52	36.09	37.09	34.80	30.37	28.69	23.24	22.21	20.21	22.28	22.15
Fe _{tot} MnO		5.81	12.72	4.55	4.17	3.28	6.05	4.16	1.18	1.57	4.54	1.30	1.44
MnO		0.13	0.18	0.12	0.14	2.08	7.20	0.00	0.01	0.03	0.47	0.01	0.02
MgO CaO		0.03	0.12	0.00	0.06	0.09	0.10	0.00	0.11	0.20 0.04	0.26	0.09	0.18
CaO		0.01	0.00	0.02	0.00	0.00	0.00	0.00	0.00	0.04	1.49	0.00	1.32
Na ₂ O		0.19	0.19	0.12	0.20	0.18	0.15	0.34 8.75	0.46 13.15	0.36 12.51	4.85 9.08	0.38	0.52
K ₂ O		4.40	3.08	3.55	1.77 0.15	4.26 0.19	3 <i>.</i> 50 0.07	8.73 0.07	0.08	0.07	0.04	13.45 0.08	12.83 0.05
P205		0.12	0.14 13.32	0,18 12.06	13.79	11.60	11.93	6.83	2.48	5.30	2.54	2.09	2.73
Na ₂ O K ₂ O P ₂ O ₅ H ₂ O CO ₂		13.95 п.а.	1.21	л.а.	0.55	n.a.	0.27	n.a.	0.05	0.20	1.58	0.15	0.12
	w1.%	98.37	98.95	98.44	98.4	97.49	95.05	98.25	98.32	98.99	98.53	97.95	98.39
Total	W1.70	90,57	70.73	70,44	20.4	27.47	95.05	70.2.3	70.34	20.22	30.33	21.35	70.37
F	ppm	518	n.a.	300	n.a.	691	n.a.	894	n.a.	п.а.	n.a.	n.a .	n ,a.
Ba		113	90	135	117	491	8916	363	724	391	452	688	668
Rb		143	125	91	60	116	98	196	323	203	226	306	272
Sr		308	305	455	398	477	143	661	649	593	2163	991	745
Pb		36 75	78 158	13	113 161	b.đ.	235 67	b.d.	5	b.đ.	b.đ.	7	b.d.
Th U		/) 1.d		154	101	64		36	56	b.d.	34	46	49
		b.d. 423	42 462	b.d. 478	324	b.d. 388	b.d. 354	b.d. 253	12 251	b.d. 123	12	12	10
Nb		221	402	537	567		539	437	522	242	219 278	230 421	218
La Ce		802	861	513	994	554	2622	310	429	207	296	421	338
Nd		35	67	134	42	95	160	92	121	41	290 52	432 98	250 60
Y		83	124	150	118		99	73	121	-1 7	45	90 91	72
Y Zr V		1882	2195	1937	798	1172	1769	762	1133	222	749	815	708
ĩ		356	419	691	315	634	311	405	259	107	74	272	215
Ġ		7	8	b.d.	b.d.	55	19	b.d.	b.d.	b.d.	b.d.	b.d.	b.d.
Ċr Ni		b.d.	7	b.d.	5	b.d.	b.d.	b.d.	b.d.	b.d.	b.d.	b.d.	b.d.
Co		4	17	b.d.	10	b.d.	45	6	b.d.	b.d.	5	b.d.	b.d.
Cu		b.d.	b.d.	b.d.	b.d.	b.d.	b.d.	b.d.	b.d.	b.d.	b.d.	b.d.	b.d.
Zn		149	180	102	87	160	247	113	52	72	171	47	72
Zn Hf Ga		22	n.a.	24	ŋ.a .	17	n.a.	7	n.a.	D.a.	n.a.	n.a.	n.a.
Ga		л.а.	. 94	n.a.	84	n.a.	66	n.a.	46	26	36	45	40
Sc		3	4	4	b.d.	3	5	4	8	b.d.	2	8	

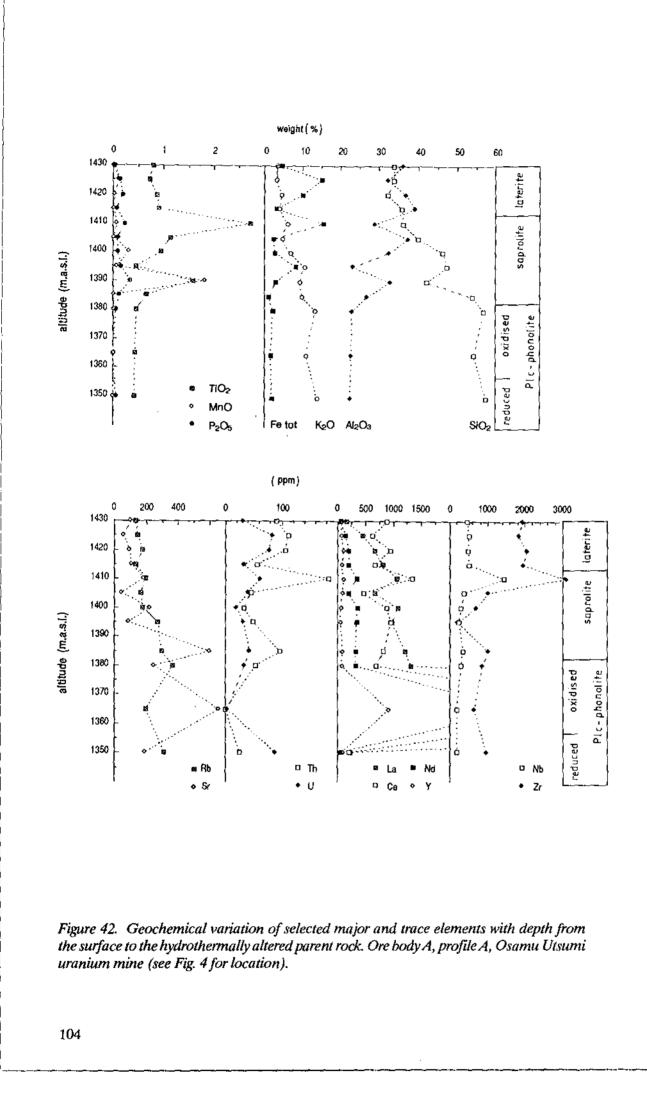
XRF-data; n.a. = not analysed, b.d. = below detection.

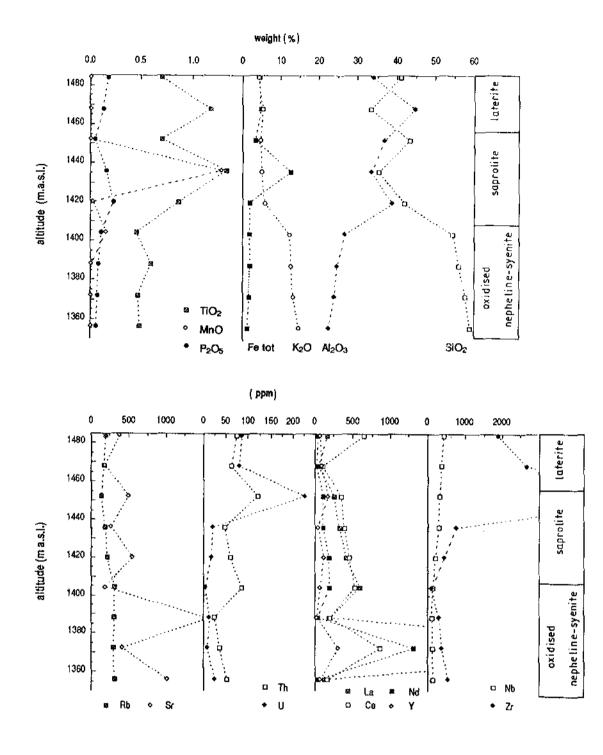
TABLE XIV	
-----------	--

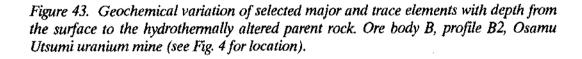
Geochemical analyses along profile E2 (Fig. 4) extending from the surface to the hydrothermall	ly altered parent rock. Ore body E, Osan	nu Utsumi mine (XRF-data).
Osamu Utsumi mine, ore body E, vertical profile I	2: Major and trace elements		

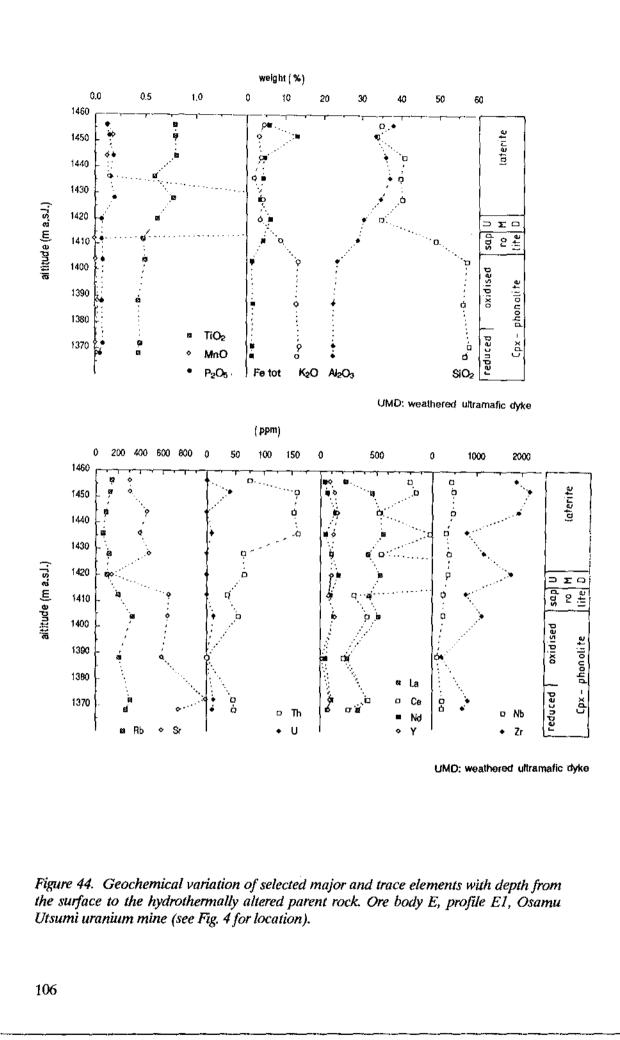
Sample Altitude	m.a.s.i.	E2-110 1452	E2-111 1444	E2-112 1436	E2-113 1432	E2-114 1428	E2-115 1420	E2-116 1416	E2-118 1412	E2-119 1404	E2-120 1400	E2-99 1392	E2-102 1372
Rock ty	pe	LAT whi-br	LAT yei	LAT whi	LAT yel-br	LAT red-br	LAT red-yei	LAT whi	SAP yel-whi	SAP whi	SAP whi	VLPh ox.	VLPh red.
SiO ₂	wt.%	30.94	36.62	39.00	25.35	34.69	38.65	43.79	48.03	54.61	52.90	55.84	56.25
TiO ₂		0.76	0.71	0.81	0.69	0.75	0.70	0.64	0.64	0.53	0.51	0.48	0.45
Al ₂ Õ ₃		37.26	38.39	38.84	36.30	39.26	36.88	36.42	29.21	26.90	27.06	24.11	22.18
Fe _{tot} MnO		7.05	4.73	2.10	15.21	4.46	3.86	1.84	3.48	0.94	2.20	1.31	2.41
MnO		1.38 0.07	0.03 0.06	0.00 0.11	0.82 0.07	0.03 0.01	0.12 0.04	0.01 0.03	0.03 0.08	0.05	0.00	0.00 0.03	0.00
MgO CaO		0.07	0.00	0.00	0.07	0.01	0.04	0.03	0.08	0.09 0.00	0.06 0.00	0.03	0.03 0.00
Na ₂ O		0.13	0.01	0.10	0.00	0.05	0.00	0.00	0.02	0.00	0.34	0.01	0.38
K ₂ O		3.28	3.38	5.11	4.39	3.47	3.21	4.80	7.60	10.70	9.74	12.79	13.12
P_2O_5		0.07	0.10	0.09	0.14	0.14	0.07	0.12	0.27	0.12	0.08	0.06	0.08
H_2O		16.60	14.08	12.41	15.47	15.76	13.18	10.71	7.96	5.01	5.86	2.91	3.21
CŐ2		п.а.	n.a.	п.а.	n.a.	n.a.	п.а.						
Total	wt.%	97.54	98.26	98.57	98.48	98.62	96.83	98.45	97.55	99.08	98.75	97.80	98.11
F	ppm	24	113	659	62	240	366	369	688	1134	1079	1220	1152
Ba	FF	455	88	113	402	135	143	231	458	548	385	655	616
Rb		107	99	152	140	- 99	81	116	169	233	219	277	265
Sr		138	123	51	138	190	100	230	1157	477	851	688	630
Pb		57	b.d.	b.d.	39	b.d.	b.d.	b.d.	4	22	b.d.	b.d.	18
Th		89	43	43	75	78	31	52	66	57	39	28	41
U		b.d.	b.d.	b.d.	3	b.d.	b.d.	b.d.	4	b.d.	b.d.	b.d.	b.d.
Nb		394	345	407	264	429	369	350	323	258	278	200	240
La		88	315	350	199	548	558	489	795	626	857	319	259
Ce Nd		890	306	465	169	638	605	369	522	329	300	311	222
Y		13 66	60 60	84 79	37	158	153	101	180	125	196	54	22
Zr		1497	69 1371	1345	68 1152	134	77	92	191	176	134	91	42
v		316	276	340	1153 382	1571 443	2800 150	1036	1768	1297	1119	971	582
Čr		b.d.	b.d.	b.d.	562	b.d.	b.d.	748 b.d.	550 7	453	299	390	490
Ni		b.d.	b.d.	b.d.	b.d.	b.d.	b.d.	5.d.	b.d.	b.d. b.d.	b.đ. b.d.	b.d.	b.d.
Co		b.d.	b.d.	b.d.	5	b.d.	6.d.	b.d.	b.d.	b.d. b.d.	b.d. b.d.	b.d. 4	b.d. 3
Cu		b.d.	b.d.	b.d.									
Zn		90	70	73	167	82	84	60	78	38	103	39	22
Hf		22	17	18	17	21	38	12	28	18	16	- Ś	4
Sc		b.d.	b.d.	b.d.	b.d.	4	b.d.	2	6	6	5	8	6
s		b.đ.	597	1136	1613	653	532	426	473	7 97	764	b.d.	8549

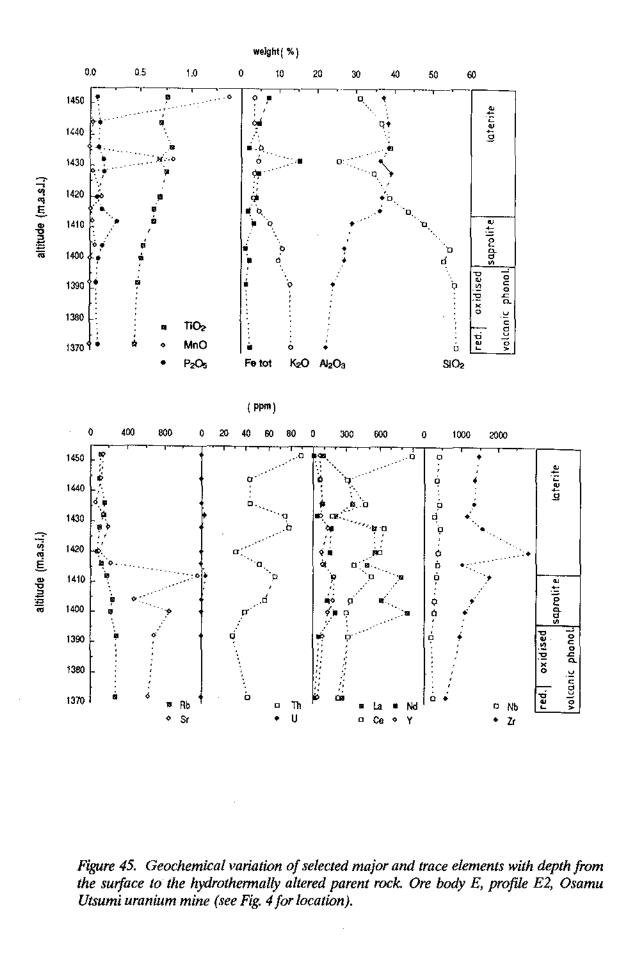
XRF-data; n.a. = not analysed, b.d. = below detection.











6. Fracture mineralogy

A compilation of the fracture minerals present in drillcore F1 is given in Table XV. The list contains only those minerals that could be positively identified by microscopy and standard XRD techniques. There are two main fracture inclinations in drillcore F1: $40 - 50^{\circ}$ and $70 - 80^{\circ}$ to the horizontal plane. Additionally, there are a great number of fractures and fissures that were produced through local brecciation and have no distinct orientation. There is no obvious correlation between fracture fillings and the orientation of the two main fracture sets.

Kaolinite, illite, K-feldspar, pyrite and iron hydroxides are by far the most abundant fracture minerals. Kaolinite and illite are present in nearly all investigated samples, whereas K-feldspar could be identified only in the first 100 m of the core. The first pyrite was found at 60 m, and then continued to be observed down to the bottom of the hole at 126 m. Iron hydroxides could be found in small amounts down to 118 m, whilst zircon and barite are restricted as fracture minerals to a zone between 85 and 100 m. At the maximum depth of the hole, pitchblende could be detected on two fracture planes (123 m and 126 m) as circular concretions together with pyrite.

The fracture and vein mineral infillings of drillcore F4 are listed in the petrographic descriptions of the investigated F4-samples given in Appendix 5.

6.1. Description of selected water-bearing fractures

Five water-bearing fractures, representing the packed-off sections sampled for the hydrochemical programme, were selected from drillcores F1, F2 and F3 to study radionuclide isotope behaviour. There was thus the possibility that these fractures may be in isotopic equilibrium with the groundwaters sampled. A profile from the hydrothermally altered host rock through the leached zone to the fracture infilling surfaces was sampled in three of these fracture samples; the location of the sampling points is shown in Figures 46 to 48. In four of these fracture samples a profile consisting of three samples has been selected, comprising the fracture fillings, the adjacent first centimetre of rock, and one sample about 10 cm away from the fracture. Two samples consist of the fracture fillings only (drillcore F3). Table XVI summarises the mineralogy of these samples.

TABLE XV

Qualitative mineralogical composition of fracture filling phases in phonolites from borehole F1.

Sample	it1	kao	sme	chl	ML	hal	рур	kſ	flu	zir	bar	ру	HFO	rut	pit
F1-11-1A	xxx	XX				х	-	xx					x		
F1-28-1A	XXX	х											х		
F1-35-1B	х	XXX													
F1-45-1A	х	ххх				х		xx					x		
F1-47-1B	XX	XX	x	х		x	х	xx					x		
F1-50-1A		ххх						XX					х		
F1-57-1A	х	х						ххх							
F1-58-1A	х	XXX				х		xx	хх				х		
F1-60-1B-2	х	XXX				x		xx					x		
F1-69-1B	х	х						XXX				ххх		х	
F1-78-1A	х	XXX						XXX							
F1-79-1A	х	XXX						XXX				xx			
F1-85-1C-1		XX			XXX			х		XXX		XX			
F1-85-1C-2		XX			XXX					XXX			х		
F1-90-1A		XXX	х					XXX				х		ХХ	
F1-94-1A										х	XXX				
F1-100-1A	х	x						xx		xx		xx			
F1-1A-2	х	х								XX		XX			
F1-100-1A-3										xx				XX	
F1-104-1A	х	XXX		х								XXX			
F1-109-1A	х	х										XXX			
F1-118-1A-1	х	XXX	х										x		
F1-118-1A-2		XXX		х	х										
F1-119-1B		XXX			х										
F1-123-1B-1	x	XXX													
F1-123-1B-3	х	x										ххх	ζ.		ХХ
F1-126-1B-1	х	х										XXX			XX
F1-126-1B-2	xx	xx	х	х											

Abbreviations:

itt		illite	ftu	-	fluorite
kao		kaolinite	zir	-	zircon
sme	•	smeetite	bar	-	barite
chl	-	chlorite	ру	-	pyrite
ML	-	ill/sme mixed-layers	HFC) –	hydrous ferric oxides
hal	-	halloysite	rut	-	rutile
рур	-	pyrophyllite	pit	-	pitchblende
kf		K-feldspar			

TABLE XVI

Qualitative mineralogical composition of conductive fractures in boreholes F1, F2 and F3.

Sample	Sample description	kf	ру	flu	zir	ill	kao	ill/sme	others
F1-114-1A-A	Porous, porphyritic leucocratic phonolite	XXX	x	x	x	xx	xx		
F1-114-1A-B	Porous, porphyritic leucocratic phonolite	XXX	XX	XXX	х	XX	XX		
F1-114-1A-C	Fracture filling, external part	XXX	XX	XXX	XXX	х	х		
F1-114-1A-D	Fracture filling, internal part	X	XX	х	X	XXX	XXX		pitchblende
F2-60-1A-A	Porous leucocratic phonolite	XXX	х	х	x	х	XX		
F2-60-1A-B	Porous leucocratic phonolite, leached	XXX	x	XX	х	XX	XX		alum minerals
F2-60-1A-C	Fracture filling	XXX	XXX	XX		XX	XX		alum minerals, pitchblende
F3-54-1A-A	Cpx-phonolite	XXX	XXX	x		XX	xX		
F3-54-1A-B	Cpx-phonolite, leached	XX	XX	XX	х	XX	XX		
F3-54-1A-C	Fracture filling	XX	XXX	XX		XX	XX		alunite, plumbogummite
F3-74-1A-K	Fracture filling, in porous cpx-phonolite	XXX	XXX	Х		х	Х		
F3-67-1A-K	Fracture filling, in dense cpx-phonolite	XXX	XX	Х		XXX	XXX		barite, lepidolite

Mineral occurrence:

XXX - dominant

- XX major X minor

Abbreviations:

- kf K-feldspar py – pyrite flu – fluorite
- illite ill kao – kaolinite ill/sme - mixed layer
- zir zircon

Fracture sample F1-114-1A (113.03 - 113.33 m)

Sample F1-114-1A (Fig. 46) represents a reddish-grey-coloured phonolite with an extensive micro- and macroporosity. In the macropores, which often reach a diameter of 1–2 cm, idiomorphous pyrite, fluorite, K-feldspar and zircon can be observed. Clay minerals are present in different quantities. The pyrite crystals are often covered with a thin black film, in contrast to the pyrite embedded in the rock matrix.

The fracture transects the drillcore with an inclination of about 70° to the horizontal plane. It has open connections with several of the described macropores. The fracture filling material shows zoning on both sides of the fracture from the open centre towards the rock. The internal part is up to 2 mm thick and is dominated by clay minerals and pyrite. Here, pyrite is covered with a thin film of poorly crystalline pitchblende. A few small crystals of fluorite also occur. In niches of this zone, needle-like white crystals occur, partly covered with a colloidal black film. The tiny crystals look very similar to the ones found in sample F2-60-1A, which could be identified as minerals of the alum family (see below).

The external part of the fracture is dominated by the hydrothermal mineral association K-feldspar, zircon, pyrite and fluorite. Here pyrite has a clean surface when covered with the internal filling material. Clay minerals only occur in small amounts (less than 5%).

Two zones have been carefully separated from one other to be analysed for the uranium decay series (subsamples C and D). Subsample B is taken adjacent to the fracture and shows slightly higher contents of pyrite, fluorite and zircon than subsample A, which was taken 10 cm from the fracture. The latter is also more strongly coloured.

Fracture sample F2-60-1A (59.07 - 59.29 m)

Sample F2-60-1A (Fig. 47) is a strongly fractured and porous phonolite heavily impregnated with pyrite and containing several water-bearing fractures; various thin fractures also occur and are completely filled with clay minerals and pyrite. The normally grey phonolite exhibits striking alteration features, showing a change in colour to bluish-grey and yellowish-green-grey around the open fractures. In these alteration zones powdery secondary U-minerals and tiny white and bluish needles can be observed. These needles were identified as members of the alum family (kaolinite KAl(SO₄)₂ · 11H₂O, pickeringite MgAl₂(SO₄)₄ · 22H₂O, bilinite Fe₃(SO₄)₄ · 22H₂O and tschermigite NH₄Al(SO₄)₄ · 22H₂O).

Fracture F1 - 114-1A (113.03 - 113.33m)

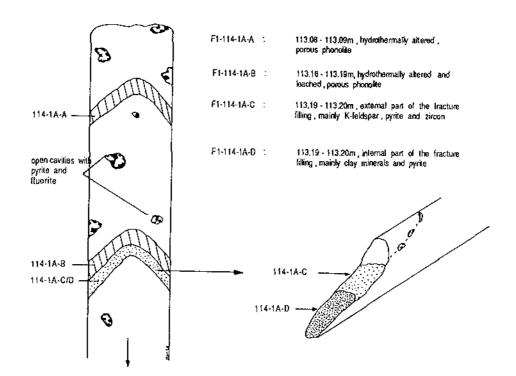
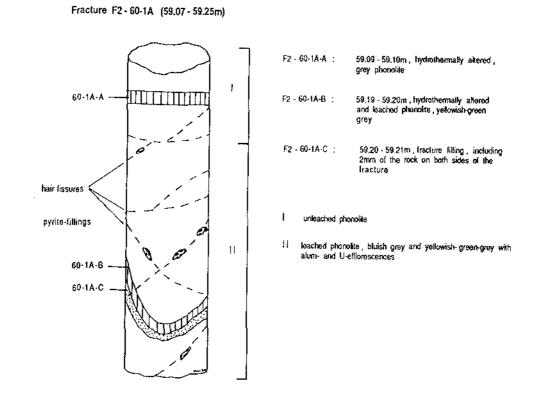
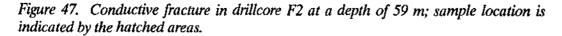


Figure 46. Conductive fracture in drillcore F1 at a depth of 113 m; sample location is indicated by the hatched areas.





The filling material of the separated fracture (subsample C) consists mainly of K-feldspar and pyrite with subordinate fluorite. In addition to illite and kaolinite, the above mentioned alum minerals occur. Pyrite displays two different features mainly depending on the grain-size of the crystals. Small pyrites (<0.5 mm) are coated with a black film and usually form concretions in niches with small amounts of an intergranular black spherical material that was identified as pitchblende. Larger pyrite crystals exhibit clean, yellow surfaces. The same features can be observed in the macropores.

Subsample B again comes from the first few cm adjacent to the fracture. The mineralogical composition is similar to the fracture filling material except that the pyrite content is significantly lower. Subsample A was taken 10 cm away from the fracture where the phonolite is grey in colour and there is no evidence of secondary U-phases.

Fracture sample F3-54-1A (53.20 - 53.40 m)

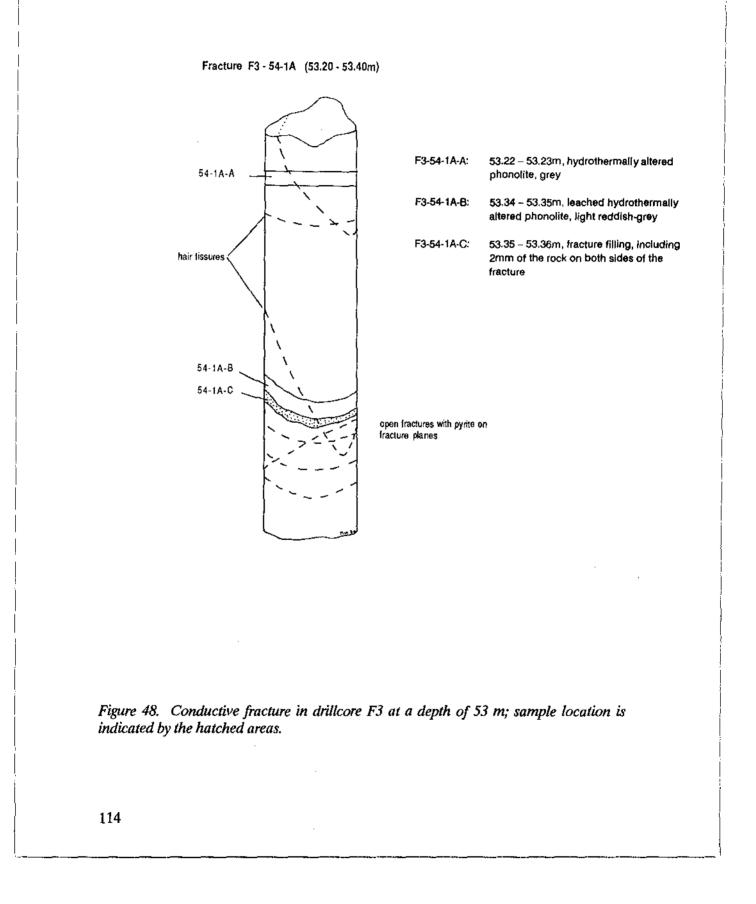
This fracture, with an inclination of about 40° to the horizontal plane (Fig. 48), cuts a porphyritic, dense pseudoleucite-clinopyroxene phonolite. Within the same core sample there are two more open fractures and several hair-fissures, all filled with clay minerals. The alteration zones around the water-bearing fractures are rather small (0.5–1 cm), brighter in colour and have a slightly lower K-feldspar content than the "fresh" host pseudoleucite-clinopyroxene phonolite.

The fracture filling (subsample C) consists mainly of pyrite, K-feldspar and clay minerals, together with a small amount of fluorite. The pyrite occurs in small crystals which are partly coated with a black film, whereas larger crystals exhibit a clean yellow surface; no pitchblende could be detected. Illite and kaolinite are the dominant components of the clay fraction, followed by alunite, $(KAl_3(SO_4)_2(OH)_6)$ and plumbogummite, $PbAl_3(PO_4)_2(OH)_5$.

In common with the above samples, subsample B contains the alteration zone around the fracture and subsample A was selected some 10 cm away from the fracture.

Fracture sample F3-67-1A-K (66.77 - 66.87 m)

Only the infill material has been separated from this fracture sample, which has an inclination of 40° to the horizontal plane and is located at a depth of 66.82 m. It cuts a porphyritic, porous phonolite containing K-feldspar up to 0.5 cm and pseudoleucites up to 2 cm. The fracture is 5 mm wide and about 80% of the infilling phases comprise clay



minerals, pyrite, K-feldspar and barite, with subordinate fluorite. The clayey material consists of illite, kaolinite and lepidolite. Pyrite is coated with a black film when the crystals are small (<0.05 mm) and is fresh in the larger grain-sizes. The alteration zone around the fracture is 2–5 mm thick and is bright reddish-grey in colour.

Fracture sample F3-74-1A-K (73.26 - 73.52 m)

This fracture, inclined at 70° to the horizontal plane, is located at a depth of 73.28 m in a dense, fine-grained phonolite containing a few pseudomorphically replaced nepheline crystals. The porosity is significantly lower than in sample F3-67-1A and no leaching features can be observed around the fracture. The fracture filling is rudimentary and consists mainly of pyrite, K-feldspar and subordinate fluorite, illite and kaolinite. Again, the small pyrite crystals are coated with a black film and the larger crystals seem to be fresh.

7. Ultramafic lamprophyres

Ultramafic dykes are exposed at several places in the Osamu Utsumi open-pit mine (Fig. 4); in borehole F4 they were intersected at nine different depths (see drillcore log, Appendix 7). The dykes are all ultrapotassic in view of their high K₂O content compared to other ultramafic rocks (see below) and transect all lithological components present in the mine area, including the breccia bodies. All the observed dykes have similar orientations and nowhere are they found crosscutting each other. They did not undergo hydrothermal alteration, although they underwent a specific deuteric alteration indicated by partial carbonatisation, zeolitisation and argillation. Low-temperature meteoric weathering is strongly pronounced in the higher mine levels where the dykes are completely decomposed to clay minerals (mainly smectite, vermiculite and illite), including secondary Sr-and REE-phases such as goyazite and florencite. Weathering affected the ultramafic dykes down to considerable depths as indicated by marginally increased argillation and the formation of iron-oxyhydroxides at a depth of 330 m in borehole F4.

The mineralogical and chemical compositions of the dyke rocks fall into the ultramafic lamprophyre category of Rock (1987). They can be further subdivided into the ouachitite and alnöite families, otherwise only found in association with alkaline rock-carbonatite complexes (Wimmenauer, 1973; Rock, 1977, 1987; Streckeisen and Le Maître, 1979 and Bergman, 1987). All the dykes consist of a very fine-grained groundmass with vitreous parts (although mainly recrystallised) and different fine- to medium-grained phenocrysts and/or xenocrysts, including a large variety of xenoliths ranging from cognate inclusions to country rock xenoliths. Ocellar and amygdaloidal structures are present in the groundmass and in cognate xenoliths.

Compositional differences have resulted in a subdivision into two suites of ultramafic dykes: the first suite is characterised by elevated abundances of phlogopite, olivine and clinopyroxene, referred to as a "phlogopite-bearing" ultramafic lamprophyre; the second group is characterised by increased abundances of carbonates, apatites, opaque phases and cognate xenoliths, referred to as a "carbonate-apatite" ultramafic lamprophyre. The prefixes "phlogopite-bearing" and "carbonate-apatite" are not internationally recognised classifications (Streckeisen and Le Maître, 1979; Rock, 1987). They are used in this work to provisionally facilitate the distinction between the two dyke suites exposed in the Osamu Utsumi mine until more mineral compositional and isotopic data are available to allow a more precise classification. Compiled mineralogical compositions and a semiquantitative modal composition derived from microscopy investigations of the two suites are listed in Table XVII.

7.1. Petrography and mineralogy

7.1.1. Phlogopite-bearing ultramafic lamprophyre

Groundmass

This melanocratic rock has a very fine-grained, partly vitreous groundmass with embedded phenocrysts/xenocrysts of phlogopite, clinopyroxene and olivine, and various xenoliths of cognate and country rock origin. The main components of the groundmass include vitreous parts, clinopyroxene and phlogopite, with the latter two normally displaying flow orientation.

Vitreous parts occur interstitially between the groundmass components. They are preserved as relicts and are mainly recrystallised to carbonate, zeolites, cryptocrystalline

TABLE XVII

Mineralogical composition of the ultramafic lamprophyres exposed at the Osamu Utsumi uranium mine.

	Mineral	Genesis	Phlogopite- bearing ultramafic lamprophyre	Carbonate- apatite ultramafic lamprophyre
			n=36 (vol.%)	n=6 (vol.%)
Phenocrysts	phlogopite/biotite	mag.phen. or xen.	5 - 10	3-7
	clinopyroxene	mag. phen. or xen.	5 - 10	1 – 3
	olivine	mag. phen. or xen.	1-3	1 – 2
	apatite		<1	2 - 5
	leucite			<1
Total phenocrysts			15 - 25	8 – 18
Groundmass	isotropic gm	mag. glass, devitrified	20 - 25	15 - 25
	phlogopite/biotite	mag. gm min.	20 - 25	1 0 – 15
	clinopyroxene	mag. gm min.	22 - 26	2 - 5
	opaque ore min.	mag. gm min.	2-3	4 – 7
	leucite	mag. gm min.	1 - 4	1-2
	apatite	mag. gm min.	<1	3-5
	carbonate	mag. gm min,	<1	40 – 45
	rutile	mag. gm min.	<1	<1
	Cr-spinel	mag. gm min.	tr	tr
	amphibole	mag. gm min.	tr	<1
	zeolites	second. replac. min.	n.q.	n.q.
	clay minerals	second, replac. min.	n.q.	n.q.
	serpentine	second, replac, min.	п.q.	n.q.
	talc	second, replac, min.	n.q.	n.q.
	carbonate	second, replac, min.	n.q.	n.q.
	Ti-oxides	second, replac, min.	n.q.	n.q.
	Fe-oxides	second, replac, min.	n.q.	n.q.
Total groundmass			70 – 80	50 - 60
Xenoliths	cognate	biotite-pyroxenite, pyroxenite, olivine- nodules, biotites, carbonatite (?)	5 10	40 50
			5~10	-0 30
	country rock	hydrotherm. altered nepheline syenite	<1	<1

mag. phen. or xen. - magmatic phenocryst and/or xenocryst

mag. gm mìn. n.q.

second, replac, min. - secondary replacement mineral

- magmatic groundmass mineral

- not quantified

clay minerals, and opaque phases. Small drop-like inclusions of preserved glassy material occur in apatite.

Clinopyroxene forms hypidiomorphic to idiomorphic prisms and needles $(0.01 - 0.03 \times 0.06 - 0.15 \text{ mm})$ which are colourless to light yellowish-green, weakly pleochroitic, and optically identified as diopsidic clinopyroxenes. Larger crystals in the groundmass display compositional zoning in their central parts and often have a green-coloured growth rim of a more hedenbergitic composition. The clinopyroxenes are often surrounded by a thin biotite rim and display alteration to carbonate, chlorite, smectite and Fe-Ti-oxyhydrates, especially adjacent to small fractures.

Phlogopite is of idiomorphic to hypidiomorphic, tabular to platy shape, with a grain-size of 0.05 - 0.4 mm. The majority of the phlogopite shows typical central zoning with a bright yellowish-brown to bright red-brown pleochroism. Chemically the phlogopites are Ti-rich, with the Ti-content decreasing towards the rims (Waber, 1990). Tiny inclusions of primary opaque phases and carbonate are present. The groundmass phlogopites are well-preserved, except in the near-vicinity of fractures were they are decomposed to chlorite, smectites, vermiculite and Fe-Ti-oxyhydroxides.

Minor components of the groundmass include replaced leucite, carbonate and opaque phases together with the secondary carbonate, zeolites, serpentine and clay minerals. Tiny idiomorphic inclusions of carbonate in phlogopite, clinopyroxene and apatite are thought to be of magmatic origin. The same accounts for coarser-grained carbonates present in drop-shaped aggregates. However, the bulk carbonate is very fine-grained to cryptocrystalline and of secondary origin, representing a recrystallisation product of the very carbonate-rich glass in the groundmass. Apatite, rutile, chromian spinel, amphibole and talc occur as traces, together with secondary origin.

Phenocrysts and xenocrysts

Phlogopite, olivine and clinopyroxene are the coarse components of the "phlogopitebearing" ultramafic lamprophyre. Phlogopite plates vary in grain-size between 1 and 3 mm; in several cases they form booklets with dimensions up to 20-40 mm. Well-preserved phlogopites of this type have been used for radiometric dating (Shea, this report series; Rep. 4). They often show a more complex and inhomogeneous zoning pattern than in the groundmass, usually with an intensely reddish-brown coloured core surrounded by a broad, weakly coloured zone and rimmed by a small, red-brown zone similar to that

observed in the groundmass phlogopite. Clinopyroxene, chromian spinel, opaque phases (magnetite, ilmenite) and idiomorphic carbonate occur as magmatic inclusions. Marginal chloritisation is more strongly developed compared to the groundmass phlogopite and much more pronounced in the near-vicinity of fractures. Chemically the phlogopites are low in Al but high in Ti. The composition of core and rim is of a pholopite-annite solid solution without any significant amount of sidarophyllite and annite (Waber, 1990), and comparable with phlogopites from lamproites and kimberlites (Boettcher and O'Neil, 1980; Bachinski and Simpson, 1984).

Olivine occurs as single crystals between 1–10 mm in diameter, and in pure olivine aggregates up to 30 mm. It is xenomorphic to idiomorphic in shape and always partly to totally replaced by serpentine and skeletal iron-oxides with subordinated talc and carbonate. A thin reaction rim (<0.2 mm) is normally developed around the olivine, consisting mainly of phlogopite, opaque phases and cryptocrystalline silicate phases. Phlogopite, chromian spinel and, in a few cases, apatite, occur as magmatic inclusions.

Hypidiomorphic clinopyroxene varies in grain-size between 1-2 mm and displays three different types according to their optical behaviour. There is a colourless, nonpleochroitic diopsidic type, a greenish pleochroitic hedenbergitic type and a slightly brownish type with brownish-violet pleochroism and anomalous interference colours otherwise typical for Ti-augite. It occurs as single crystals and is often rimmed by the two other clinopyroxenes; all the clinopyroxenes exhibit zoning. In the pyroxene quadrilateral the pyroxenes plot close to the diopside-hedenbergite line, with the greenish-coloured cores being richest in the hedenbergite component (30-40%). The colourless clinopyroxenes are of a more diopsidic composition with a hedenbergite component of 10-20%. Brownish-coloured clinopyroxenes plot outside the quadrilateral, being too rich in Ca and indicating the presence of pyroxenoid (wollastonite) exsolution (Waber, 1990). Such clinopyroxene compositions are typical for mantle-derived ultramafic lamprophyres and lamproites (Bergman, 1987; Rock, 1987). Marginal decomposition to phlogopite and, in certain cases, to chlorite is more pronounced than in the groundmass. Apatite, phlogopite and opaque phases occur as magmatic inclusions.

Cognate xenoliths

Cognate xenoliths, comprising a wide compositional range of mafic and ultramafic rocks, are by far the most common inclusions in the "phlogopite-bearing" ultramafic

lamprophyre. Most of the mafic inclusions are mineralogically quite similar to the surrounding rock, primarily representing different structural and textural varieties. They are generally more coarse-grained than the groundmass variety and show internally developed flow orientation. Ocellar and amygdaloidal structures filled with carbonate and/or devitrified glass, zeolites, clay minerals and opaque phases are often present in these inclusions. Major mafic minerals of the different inclusions are homogeneous phlogopite, clinopyroxene, opaque ore minerals and olivine. In addition, a type enriched in apatite, carbonate and opaque ore minerals occurs, similar to the "carbonate-apatite" ultramafic lamprophyre described below. In a few cases, not further identified, corroded amphibole is present. The ultramafic inclusions consist of phlogopitic biotite-pyroxenites, phlogopities and polycrystalline olivine aggregates with inclusions of chromian spinel.

Country rock xenoliths

Country rock xenoliths are much less frequent than the cognate ones, but they are of special interest due to their potential for explaining:

- a) the relative time relationships between the different hydrothermal events and
- b) the intrusion of the ultramafic dykes and the related U-mineralisation of the nepheline syenites and phonolites.

All the country rock xenoliths consist of hololeucocratic fine- to medium-grained, subvolcanic to hypabyssal phonolites and nepheline syenites. They range from a few millimetres to centimetres in size and are rounded to subrounded in shape. A thin reaction rim (<0.2 mm) consisting of clinopyroxene, biotite, opaque ore minerals and clays is usually present. The mineralogical composition of the xenoliths is identical to that described for the phonolites and nepheline syenites presented above. It includes advanced argillic alteration with pseudomorphically replaced nepheline, exchanged alkali feldspar, and pseudomorphosed aegirine-augite, which underwent partial biotitisation due to reaction with the enclosing lamprophyre. The xenoliths display an impregnation with pyrite and bear interstitial zircon mineralisation. All these features are unique for the country rock xenoliths and lead to the conclusion that they underwent hydrothermal alteration and mineralisation prior to the intrusion of the ultramafic dykes.

7.1.2. "Carbonate-apatite" ultramafic lamprophyre

The melanocratic "carbonate-apatite" ultramafic lamprophyres are characterised by their high content of cognate xenoliths (about 40-50 vol.%), carbonate, apatite and opaque phases. All the observed textural features indicate an explosive emplacement for these dykes.

Ocellar and amygdaloidal structures are often observed in the groundmass as well as in cognate xenoliths filled with coarse euhedral carbonate. Only in a few cases is the infilling polymineralic, consisting of carbonates, zeolites, clay minerals and opaque phases.

Groundmass

The very fine-grained, partly vitreous groundmass displays a weak flow orientation, especially around xenoliths. Major components are carbonate, recrystallised vitreous parts, phlogopite, opaque phases and apatite (Table XVII).

Carbonate forms fine-grained euhedral crystals in the groundmass in addition to cryptocrystalline aggregates, and its optical character points to an Fe-rich (sideritic) composition. Minute euhedral carbonate occurs as inclusions in phlogopite, clinopyroxene, apatite and opaque phases. Vitreous parts of the groundmass are recrystallised and of similar occurrence to the "phlogopite-bearing" ultramafic lamprophyre.

Phlogopite forms idiomorphic to hypidiomorphic tabular to platy crystals with a grain-size of 0.05–0.2 mm. In addition, biotite occurs with a green-brown pleochroism of common biotite composition.

Opaque phases occur as very fine-grained cubes (0.01–0.1 mm) disseminated throughout the groundmass, although they tend to be somewhat concentrated around xenoliths. Opaque phases are always present in replaced mafic minerals.

Apatite is developed as euhedral needles (0.05-0.5 mm), often intimately intergrown with carbonate and displaying a spinifex-like texture. Apatites in the groundmass are free of inclusions except for tiny carbonate and preserved glass grains.

Minor and trace components of the groundmass include clinopyroxenes (diopsidic-hedenbergitic pyroxene), pseudomorphically replaced leucite, Ti-phases (rutile and cryptocrystalline aggregates) and amphibole, together with secondary zeolites, clay minerals, serpentine, talc and carbonate. Amphibole displays strongly

corroded crystals 0.03–0.5 mm in size, and mainly decomposes to biotite, chlorite and carbonate. Optical identification of the amphibole yields a barkevikitic composition.

Phenocrysts and xenocrysts

Phlogopite, apatite and subordinate clinopyroxene and olivine are the coarse components of the "carbonate-apatite" ultramafic lamprophyre. Phlogopite forms hypidiomorphic plates of 1–3 mm in size, rarely reaching 5 mm in diameter, usually with a small rim of green-brown pleochroitic biotite. Inclusions of euhedral apatite and carbonate are common, the latter clearly discernible from carbonate penetrating into the phlogopite along the 001-planes. In several phlogopites, tiny, almost isotropic inclusions with a yellowish red-dark brown pleochroism are present. These may either correspond to perovskite or belong to the pyrochlore group. In some zones of the rock a weak chloritisation of the phlogopite is developed.

Apatite occurs as euhedral needles of considerable length (up to 3 mm), and inclusions of tiny euhedral carbonate crystals are frequently observed. In some apatites there occur inclusions of biotite, opaque and semi-opaque phases (perovskite?, pyrochlore?) which could not be further identified microscopically.

Clinopyroxene and olivine present the same features as described for the "phlogopite-bearing" ultramafic lamprophyre.

Cognate xenoliths

The same cognate xenoliths as observed in the "phlogopite-bearing" ultramafic lamprophyre occur in the "carbonate-apatite" ultramafic lamprophyre. However, in the latter the xenoliths have a much more developed reaction rim up to 1 mm. The rims consist mainly of carbonate, opaque phases, biotite and zeolites. Additionally, ocelli filled with coarse carbonate are much more abundant than in the "phlogopite-bearing" ultramafic lamprophyre. The only distinct xenolith type observed consists of coarse carbonate with apatite arranged in a spinifex-like texture. Xenoliths of this type do not display a reaction rim with the matrix. This document is not available in an electronic format. A copy of this document is available at the Carlsbad, New Mexico Public Library or at one of the other nine EPA Docket libraries maintained for such purposes.

Country rock xenoliths

Country rock xenoliths are subordinate when compared to the cognate xenoliths. They are hydrothermally altered with a mineralised nepheline syenite and phonolite composition. As with the "phlogopite-bearing" ultramatic lamprophyre, the country rock xenoliths underwent hydrothermal alteration and mineralisation prior to their incorporation into the "carbonate-apatite" ultramafic lamprophyre.

7.2. Geochemistry

The ultramafic dykes encountered in the Osamu Utsumi mine have a unique chemical composition. Chemically, they are distinct from any other mineralogically similar rock of the lamprophyric, lamproitic and kimberlitic suites (Wimmenauer, 1973; Rock, 1977, 1987; Bergman, 1987; Foley *et al.*, 1987). However, it has to be borne in mind that mineralogical investigations indicate a slight postmagmatic alteration for these dyke rocks, although this is distinctly different to the hydrothermal alteration observed in the mine host rocks (Section 5). In addition, the dykes have incorporated small amounts of mineralised host rock xenoliths. These two observation may explain at least part of the aberrant chemical composition when compared to other lamprophyric rocks suites.

7.2.1. Major elements

Both mineralogically distinct ultramafic lamprophyre suites are characterised by their very low SiO_2 values and high K_2O values (Table XVIII). Total iron, and particularly MnO, are relatively high whereas the other major elements occur in amounts comparable to worldwide average values for lamprophyres, lamproites and kimberlites (Bergman, 1987). The Mg-number ranges between 86–90 for the "phlogopite-bearing" ultramafic lamprophyre and 39–63 for the "carbonate-apatite" ultramafic lamprophyre, with the fresh sample having a value of 63. Rock (1987) subdivides the lamprophyre suite into four branches: calc-alkaline, alkaline and ultramafic lamprophyres and the lamproites. According to this classification the major element composition of the Osamu Utsumi mine dykes, with the exception of MnO, agrees best with the ultramafic lamprophyres.

 K_2O is greater than 3 wt.% in all dyke samples analysed, except for the two slightly altered "carbonate-apatite" ultramafic lamprophyre samples ($K_2O = 2.50$ and 2.58 wt.%). The K_2O/Na_2O ratio (wt.%) varies between 7–12 for the "phlogopite-bearing"

<u> </u>	
N	
4	

TABLE XVIII Geochemical composition of the ultramafic lamprophyres from the Osamu Utsumi uranium mine.

		PL-3	PL-7	PL-8	PL-9	F4-331-AA	F4-331-AB	F4-331-AC
iO2	wt.%	37.90	36.80	37.35	37.57	34.05	30.00	25.41
ΠO ₂		2.25	2.18	2.23	2.22	1.86	1.83	1.83
Ai2Ô3		10.91	10.58	10.48	10.96	11.80	10.12	9.50
Feint		16.22	17.67	16.79	17.09	19.81	22.52	25.88
Fe _{tot} MDO		1.89	2.40	2.13	2.21	4.72	6.51	8.41
MgO		9.73	8.73	9.40	8.87	4.47	4.19	3.09
MgO CaO		8.17	7.12	8.46	7.57	7.48	6.89	4.99
NavO		0.32	0.51	0.31	0.53	0.01	0.01	0.01
ĠŐ		3.89	3.64	3,30	3.81	3.06	2.50	2.58
P-O.		1.01	0.88	0.96	0.85	1.25	1.23	1.23
Na2O K2O P2O5 LOI		7.74	9.10	8.35	8.58	11.54	13.97	17.01
cÕ ₂		n.a.	n.a.	n.a.	n.a.	n.a.	0.a.	n.a.
Total	w t.%	100.03	99.61	9 9.76	100.26	100.05	99.77	99.94
Ba	ррт	2671	2750	2952	2864	1597	1749	1837
Rb	FF	2366	2496	1868	2910	100	85	84
Sr		1238	1184	1323	1289	606	597	531
Pb		18	20	16	24	16	11	24
Th		21	22	29	26	34	35	32
Ũ		b.d.	b.d.	b.d.	b.d.	5	b.d.	32 6
ŇЪ		117	123	119	135	293	293	297
La		237	284	228	304	198	241	275
Ce		326	384	296	417	341	403	453
Nđ		147	163	130	172	175	185	224
Y		42	45	48	52	46	43	48
Y Zr V		384	297	336	303	831	719	740
v		266	261	266	269	223	241	256
Cr		793	786	820	784	232	227	249
Cr Ni		399	431	401	419	58	55	60 58
Co		59	58	58	56	58 52	55 51	58
Ču		26	23	22	25	b.d.	b.d.	b.đ.
Zn		1408	1688	1738	1512	339	379	521
Ga		19	21	19	22 9	23	17	21
Ħf		9	8	9		23 12	10	13
s		1999	1381	1188	1493	1410	1287	1559

n.a. = not analysedb.d. = below detection limit

Samples PL-3, PL-7, PL-8, PL-9 (ore body E): "phlogopite-bearing" ultramafic lamprophyres Samples F4-331-AA to AC: "carbonate-apatite" ultramafic lamprophyres

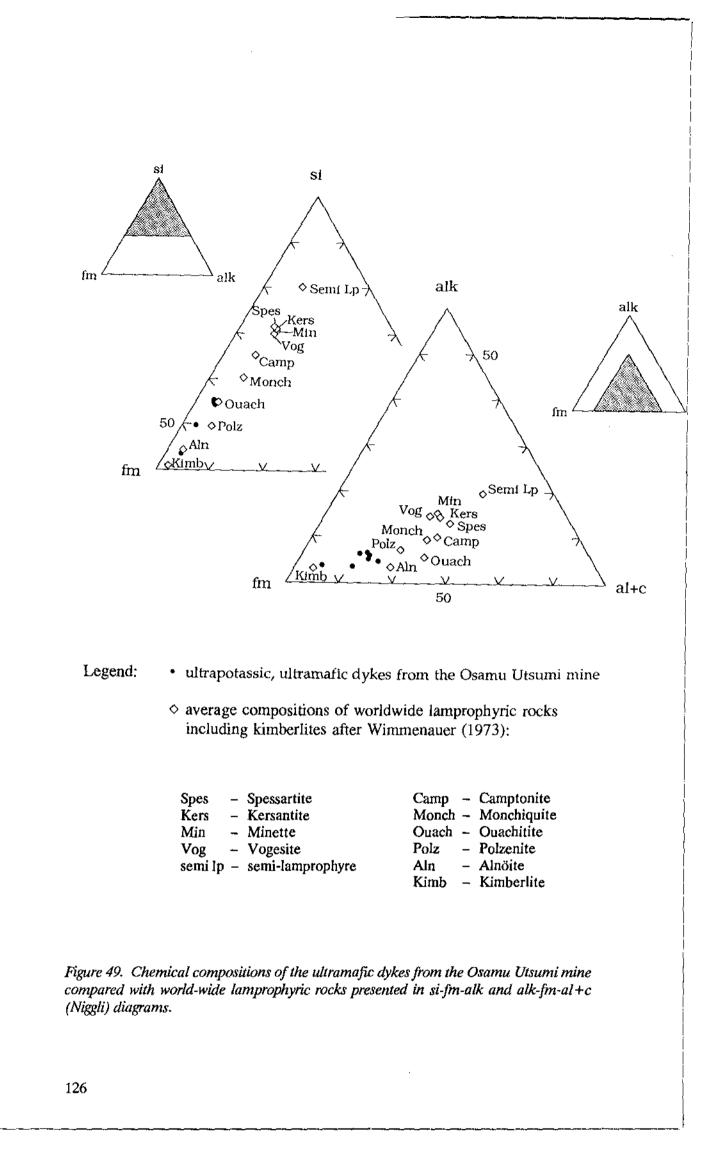
ultramafic lamprophyre and as high as 250–306 for the "carbonate- apatite" ultramafic lamprophyre, with the fresh sample corresponding to 306. Such extremely high K_2O/Na_2O ratios have not been observed either in worldwide lamprophyres or in lamproites or kimberlites (Bergman, 1987; Rock, 1987; Dawson, 1987). According to Foley *et al.* (1987), both the "phlogopite-bearing" ultramafic lamprophyre and the "carbonate-apatite" ultramafic lamprophyre should be called ultrapotassic.

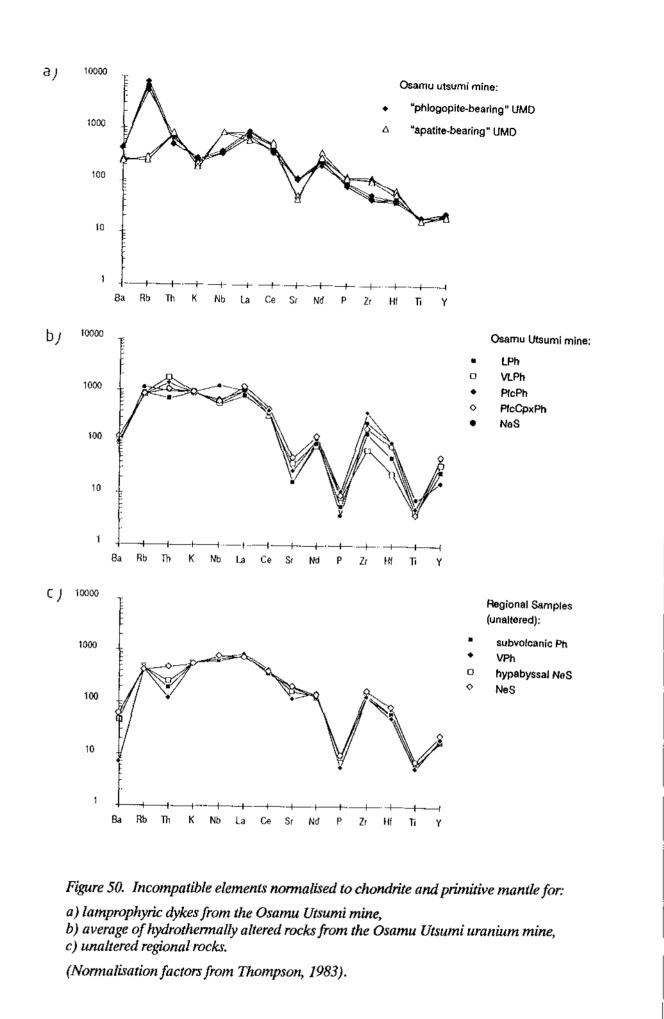
In Figure 49 the Niggli-values for the dykes are illustrated as triangular plots with axes fm-si-alk and fm-alk-(al+c). Compared to the average values given by Wimmenauer (1973), the dykes of the Osamu Utsumi mine plot in the fm-si-alk diagram around the ouachitite average value, with the two "carbonate-apatite" ultramafic lamprophyre samples most affected by hydrothermal alteration shifting towards the averages for polzenites and alnöites. In the fm-alk-(al+c) diagram the dyke analyses all plot towards higher fm-values compared to ouachitites and alnöites. The "carbonate-apatite" ultramafic lamprophyre sample most affected by hydrothermal alteration plots very close to average kimberlite values.

7.2.2. Trace elements

Figure 50 shows a spidergram of the incompatible elements normalised to chondritic abundances, except for K, Rb and P which are normalised to primitive terrestrial mantle values (Thompson *et al.*, 1983). The general pattern of the dykes differs markedly from that of the regional rock and of the hydrothermally altered rocks, indicating a contrasting genetic evolution. The most striking differences between the two dyke groups are the enormous enrichment of Rb and the greater amounts of Ba, K, Sr and Ti present in the "phlogopite-bearing" ultramafic lamprophyre compared to the "carbonate-apatite" ultramafic lamprophyre. In contrast, the "carbonate-apatite" ultramafic lamprophyre is richer in Th, Nb, P, Zr and Hf. In comparison with worldwide potassic to ultrapotassic rocks, the pattern displayed by the "phlogopite-bearing" ultramafic lamprophyre shows the best agreement with ultrapotassic lavas from the western branch of the East African Rift (Davies and Lloyd, 1988), although with a much greater abundance for all the incompatible elements. The "carbonate-apatite" ultramafic lamprophyre displays a pattern very similar to group II kimberlites (Smith *et al.*, 1985).

The K/Rb ratio is high in the "carbonate-apatite" ultramafic lamprophyre but unusually low in the "phlogopite-bearing" variety. Similarly, the K/Ba and Ca/Sr ratios are higher in the "carbonate-apatite" ultramafic lamprophyre, whereas the Ti/Nb and





Rb/Sr ratios are considerably lower than in the "phlogopite-bearing" ultramafic lamprophyre. Zr/Nb is similar in both types. With respect to the compatible elements, it is interesting to note that the "phlogopite-bearing" type shows more kimberlite affinity than the "carbonate-apatite" variety, and has considerably greater contents of Ni, Cr, Cu and Zn. Ni and the LREEs occur in similar amounts in both types.

8. Uranium mineralisation

The presence of the uranium mineralisation played a key factor in the choice of the Osamu Utsumi mine for an analogue study. An understanding of the mineralogy, geochemistry and genesis of the mineralisation is an obvious prerequisite for this work. In the preceding chapters it could be shown that uranium enrichment initially took place during a strong hydrothermal event, and later during supergene weathering.

8.1. Mineralogy and mineral chemistry

8.1.1. Hydrothermal hypogene mineralisation

Two types of hydrothermal U-enrichments can be observed:

a) a disseminated enrichment, and

b) an enrichment contained in the matrix of the breccias and within veins.

In the disseminated enrichment, uranium shows a similar radiographic distribution pattern (see Chapter 9, "Redox fronts") to the finely dispersed pyrites (grain-size range 50 - 100 micron). In the pyrite aggregates the uranium content is also elevated. Within the disseminated enrichment, small veinlets filled with pyrite and clay minerals frequently occur; autoradiography shows that this pyrite is also U-bearing. Some of the small inclusions in pyrite that can be observed under reflected light indicate high U-contents with the microprobe, although their size (< 1 micron) prevented quantitative analysis. Under the scanning microscope (Fig. 51; SEM 2816/8) these inclusions proved to be pure uranium oxides, and XRD studies yielded a compositional range from UO₂₂₅ to U₃O₇. In general, the reflections of the pitchblendes with compositions near UO₂₂₅ have somewhat sharper lines, indicating higher crystallinity. In the course of the same investigation small grains of monazite/cheralite were observed growing on the pyrites

(Fig. 52; SEM 2814/4). This provides a strong indication as to which phases the REEs are concentrated in following the hydrothermal processes, and subsequent to their release from the primary magmatic mafic minerals.

In the breccia matrix and vein-type enrichments uranium is partly intergrown with pyrite, but is also present in other phases. During the initial phases of this study it was thought that most of the hydrothermal uranium was present in zirconium minerals. Microprobe investigations, however, did not confirm this assumption, because uranium concentrations were too low, always below the detection limit of 200 to 300 ppm. On the other hand, uranium was found to be associated with brannerite (UTiO₆) and other TiO₂-bearing phases, of which anatase is the most common. The silvery, high-reflectance pyrites, that can sometimes be mistaken for galena, are characterised by high contents of TiO₂ (mainly anatase) inclusions.

The abundances of the different hydrothermal minerals in the breccia matrices and veins vary considerably and can be compared to those in the fissures described in Chapter 6 (see Appendix 5). By analogy with these, it can be assumed that the mineralisation took place in several phases, some characterised by a preponderance of certain phases (Zr-minerals, etc.), or a certain type of phase (violet fluorite \rightarrow colourless fluorite \rightarrow green fluorite). At certain stages appreciable amounts of pitchblende must have been precipitated, yielding U-contents in the order of 5000 ppm (see Appendix 4).

8.1.2. Supergene mineralisation

The pitchblende nodules that occur in the Osamu Utsumi mine are the most spectacular products of the supergene mineralisation (Plate 4). In the homogeneous, porous phonolite (E-body; Fig. 4), they are developed along the whole redox front, in contrast to the breccia bodies (B-body; Fig. 4) where large nodules (>5 cm in diameter) are found mainly along the deeply penetrating tips of the oxidation fronts associated with SW-trending conducting faults (Fig. 2). Mineralogically, the uranium is mostly present as botryoidal aggregates of pitchblende, illustrated by very broad lines on X-ray films. These pitchblendes are generally less well crystallised than those formed during the hydrothermal event. In the nodules, pitchblende is finely intergrown with illite, K-feldspar, pyrite and others. For this reason, microprobe analyses of pitchblende (Appendix 3) always contain traces of SiO₂, K₂O and Al₂O₃. Scanning electron microscope investigations (Fig. 53; SEM 2815/10) show the initial growth of the botryoidal pitchblende in pores between the clay aggregates. In detail (Fig. 54,



Figure 51. Back-scattered scanning electron micrograph of pyrite with pitchblende inclusions (SEM 2816/8); on the left side pitchblende is visible as bright inclusions. (Reduced leucocratic phonolite at 114 m from borehole F1).




Figure 52. Scanning electron micrograph (SEM 2814/4) of idiomorphic monazites on pyrite. (Reduced leucocratic phonolite at 111 m from borehole F1).

SEM 2816/4), cauliflower textures and zoning, indicative of successive growth stages, can be observed.

As discussed by Schorscher and Fallick (Appendix 1), two generations of pyrites can also be recognised. Pyrites with values for δ^{34} S around 0 are attributed to the hydrothermal event, whereas very low δ^{34} S values (-12 to -14°/_∞) are attributed to supergene weathering combined with bacterial activity.

8.2. Geochemistry

In the preceding chapters, the geochemistry of the phonolites, nepheline syenites and breccias showed that, during hydrothermal alteration, a general uranium enrichment in the affected rocks took place, accompanied by enrichment in potassium, sulphur and, mainly in the breccias, zirconium and hafnium (Figs. 33 to 36). During supergene enrichment all the elements apart from sulphur were relatively immobile and mainly only the uranium was mobilised.

9. Redox fronts

The redox fronts exposed at the Osamu Utsumi mine have, from the beginning, been a source of interest. The fronts exhibit a very irregular surface (Fig. 55) due to variations in the rock physical properties and to downward extensions around water-conducting fractures. As most of these fractures are oblique, borehole F1 intersected such fingers of oxidised rock at 33.40 m and between 42.0 and 66.2 m. It is of importance to note that at 42.0 m the reduced rock is above and the oxidised rock below. This is essential for the interpretation of the geochemical and decay series results (see MacKenzie *et al.*, this report series; Rep. 6). Normally with oxidised rock overlying reduced rock, advective transport with downward-percolating groundwaters can be assumed. In the case of the reverse situation, however, only a diffusion mechanism could have taken place.

The three redox fronts (Plates 3-5) in drillcore F1 occur in subvolcanic phonolites. The front at 33.40 m intersects the core at a small angle; within the first 3 cm on the oxidised side some patches of reduced rock are left. In the oxidised part the "inverse" front at 42.0 m shows (on a millimetre scale) a type of oscillatory zoning of iron hydroxides. It also contains a 5 mm thick white zone (consisting of 80% kaolinite) separating the front from the reduced rock. Two to three centimetres into the reduced




Figure 53. Back-scattered scanning electron micrograph (SEM 2815/10) of botroidal supergene pitchblende along a fissure in leucocratic phonolite (RFIII redox front).


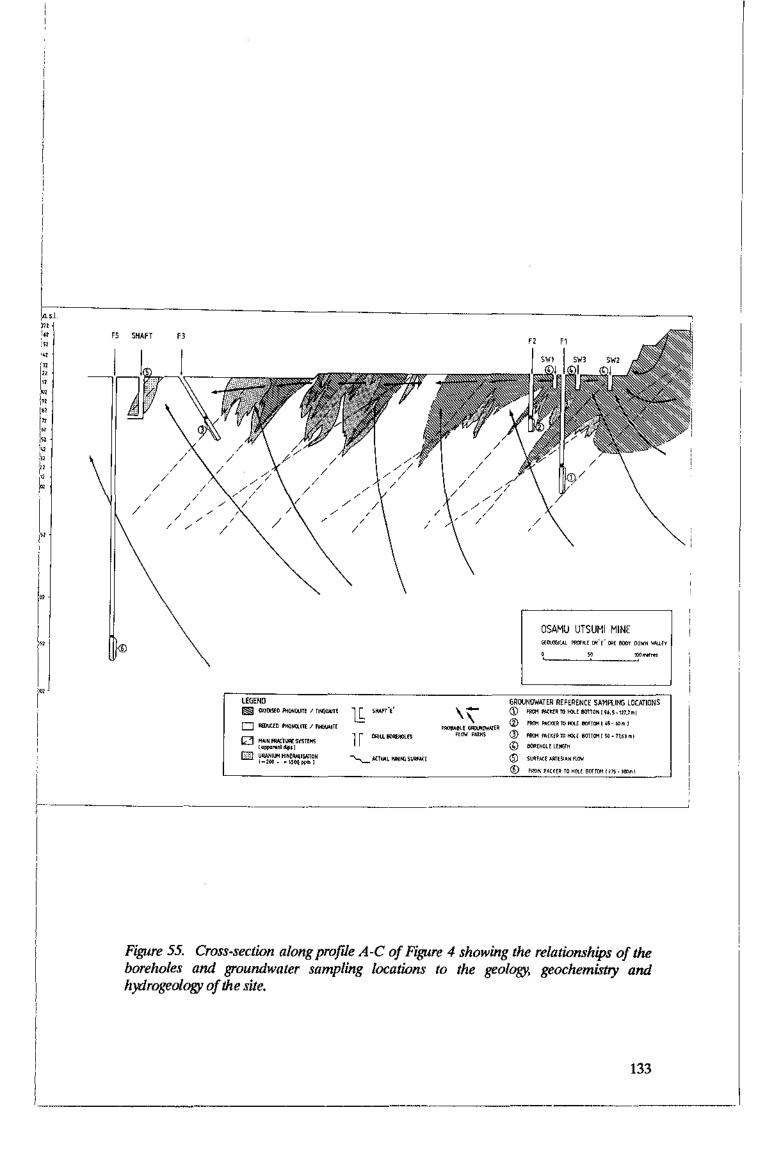


Figure 54. Back-scattered scanning electron micrograph (SEM 2816/4) of botroidal supergene pitchblende along a fissure in leucocratic phonolite (RFIII redox front; detail of Fig. 53).



part a nodular pitchblende mineralisation occurs. The 66.20 m redox front has an irregular surface but a very sharp transition from oxidised to reduced rock occurs, transecting single mineral grains.

The RFI front (Plate 6) occurs in a dense mineralised phonolite. On the oxidised side it displays oscillatory zoning of iron hydroxides with white spots (1-2 cm) representing former pitchblende nodules. Pitchblende nodules occur either a few centimetres from the front or up to 10 cm within the reduced phonolite. The nodules are concentrated in transecting faults, which determines their often irregular shape.

The RFII front (Plate 7) occurs in a volcanic breccia body and transects the breccia components and matrix. Zoning of iron hydroxides is only observed in the oxidised part of the matrix.

The RFIII front (Plate 8) is situated in a dense phonolite associated with a fracture mineralisation. Iron hydroxides are concentrated as a band within the first few centimetres of the oxidised zone.

The RFIV front (Plate 9) occurs in a porous, slightly mineralised phonolite. It is characterised by a homogeneous dark-brown 20 cm wide zone rich in iron and manganese oxides.

Redox fronts RFI to IV were sampled on a decimetre scale, whereas the fronts from drillcore F1 were sampled with centimetre spacings, as illustrated in MacKenzie *et al.* (op. cit.; Figs. 7 and 58).

9.1. Mineralogy

Basically, the mineralogy at the redox fronts is identical to the mineralogies of the hydrothermally altered ("reduced") and the oxidised phonolites, nepheline synites and breccias described in the preceding chapters. Some specific mineralogical features can, however, be observed at the redox fronts:

- Primary pyrite disappears at the front within a fraction of a millimetre. Some dissolving pyrites occur as mantle relicts persisting up to a maximum of 3 cm in the oxidised rock.
- Fluorite disappears on the oxidised side within the first few millimetres.
- Sphalerite and other sulphides occur only on the reduced side.
- Carbonates abruptly disappear on the oxidised side.

- K-feldspar already starts to diminish 1/2 to 3 cm into the reduced zone (Table XIX).
 Using XRD this decrease is difficult to detect, but under the SEM etching phenomena (Fig. 56 SEM; 2815/7) can be observed on the surface of the K-feldspar.
- Secondary pitchblende nodules may be formed 1 to 3 cm into the reduced zone. The location of their occurrence is directly related to the commencement of K-feldspar dissolution.
- Secondary pyrite is formed at roughly the same locations as the pitchblende nodules.
- Macroscopically, iron hydroxides and hydrous ferric oxides delineate the oxidised part of the redox front. In the RFIV front in particular, the aging sequence can be observed; amorphous hydrous ferric oxides → poorly crystalline hydrous ferric oxides → goethite → hematite.
- The amount of illite slowly begins to decrease in the oxidised zone.
- There is a general slight decrease of kaolinite when compared to illite in the oxidised zone adjacent to the front. In some cases, however, kaolinite is concentrated at the front, where it can constitute up to 80% of the minerals.
- Crandallite group minerals can be observed as the main REE-bearers in the oxidised part.
- Jarosite and alunite type minerals are formed in the vicinity of the front.
- Sporadically, CdS (greenockite) is formed in the pitchblende nodules (see Appendix
 6).

It is important to note that the macroscopically visible front, determined by the iron hydroxides, does not exactly coincide with other mineral fronts. This can be explained by the results of the geochemical modelling (P.C. Lichtner in McKinley (Ed.), this report series; Rep. 12).




Figure 56. Scanning electron micrograph of K-feldspar showing etch phenomena. (Leucocratic phonolite, 2 mm on the reduced side of the redox front RFIII; SEM 2815/7).

TABLE XIX

Distribution of the modal abundance of K-feldspar across the redox fronts RFI, RFIII and RFIV determined by X-ray diffractometry (XRD).

Redox from	Redox front RFI			Redox front RI	Redox front RFIII					
	Rock type	Distance from the front (cm)	Alkali feldspar content (wt.%)	<u> </u>	Rock type	Distance from the front (cm)	Alkali feldspar content (wt.%)			
RFI-1A	ox. LPh	-20	52	RFIII-A	ox. LPh	-50	40			
RFI-1B	ox. LPh	-10	48	RFIII-B	ox. LPh	-25	35			
RFI-1C	ox. LPh	-5	46	RFIII-C ox.	ox. LPh	-5	52			
RFI-3	red. LPh	5	52	RFIII-C red.	red. LPh	5	44			
RFI-4B	red. LPh	20	52	RFIII-D	red. LPh	25	39			
RFI-5A	red, LPh	75	54	RFIII-E	red. LPh	50	48			
RFI-6B	red, LPh	195	56	RFIII-F	red. LPh	100	57			
				RFIII-G	red. LPh	150	48			

Redox front RFIV

	Rock type	Distance from the front (cm)	Alkali feldspar content (wt.%)
RFIV-A	ox. CpxPh	-200	61
RFIV-B	ox. CpxPh	-150	66
RFIV-C	ox. CpxPh	-100	74
RFIV-D	ox. CpxPh	-50	64
RFIV-E	ox. CpxPh	-20	68
RFIV-F ox.	ox. CpxPh	-5	70
RFIV-F red.	ređ. ĈpxPh	5	77
RFIV-G	red. CpxPh	20	78
RFIV-H	red, CpxPh	50	80
RFIV-I	red. CpxPh	100	79
RFIV-K	red. CpxPh	150	71
RFIV-L	red. CpxPh	200	70

9.2. Autoradiography

For some of the fronts α -track autoradiography was carried out to illustrate the distribution of uranium and thorium.

- RFII: In the reduced part, the strongest uranium accumulations are found around breccia components and fissures transecting these components; in the matrix the mineralisation is dispersed. In the oxidised part, the uranium enrichment around the breccia components is diminished compared to the reduced side. Secondary enrichments tend to occur in association with clay and iron hydroxide aggregates, and in pores. At the front itself, there is only an enrichment in the porous nepheline syenite components, whereas the dense clay matrix is not enriched.
- RFIII: In the reduced part, the nodular secondary enrichment is concentrated in open pores and fissures overprinting the finely dispersed distribution of the hydrothermal enrichment. Moreover, enrichments can be observed at the intersections of cracks with xenoliths. On the oxidised side, a finely dispersed secondary accumulation of α -emitters occurs as impregnations associated with hydrous ferric oxides.
- RFIV: On the reduced side, uranium is concentrated in pores and along grain boundaries. In the oxidised part, which is adjacent to the front and strongly impregnated with hydrous ferric oxides, enrichments occur only in the rare pore spaces coated with hydrous ferric oxides (Fig. 57).

9.3. Porosity

The porosities of samples across the four redox fronts RFI to IV were determined on the basis of rock and grain densities and are presented in Table XX and Figure 58.

The oxidised parts have a much higher porosity than the reduced parts; only in front RFIV is the difference less pronounced as the porosity of the reduced rock was already initially high. The porosities vary around 18% in the oxidised samples and around 10% in the reduced varieties. This large difference implies an important dissolution and loss of bulk material at the site of the redox fronts. A more evident increase in porosity is also predicted from the redox front modelling carried out by P.C. Lichtner in McKinley (Ed.) (this report series; Rep. 12).

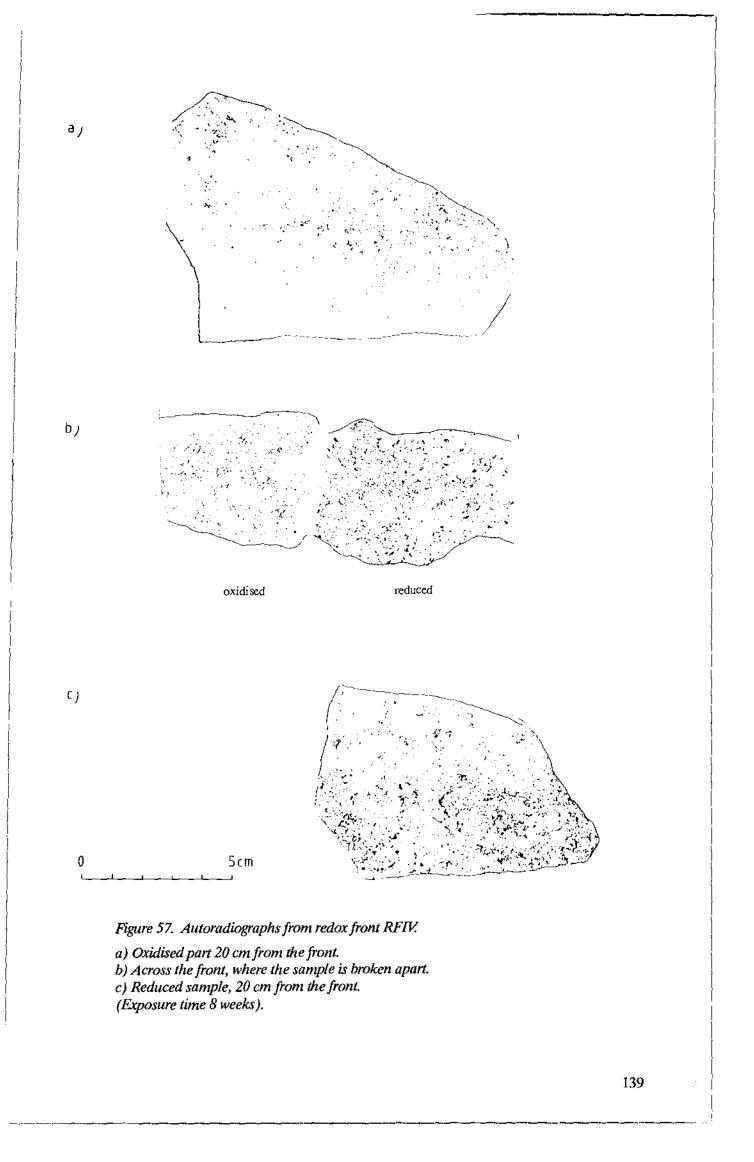


TABLE XX

Rock physical properties across redox fronts RFI to RFIV.

Redox front I	RFI				Redox front RI	FII				
	Rock type	Distance from the front (cm)	Bulk density (g/cc)	Total porosity (%)		Rock type	Distance from the front (cm)	Bulk density (g/cc)	Total porosity (%)	
RFI-1A RFI-IB RFI-IC RFI-3 RFI-4B RFI-5A RFI-5A RFI-6B	ox. LPh ox. LPh ox. LPh red. LPh red. LPh red. LPh red. LPh	-20 -10 -5 5 20 75 195	2.17 2.2 2.18 2.17 2.2 2.35 2.33	17.1 15.9 17.8 17.8 15.5 9.4 10.6	RFII-A RFII-B RFII-C RFII-D RFII-E RFII-F ox. RFII-F red. RFII-G RFII-H RFII-H RFII-I RFII-L	ox. VBr ox. VBr ox. VBr ox. VBr ox. VBr red. VBr red. VBr red. VBr red. VBr red. VBr red. VBr red. VBr	-200 -150 -100 -50 -20 -5 5 20 50 100 150 200	2.29 2.19 2.2 2.23 2.13 2.34 2.17 2.25 2.32 2.29 2.36 2.35	12.8 17.1 16.3 15.4 18.9 11.2 18 15 12.3 13.3 10.4 10.4	
edox front RFIII		Redox front RFIV								
	Rock type	Distance from the front (cm)	Bulk density (g/cc)	Total porosity (%)		Rock type	Distance from the front (cm)	Bulk density (g/cc)	Total porosity (%)	
RFIII-A RFIII-B RFIII-C ox. RFIII-C red. RFIII-D RFIII-E RFIII-F RFIII-F RFIII-G	ox. LPh ox. LPh ox. LPh red. LPh red. LPh red. LPh red. LPh red. LPh	-50 -25 -5 5 25 50 100 150	2.38 2.23 2.31 2.38 2.34 2.41 2.42 2.39	132 13.3 10.5 8.2 9.4 7.7 6.8 7.7	RFIV-A RFIV-B RFIV-C RFIV-D RFIV-E RFIV-F red. RFIV-F red. RFIV-G RFIV-H RFIV-H RFIV-I RFIV-L	ox. CpxPh ox. CpxPh ox. CpxPh ox. CpxPh ox. CpxPh ox. CpxPh red. CpxPh red. CpxPh red. CpxPh red. CpxPh red. CpxPh red. CpxPh red. CpxPh	-200 -150 -100 -50 -20 -5 5 20 50 100 150 200	2.08 2.06 2.08 2.14 2.11 2.65 2.18 2.22 2.16 2.19 2.24 2.22	20.5 22.5 19 17.4 18.7 3.6 16.4 14.2 16.6 15.1 13.7 14.1	

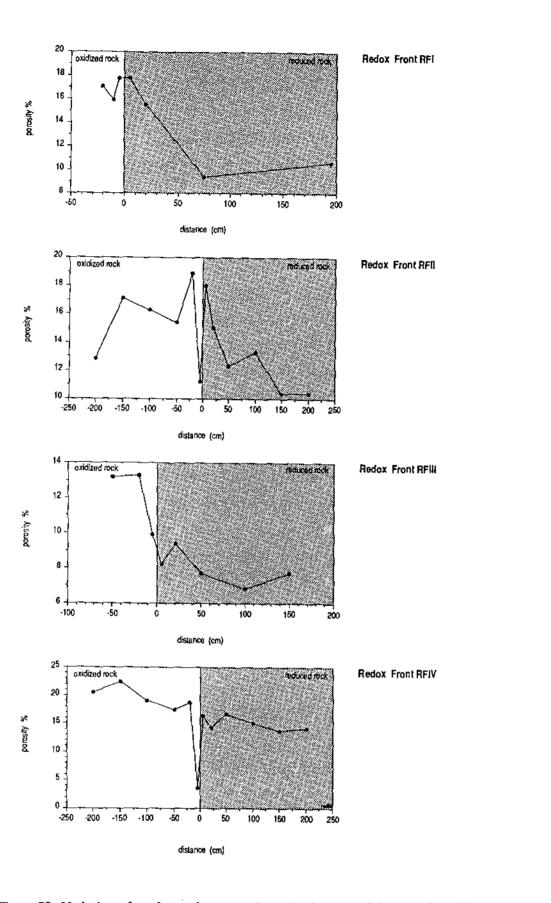


Figure 58. Variation of total porosity across the redox fronts. RFI from a mineralised dense phonolite; RFII from a breccia; RFIII from a dense leucocratic phonolite; RFIV from a porous cpx-bearing phonolite.

9.4. Geochemistry

Considerable analytical effort has been invested in the study of the redox fronts. Part of the analyses of drillcore F1 are presented in Appendix 4 and a detailed discussion of REEs and selected trace elements is given in the contribution by MacKenzie *et al.* (this report series; Rep. 6). The analyses of the four redox fronts RFI to IV are listed in Tables XXI – XXIV and are partly shown in Figures 59 – 62. The mineralogy and geochemistry of redox front RFI is detailed in Appendix 6.

The inhomogeneous distribution of the primary rock-forming minerals and their alteration products, together with the irregular hypogene and patch-like supergene mineralisations, complicate interpretation of the geochemical data. Comparison of oxidised and reduced rocks in Section 5.2. showed that the elements S, Zn, Fe, Ti, Mg and Ca are depleted, and Th, Pb, Ba and, in certain cases, also U are enriched in the oxidised bulk rocks. In the vicinity of the redox fronts, the relationships are less clear-cut and variable among the different fronts that have been studied.

Among the major elements, Fe_{tot} tends to be enriched in the immediate vicinity of the redox contact, as in the case of RFI, RFIII and RFIV; in RFIV, Fe-enrichment is accompanied by Mn. In RFs II, III and IV there is also a significant enrichment of P_2O_5 at the front, but it can also occur on the oxidised as well as the reduced side.

Uranium is normally enriched in the first 20 cm on the reduced side of the front, reflected by the occurrence and distribution of pitchblende (Fig. 53). The exceptional behaviour of U in RFII can be explained by the primary hydrothermal distribution in the breccia. Thorium is enriched in F1 on the reduced side of the fronts at 33.40 m, 42.0 m and 66.20 m, and also in the mineralised parts of RFI (compare Appendix 6). In the other fronts there is hardly any enrichment and, if there is, it can also occur on the oxidised side (Fig. 60).

Lead tends to be enriched on the reduced side if the mineralisation is strong; if not, some enrichment can also occur on the oxidised side (Fig. 61).

Molybdenum, which results in a bluish-green staining (ilsemannite) when mineralised rocks in the mine are exposed to the air, is depleted by a factor of two on the oxidised side of the front in RFI (Fig. 62). This behaviour contrasts with the results from drillcore F1 where the oxidised rocks and fronts are enriched in comparison to the reduced phonolites.

Cadmium data are only available for the RFI front where the oxidised rocks contain 3 to 4 ppm Cd and the reduced rocks 2 ppm Cd (Fig. 63). Only in the pitchblende nodule is an extremely high enrichment of 20 ppm Cd found.

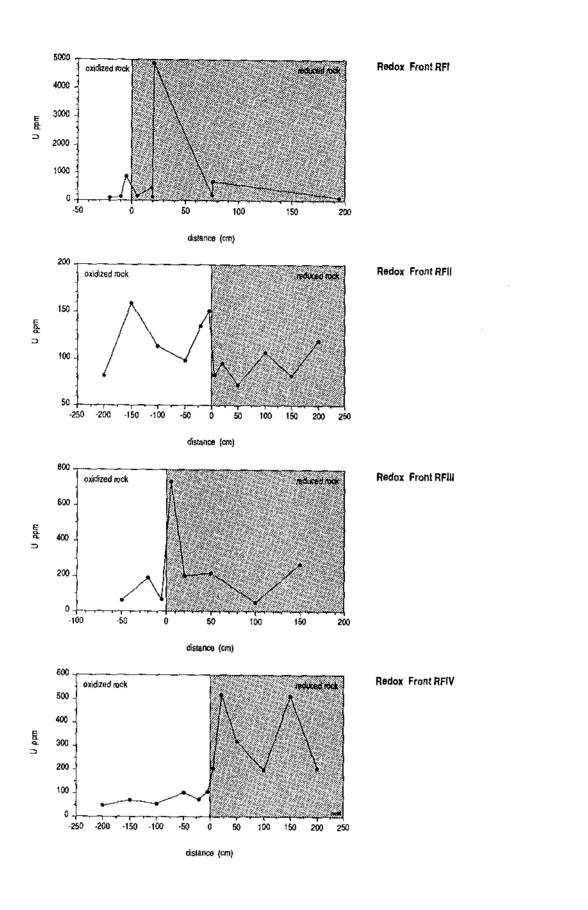


Figure 59. Distribution of uranium across the redox fronts (data by XRF). RFI in a mineralised dense phonolite; RFII in a breccia; RFIII in a dense leucocratic phonolite; RFIV in a porous cpx-bearing phonolite.

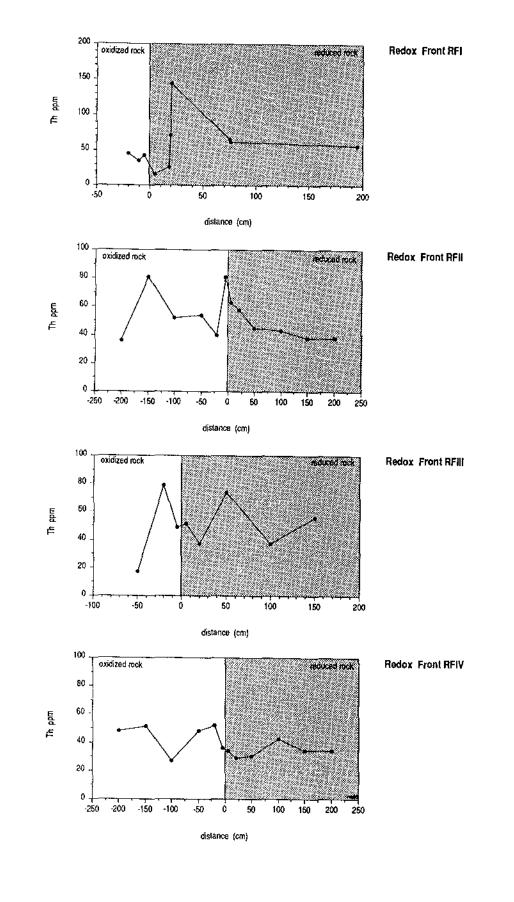
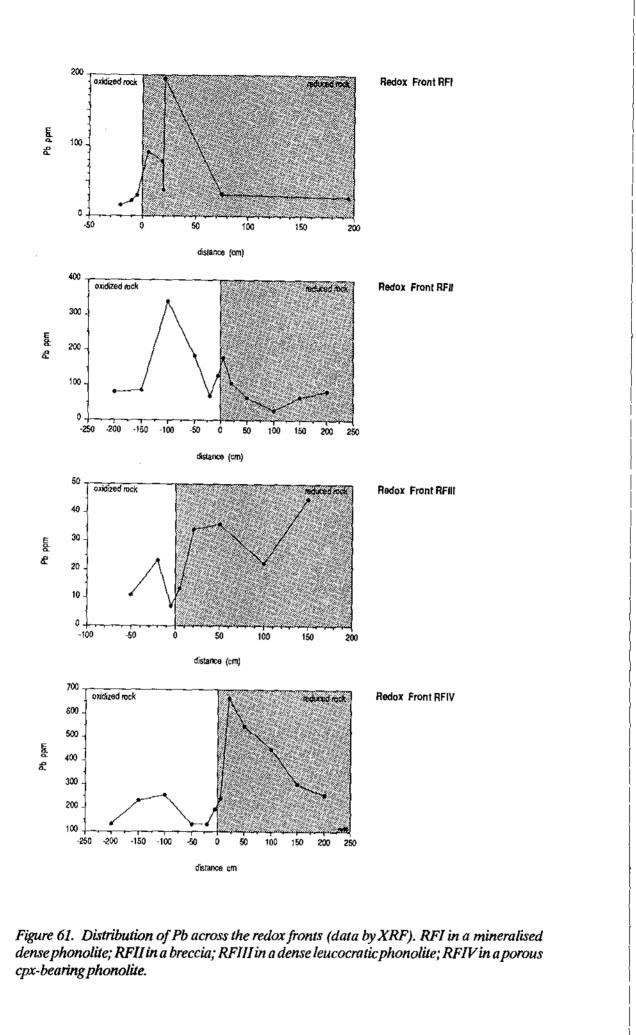


Figure 60. Distribution of thorium across the redox fronts (data by XRF). RFI in a mineralised dense phonolite; RFII in a breccia; RFIII in a dense leucocratic phonolite; RFIV in a porous cpx-bearing phonolite.



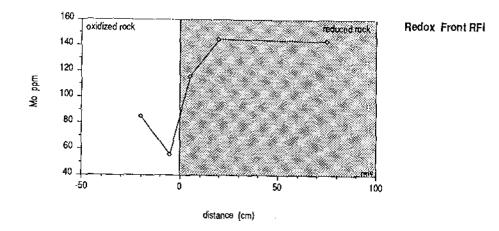
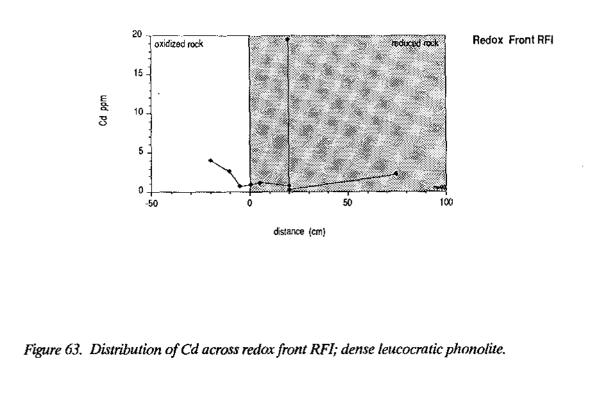


Figure 62. Distribution of Mo across redox front RFI; dense leucocratic phonolite.



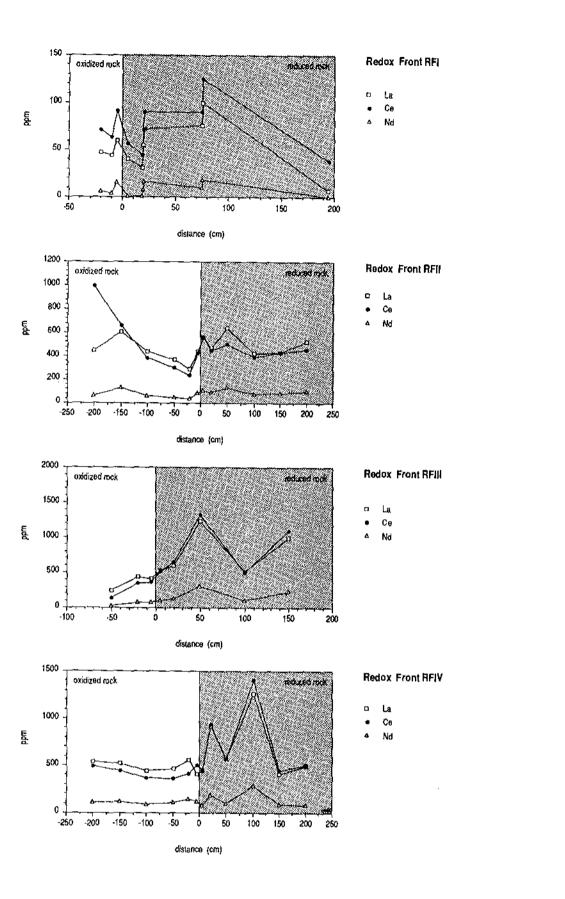


Figure 64. Distribution of LREEs across the redox fronts (data by XRF). RFI in a mineralised dense phonolite; RFII in a breccia; RFIII in a dense leucocratic phonolite; RFIV in a porous cpx-bearing phonolite.

Redox front RFI (leuco	-									
Sample Distance to front (cm)	RFI-1A -20	RFI-1B -10	RFI-1C -5	RFI-3 5	RFI-4A-1 20	RFI-4A-2 20	RFI-4B 20	RFI-5A 75	RFI-5B 75	RFI-6B 195
Rock type	LPh ox	LPh ox.	LPh ox.	LPh red.	LPh red.	LPh red.	LPh red.	LPh red.	LPh red,	LPh red.
SiO ₂ wt.% TiO ₂	59.90	59.42	58.45	60.06	60.90	60.83	60.00	60.42	59.31	58.45
TiO ₂	0.46	0.53	0.46	0.49	0.45	0.41	0.43	0.41	0.42	0.57
Al_2O_3	22.41 1.37	22.05 2.06	22.07 2.52	22.11 0.97	20.93 1.00	20.04 0.93	21.42 0.90	20.48 1.35	21.05 1.74	23.39 1.24
Al ₂ Ö ₃ Fe ₂ O ₃ FeO	0.00	0.00	0.00	0.00	0.00	0.00	0.90	0.00	0.00	0.00
MnO	0.01	0.01	0.01	0.00	0.01	0.01	0.01	0.00	0.01	0.01
MrO	0.14	0.10	0.10	0.10	0.10	0.10	0.10	0.10	0.10	0.10
MgO CaO	0.03	0.01	0.01	0.01	0.01	0.01	0.01	0.01	0.01	0.01
Na ₂ O K ₂ O	0.01	0.01	0.01	0.01	0.01	0.01	0.01	0.01	0.01	0.01
K ₂ Õ	14.23	14.18	14.04	14.36	14.48	14.51	14.06	14.11	13.87	13.26
P ₂ O ₅ LOI	0.10	0.09	0.09	0.09	0.08	0.14	0.09	0.14	0.13	0.07
LOI	2.29	2.35	2.80	2.32	2.35	2.82	2.65	3.35	3.68	3.50
CO ₂	n.a.	n.a.	п.а.	п.а.	n.a.	n.a.	n.a.	n.a.	n.a.	п.а.
Total wt.%	100.95	100.81	100.56	100.53	100.32	99.81	99.6 8	100.39	100.33	100.61
Ba	327	285	235	225	198	483	114	292	293	523
Rb	284	283	287	282	273	253	320	258	254	273
Sr	554	436	448	454	445	869	488	834	743	345
Pb Th	16 45	22 34	30 42	91 15	78 26	37 71	195 144	32 65	31 62	27 57
U U	106	130	861	175	448	121	4876	204	660	84
Nb	262	299	266	290	282	251	361	270	241	295
Ia	47	44	60	40	31	55	72	76	100	7
La Ce	71	63	9 1	57	44	72	90	90	125	38
Nd	b.d.	b.d.	15	b.d.	b.d.	b.d.	16	b.d.	18	b.d.
Y Zr V	40	37	34 86	56	55	132	59	159	105	89
Zr	82	97	86	99	114	459	153	678	326	545
V 2	357	342	307	293	170	91	175	115	197	322
Cr Ni	5 6	8 6	8 9	b.d. 6	b.d. 6	b.d. 17	b.d. 9	5	5 17	10
Co	b.d.	ь.d.	3	ь.d.	ь.d.	5	b.d.	20 6	17	16 3
Cu	b.d.	b.d.	b.d.	b.đ.	b.d.	b.d.	b.d. b.d.	b.d.	5.d.	5.d.
Zn	46	56	93	139	177	353	158	354	392	38
Ga	46 57	55	54	50	32	17 11	34	23 15	33	59 15

XRF-data; n.a. = not analysed, b.d. = below detection.

TABLE XXI (contd).

Redox front RFI: Cd- and Mo-analyses

	Rock type	Distance	Cđ	Мо
RFI-1A	ox. LPh	-20	4.00	85
RFI-1B	ox. LPh	-10	2.60	-
RFI-2B	ox. LPh	-10	0.66	55
RFI-2C	ox. LPh	-5	0.84	-
RFI-3B	red. LPh	5	1.10	115
RFI-4B	red. LPh	20	0.79	145
RFI-4B-1	red. LPh	20	19.50	-
RFI-4B-2	red. LPh	20	0.30	-
RFI-5B	red. LPh	75	2.20	143

.

Analyses by AAS.

Sample Distance to fi	ront (cm)	RFII-A -200	RFII-B -150	RFII-C -100	RFII-D -50	RFII-E -20	RFII-Fox -5	RFII-Fred 5	F1I-G 20	RF11-H 50	RFII-I 100	RFII-K 150	RFII-L 200
Rock type		VBr ox.	VBr ox.	VBr ox.	VBr ox.	VBr ox.	VBr ox.	VBr red.	VBr red.	VBr red.	VBr red.	VBr red.	VBr red.
SiO ₂ wi	t.%	54.17	53.71	54.91	54.55	52.97	54.35	54.94	55.35	55.31	56.23	55.36	56.15
TiO ₂		0.35	0.45	0.40	0.47	0.40	0.38	0.45	0.43	0.47	0.41	0.44	0.37
$Al_2\bar{O}_3$		24.13	23.49	22.56	24.24	24.88	22.73	23.39	22.82	22.09	22.43	22.30	21.40
Fe _{tot} MnO		3.06	3.78	4.09	2.88	3.71	4.09	2.87	3.16	3.69	2.97	3.56	3.58
MO		0.04	0.00	0.00	0.00 0.17	0.00 0.20	0.00	0.00	0.00	0.00	0.00	0.00	0.00
MgO CaO		0.14	0.14 0.00	0.17 0.00	0.00	0.20	0.19 0.03	0.14 0.00	0.14 0.00	0.12	0.14	0.15	0.18
VaU No O		0.00 0.22	0.00	0.00	0.00	0.00	0.03	0.00	0.00	0.00 0.39	0.00 0.45	0.00 0.44	0.02 0.62
Na ₂ O K ₂ O		13.03	12.81	13.07	13.15	12.66	13.05	13.20	13.40	13.43	13.52	13.33	13.49
P-O-		0.16	0.23	0.16	0.18	0.13	0.17	0.18	0.14	0.12	0.13	0.13	0.16
H-0		3.10	3.09	2.85	2.88	3.38	3.12	3.89	3.57	3.89	3.39	3.94	3.85
P ₂ O ₅ H ₂ O CO ₂		п.а.	п.а.	п.а.	n.a.	n.a.	п.а.	n.a.	n.a.	n.a.	n.a.	п.а.	n.a.
Total w	t.%	98.40	97 <i>.</i> 99	98.45	98.79	98 .6 4	98.44	99.36	99.31	99.51	99.67	99.65	99.82
F p	pm	1843	1896	1713	1598	1752	1738	1676	1678	1579	1764	1704	1799
Ba		662	710	511	619	563	634	744	816	644	632	572	534
Rb Sr		316	291	327	326	327	299	304	292	292	292	285	286
Pb		598 79	981 84	598	703	435	552	659	590	292 529 63	578	669	912
Th		36	81	339 52	182 54	68	125	177	106	63	28	65	83
Ũ		36 82	159	113	- 34 98	40	81	63	58	45	43	65 38	38
Nb		188	234	215	229	135 251	151	83	95	72	107	82	119
La		450	609	435	366	293	223 435	212 565	244 469	211 640	190	211	188
Ce		992	658	382	301	239	426	562	446	501	421	431	526
Nd		59	128	65	50	42	88	111	89	128	392 75	427	457
Y Zr V		75	180	88	57	87	145	119	139	83	75 89	88 82	102 84
21		1031	2051	1267	751	1815	1615	1410	1812	1151	1121	1400	1585
Cr		183	270	205	192	195	171	247	236	215	229	213	166
Ni		b.d.	b.d.	b.d.	b.d.	b.đ.	b.d.	b.d.	b.d.	b.d.	b.d.	b.d.	b.d.
Co		b.d. b.d.	b.d. b.d.	b.d. b.d.	b.d.	b.d.	b.d.	b.d.	b.d.	b.d.	b.d.	b.đ.	b.d.
Čũ		b.d.	b.d.	0.d. b.d.	b.d. b.d.	b.d.	b.d.	b.d.	b.d.	b.d.	b.d.	b.d.	b.d.
Zn		47	36	29	6.a. 19	b.d.	b.d.	b.d.	b.d.	b.d.	b.d.	b.d.	b.d.
Cu Zn Hf		13	31	15	8	27 24	23 19	15	10	10	16	28	22 22
Sc		4	5	4	4	2 4 4	5	19 4	25 5	14	14	17	22
S		5829	6836	4959	4392	5818	51685	15301	16783	4 17362	4 14754	4 16511	4 18612

TABLE XXII

 TABLE XXIII

 Geochemical composition across redox front RFIII (data by XRF).

Redox front RFIII (leuco	cratic phonolite), ore	body E							
Sample Distance to front (cm)	RFIII-A -50	RFIII-B -25	RFIII-C ox. -5	RFIII-Cred. 5	RFIII-D 25	RF111-E 50	RFIII-F 100	RFIII-G 150	
Rock type	LPh ox.	LPh ox.	LPh ox.	LPh red.	LPh red.	LPh red.	LPh red.	LPh red.	
SiO ₂ wt.% TiO ₂ Al ₂ O ₃ F ^e tot MnO MgO CaO Na ₂ O K ₂ O F ₂ O LOI CO ₂	57.11 0.44 23.81 1.31 0.00 0.12 0.03 0.70 12.72 0.08 3.55 0.00	57.55 0.47 22.23 2.73 0.00 0.05 0.00 0.51 13.01 0.18 2.95 0.00	57.35 0.46 23.82 1.56 0.00 0.06 0.01 0.80 12.56 0.08 3.04 0.00	57.46 0.48 23.53 1.48 0.00 0.08 0.01 0.69 12.87 0.10 2.81 0.00	57.14 0.42 23.34 1.49 0.00 0.07 0.00 0.54 13.30 0.09 2.72 0.00	56.53 0.41 21.89 2.70 0.00 0.11 0.02 0.48 13.52 0.16 3.20 0.00	57.34 0.46 22.35 2.22 0.00 0.12 0.01 0.27 13.86 0.08 2.84 0.00	57.55 0.46 23.44 1.22 0.00 0.12 0.02 0.36 13.56 0.08 2.57 0.00	
Total wt.%	99.87	99.68	99.74	99,51	99.11	99.02	99.55	99.38	
F ppm Ba Rb Sr Pb Th U Nb La Ce Nd Y Zr V Cr Ni Co Cu Zn Hff Sc S	1416 715 232 847 11 17 62 235 239 145 24 68 876 542 bd. bd. bd. bd. bd. bd. bd. 34 9 6 1195	1599 1011 247 1087 23 79 190 308 430 351 74 154 154 1283 480 b.d. b.d. b.d. b.d. b.d. b.d. 5 15 11 1111	1748 704 238 925 7 49 68 234 405 365 82 75 813 584 b.d. b.d. b.d. b.d. b.d. b.d. 5 1291	1615 642 250 1046 13 51 732 263 525 513 105 74 1030 512 b.d. b.d. b.d. b.d. 125 14 6 5246	1587 628 252 773 34 37 199 225 592 642 134 85 1003 370 5.d. b.d. b.d. b.d. b.d. b.d. 550 13 6 5047	1905 649 260 723 36 74 217 210 1225 1326 303 197 2537 297 b.d. b.d. b.d. b.d. b.d. 270 36 10 15432	1758 690 254 352 22 37 52 243 515 505 108 103 1080 445 b.d. b.d. b.d. b.d. b.d. b.d. 249 12 7 14955	1936 677 268 661 45 56 266 249 988 1085 231 108 825 415 b.d. b.d. b.d. b.d. 161 11 7 3354	

.

XRF-data; n.a. = not analysed, b.d. = below detection.

	KITY (Ops	-ood ing pi	onolite), ore	000) L								
Sample Distance to fi	ront (cm)	RFTV-A -200	RFTV-B -150	RFIV-C -100	RFIV-D -50	RFTV-E -20	RFTV-F ox. -5	RFIV-F red. 5	RFIV-G 20	RFIV-H 50	RFIV-I 100	RFT 150
Rock type		CpxPh ox.	CpxPh ox.	CpxPh ox.	CpxPh ox.	CpxPh ox.	CpxPh ox.	CpxPh cx.	CpxPh red.	CpxPh red.	CpxPh red.	CpxF red.
	t.%	56.29	57.56	58.39	57.32	57.31	46.30	56.92	55.18	57.14	57.27	57.0
TiO ₂		0.21	0.12	0.11	0.17	0.25	0.31	0.38	0.50	0.51	0.18	0.5
Al ₂ Õ ₃		21.57	22.32	21.36	22.17	21.16	17.83	21.37	21.81	21.74	2.68	21.6
Fe _{tot} MnO		3.17	0.91	0.81	1.29	2.04	16.63	1.45	1.54	2.12	1.74	1.8
MnO		0.04	0.00	0.00	0.00	0.00	0.12	0.00	0.00	0.00	0.00	0.0
MgO		0.01	0.00	0.00	0.00	0.00	0.00	0.00	0.00	0.00	0.00	0.0
CaO		0.00	0.04	0.00	0.03	0.01	0.01	0.00	0.05	0.04	0.03	0.0
Na ₂ O		0.23	0.15	0.15	0.14	0.16	0.16	0.14	0.15	0.18	0.17	0.1
K₂Õ		13.91	13.93	14.93	13.49	14.12	11.17	14.45	13.66	13.91	14.31	14.3
P ₂ O ₅ H ₂ O		0.14	0.17	0.12	0.16	0.15	0.38	0.14	0.41	0.23	0.24	0.1
H ₂ O		2.22	2.18	1.37	2.54	1.94	4.38	2.16	2.90	2.89	2.53	2.2
CO_2		n. a.	n.a.	п.а.	n.a.	n.a.	n.a.	п.а.	n.a.	n.a.	п.а.	ព.រ
Total w	rt.%	97.79	97.38	97. 2 4	97.31	97.14	97.29	97.01	96.2	98.76	98.15	98.0
F p	pm	1515	1256	1216	1 248	1372	1035	1255	2203	1584	2178	127
Ba	-	473	472	394	473	467	566	441	736	598	575	41
Rb		292	293	317	29 1	297	237	311	284	295	303	31
Sr		312	501	325	419	377	321	341	1095	653	626	26
Pb		130	230	253	132	131	191	240	664	546	449	30
Th		48	51	27	48	52	36	34	29	30	42	3
Ŭ		46	69	55	9 9	74	104	203	517	319	197	51
Nb		514	364	382	289	327	321	411	784	582	590	57
La		543	521	442	464	562	405	446	916	566	1263	40
Ce		491	438	361	359	413	498	450	928	566	1407	44
Nd		110	115	82	102	144	4,50	*30 80	187	100	276	
Y	107 1621		121	92 92	162	143	101	100	187	127	137	14
I 7-			1969	1344	2267	1722	1053	1383	1027	1876	1273	187
Zr				215	2207	1722		1303				
V		171	200	215	231	217	282	375	316	320	308	34
Cr		b.d.	b.d.	b.d.	b.d.	b.d.	15	b.d.	b.d.	b.d.	b.d.	b.d
Ni		b.d.	b.d.	b.d.	b.d.	b.d <u>.</u>	b.d.	b.đ.	b.d.	b. d.	b.d.	b.d
Co		. 9	5	b.d.	. 4	5	21	3	4	4	3	
Cu		b.d.	b.d.	b.d.	b.d.	b.d.	b.d.	b.d.	b.d.	b.d.	b.d.	b.d
Zn		58	20	16	23	34	419	10	113	157	188	10
Hf		15 5	20	11	21	16	7	11	11	18	12	1
Sc		5	6	5	6	6	3	5	6	6	6	
S		b.d.	190	b.d.	112	709	6520	9293	25045	14239	15811	1132

RFIV-L 200

CpxPh red.

57.49 0.22 21.05 1.96 0.00 0.00 0.01 0.17 14.33 0.16 2.55 n.a.

97.94

XRF-data; n.a. = not analysed, b.d. = below detection.

Barium is enriched on the reduced side of the front in RFII and RFIV, whereas in RFIII it is enriched on the oxidised side.

Across redox fronts RFI to RFIV, the LREEs are generally slightly enriched in the reduced rock, displaying an oscillating distribution pattern, although the (primary) hydrothermal distribution displays a large scatter (Fig. 64). MacKenzie *et al.* (this report series; Rep. 7) observed a depletion of REEs in the oxidised rock of drillcore F1, where the degree of depletion decreased along the series. This observation was confirmed by additional data for F1; in the reversed redox front at 42.0 m the normal predominance of LREEs over HREEs for the rocks of the Poços plateau is inverted. The La/Lu_{ca} ratios on the reduced side change from 30 - 50 to 10 - 15 further into the reduced rock. Most other fluctuations of REE abundances in drillcore F1, and along the profiles across the redox front, are thought to be related to primary enrichments of REE-bearing minerals. The preferential loss or gain as in the case of Ce in section 42.0 - 66.2 m of drillcore F1 (Fig. 60 in MacKenzie *et al.*, op. cit.) might therefore be related to the formation of secondary minerals such as florencite, which can enter the Ce lattice. No mineral containing tetravalent Ce could be detected, which contrasts with reports from the Morro do Ferro Th-REE deposit (see Waber, this report series; Rep. 3).

The geochemistry around the redox fronts can only be explained if the fronts are regarded as geologically short-lived transitional phenomena. Under certain conditions, elements released during decomposition of the mineral phases are incorporated in other mineral lattices and strongly immobilised; for example Al or Si in kaolinite. Others are sorbed on incomplete phases and are released during aging, for example uranium associated with amorphous hydrous ferric oxides. Most of these observations indicate that the redox fronts retard the mobility of many of the elements either by sorption or by incorporation into new recrystallised mineral phases.

10. Discussion

The Poços de Caldas Alkaline Complex comprises a suite of alkaline volcanic and plutonic rocks (mainly phonolites and nepheline syenites) with normal background amounts of U, Th and REEs. Magmatic evolution included deuteric processes, indicating a volatile-rich parent magma. Pneumatolytic and auto-hydrothermal processes initially resulted in partial alkali exchange in alkali feldspar, rare metal silicate and fluorite formation to hematite pigmentation, and incipient kaolinisation and zeolitisation. Geochemically, the resulting rocks are enriched in potassium when compared to global

nepheline syenites and phonolites. Mobilisation and concentration of U, Th and REEs could not be detected at this stage (Shorscher and Shea, this report series; Rep. 1). Subsequent intense hydrothermal alteration and mineralisation, partly associated with contemporaneous formation of magmatic breccias, occurred locally, as exemplified in the Osamu Utsumi uranium mine.

Comparing the results reported by Schorscher and Shea (op. cit.) with those from the Osamu Utsumi mine, it becomes evident that the rocks in the mine were affected by an additional subvolcanic event. This event resulted in pervasive hydrothermal alteration of the mine rocks and the formation of several breccia pipes. Evidence from xenoliths contained in these breccias indicates that the brecciation took place after the sequence of volcanic and subvolcanic phonolites (with intrusions of nepheline syenites) had been emplaced and deuterically altered, similarly to the bulk of the rocks in the plateau. The clay mineral parageneses (kaolinite) of these rocks show that they were substantially cooled down.

Investigations at the mine were expected to give a clearer picture of the hydrothermal processes that resulted in the primary uranium and REE mineralisation, and to provide some insight into the mobility of uranium and REEs under hydrothermal conditions. Furthermore, after magmato-hydrothermal activity ceased, downward-migrating oxidising groundwaters produced a thick lateritic weathering cover and well-defined redox fronts, leading to the redistribution of the hydrothermal mineralisation which provided the opportunity to study the behaviour of U and REEs under low-temperature conditions.

10.1. Hypergene alteration

The hydrothermal alteration at the Osamu Utsumi uranium mine can be divided into two successive major processes. First, a potassium-rich hydrothermal event led to a pervasive potassium metasomatism with associated disseminated pyrite and minor low-grade uranium-, fluorite- and REE-mineralisation and argillic alteration of the country rocks. The major characteristics of this event are the almost complete alkali-exchange and structural reorganisation of the magmatic alkali feldspar, leaving an intermediate microcline of almost pure orthoclase composition behind, and the complete decomposition of magmatic mafic minerals and their replacement by clay minerals and Fe-Ti-oxides. The strong hematite pigmentation observed in these microcline phases suggests a comparably high oxygen fugacity at the very beginning of this event. Hematite pigmentation is also observed in the unaltered regional country rocks where it is assigned to the oxidising deuteric alteration (Schorscher and Shea, op. cit.). Thus, the stronger hematite pigmentation in the hydrothermally altered host rocks might be explained by a local increase in heat flow due to the upward-migrating hydrothermal fluids.

The initial hydrothermal fluid was reducing, with increasing sulphur activity during its evolution leading to the widespread precipitation of pyrite. The sulphur isotope signatures of the disseminated pyrite clearly indicate a magmatic origin for the fluid. Well-crystallised illite in the centre of the pseudomorphically replaced nepheline occurs in the hydrothermally altered rocks as well as in the virtually unaffected country rocks represented by the mine walls. These country rocks, in contrast, suffered only a weak alkali-exchange in the feldspar. The formation of such illite thus occurred under a moderate K⁺-activity and indicates a temperature estimate of around 350°C.

Further on in the hydrothermal evolution of the mine, the K⁺-activity increased. At this juncture, the main alkali-exchange in the feldspars and overall argillic alteration took place, together with the pervasive disseminated pyrite mineralisation with subordinate fluorite, pitchblende and most probably monazite. The oldest generation of fluid inclusions in fluorite indicate a KCl-H₂O-type fluid with 7 wt.% of KCl and a homogenisation temperature of about 260°C for this period. The same temperature is recorded for the bulk of clay minerals (illite) based on their stable isotope composition (Waber, 1990). The δ^{18} O- and δ D-signatures of the clay minerals further indicate a mixing of the magmatic-derived fluid (δ^{34} S pyrite) with meteoric water. This mixing might be responsible for the lower temperatures found in the subsequent generation of fluid inclusions in the fluorites (200–220°C). This marked the final stage of the potassium-rich hydrothermal event, which resulted in the host rock chemistry observed today ("potassic" rocks).

Subsequent hydrothermal activity occurred associated with the phreatomagmatic eruption of phonolitic magma and resulted in the formation of several small breccia pipes. Altered and pyrite-impregnated phonolite and nepheline symplex enoliths clearly reveal that these breccias were formed after the pervasive potassic alteration.

The occurrence of magmatic flow textures in the phonolitic matrices of the breccia pipes suggest a high temperature (approx. 500-600°C) during the initial stages of the mineralising hydrothermal event. Boiling of the fluid is evidenced by fluid inclusions from breccia veins, which indicate a fluid composition approximating to a KCI-NaCI-brine with 44 equivalent wt.% KCI and traces of FeSO₄ and KF. This brine is exclusively localised

in the breccias and mineralised veins and has mobilised appreciable amounts of U, Th, Zr, Hf, Y, and occasionally REEs, and resulted in the precipitation of low microcline.

The hydrothermal alteration caused by the breccias is much more restricted in extent and is mainly associated with the breccia matrix and veins. The main breccia pipes display a diameter of several decimetres, whereas the potassic alteration affected an area of at least 2 km². Major mineral assemblages of such veins are pyrite-fluorite-carbonate, pyrite- pitchblende, pyrite-Mo minerals, zircon-fluorite-monazite-brannerite and low microcline, all of them associated with clay minerals. The feeding of the system with magmatic-derived fluid ceased after the main formation of pyrite and the influence of meteoric water increased.

In comparison with the unaltered regional rocks, the hydrothermally altered phonolites and nepheline syenites are enriched in K, Rb, S, U, Th, Pb and Ba, and the matrices of the breccias and the breccia-related vein mineralisation are intensively enriched in U, Th, Pb, Zr, Hf, F, Y, S and REEs and enriched in K, Rb, and Ba. The agreement in the chondrite normalised patterns of the incompatible elements between the hydrothermally altered rocks of the mine and the non-hydrothermally altered rocks of the Poços de Caldas plateau indicates that two sources for the elemental content in the hydrothermal fluids have to be taken into account: a) uptake through leaching of phonolites and nepheline syenites in deeper parts of the plateau, and b) a late-stage differentiate from the same magma source that produced the huge volume of regional alkaline rocks comprising the Poços de Caldas plateau. This second source is strongly favoured by the fact that the chondrite normalised patterns of incompatible elements from the highly mineralised breccias resemble the pattern of "late-stage" ultramafic lamprophyric dykes. The only exceptions are the increased Zr and Hf contents of the breccias. Furthermore, the breccia pipes display an explosive formation which certainly involved a rapid rise from their source up through the overburden. Therefore, the possibility of strong, long-term leaching processes occurring in the lower levels is less credible.

The intrusion of ultramafic lamprophyre dykes post-dates the hydrothermal alteration in the Osamu Utsumi mine and the radiometric Ar-Ar age of 76 Ma for phlogopites from one of these dykes (Shea, this report series; Rep. 4) indicates the onset of meteoric weathering in the area. The primitive composition of the dykes is indicative of a mantle origin. Both dyke suites display, in certain aspects, lamproite to kimberlite affinities, properties that can only be confirmed or rejected by detailed isotopic investigations. The two suites are very dissimilar in some respects and similar in others. Thus, the "phlogopite-bearing" ultramafic lamprophyres show more affinity to primitive silicate rocks, whereas the "carbonate-apatite" ultramafic lamprophyres display a greater affinity to carbonatites, both having incorporated the same xenoliths (of primitive mantle compositions) during their generation. Taken together with the fact that they only occur within a few metres in the same tectonic environment, this strongly suggests a similar source. As discussed by Waber (this report series; Rep. 3), the occurrence of a carbonatitic melt can no longer be excluded when discussing the genesis of the Poços de Caldas alkaline complex.

10.2. Supergene alteration

The Osamu Utsumi mine has also provided the opportunity to study the supergene processes under which uranium was mobilised and redeposited at the redox fronts, as well as the formation of the lateritic weathering cover. Although today's groundwater movement in the mine is largely upwards, this is mostly a consequence of mining excavation since the early seventies; on a geological timescale, the weathering front has moved downwards at a rate comparable to erosion (0.02-0.1 mm/a). Only the uppermost 20 to 40 m of the weathering zone consists of lateritic soil, followed by 15 to 50 m of saprolite and, finally, an oxidised zone of 20 to 60 m.

The thickness of the different weathering zones is strongly dependent on the texture, permeability, porosity and intensity of argillic alteration of the underlying parent rock. In these zones there is a considerable amount of hydrothermal clay minerals inherited from the parent rocks, as evidenced by the stable isotope signatures of the clays. These clays are less sensitive to Eh-pH-related dissolution than the predominant leucocratic minerals (mainly feldspars) and mafic minerals (mainly clinopyroxenes) comprising the unaltered rocks of the plateau. In addition, these clays are coated with minerals formed during weathering which effectively shield them from further contact with water. The evolution of a true laterite profile, as observed for unaltered rocks of the Poços de Caldas plateau, is thus retarded here and the formation of bauxite inhibited. Therefore, the lateritic cover produced on top of the Osamu Utsumi mine parent rock must be classified as mineralogically immature.

Within the oxidised zone, the uranium concentration only reaches 20 ppm U in the uppermost 10 to 40 m, which is half the concentration of the hydrothermally affected reduced phonolites. The bottom 10 to 20 m of the oxidised zone is enriched to a mean content of 55 ppm U. This implies that the partial remobilisation of the uranium that was precipitated on the reduced side of the redox front is much slower than at the front

itself, where pitchblende nodules do not survive the passing of the redox front. This retardation is caused by the incorporation of uranium in minerals such as brannerite, and/or by adsorbtion of uranium on amorphous and poorly crystalline phases, mainly iron-oxyhydroxides. Dehydration of such phases during dry seasons and rehydration during wet seasons have led to an alternating release and readsorption of uranium within the weathering column. The fact that uranium does not strongly correlate with iron and titanium (the major residual uranium-bearing phases are Ti-oxides) in the weathering zone shows that uranium is also adsorbed onto other amorphous and poorly crystalline phases (e.g. Al-gel and amorphous gibbsite) and clay mineral surfaces.

The dissolution of the pitchblende nodules on the oxidised side and their precipitation on the reduced side are a function of Eh-charge related to pyrite oxidation. The accompanying Eh-charge relates the pyrite transformation to the silicate transformations such as potash feldspar dissolution and the formation of kaolinite. The presence of relatively small amounts of pyrite (2-3%) strongly influences the mobility of uranium and other elements during supergene weathering. It exerts an influence not only on Eh-sensitive reactions, but also on those that are pH-dependent.

It is not only redox-sensitive elements that are remobilised and concentrated around these downward-migrating front systems. Work reported by MacKenzie *et al.* (this report series; Rep. 7) shows enhancement of a whole series of trace elements in and around the fronts, these having been effectively scavenged and concentrated from the parent rock during front migration.

11. Acknowledgements

This study would not have been possible without the field support from, and helpful discussions with the Osamu Utsumi mine geologists Luiz Barroso Magno Jr., Helio Antonio Scalvi and Marcus. For one of the authors (N.W.), the hospitality of many Brazilian friends is greatly appreciated, especially Ruy Frayha for providing logistic support throughout the project and making working in Poços de Caldas a pleasure.

Considerable thanks are due to Dagmar Riesen for careful geochemical sample preparation, Heidi Haas for porosity measurements and Jürg Megert for preparing excellent thin and polished sections at the University of Bern. Karl Ramseyer and Alfred Zweili (University of Bern) are acknowledged for support in the cathodoluminescence and SEM analytical work. Further thanks go to Johnny M. Bucher and Ivan Mercolli (University of Bern) for support in the microprobe analytical work and geochemical data handling, to Michael Hügi (University of Bern) and Joseph Mullis (University of Basel) for help with the fluid inclusion studies, and Beda Hofmann (Natural History Museum, Bern) for discussions on ore petrography.

The authors are grateful to Peter Lichtner (University of Bern), Kirk Nordstrom (USGS), Mike Shea (University of Chicago), Gus MacKenzie and Roger Scott (SURRC, East Kilbride) for close collaboration and stimulating discussions, and to Horst-Peter and Mabel Ulbrich (University of São Paulo) for helpful advice and support.

Considerable thanks are due to Lina Bobade for typing the various versions of the manuscript and to the Poços de Caldas Technical Committee, particularly John Smellie, for reviewing and improving the manuscript.

12. References

- Almeida, E.B. de, 1977. Geology of the bauxite deposits of the Poços de Caldas District, State of Minas Gerais, Brazil. *PhD-Thesis*, Stanford University, CA, USA.
- Almeida Filho, R. and Paradella, W.R., 1977. Estudo do maciço alcalino de Poços de Caldas através de imagens Landsat com ênfase em mineralizações radioativas. São José dos Campos, INPE (11/2 – TPT/065).
- Azevedo, A. de, 1975. Geografia do Brasil. Cia Editoria Nacional, São Paulo, 325 pp.
- Bachinski, S.W. and Simpson, E.L., 1984. Ti-phlogopites of the Shaw's Cove minette: a comparison with micas of the other lamprophyres, potassic rocks, kimberlites, and mantle xenoliths. Am. Min., 69, 41-56.
- Bailey, D.K., 1966. Carbonatite volcanoes and shallow intrusions in Zambia. In: O.F. Tuttle and J. Gittins (Editors), Carbonatites. Wiley, New York, 127-154.
- Beaufort, D. and Meunier, A., 1983. A petrographic study of phyllic alteration superimposed on potassic alteration: the Sibert porphyry deposit (Rhône, France). Econ. Geol. 78, 1514-1527.
- Bergman, S.C., 1987. Lamproites and other potassium-rich igneous rocks: a review of their occurrence, mineralogy and geochemistry. In: J.G. Fitton and B.G.J. Upton (Editors), Alkaline Igneous Rocks, Geol. Soc. Spec. Publ., 30, 103-190.
- Boettcher, A.L. and O'Neil, J.R., 1980. Stable isotope, chemical, and petrographic studies of high-pressure amphiboles and micas: evidence for metasomatism in the mantle source regions of alkali basalts and kimberlites. *Am. J. Sci.*, 280-A; 594-621.

- Brown, P.E., 1964. The Songwe scarp carbonatite and associated feldspathization in the Mbeya Range, Tanganyika. *Q.J. Geol. Soc.*, 120, 223-240.
- Davies, G.R. and Lloyd, F.E., 1988. Pb-Sr-Nd isotope and trace element data bearing on the origin of the potassic subcontinental lithosphere beneath south west Uganda. In: Proc. 4th Int. Kimberlite Conf., Perth, Western Australia, *Blackwell Scientific Publ.*, Oxford.
- Dawson, J.B., 1987. The kimberlite clan: relationship with olivine and leucite lamproites, and interferences for upper-mantle metasomatism. In: J.G. Fitton and B.G.J. Upton (Editors), Alkaline Igneous Rocks, *Geol. Soc. Spec. Publ.*, 30, 95-103.
- Ellert, R., Björnberg, A.J.S., Coutinho, J.M.V., 1959. Mapa geológico do Maciço Alcalino de Poços de Caldas, Brasil. In: Ellert, R., 1959. Contribuição à geologia do Maciço Alcalino de Poços de Caldas. *Bol. Fac. Fil., Ciênc. Letras*, Univ. São Paulo (Geologia 18), 237, 5-63.
- Fielding, P.E., 1970. The distribution of uranium, rare earths, and color centers in a crystal of natural zircon. *Am. Min.*, 55, 428-440.
- Foley, S.F., Venturelli, G., Green, D.H. and Toscani, L., 1987. The ultrapotassic rocks: Characteristics, classification, and constraints for petrogenetic models. *Earth Sci. Rev.*, 24, 81-134.
- Fraenkel, M.O., Santos, R.C. de, Loureiro, F.E.d.V.L. and Muniz, W.d.S., 1985. Jazida de urânio no planalto de Poços de Caldas, Minas Gerais. In: C. Schobbenhaus and C.E.S. Coelho (Editors), Principais depósitos minerais do Brasil, Vol. 1, MME, DNPM and CVRD, Brasília, 89-103.
- Gorsky, V.A. and Gorsky, E., 1974. Contribuição à mineralogia e petrografia do planalto de Poços de Caldas. *Com. Energia Nucl. Bull.*, Rio de Janeiro, 13, 93 pp.
- Henderson, P. (ed.), 1984. Rare Earth Element Geochemistry. Elsevier, Amsterdam, 510 pp.
- INM, 1982. Instituto Nacional de Meteorologia (INM). 5 Distrito Meteorologia, Brasil. (Written Comm. Eduardo Penna Franca, Fed. Univ. Rio de Janeiro, 1988).
- Innoue, A. and Utada, M., 1983. Further investigations of a conversion series of dioctahedral mica/smectites in the Shinzan hydrothermal alteration area, northeast Japan. Clays and Clay Miner., 31, 401-412.
- Kübler, B., 1968. Evaluation quantitative du métamorphisme par la crystallinité de l'illite. Bull. Centre Rech., Pau-SNPA, 2, 385-397.

- Magno Jr., L.B., 1985. The alkaline district of Poços de Caldas. Nuclebrás CIPC Intern. Publ., Poços de Caldas, Brasil, pp. 16.
- Magno Jr., L.B., 1985. The Osamu Utsumi Mine Geological Presentation. Nuclebrás CIPC Intern. Publ., Poços de Caldas, Brasil, pp. 15.
- Mariano, A.N., 1989. Economic Geology of Rare Earth Minerals. In: Lipin, B.R. and McKay, G.A. (Editors), Geochemistry and Mineralogy of Rare Earth Elements, *Mineral. Soc. Am.*, Reviews in Mineralogy, 21, 309-348.
- Marshall, D.J., 1988. Cathodoluminescence of Geological Materials. Unwin Hyman Ltd, London.
- Miranda Filho, M.C., 1983. Síntese do modelo geológico-estrutural da Mina de Caldas, Parte 1. Nuclebrás – CIPC Intern. Publ., Poços de Caldas, Brasil, pp. 45.
- Nisbet, E.G., Dietrich, V.J., and Eisenwein, A., 1979. Routine trace element determination in silicate minerals and rocks by X-ray fluorescence. Fortschr. Miner. 57/2, 264-279.
- Norton, S.A., 1973. Laterite and bauxite formation. Econ. Geol., 68, 353-361.
- Oftedal, I., 1957. Heating experiments on amazonite. Mineral. Mag., 31, 417-419.
- Oliveira, A.G., 1974. Mineralização de urânio e molibdênio no planalto de Poços de Caldas-MG. In: Congresso Brasileiro de Geologia, 28, Porto Alegre, Anais, 1, 207-221.
- Ramdohr, P., 1975. Die Erzmineralien und ihre Verwachsungen, 4th ed., Akademie-Verlag, Berlin, 1277 pp.
- Ramseyer, K., Fischer, J., Matter, A., Eberhardt, P. and Geiss, J., 1989. A cathodoluminescence microscope for low intensity luminescence. *Res. Meth. Pap.*, 619-622.
- Rankama, K. and Sahama, Th.G., 1950. Geochemistry. In: W.A. Deer, R.A. Howie and J. Zussman, Rock Forming Minerals, Vol. 1, 1962, Longmans, London.
- Reusser, E., 1986. Das XRF-System Version 86: Softwarepaket mit unpubl. Manual, ETH-Zürich.
- Rock, N.M.S., 1977. The nature and origin of lamprophyres: Some definitions, distinctions and derivations. *Earth Sci. Rev.*, 13, 123-169.
- Rock, N.M.S., 1987. The nature and origin of lamprophyres: an overview. In: J.G. Fitton and B.G.J. Upton (Editors), Alkaline Igneous Rocks, *Geol. Soc. Spec. Publ.*, 30, 191-226.
- Roedder, E., 1984. Fluid Inclusions. Min. Soc. Am., Reviews in Mineralogy, Vol. 12.

- Smith, C.B., Gurney, J.J. and Skinner, I.N.W., 1985. Geochemical character of S.African Kimberlites. A new approach based on isotopic constraints. *Trans. Geol. Soc.*, S. Africa, 88, 267-280.
- Sommerauer, J., 1981. COMIC-ED Manual, Version 2.EXT, Institut für Kristallographie und Petrographie, *ETHZ-Zürich*, Switzerland.
- Środoń, J., 1980. Precise identification of illite/smectite interstratifications by X-ray powder diffraction. Clays and Clay Miner., 28, 401-411.
- Środoń, J., 1984. X-ray powder diffraction identification of illitic material. *Clays and Clay Miner.*, 32, 337-349.
- Środoń, J. and Eberl, D.D., 1984. Illite. In: S.W. Bailey (Editor), Micas. Min. Soc. Am., Reviews in Mineralogy, Vol. 13.
- Streckeisen, A. and Le Maître, R.W., 1979. A chemical approximation to the modal QAPF classification of the igneous rocks. N. Jb. Miner. Abh., 136/2, 169-206.
- Sun, S.S., 1980. Lead isotopic study of young volcanic rocks from mid-ocean ridges, ocean islands and island arcs. *Phil. Trans. R. Soc.*, London, A297, 409-445.
- Sutherland, D.S., 1967. A note on the occurrence of potassium-rich trachytes in the Kaiserstuhl carbonatite complex, West Germany. *Min. Mag.*, 36, 334-341.
- Thompson, R.N., 1982. Magmatism of the British tertiary volcanic province. Scott. J. Geol., 18, 49-107.
- Thompson, R.N., Morrison, M.A., Dickin, A.P. and Hendry, G.L., 1983. Continental flood basalts.... arachnids rule OK?. In: C.J. Hawkesworth and M.J. Norry (Editors), Continental basalts and mantle xenoliths. *Nantwich, Shiva*, 158-185.
- Ulbrich, H.H.G.J., 1984. A petrografia, e estrutura e o quimismo de nefelina sienitos do Maciço Alcalino de Poços de Caldas, MG-SP. *Tese de Livre Docência* apresentada ao Instituto de Geosciências da Universidade de São Paulo, 2 Vol.
- Ulbrich, H.H.G.J. and Gomes, C.B., 1981. Alkaline rocks from continental Brazil. Earth Sci. Rev., 17:135-154.
- Ulbrich, M.N.C., 1983. Aspectos mineralógicos et petrólogicos de nephelina sienitos de Poços de Caldas, MG-SP. *Tese de Doutoramento* apresentada ao Instituto de Geosciências da Universidade de São Paulo, pp. 369.
- Utsumi, O., 1971. Mineralização urano-molibdenífera no planalto de Poços de Caldas. In: Congresso Brasileiro de Geologia, 25, São Paulo, *Res. Comun.*, 40-41.

Waber, N., 1990. Hydrothermal and supergene evolution of the Osamu Utsumi uranium deposit and the Morro do Ferro thorium – rare earth deposit, inas Gerais, Brazil, 179 pp. *PhD-Thesis*, Universität Bern.

Wimmenauer, W., 1973. Lamprophyre, Semilamprophyre und anchibasaltische Ganggesteine. Fortschr. Miner., 51, 3-67.








PLATE 1. Panoramic view of the Osamu Utsumi mine looking S.E. (observed from top left-hand corner of Fig. 4).

NOTE: Colour variations clearly show oxidised (yellow-brown) and reduced (grey-blue) rock exposures.



PLATE 2. Panoramic view of the Osamu Utsumi mine looking S.S.W. (observed from top left-hand corner of Fig. 4).



PLATE 3. Redox front at 33.5 m; drillcore F1.



PLATE 4. Redox front at 42.0 m; drillcore F1. Nodular pitchblende on reduced side of front (black circle), kaolinite-rich layer (white layer) separating reduced (grey) and oxidised (brown) rock.



PLATE 5. Redox front at 66.1 m; drillcore F1.




PLATE 6. Redox front RFI; mine exposure. Highly mineralised with black pitchblende nodules on reduced side of front; circular white areas in the oxidised rock (yellow-brown) represent relicts of dissolved pitchblende nodules.




PLATE 7. Redox front RFII; mine exposure. Non-mineralised front in volcanic breccia (scale in cm).



PLATE 8. Redox front RFIII; mine exposure. Mineralised front in dense leucocratic phonolite; small black nodules are located along fissures on the reduced side of the front (scale in cm).

OSAMU UTSUMI MINE

PLATE 9. Redox front RFIV; mine exposure. Secondary non-mineralised redox front in a porous cpx-phonolite rich in primary uranium. Note the extreme enrichment of Fe-hydroxides at the front (scale in cm).



Appendix 1

Mineralogical, geochemical and sulphur isotope studies of selected pyrite samples and pyrite generations from the Osamu Utsumi mine site, Poços de Caldas, Brazil.

Contents

		page
1.	Introduction	1 77
2.	Sampling and mineral separation	177
3.	Results	182
3.1.	Mineralogy of the samples, geochemical considerations and classification of the	
	pyrite generations	182
3.2.	Sulphur isotopes	196
4.	Conclusions and summary	203
	APPENDIX:	
	Appendix 1:1: PLATES 1:1-1 – 1:1-18	205

,

Appendix 1 Mineralogical, geochemical and sulphur isotope studies of selected pyrite samples and pyrite generations from the Osamu Utsumi mine site, Poços de Caldas, Brazil.

H.D. SCHORSCHER¹, M.M.G MONTEIRO¹ and A.E. FALLICK²

¹Universidade de São Paulo, Instituto de Geociências – DMP. C.P. 20 899, 014 98 São Paulo (Brazil).

²Scottish Universities Research and Reactor Centre (SURRC), East Kilbride, Glasgow G75 OQU (United Kingdom).

1. Introduction

Pyrite is the major ore mineral of the host "potassic rock" at the Osamu Utsumi mine which shows reducing hydrothermal alteration; this contrasts with the oxidising, hematite-bearing regional hydrothermal alteration. Petrographic studies at the Osamu Utsumi uranium mine revealed the occurrence of texturally distinct types of pyrites that occur in specific lithological and structural environments.

Based on these preliminary studies, subsequent investigations have included the detailed mineralogical, ore petrographic and textural study of pyrite generations in the potassic rocks and uranium ores of the Osamu Utsumi mine. Mineral separations, S-isotope studies, and some complementary bulk geochemical routine X-ray fluorescence (XRF) and microprobe analyses have also been carried out. Mineralogical studies, textural classification and the main mineral separations were made at São Paulo; S-isotope studies were carried out at SURRC and complementary XRF analysis and 2 pyrite separates by N. Waber, University of Bern. Microprobe analysis of the pyrites were made by the first author during two research visits at the University of Bern.

2. Sampling and mineral separation

Drillcore samples from F1 and F4 and hand specimens from surface exposures in the open pit, together with massive U-nodules from the Urânio do Brasil collections, were included in the investigation (Table 1-I).

Current no.	Sample, location	Description	Radioactivity, cps	PLATES, see Appendix 1:1
1	F1(9-1WC11), 69.43 - 69.63	Reduced medium- to coarse-grained bypabyssal phonolite (with minor nepheline symite pegmatoids) from a conductive zone. The rock is very porous to microcavernous and strongly pyritised and argillised (kaolinite and illite). Pyrites of max. grain-size -0.5 mm occur throughout the rock and in the pores.	bg - 15	1:1-1
2	F1(9-1WC11), 113.65 113.79	Reduced porphyritic phonolite of low microporosity, unfractured, finely pyritised (mean grain-sizes of pyrite ~ 0.25 mm) disseminated throughout the rock and in the pores.	bg ~ 5	1:1-2
3	F1(9-1WC11), 125.30 - 125.41 (126-1A)	Reduced subvolcanic medium- to coarse-grained phonolite (with minor nepheline syenite pegmatoids), of low microporosity and very sub- ordinate fracturing. Pyrites are finely disseminated (mean grain-size ~ 0.25 mm) throughout the rock and in the pores. The pyrite separate was prepared by N. Waber and identified as "matrix pyrite".	bg~ 5	1:1-3
4	F4(8-1UK11), 242.57 - 242.95 (243-1A)	Pyrites (with minor sulphide minerals, silicates and possibly U oxide impurities) of deep-seated truly hydrothermal (i.e. high temperature) high grade U – Zr mineralisations; with $\pm 0.01 (\pm 0.27) \delta^{34} S^0/_{00}$ CDT perfectly within the range of the other Osamu Utsumi mine hydrothermal pyrites.	40-100-180	1:1-4
5	F4(8-1UK11), 276.15	Open fracture crosscutting reduced breccia. The fracture surfaces are argillised (kaolinite) and pyritised with medium-grained pyrite crystals (mean grain-size: $1 - 2$ mm).	bg - 10	1:1-5
6	F4(8-1UK11), 382.49 382.63 (383-1A)	Reduced breccia cut by younger pyritised fractures (with clear uncoated and dark coated pyrites). Pyrites have mean grain-sizes -1.5 mm.	bg - 10	1:1-6

Current no.	Sample, location	Description	Radioactivity, cps	PLATES, see Appendix 1:1
7	F4(8-1UK11), 385.40 – 385.64 (386-1A)	Reduced breccia cut by younger pyritised fractures (with clear uncoated and dark coated pyrites). Pyrites have mean grain-sizes ~ 1.8 mm.	bg – 10	1:1-7
8	F4(81UK11), 394.42 – 394.60 (394-1A?)	Reduced nepheline syenite xenolith cut by younger pyritised fractures (with clear uncoated and dark coated pyrites). Pyrites have mean grain-sizes of $\sim 1-2$ mm.	bg – 10	1:1-8
9	F4(8-1UK11), 396.57 – 396.83	Massive, reduced, medium- to coarse-grained transitional phonolite/ nepheline syenite rock, weakly microporous and unfractured, argillised and with finely disseminated pyritisation (max. dimensions of pyrite < 0.3 mm).	bg - 5	1:1-9
10	F4(8-1UK11) 407.57 - 407.67	Reduced, medium- to coarse-grained, strongly porous to microcavernous hypabyssal phonolite with strong pyritisation mainly of the rock pores with pyrites of mean grain-size $\sim 1 \text{ mm}$.	bg – 5	1:1-10
11	F4(8-1UK11) 414.10 - 414.24	Reduced breccia (clast matrix-supported type) with strongly pyritised breccia matrix (mean dimensions of pyrites ~ 0.2 mm).	bg - 10	1:1-11
12	U ~ 4, (near 9-1 RH)	Cavernous (extremely porous) reduced phonolite of argillic decomposition, variable light-grey to almost black colour, strongly pyritised with very fine-to very coarse-grained pyrites (grain-sizes vary from < 0.1 to > 15.0 mm) and local Mo-mineralisation.	10 – 20	-

Current no.	Sample, location	Description	Radioactivity, cps	PLATES, see Appendix 1:1
13 U - 7 (near 8-1 KK)		Redox front with strong U-mineralisation in fine-grained phonolite; locally advanced argillic decomposition. Pyritisation occurs as fine disseminations in the reduced phonolite and associated with the redox front-related pitchblende mineralisation.	40 ~ 50	1:1-12 and 1:1-13
14	OUM - 102	Sample collected and pyrite separated by N. Waber; identified as "matrix pyrite".	n.i.	-
15	S/N - 24	Massive pitchblende nodule (from the Urânio do Brasil collection) containing various, texturally different pyrite generations.	>1.500	1:1-14
16	KU-3	Massive pitchblende nodule (from the Urânio do Brasil collection) with two texturally different pyrite generations.	470	~
17	KU ~ 6	Massive pitchblende nodule (from the Urânio do Brasil collection) with secondary pyrite in the pitchblende zone.	1.220	-
18	VII	Massive pitchblende nodule (from the Urânio do Brasil collection) with various texturally different pyrite generations.	>1.500	1:1-15 1:1-16
19	04/02 (near 8-2 AH)	"Laboratory grown" sulphates formed on a specimen of fine-grained reducing phonolite that hosts pitchblende nodules (mineralised redox front). Sulphates were morphologically similar to those from sample M-1. All the recovered material was sent for S-isotope analysis and yielded practically identical results to M-1 (δ^{34} S = +0.53 (±0.28) °/∞ CDT). For interpretation see M-1.	220 - 270	1:1-17

TABLE 1-I (contd.)
-------------	---------

Current no. Sample, location		Description	Radioactivity, cps	PLATES, see Appendix 1:1	
20	M-1 (near 9-1 RH)	Bluish coloured sulphate crystals as flakes and needles (of recent origin) formed since collection (i.e. while stored in our specimen deposit) on a sample of fine-grained, non-U-mineralised, but strongly pyritised phonolite. The sulphates were identified using a combined XRD and Energy Dispersion System (EDS) microanalysis on mixtures of kaolinite – KAl (SO4)2 · 11H2O(?) and halotrichite – $Fe^{2+}Al_2(SO4)4 \cdot 22H_2O$. The S-isotopes indicate that the "laboratory" process was by reaction only via atmospheric reaction; in spite of chemical reactions and reprecipitation there occurred no noticeable isotopic fractionation. $\delta^{34}S$ remained at + 0.52 (±0.17) °/ ∞ CDT, i.e. within the original values for the hydrothermal pyrites.	bg – 10 1:1-18		
21	U-1A (near 9-1 RH)	Botryoidal yellowish sulphates collected in the Osamu Utsumi open pit, having formed on fracture planes within the reducing, fine-grained, strongly pyritised and weakly U-mineralised phonolite. Combined EDS and XRD identified halotrichite and minor kaolinite. S-isotopic values of the sulphates are $\delta^{34}S = -2.6 (\pm 0.7)^{\circ}/_{\circ\circ}$ CDT, i.e. within the range of the hydrothermal pyrites. The co-existing pyrites yielded $\delta^{34}S$ of -0.49 to -2.40 (± 0.2) $^{\circ}/_{\circ\circ}$ CDT for various grain-size fractions (sample nos.: U-4A, B, D under current no. 12 in the report). This indicates that the collected mine sulphates are also products of atmospheric reactions without any fractionation and formed after the development of the open pit.	bg – 5	_	

n.i. = not informed

cps = counts per second CDT = Cañon Diablo Troilite (International standard).

All the samples selected for pyrite separation and S-isotope analysis were carefully studied macroscopically and microscopically (thin sections; polished sections; polished thin sections), and in some cases with X-ray diffraction (XRD), bulk geochemical routine X-ray fluorescence (XRF), and microprobe techniques.

Microscopic studies revealed that several samples contained more than one pyrite generation with distinct textural associations and different grain-sizes.

Pyrite separation involved repeated crushing, sieving and heavy liquid separation (Bromoform, Merck – for mineral separation, $d = 2.870 - 2.890 \text{ g/cm}^3$) in order to obtain pyrite preconcentrates of the original size fractions. Each preconcentrate was further purified by preliminary hand-picking, regrinding, sieving, additional heavy liquid separation, washing and final hand-picking of all, or the major, concentrated pyrite sieve fractions. In the case of some samples, only a low total pyrite recovery was obtained in the course of preconcentration (particularly of the very fine pyrites), necessitating the use of less pure concentrates for the isotope analysis. However, silicate mineral impurities (Table 1-II) had no evident influence on the S-isotope analyses (Table 1-III).

For most of the samples processed, more than one pyrite concentrate/size fraction was obtained and analysed isotopically. In addition to the pyrites, recent sulphate occurrences (three samples) were included in the S-isotope studies. These sulphates form abundantly as individual crystals (of needle and flaky shape) or botryoidal masses covering fracture planes and external surfaces.

3. Results

3.1. Mineralogy of the samples, geochemical considerations and classification of the pyrite generations

Samples 1 - 3 (Table 1-I). These comprise phonolite core specimens from borehole F1. The bulk rock mineralogy of the three rocks is quite similar and consists of varying proportions of K-rich alkali feldspars, sericite/illite and kaolinite (>10 vol.%); pyrite is the only significant minor constituent (1-10 vol.%), while zircon, unidentified clay minerals (probably smectites) and Ti-oxide minerals (Nb-bearing) are the common trace constituents (<1 vol.%). Fluorite and carbonates occur as trace constituents in samples (2) and (3), but are absent in sample (1) (Table 1-I) and generally in the conductive zone at 69-70 m depth. However, major differences characterise the rock textures and quantitative proportions of their major minerals. Sample (1) is extremely porous to

 TABLE 1-II

 Pyrite mineral separates.

			Pyrite separat	es			
Current no.	Sample location	No.	. size (#)	weight (g)	Observations		
1	F1	1.1	80-115	0.05	Pure concentrate of fresh pyrite.		
	69.43 - 69.63	1.2	80-115	1,35	Concentrate of fresh pyrite with minor silicate impurities.		
		1.3	115–170	1,10	Pure concentrate of fresh pyrite.		
2	F 1	2.1	80-115	0.01	Pure concentrate of fresh pyrite.		
	113.65–113.79	2.2	115170	0.02	Pure concentrate of fresh pyrite.		
3	F1(WC126-1A) 125.30 - 125.41	3.1	n.i.	n.i.	Concentrate of "matrix pyrite" prepared by N. Waber from a deep-seated hydrothermal phonolite.		
4	F4 242.57 242.95	4.1	80	0.50	Impure concentrate of fresh pyrite with impurities of silicates and pitchblende from a deep-scated hydrothermal U-mineralisation.		
5	F4 276.15	5.1	- 80	0.50	Pure concentrate of fresh pyrite.		
6	F4	6.1	- 16	0.50	Pure concentrate of fresh, uncoated pyrite.		
	382.49 - 382.63 (383-1A)	6.2	- 16	0.50	Mixed concentrate of coated $<$ uncoated pyrite.		
7	F 4	7.1	- 16	0.50	Pure concentrate of fresh, uncoated pyrite.		
	385.40 - 385.64 (386-1A)	7.2	- 16	0.50	Mixed concentrate of coated $<$ uncoated pyrite.		
8	F4	8.1	16	0.50	Pure concentrate of fresh, uncoated pyrite.		
	394,42 - 394.60 (394-1A?)	8.2	- 16	0.50	Mixed concentrate of coated < uncoated pyrite.		

			Pyrite separat	es	
Current no.	Sample location	No.	size (#)	weight (g)	Observations
9	F4	9.1	80-115	0.04	Pure concentrate of fresh pyrite.
	396.57 - 396.83	9,2	80-115	0.33	Concentrate of fresh pyrite with minor silicate impurities.
		9.3	115-170	0.01	Pure concentrate of fresh pyrite.
		9.4	115-170	0.52	Concentrate of fresh pyrite with minor silicate impurities.
10	F4	10.1	80-115	0.14	Pure concentrate of fresh pyrite.
	407.57 - 407.67	10.2	80-115	6.71	Concentrate of fresh pyrite with minor silicate impurities.
11	F4	11.1	60- 80	0.10	Pure concentrate of fresh pyrite.
	414.10-414.24	11.2	60- 80	2.0	Concentrate of fresh pyrite with minor silicate impurities.
		11.3	80115	0.05	Pure concentrate of fresh pyrite.
		11.4	80115	2.20	Concentrate of fresh pyrite with minor silicate impurities.
		11.5	115-170	0.05	Pure concentrate of fresh pyrite.
		11.6	115-170	2.30	Concentrate of fresh pyrite with minor silicate impurities.
12	U-4(A)	12.1	≤0.5 mm	0.5	Pure concentrate of fine-grained fresh pyrite associated with Mo-mineralisation.
	U-4(B)	12.2	1–3 mm	1.0	Pure concentrate of medium-grained fresh pyrite.
	U-4(D)	12.3	≥8 mm	2.0	Pure concentrate of very coarse-grained fresh pyrite.
13	U-7(E)	13,1	115-170	0.1	Concentrate of very fine-grained fresh pyrite from the rock matrix of a redox front sample.
	U-7(G)	13.2	115-170	0.1	Concentrate of very fine-grained fresh pyrite from the rock matrix of a redox front sample.
14	OUM-102	14.1	n.i.	n.i.	Concentrate of "matrix pyrite" prepared by N. Waber.

•

TARIE 1.11 (contd)

~~~~~

|                             |            |                         | Pyrite separate | s          |                                                                                                                                                                             |
|-----------------------------|------------|-------------------------|-----------------|------------|-----------------------------------------------------------------------------------------------------------------------------------------------------------------------------|
| Current no. Sample location |            | No. size (#) weight (g) |                 | weight (g) | Observations                                                                                                                                                                |
| 15                          | S/N-24     | 15.1                    | ≤3 mm           | 0.5        | Pure concentrate of fresh pyrite from the silicate core of a massive U-nodule.                                                                                              |
|                             |            | 15.2                    | + 30            | 0.5        | Pure concentrate of "pyrite layer" from the pitchblende zone of a massive U-nodule.                                                                                         |
|                             |            | 15.3                    | 30-48           | 0.5        | Idem 15.2, finer grain-size.                                                                                                                                                |
|                             |            | 15.4                    | - 48            | 0.5        | Idem 15.3, finer grain-size.                                                                                                                                                |
|                             |            | 15.5                    | ≤1.5 mm         | 0_5        | Pure concentrate of fresh pyrite from the external cover of a massive U-nodule.                                                                                             |
| 16                          | KU-3       | 16.1                    | ≤1.5 mm         | 0.3        | Pure concentrate of fresh pyrite from the external cover of a massive U-nodule.                                                                                             |
|                             |            | 16.2                    | $\leq$ 1.5 mm   | 0.5        | Pure concentrate of fresh pyrite from the pitchblende zone of a massive U-nodule.                                                                                           |
| 17                          | KU-6       | 17.1                    | ≤ 1.0 mm        | 0.5        | Concentrate of pyrite from the pitchblende zone of a massive U-nodule containing impurities of U-oxides, silicates and minor (?) sulphates from incipient pyrite oxidation. |
| 18                          | VII        | 18.1                    | ≤0.5 mm         | 0.5        | Pure concentrate of fresh pyrite from the silicate core of a massive U-nodule.                                                                                              |
|                             |            | 18.2                    | ≤1.5 mm         | 0.3        | Pure concentrate of fresh pyrite from the external cover of a massive U-nodule.                                                                                             |
|                             |            | 18.3                    | ≤1.5 mm         | 0.5        | Pure concentrate of fresh pyrite from the pitchblende zone of a massive U-nodule.                                                                                           |
| 19                          | 04/02      | 19.1                    | nat. size       | 1.0        | Concentrate of recent sulphates (whitish-colourless flakes and needles) from the reduced side of a U-mineralised redox front.                                               |
| 20                          | <b>M-1</b> | 20.1                    | nat. size       | 1.0        | Concentrate of recent sulphates (bluish-coloured flakes and needles) from a fine-grained reduced phonolite.                                                                 |
| 21                          | U-1A       | 21,1                    | nat. size       | 1.0        | Concentrate of recent, light-yellowish coloured botryoidal sulphates from a reduced breccia.                                                                                |

n.i. = not informed

185

\_

# TABLE 1-III Results of sulphur isotopic analysis.

| Current no. | Sample<br>location        | Pyrite<br>no. | Separate<br>size (#) | Analytical observations                                    | δ <sup>34</sup> S <sup>0</sup> / <sub>00</sub><br>CDT | Textural, genetic comments                                                                                                |
|-------------|---------------------------|---------------|----------------------|------------------------------------------------------------|-------------------------------------------------------|---------------------------------------------------------------------------------------------------------------------------|
| 1           | F1(69.43)<br>F1(70-1C)    | 1.1           | 80-115               | Pure pyrite concentrate                                    | +1.24                                                 | Fresh pyrite from the conductive zone within a very porous hydrothermally altered phonolite                               |
|             |                           | 1.2           | 80-115               | Pyrite concentrate, minor silicate impurities              | + 0.80                                                | Idem                                                                                                                      |
|             |                           | 1.3           | 115–170              | Pure pyrite concentrate                                    | +1.04                                                 | Idem                                                                                                                      |
| 2           | F1(113.65-)<br>F1(114-1A) | 2.1           | 80-115               | Pure pyrite concentrate                                    | -2.30                                                 | Fresh pyrite from a bydrothermalised phonolite;<br>"potassic rock" pyrite                                                 |
|             |                           | 2.2           | 115-170              | Pure pyrite concentrate                                    | +0.36                                                 | idem                                                                                                                      |
| 3           | F1(126-1A)                | 3.1           | n.i.                 | Concentrate of "matrix pyrite"<br>(by N. Waber)            | -0.86                                                 | Idem                                                                                                                      |
| 4           | F4(242.57-)<br>F4(243-1A) | 4.1           | -80                  | Impure concentrate, silicate<br>and pitchblende impurities | in progress                                           | Pyrite from a deep-seated hydrothermal U-mineralisation<br>in breccia matrix; syn-breccia, syn-U-mineralisation<br>pyrite |
| 5           | F4(276.15-)<br>F4(277-1A) | 5.1           | -80                  | Pure pyrite concentrate                                    | -14.77                                                | Fresh, post-breccia(-fracture) pyrite associated with clays                                                               |
| 6           | F4(383-1A)                | 6.1           | -16                  | Pure pyrite concentrate uncoated                           | -3.61                                                 | Fresh, post-breccia(-fracture) pyrite, uncoated                                                                           |
|             |                           | 6.2           | -16                  | Mixed concentrate of coated < uncoated pyrite              | -4,66                                                 | Dark coated, post-breccia (-fracture) pyrite                                                                              |

TABLE 1-III (contd.)

| Current no. | Sample<br>location        | Pyrite<br>no. | Separate<br>size (#) | Analytical observations                                                             | δ <sup>34</sup> S <sup>0</sup> /00<br>CDT | Textural, genetic comments                                              |
|-------------|---------------------------|---------------|----------------------|-------------------------------------------------------------------------------------|-------------------------------------------|-------------------------------------------------------------------------|
| 7           | F4(386-1A)                | 7.1           | -16                  | Pyrite concentrate uncoated (386-1A-1), minor silicate impurities                   | + 3.04                                    | Fresh post-breccia (-fracture) pyrite, uncoated                         |
|             |                           | 7.1.1         | -16                  | Idem, re-run after cleaning                                                         | -2.18                                     | Idem                                                                    |
|             |                           | 7.1.2         | -16                  | Idem, re-run after cleaning                                                         | -2.38                                     | Idem                                                                    |
|             |                           | 7.2           | -16                  | Mixed concentrate of coated < uncoated pyrite (386-1A-2), minor silicate impurities | + 4.60                                    | Dark coated, post-breccia (-fracture) pyrite                            |
|             |                           | 7.2.1         | -16                  | Idem, re-run after cleaning                                                         | +0.46                                     | Idem                                                                    |
|             |                           | 7.3           | -16                  | Mixed concentrate of coated < uncoated pyrite                                       | -2.29                                     | Dark coated, post-breccia (-fracture) pyrite                            |
|             |                           | 7.4           | -16                  | Pure pyrite, concentrate uncoated                                                   | -1.80                                     | Fresh, post-breccia (-fracture) pyrite, uncoated                        |
| 8           | F4(394-1A)                | 8.1           | -16                  | Pure pyrite, concentrate uncoated                                                   | -2,29                                     | Idem                                                                    |
|             |                           | 8.2           | -16                  | Mixed concentrate of coated < uncoated pyrite                                       | -3.31                                     | Dark coated, post-breccia (-fracture) pyrite                            |
| 9           | F4(396.57-)<br>F4(397-1A) | 9.1           | 80–115               | Pure pyrite concentrate                                                             | -0.57                                     | Fresh pyrite from a weakly porous phonolite fragment pre-breccia pyrite |
|             |                           | 9.2           | 80115                | Pyrite concentrate, minor silicate<br>impurities                                    | -0.68                                     | Idem                                                                    |
|             |                           | 9.3           | 115–170              | Pure pyrite concentrate                                                             | -0.83                                     | Idem                                                                    |
|             |                           | 9,4           | 115–170              | Pyrite concentrate, minor silicate impurities                                       | -0.74                                     | Idem                                                                    |

## TABLE 1-III (contd.)

| Current no. | Sample<br>location        | Pyrite<br>no. | Separate<br>size (#) | Analytical observations                          | δ <sup>34</sup> S <sup>0</sup> /00<br>CDT                                 | Textural, genetic comments                                                                                                                            |
|-------------|---------------------------|---------------|----------------------|--------------------------------------------------|---------------------------------------------------------------------------|-------------------------------------------------------------------------------------------------------------------------------------------------------|
| 10          | F4(407.57-)<br>F4(408-1A) |               |                      | -1.67                                            | Fresh pyrite from a strongly porous phonolite fragment pre-breccia pyrite |                                                                                                                                                       |
|             |                           | 10.2          | 80-115               | Pyrite concentrate, minor silicate<br>impurities | -1.55                                                                     | Idem                                                                                                                                                  |
| 11          | F4(414.10-)<br>F4(414-1B) | 11.1          | 6080                 | Pure pyrite concentrate                          | -1.02                                                                     | Fresh pyrite of breccia matrix; syn-breccia pyrite                                                                                                    |
|             |                           | 11.2          | 6080                 | Pyrite concentrate, minor silicate<br>impurities | -1.15                                                                     | Idem                                                                                                                                                  |
|             |                           | 11.3          | 80-115               | Pure pyrite concentrate                          | -1.30                                                                     | Idem                                                                                                                                                  |
|             |                           | 11.4          | 80-115               | Pyrite concentrate, minor silicate<br>impurities | -0.95                                                                     | Idem                                                                                                                                                  |
|             |                           | 11.5          | 115-170              | Pure pyrite concentrate                          | -1.27                                                                     | Idem                                                                                                                                                  |
|             |                           | 11.6          | 115-170              | Pyrite concentrate, minor silicate<br>impurities | -1.13                                                                     | Idem                                                                                                                                                  |
| 12          | U-4(A)                    | 12.1          | ≤0.5 mm              | Pure pyrite concentrate                          | -0.49                                                                     | Fresh fine-grained pyrite from a hydrothermally altered<br>phonolite ("potassic rock") with<br>Mo-mineralisation; advanced argillic decomposition     |
|             | U-4(B)                    | 12.2          | 1–3 mm               | Pure pyrite concentrate                          | -2.40                                                                     | Fresh medium-grained pyrite of hydrothermally altered<br>phonolite ("potassic rock"); advanced argillic<br>decomposition                              |
|             | U-4(D)                    | 12.3          | ≥8 mm                | Pure pyrite concentrate                          | -2.05                                                                     | Fresh coarse-grained pyrite of hydrothermally altered<br>phonolite ("potassic rock"); advanced argillic<br>decomposition with high kaolinite contents |

TABLE 1-III (contd.)

| Current no. | Sample<br>location | Pyrite<br>no. | Separate<br>size (#) | Analytical observations                         | δ <sup>34</sup> S <sup>0</sup> /00<br>CDT | Textural, genetic comments                                                                         |
|-------------|--------------------|---------------|----------------------|-------------------------------------------------|-------------------------------------------|----------------------------------------------------------------------------------------------------|
| 13          | U-7(E)             | 13.1          | 115–170              | Pyrite concentrate, minor silicate impurities   | -0.54                                     | Fresh fine-grained pyrite from the phonolite groundmass<br>of a U-mineralised redox front          |
|             | U-7(G)             | 13.2          | 115–170              | Pyrite concentrate, minor silicate impurities   | -3.63                                     | Idem                                                                                               |
| 14          | OUM-102            | 14.1          | n.i.                 | Concentrate of "matrix pyrite"<br>(by N. Waber) | -3.26                                     | Fresh pyrite from a hydrothermally altered phonolite;<br>"potassic rock" pyrite                    |
| 15          | S/N-24             | 15.1          | ≤3 mm                | Pure pyrite concentrate                         | -8.85                                     | Fresh pyrite from the silicate core of a massive U-nodule mixture of two pyrite generations        |
|             |                    | 15.2          | + 30                 | Pure pyrite concentrate                         | -12.20                                    | Fresh pyrite from a pre-pitchblende "pyrite layer" of a pitchblende zone within a massive U-nodule |
|             |                    | 15.3          | 30-48                | Pure pyrite concentrate                         | -13.31                                    | Idem; 15.2 finer grain-size                                                                        |
|             |                    | 15.4          | -48                  | Pure pyrite concentrate                         | -13.11                                    | Idem; 15.3 finer grain-size                                                                        |
|             |                    | 15.5          | ≤1.5 mm              | Pure pyrite concentrate                         | -8.13                                     | Fresh pyrite from the external silicate cover of a massive U-nodule                                |
| 16          | KU-3               | 16.1          | ≤1.5 mm              | Pure pyrite concentrate                         | -2.20                                     | Fresh pyrite from the external silicate cover of a massive U-nodule                                |
|             |                    | 16.2          | ≤1.5 mm              | Pure pyrite concentrate                         | -2.40                                     | Fresh pyrite from the pitchblende zone of a massive U-nodule                                       |

| Current no. | Sample<br>location | Pyrite<br>no. | Separate<br>size (mm) | Analytical observations                                                                                                  | δ <sup>34</sup> S <sup>0</sup> /∞<br>CDT | Textural, genetic comments                                                                                   |
|-------------|--------------------|---------------|-----------------------|--------------------------------------------------------------------------------------------------------------------------|------------------------------------------|--------------------------------------------------------------------------------------------------------------|
| 17          | KU-6               | 17.1          | ≤1.0                  | Pyrite concentrate with impurities<br>of silicates, pitchblende and<br>possibly minor sulphates from<br>pyrite oxidation | -3.14                                    | Fresh and incipiently oxidised pyrite from the pitch-<br>blende zone of a massive U-nodule                   |
|             |                    | 17.1.1        | ≤1.0                  | Idem; re-run after cleaning                                                                                              | -12.39                                   | Fresh pyrite from the pitchblende zone of a massive<br>U-nodule; syn-pitchblende pyrite                      |
|             |                    | 17.1.2        | ≤1.0                  | Idem 17.1.1; re-run after cleaning                                                                                       | -11.83                                   | Idem 17.1.1; syn-pitchblende pyrite                                                                          |
| 18          | VII                | 18.1.1        | ≤0.5                  | Pure pyrite concentrate; 1st. run                                                                                        | -3.78                                    | Fresh pyrite from the silicate core of a massive U-nodule                                                    |
|             |                    | 18.1.2        | ≤0.5                  | Idem 18.1.1; 2nd. run                                                                                                    | -3.81                                    | Idem 18.1.1                                                                                                  |
|             |                    | 18,2          | ≤1.5                  | Pure pyrite concentrate                                                                                                  | -5.16                                    | Fresh pyrite from the pitchblende zone of a massive U-nodule                                                 |
|             |                    | 18.3          | ≤1.5                  | Pure pyrite concentrate                                                                                                  | -7.25                                    | Fresh pyrite from the external cover of a massive U-nodul                                                    |
| 19          | 04/02              | 19,1          | nat. size             | Concentrate of sulphates                                                                                                 | in progress                              | Recent sulphates: whitish, colourless flakes and<br>needles from a U-mineralised redox front in phonolite    |
| 20          | <b>M-1</b>         | 20.1          | nat. size             | Concentrate of sulphates                                                                                                 | in progress                              | Recent sulphates: bluish-coloured flakes and needles<br>from a fine-grained phonolite with Mo-mineralisation |
| 21          | U-1A               | 21.1          | nat. size             | Concentrate of sulphates                                                                                                 | in progress                              | Recent sulphates: light yellowish-coloured botryoidal masses of breccia                                      |

microcavernous with macroscopically recognisable interconnected open pores (Plate 1:1-1) and is richer in total clay minerals than in alkali feldspars (60:35, in vol.% of total solids); samples (2) and (3) are massive, textured subvolcanic phonolites of only minor microporosity (Plates 1:1-2 and 1:1-3) and higher alkali feldspar than total clay mineral proportions (80:15, in vol.% of total solids).

The pyrites from sample (1) show somewhat larger grain-size variations, ranging from <0.1 to  $\ge 0.5$  mm, and there is a preferential occurrence of the larger pyrites in the open fabric of the sample. Microscopically, the pyrites consist of fresh idiomorphic grains, some intergrown, without any sign of corrosion surface alteration or coatings, indicating equilibrium conditions or perfect metastable preservation in the conductive zone. Geochemical data for sample (1) are lacking, although the general geochemical and mineralogical characteristics of the profile interval included have been established (Waber *et al.*, this report series; Rep. 2) and indicate the possibility of several phases of influence affecting the sample. These include: (1) hydrothermal Zr-REE-U mineralisation, (2) the nearby redox front III (at 66.20 m), and (3) the water-flow in the conductive zone. Three pyrite concentrates of two grain-size fractions and different degrees of purity were obtained from sample (1) (Table 1-II).

Pyrites from samples (2) and (3) are texturally very similar, although of a somewhat finer and more homogeneous grain-size (0.25 mm in diameter) than those of sample (1), and occur evenly disseminated throughout the rock and pore spaces. The pyrites comprise perfectly fresh and mainly idiomorphic grains devoid of any signs of surface alteration, corrosion or coatings. They represent a distinct genetic group formed during the reducing hydrothermal alteration phase of the "potassic rock", which is not related to the uranium mineralisation. This is supported by radioactivity measurements and the chemistry of sample (3), which indicate uranium contents below detection level (Appendix 4). Two pyrite concentrates identified as "matrix pyrite" were obtained from sample (2) and one (by N. Waber) from sample (3) (Table 1-II).

Of more general interest is the occurrence of relict hematite in pyrite and the pyritisation of hematite in samples (2) and (3), indicating that the "potassic rocks" went through an oxidising, hydrothermal alteration phase prior to the reducing hydrothermal alteration and related pyritisation phase.

Samples 4 - 11 (Table 1-I) are drillcore samples from borchole F4 drilled to 415 m (350 m depth) for hydrothermal studies. The rocks intercepted include breccias, phonolites, nepheline syenites and post-breccia fracture mineralisations.

Sample (4) is a reduced breccia with a hydrothermal U-Zr-REE mineralised breccia matrix. In addition, the sample shows at least one event of post-brecciation that intersects the U-mineralisation. The silicate mineralogy of the breccia rock fragments consists mainly of K-rich alkali feldspars, illite/sericite, kaolinite, pyrite and zircon, and the mineralised matrix consists of pitchblende, pyrite, sphalerite, zircons and clay minerals. The post-breccia fractures carry minor pyrite and clay minerals. Ore microscopy indicated the presence of at least three distinct pyrite generations. The oldest are the pre-breccia pyrites that occur in variable amounts and textures in the different rock fragments of the breccia. Next in age are the syn-breccia pyrites (and marcasite) that occur in the breccia matrix and are intimately intergrown with pitchblende, sphalerite, zircon and clay minerals. The youngest are the post-breccia pyrites occurring along the fracture planes that crosscut the breccia matrix, i.e. those which intersect the U-mineralisation.

For the S-isotope studies, it was attempted to separate pyrite concentrates from the hydrothermal syn-breccia U-mineralisation type by selective preparation. However, only one impure concentrate could be obtained (Table 1-II) due to the very intimate intergrowth relationship with the ore. One XRF analysis of the highly mineralised part of the sample, consisting largely of fine-grained breccia and mineralised breccia matrix, is shown in Appendix 4.

Sample (5) contains an open fracture zone in reduced breccia. The fracture walls are argillised, covered by a continuous coating of white clays (mainly kaolinite) and pyritised with single medium-grained (1 - 2 mm sized) idiomorphic crystals. These post-breccia pyrites are fresh, showing no signs of alteration, surface coatings or inclusions. One pure concentrate was prepared (Table 1-II; Plate 1:1-5).

Samples (6), (7) and (8) are similar to sample (5), consisting of pyritised open fractures (of post-breccia origin) crosscutting reduced breccias (samples (6) and (7)) and a reduced nepheline syenite xenolith (sample (8)). In all three cases some mineralogical and textural characteristics of the pyrites differ from sample (5). The pyrites have not formed as individual crystals, but predominantly as a continuous aggregate of pyrite covering the non-argillised fracture planes. Macroscopically the most striking feature is the association of normal-coloured typical pyrites with others of silvery-white metallic appearance, very similar to galena. This abnormal colouration has been attributed to surface alteration or coatings of very fine films. From each of the three samples, two concentrates of coated and uncoated post-breccia (fracture) pyrites were prepared (Table 1-II).

The nature of the coatings and the reason for the abnormal colouration of the pyrite is not known. Even at highest magnifications, no distinct surface material covering or alteration of the pyrites could be recognised. However, some external intergrowths consisting of very fine irregular grains and discontinuous seams of stibnite (tentatively identified) do occur. In addition, all the fracture pyrites of the three samples (nos. 6, 7 and 8) show frequent but very fine inclusions of pyrrhotite (tentatively identified). The absence of such inclusions in any of the previously described samples characterises these fracture pyrites as being of true hydrothermal (mesothermal) origin, most probably belonging to an event different from the "potassic rock"-forming hydrothermal process.

Major and trace element XRF analysis (Appendix 4) of selected parts of the three samples (emphasising the pyritised fractures) failed to furnish any additional information about the nature of the pyrite coatings/surface alterations.

Samples (9), (10) and (11) are from nepheline syenite, phonolite xenoliths and breccia respectively (Plates 1:1-9, 1:1-10 and 1:1-11). Radioactivity measurements show background values (<20 ppm U) for the xenoliths and low values for the breccia (<150 ppm U). The xenoliths furnished concentrations of pre-breccia pyrites and the breccia provided syn-breccia (matrix) pyrites associated with weak hydrothermal U-mineralisation (Table 1-II). Ore microscopy indicated that all the rock samples contained pure pyrites devoid of inclusions and/or alterations.

Samples (12), (13) and (14) (Table 1-I) are from surface exposures. Sample (12) consists of a strongly hydrothermally altered, extremely porous/cavernous phonolite, partly argillised and non-mineralised. Pyrites range from very fine-grained to very coarse (from <0.1 to >15.0 mm); the finer-grained pyrites predominate in the rock, the coarse and very coarse are commonly found in the pores/caverns resulting from hydrothermal leaching/dissolution. Three pure concentrates were obtained: a) fine-grained pyrites (<0.5 mm), extracted from dark-grey, almost black-coloured phonolite (in argillic decomposition) with Mo-mineralisation, b) medium-grained pyrites (1-3 mm) from medium grey-coloured argillic phonolites, and c) very coarse-grained pyrites (>8 mm) from pores/caverns associated with white kaolinite clays (Table 1-II). All these pyrites comprise freshly preserved idiomorphic crystals microscopically free from inclusions and/or surface alterations.

Sample (13) is from a strongly U-mineralised redox front hosted by a fine-grained phonolite containing frequent pitchblende nodules measuring a few millimetres to about 1.5 cm in diameter (Plate 1:1-12). Sample separates were attempted of pyrite concentrates from the hydrothermally altered reduced rock matrix and from selectively

prepared/extracted pitchblende nodules. However, only the former was successful (Table 1-II). The redox front-related pitchblende nodules were too small and, in spite of their pyrite enrichment, were too poor to obtain reliable concentrates when compared to the enclosing reduced phonolite (Plate 1:1-13).

Sample (14) is a pyrite concentrate collected and prepared by N. Waber, Univ. Bern, and identified as "matrix pyrite" (Table 1-II), i.e. from a reduced non-U-mineralised "potassic rock" portion.

Samples (15), (16), (17) and (18) (Table 1-I) are massive pitchblende nodules from the Urânio do Brasil collections. Particular attention was given to them since they contain various pyrite generations with distinct growth and structural zones. Some information about the processes involved in the formation of the massive nodules was expected.

Sample (15) is a massive nodule about 10 cm in diameter (Plate 1:1-14). The form of the nodule is suboval-irregular and three major growth and structural zones can be distinguished: (1) a white silicate core, (2) the main black nodule-forming pitchblende zone, and (3) a fine external white silicate-rich shell. Pyrites were selectively extracted from all three zones.

The silicate core consists of common silicates and other minor minerals such as Ti-oxides and pyrite from the reduced phonolites and nepheline syenites of the mine (but in a somewhat more advanced stage of argillic alteration). Fluorite and carbonates were not observed. The silicate core of the nodule is interpreted as being a remnant of hydrothermally altered potassic country rock that was included, isolated and effectively protected from oxidation/dissolution by the surrounding nodule-forming massive pitchblende zone. Two pyrite generations could be distinguished in the core: a) fine-grained, older pyrites of idiomorphic and, in some cases, somewhat rounded forms due to incipient corrosion (of max. dimensions <0.4 mm), and b) younger medium- to coarse-grained pyrites (of dimensions ranging between 1-3 mm). The coarser pyrites occur preferentially as irregular aggregates and clusters near the interface of the core with the pitchblende zone and contain inclusions of the fine-grained pyrites. The fine-grained pyrites (first generation) are considered normal hydrothermal constituents of the silicate core-forming potassic rock; the coarser-grained younger pyrites also present in aggregates and clusters (second generation) are either reprecipitated minerals resulting from contractive growth of the nodule or products of a second post-hydrothermal, but pre-nodule-forming, pyritisation process. This is discussed later. Due to the separation techniques employed, only one mixed pyrite concentrate (containing first and second generation pyrites) could be obtained from the silicate core (Table 1-II).

In the pitchblende nodule-forming main zone there occur three pyrite generations. The oldest consists, as in the silicate core, of fine-grained idiomorphic or slightly corroded grains (of max. dimensions <0.4 mm) which occur with similar random disseminated frequency throughout the pitchblende zone. These pyrites are older than the pitchblende and were incorporated from the rock in the course of the nodule growth and pitchblende precipitation, at the (partial) expense of silicate mineral replacement.

The next pyrite generation in age is fine- to medium-grained in the size range 0.5 – 2.0 mm. They occur concentrated in a layer parallel/subparallel to the first (fine-grained) pyrite generation, but are older than the pitchblende, as indicated by the inclusion of first generation pyrites and the lack of pitchblende inclusions. The textural evidence does not support a hydrothermal origin for these second generation pyrites, indicating instead formation in the reduced rock (post-hydrothermally) related to a water table, but earlier than the redox front-related U-mineralisation and the massive U-nodule formation. This pyrite generation was selectively extracted and prepared in three pure concentrates of different grain-sizes (Table 1-II).

The third pyrite generation from the massive pitchblende zone is less frequent and less well-defined. It is fine- to medium-grained and randomly disseminated throughout the pitchblende zone. Some of the coarser-grained varieties include fine-grained, partially corroded pyrites of the first generation, sometimes surrounded by fine pitchblende seams, whilst others may contain only fine pitchblende inclusions. Texturally, it becomes evident that the third pyrite generation is subsequent to the former two. It grew coevally with pitchblende precipitation, and was subsequently outlasted by the latter. However, this pyrite generation could not be separated due to low total contents in nodule S/N-24.

It is interesting to note that, in the massive pitchblende zone, greenockite (CdS) occurs as an additional trace constituent. Its mineralogical frequency (even if only a trace mineral), however, accounts for high Cd geochemical anomalies in the pitchblende zone of the nodule.

An external, fine silicate-rich shell coats the massive pitchblende zone. Microscopic and XRD studies have revealed the presence of all the main potassic rock-forming minerals in this shell, including quite an abundance of fine- to medium-grained pyrites. Quantitative mineralogical estimates were not possible, however, since only relicts of the silicate shell are preserved in the sample (Plate 1:1-14). Pyrites from the shell were extracted in one pure concentrate (Table 1-II) of original fine to medium grain-sizes

(<0.5-1.5 mm). This concentrate is interpreted genetically as most probably containing a mixture of all the pyrite generations existing in the pitchblende zone. They were enriched in the residual silicate shell due to the external selective dissolution of the massive pitchblende zone during the processes of contractive growth of the nodule.

Samples (16), (17) and (18) are also of massive pitchblende nodules and show, in general, similar growth zones, structuring, mineralogy and pyrite generations to sample (15). Differences concern the size dimensions of the nodules (Plate 1:1-15 and 1:1-16) and the fact that none show any sign of a layered pyrite concentration equivalent to the second pyrite generation of the massive pitchblende zone and sample (15). Various pyrite concentrates were obtained from these nodules (Table 1-II).

Samples (19), (20) and (21) (Table 1-I) are of recent sulphates formed by the oxidation of sulphides in the reduced hydrothermally altered rocks of the open pit since excavations exposed the fresh rock to the atmosphere. In the non- (or less) disturbed underground levels represented by the drillcores (unsaturated and saturated groundwater horizons), such sulphates were not found. Sulphates tend to form as acicular or platy crystals in clusters and coatings, or as dense botryoidal masses (Table 1-I; Plates 1:1-17 and 1:1-18) along rock fracture surfaces protected from water-flow. There exist different colour and textural varieties, mostly due to the presence of different minor elements (e.g. Mo, U etc). Three were sampled for XRD and S-isotope analysis (Tables 1-I, 1-II; Plates 1:1-17 and 1:1-18). These samples were included to obtain information about the character and possible influence of (incipient) stages of recent oxidic weathering on the reduced, hydrothermally altered rock of the mine, particularly with respect to the pyrites.

#### 3.2. Sulphur isotopes

The sulphur isotopic signatures of the above-described pyrite and sulphate concentrates were analysed at SURRC. Some analyses (nos. 4, 19, 20 and 21) are still in progress and the details will be presented later. The isotopic data are presented in Table 1-III; the analytical error is  $\pm 0.2^{\circ}/_{\infty}$  (1).

The F1 samples/pyrite concentrates show no systematic variation with depth or with grain-size; they lie within a quite narrow compositional interval ranging from -2.30 to  $+1.24 \ 8^{34}S^{\circ}/_{\infty}$  (Table 1-IV). Any major influence of the conductive zone upon the S-isotope compositions of the contained pyrites (concentrate nos. 1.1 - 1.3), when compared to their equivalents within the deep-seated hydrothermally altered ("potassic

rock") phonolites (concentrate nos. 2.1, 2.2, 3.1), is not recognisable. However, a tendency to somewhat heavier S-compositions can be identified.

| Sample | Depth             | Separate    |          | δ <sup>34</sup> S <sup>0</sup> /00 | Observations                                                               |  |
|--------|-------------------|-------------|----------|------------------------------------|----------------------------------------------------------------------------|--|
| no.    | (m)               | <b>п</b> О. | size (#) | CDT                                |                                                                            |  |
| 1      | 69.43-<br>69.63   | 1,1         | 80-115   | +1.24                              | Pyrites from the conductive zone<br>in hydrothermally altered<br>phonolite |  |
|        |                   | 1.2         | 80-115   | +0.80                              |                                                                            |  |
|        |                   | 1.3         | 115-170  | + 1.04                             |                                                                            |  |
| 2      | 113.65-           | 2.1         | 80-115   | -2,30                              | Deep hydrothermal pyrites                                                  |  |
|        | 113.79            | 2.2         | 115-170  | +0.36                              |                                                                            |  |
| 3      | 125.30-<br>125.41 | 3.1         | n.i.     | -0.86                              | Idem                                                                       |  |

| Isotope compositions of | F1 pyrites. |
|-------------------------|-------------|

TADIE 1 137

The F4 samples/pyrite concentrates are shown in Table 1-V. No depth- or grain-size-dependence could be observed and the analytical data were therefore arranged according to the three textural/genetic groups of pre-breccia, syn-breccia and post-breccia (fracture pyrites).

The pre- and syn-breccia pyrites (Table 1-V, samples 9, 10, 11) all lie within a very narrow range of S-compositions (-1.67 to -0.57  $\delta^{34}$ S°/<sub>∞</sub>).

The post-breccia pyrites scatter considerably more (Table 1-V; samples 5-8) and can be subdivided into two paragenetic groups represented by samples (6), (7) and (8) and by sample (5). The first paragenetic group is characterised by the association of fresh and coated pyrites with post-breccia fractures devoid of any white (kaolinitic) clay cover. Macroscopically, the colour of the coated pyrites is dark-silver, very similar to galena which was recorded during drillcore logging and sampling of F4 (Plates 1:1-6, 1:1-7 and 1:1-8). During preparation of the pyrite separates it became clear that the minerals considered to be galena (of a hydrothermal pyrite-galena association, i.e. different from the common "potassic rock" hydrothermal association) were just surface-coated pyrites or, more generally, pyrites with surface alteration. Identification of these surface coatings and alterations was unsuccessful, although some other particularities became apparent, such as the occurrence of trace amounts of very fine-grained stibnite (intergrown with

### TABLE 1-V

Isotope compositions of F4 pyrites.

| Sample      | Depth           | Se    | parate   | δ <sup>34</sup> S <sup>0</sup> /00 | Observations                                                       |  |
|-------------|-----------------|-------|----------|------------------------------------|--------------------------------------------------------------------|--|
| Current no. | (m)             | ло.   | size (#) | CDT                                |                                                                    |  |
| 9           | 396.57 ~ 396.83 | 9,1   | 80-115   | -0.57                              | Pre-breccia pyrites                                                |  |
|             | 570107 - 570105 | 9.2   | 80-115   | -0.68                              | Idem                                                               |  |
|             |                 | 9.3   | 115-170  | -0.83                              | Idem                                                               |  |
|             |                 | 9.4   | 115-170  | -0.74                              | Idem                                                               |  |
| 10          | 407.57 ~ 407.67 | 10.1  | 80-115   | -1.67                              | Idem                                                               |  |
| 10          | 407.57 ~ 407.07 | 10.2  | 80-115   | -1.55                              | Idem                                                               |  |
| 11          | 414.10 ~ 414.24 | 11.1  | 6080     | -1.02                              | Syn-breccia pyrites                                                |  |
| 4.          | 11.1.0          | 11.2  | 6080     | -1.15                              | Idem                                                               |  |
|             |                 | 11.3  | 80-115   | -1.30                              | Idem                                                               |  |
|             |                 | 11.4  | 80-115   | -0.95                              | Idem                                                               |  |
|             |                 | 11.5  | 115-170  | -1.27                              | Idem                                                               |  |
|             |                 | 11.6  | 115-170  | -1.13                              | Idem                                                               |  |
| 7           | 385.40 - 385.64 | 7.1   | -16      | +3.04                              | Post-breccia pyrite;                                               |  |
|             |                 |       |          |                                    | fresh, impure concentrate                                          |  |
|             |                 | 7.1.1 | -16      | -2.18                              | Idem; cleaned concentrate                                          |  |
|             |                 | 7.1.2 | -16      | -2.38                              | Idem; cleaned concentrate                                          |  |
|             |                 | 7.2   | -16      | + 4.60                             | Post-breccia pyrite; coated<br>impure concentrate                  |  |
|             |                 | 7.2.1 | -16      | +0.46                              | Idem; cleaned concentrate                                          |  |
|             |                 | 7.3   | -16      | -2.29                              | Post-breccia pyrite; coate                                         |  |
|             |                 | 7.4   | -16      | -1.80                              | Post-breccia pyrite; fresh                                         |  |
| 8           | 394.42 - 394.60 | 8.1   | -16      | -2.29                              | Post-breccia pyrite; fresh                                         |  |
|             |                 | 8.2   | -16      | -3.31                              | Post-breccia pyrite; coater                                        |  |
| 6           | 382.49 382.63   | 6.1   | -16      | -3.61                              | Post-breccia pyrite; fresh                                         |  |
|             |                 | 6.2   | -16      | -4.66                              | Post-breccia pyrite; coate                                         |  |
| 5           | 276.15          | 5,1   | -80      | -14.77                             | Post-breccia pyrite; fresh<br>associated with (kaolinite)<br>clays |  |

the pyrites) and of equally tiny, but quite frequent inclusions of pyrrhotite in the pyrites. Both observations set this group of pyrites distinctly apart from all the others.

The S-isotope compositions of most of the associated fresh and coated pyrites vary from -4.66 to -1.80 8<sup>34</sup>S<sup>9</sup>/<sub>∞</sub> (Table 1-V; separate 6.1; 6.2; 7.3; 7.4; 8.1 and 8.2), with the coated pyrites always being lighter than their fresh associates; an exception is represented by separates 7.1 and 7.2 (Table 1-V). These were the first impure separates obtained, representing a pair of associated fresh and coated pyrites. Preliminary analysis of these resulted in the heaviest S-compositions of all, respectively +3.04 and +4.60  $\delta^{34}S^{\circ}/_{\infty}$ , the heavier sulphur occurring in the coated pyrites. The analyses were re-run after additional cleaning of the remaining parts of the impure concentrates. This resulted in the extraction of pure pyrites of both fresh and coated original concentrates. The re-runs of the two cleaned fractions obtained from the original impure concentrate of fresh pyrites (Table 1-V; separate 7.1) yielded  $\delta^{34}$ S values of 2.18%, and -2.38% respectively (Table 1-V; separates 7.1.1 and 7.1.2), thus being in the range of the other fresh post-breccia pyrites of this paragenetic group. The cleaned fraction obtained from the original (impure) concentrate of coated pyrites (Table 1-V; separate 7.2), however, resulted in a  $\delta^{34}$ S value of  $+0.46^{\circ}/_{\infty}$  (Table 1-V, separate 7.2.1), thus confirming a heavier S-composition than that of the fresh associates and the heaviest of all of the post-breccia pyrites of this paragenetic group.

The second paragenetic group of post-breccia pyrites is represented by only one fracture sample containing fresh pyrites associated with white (kaolinitic) clays (Plate 1:1-5). These are microscopically free of inclusions and are not intergrown with other ore minerals. Pure mineral separates were therefore easily obtained. These pyrites yielded  $\delta^{34}$ S values of  $-14.77^{\circ}/_{\infty}$ , thus being of very light S-composition in the context of the previously discussed results.

The surface exposure specimens/pyrite concentrates are shown in Table 1-VI. They all lie within the range of -0.49 to -3.63  $\delta^{34}$ S°/<sub>∞</sub> (CDT) compositions. No S-isotope fractionation related to primary grain-size variations could be observed (Table 1-VI; separates 12.1, 12.2 and 12.3), nor any influence of the mineralised redox fronts (Table 1-VI; separates 13.1 and 13.2). Paragenetic influences are also absent, as shown by local and regional comparisons (Table 1-III). Although pyrite separates 12.1, 12.2 and 12.3 are from closely sampled strongly hydrothermally altered phonolites with cavernous leaching and advanced argillic decomposition, local paragenetic (and grain-size) variations do, however, exist. Separates 13.1 and 13.2 comprise two continuous parts of one large sample of reduced phonolite from a mineralised redox front hosting pitchblende nodules. The pyrites are from the non-mineralised, reduced rock portions,

are similarly fine-grained, and paragenetic differences between the two rock portions are non-existent. Separate (14) was collected independently and prepared by N. Waber and consists of hydrothermal pyrites from an additional "potassic rock" surface exposure specimen. In spite of the local and regional paragenetic differences, the S-isotope variations fall within the same range (Table 1-VI).

#### TABLE 1-VI

| <b>7</b>    |                   | 1 1         |            |              |                      |
|-------------|-------------------|-------------|------------|--------------|----------------------|
| ICOLONA COM | macifianc at home | i cnaman    | tartifor 1 | TAMA CILETON | 26511207 BVTDAC1120C |
|             | positions of hand | 1 abcolutou | DATICAL    | uum sunai    | C CADURALICO.        |
| <b>_</b>    |                   |             | F          |              |                      |

| Sample     | Sampi   | le         | S    | eparate  | 8 <sup>34</sup> S <sup>0</sup> /00 | Observations                                                     |  |
|------------|---------|------------|------|----------|------------------------------------|------------------------------------------------------------------|--|
| <u>no,</u> | code    | location   | øq.  | size     | CDT                                |                                                                  |  |
| 12         | U-4(A)  | near 9-1RH | 12,1 | < 0.5 mm | -0.49                              | Hydrothermal fine-<br>grained pyrite                             |  |
|            | U-4(B)  | idem       | 12.2 | 1-3 mm   | -2.40                              | Hydrothermal medium-<br>grained pyrite                           |  |
|            | U-4(D)  | idem       | 12.3 | >8 mm    | -2.05                              | Hydrothermal coarse-<br>grained pyrite                           |  |
| 13         | U-7(E)  | near 8-1KK | 13.1 | 115-170# | -0.54                              | Hydrothermal fine-<br>grained pyrite                             |  |
|            | U-7(G)  | idem       | 13,2 | 115-170# | -3.63                              | Idem                                                             |  |
| 14         | OUM-102 | n.i.       | 14,1 | n,i.     | -3.26                              | Hydrothermal pyrite of<br>reduced phonolite<br>("matrix pyrite") |  |

n.i. = not identified

The pyrites extracted from massive pitchblende nodules are shown in Table 1-VII; these include zonal structures of the nodules and/or the paragenetic positions of the separated pyrite generations. The results are, in general, quite variable, not only within different zones of one individual nodule, but also for equivalent zones of different nodules. However, if one considers the mineralogical-textural evidence regarding formation of the nodules and their pyrite generations, some systematic variations can be established. First, only nodules (15), (17) and (18) will be discussed. The lightest S-isotope compositions occur in those pyrites from the nodule-forming pitchblende zones containing the three nodules. Exceptions are represented by the separates 17.1 and 18.2 (Table 1-VII). The former, however, was an impure concentrate and therefore only the two re-runs of its cleaned fractions (nos. 17.1.1 and 17.1.2) seem reliable. The second separate (no. 18.2; Table 1-VII) consists of a mixture of two pyrite generations: an older one of pre-pitchblende, hydrothermal origin (of heavier isotope composition),

|    |        | Sep                      | arate                   |                  | Ze                         | ones of nodu                    | les              |                   |                                                                              |
|----|--------|--------------------------|-------------------------|------------------|----------------------------|---------------------------------|------------------|-------------------|------------------------------------------------------------------------------|
| -  | -      | по.                      | size                    | Silicate<br>core | P<br>pre-pitchblende       | itchblendezo<br>syn-pitchblende | n e<br>undefined | Silicate<br>shell | Observations                                                                 |
| 15 | S/N-24 | 15.1                     | ≤3 mm                   | -8.85            |                            |                                 |                  |                   | Mixture of two pyrite generations                                            |
|    |        | 15.2<br>15.3<br>15.4     | +30#<br>30-48#<br>-48#  |                  | -12.20<br>-13.31<br>-13.11 |                                 |                  |                   | "Pyrite layer"<br>Idem 15.2, finer grain-size<br>Idem 15.3, finer grain-size |
|    |        | 15.5                     | ≤1.5 mm                 |                  |                            |                                 |                  | -8.13             | -                                                                            |
| 16 | KU-3   | 16.1                     | ≤1.5 mm                 |                  |                            |                                 |                  | -2.20             | Pyrite poor, small nodule                                                    |
|    |        | 16.2                     | ≤1.5 mm                 |                  |                            |                                 | -2.40            |                   | Idem 16.1                                                                    |
| 17 | KU-6   | 17.1<br>17.1.1<br>17.1.2 | ≤1 mm<br>≤1 mm<br>≤1 mm |                  |                            | -3.14<br>-12,39<br>-11.83       |                  |                   | Impure concentrate<br>Idem 17.1, re-run after cleaning<br>Idem 17.1.1        |
| 18 | VII    | 18.1.1<br>18.1.2         | ≤0.5 mm<br>≤0.5 mm      | -3.78<br>-3.81   |                            |                                 |                  |                   | -                                                                            |
|    |        | 18.2<br>18.3             | ≤1.5 mm<br>≤1.5 mm      |                  |                            |                                 | -5.16            | -7.25             | Mixture of two pyrite generations                                            |

# TABLE 1-VII Sulphur isotope compositions of pyrites from the massive pitchblende nodules.

and a younger one, syngenetic with the pitchblende nodule-forming processes (isotopically lighter). The two generations could be identified microscopically, but separation was not possible. Thus, the lightest S-isotope compositions seem restricted to low-temperature pyrites, independent of their origin, which can be either fossil water-table-related (i.e. pre-pitchblende, but distinctly post-hydrothermal as inferred in the case of the "pyrite layer" pyrites of separates 15.1, 15.3 and 15.4 (Table 1-VII)), or syn-pitchblende, related to the main nodule-forming process (separates 17.1.1 and 17.1.2; Table 1-VII).

Heaviest S-isotope compositions occur in those pyrites separated from the silicate core of nodule VII (18.1.1 and 18.1.2; Table 1-VII). These are typically fine-grained, sometimes slightly corroded hydrothermal pyrites. The composition of separate 15.1 pyrites from the silicate core of nodule S/N-24 (Table 1-VII; Plate 1:1-14) refers to a mixture of pre-pitchblende hydrothermal pyrite and of low-temperature post-hydrothermal pyrite.

The nature and genesis of the external silicate shell of the nodules could not be studied in greater detail, mainly for two reasons: a) nodules in their original genetic environment were not found, and b) the samples studied from the Urânio do Brasil collections contain only relict portions of the external silicate shells. Pyrite abundances in the silicate shell are similar to the inner pitchblende zones of the respective nodules (with the exception of the "pyrite layer" of sample S/N-24, Plate 1:1-14; Table 1-VII) and the major silicate composition is similar to the silicate cores of the nodules. These pyrites seem best explained as remnants from selective pitchblende dissolution during the processes of contractive growth of the nodules. In this case their isotope composition should be variable, depending on the relative proportions of hydrothermal and low-temperature pyrites present in the analysed mineral separate. This appears to be supported in the case of pyrites 15.5 and 18.3 (Table 1-VII).

Sample KU-3 (no. 16, Table 1-VII) does not conform to the above model. It is a generally small, pyrite-poor nodule that was selected for comparative studies because of its less well-developed character. The two analysed pyrite separates, from the external silicate shell and the pitchblende zone, yielded very similar S-isotope values (within the 1 analytical error limit), these being the heaviest of all compositions obtained from the massive nodule pyrites and indistinguishable from the main hydrothermal pyrites (Table 1-VII, no. 16, separates 16.1 and 16.2).

Analyses of samples of (4), (19), (20) and (21) (Tables 1-I, 1-II and 1-III) are still in progress. They refer to pyrites of deep-seated hydrothermal U-mineralisation origin (no. 4), and to sulphates resulting from recent sulphide oxidation (nos. 19-21).

#### 4. Conclusions and summary

Pyrites from the reduced phonolites and nepheline syenites, breccias, redox front samples and massive pitchblende nodules can be classified mineralogically and texturally into hydrothermal (=high-temperature) and low-temperature pyrites. Hydrothermal pyrites occur in the F1 and F4 drillcore samples and in surface open pit hand specimens. The F4 samples can be subdivided into pre-breccia, syn-breccia and post-breccia (hydrothermal) pyrites. The S-isotope compositions of all the hydrothermal pyrites lie within a quite narrow interval ranging from +1.24 to -3.63  $\delta^{34}$ S°/ $_{\infty}$  (CDT), consistent with an origin from upper mantle-derived (mafic) magmas/rocks. Interestingly, this is also the typical compositional range of sulphides from porphyry copper deposits.

Most hydrothermal pyrites can, doubtlessly, be attributed to the "potassic rock"-forming hydrothermal process associated with Zr-REE-Mo-U – mineralisations that characterise the mine. However, some of the post-breccia hydrothermal pyrites in particular, for instance the association of fresh and dark coated pyrites (Tables 1-III, 1-V; samples 6, 7 and 8), may represent a distinct, younger hydrothermal event, as indicated by the mineralogical/paragenetic character of the pyrites.

Low-temperature (post-hydrothermal) pyrites occur only in the massive pitchblende nodules which could be separated from the pitchblende zones. These pyrites show the lightest S-isotope compositions (below -10  $\delta^{34}$ S°/<sub>∞</sub> (CDT)), probably suggesting biological reworking of sulphur during the development of pitchblende concentration related to water-table formation (Tables 1-III and 1-IV; pyrite separates 15.2 – 15.4; 17.1.1 and 17.1.2). The core and external silicate zones of the pitchblende nodules commonly contain non-separable associations of hydrothermal and low-temperature pyrites present in variable proportions, but always of heavier S-isotope compositions than the typical low-temperature pyrites.

The isotopically lightest pyrites, apart from the low-temperature pyrites from the pitchblende nodules, were found in one F4 sample from a deep-seated post-breccia fracture (Tables 1-III, 1-V; sample 5). The association of these pyrites with kaolinite, and the lack of other associated and included sulphides, distinguishes them paragenetically from the typical post-breccia hydrothermal pyrites (Tables 1-III, 1-V), indicating the possibility of a low-temperature origin together with deep fracture circulation and reprecipitation of biologically reworked sulphur. The influence of: a) a conductive zone (Tables 1-III, 1-IV; sample 1), and b) of a U-mineralised redox front at a few cm distance (Tables 1-III, sample 13) on the S-isotope composition of the pre-existent hydrothermal pyrites could not be characterised.

Analyses of pyrites from deep-seated, hydrothermal, higher U-grade mineralisations (Tables 1-I - 1-III, sample 4) and of recent sulphates (Tables 1-I - 1-III, samples 19-21) are still in progress and results will be forthcoming in due course.

204

,

# Appendix 1:1

# PLATES 1:1-1 - 1:1-18



PLATE 1:1-1. Reduced medium- to coarse-grained hypabyssal phonolite from a conductive zone. Note open porosities and white clays. The rock is rich in pyrite. Pyrites are of max. grain-size ~0.5 mm and occur disseminated throughout the rocks and in the pores (sample 1; F1/69.43 – 69.63 m).



PLATE 1:1-2. Reduced porphyritic phonolite. Pyrites of mean grain-size ~0.25 mm occur finely disseminated throughout the rock and in the subordinate micropores (sample 2; F1/113.65 – 113.79 m).



PLATE 1:1-3. Reduced subvolcanic phonolite with minor nepheline syenite pegmatoids of minor microporosity. Pyrites of mean grain-size ~0.25 mm are finely disseminated throughout the rock and in the pores. The analysed pyrite concentrate was separated by N. Waber (Univ. Bern) and identified as "matrix pyrite" (sample 3; F1/125.30 – 125.41 m).




PLATE 1:1-4. Reduced breccia with hydrothermal Zr (-REE)-U-pyrite (-sulphides) mineralisation (black-coloured circles) disrupted by post-breccia fracturing. Pyrites are microcrystalline and aggregated with other ore minerals. Incipient recent light-grey sulphate and bluish secondary Mo-mineral/ilsemannite alteration products [e.g. enclosed by 50 cps-circles (sample 4; F4/242.57 – 242.95 m; 243-1A; scale: circle  $\emptyset = 27$  mm)] are also present.



PLATE 1:1-5. Pyritised and argillised (white kaolinite clays) post-breccia fracture in reduced breccia (sample 5; F4/276.15 m).



PLATE 1:1-6. Post-breccia fractures (circle) and pores from a nepheline syenite fragment in reduced breccia mineralised with fresh-yellow and silver-grey (galena-like material) coated pyrites (sample 6; F4/382.49 – 382.63 m; 383-1A; scale: circle  $\emptyset = 27$  mm).



PLATE 1:1-7. Post-breccia fracture (in reduced breccia) mineralised with silvery-grey coated and uncoated pyrites and minor white clays (sample 7; F4/385.40 – 385.64 m; 386-1A; 2.5 x nat. size).



PLATE 1:1-8. Post-breccia fracture (in reduced nepheline syenite xenolith) mineralised with silvery-grey coated and uncoated pyrites (sample 8; F4/394.42 – 394.60 m; 394-1A (?); 2.5 x nat. size).



PLATE 1:1-9. Reduced transitional phonolite to nepheline syenite xenolith of breccia, very weakly microporous and non-fractured with finely disseminated pyritisation (max. dimensions of pyrites  $\leq 0.3$  mm) and argillised (sample 9; F4/396.57 – 396.83 m).



PLATE 1:1-10. Reduced, strongly porous and pyritised medium-grained phonolite xenolith (of breccia). Pyrite grain-sizes are around 1.0 mm (sample 10; F4/407.57 – 407.67 m).




PLATE 1:1-11. Reduced, strongly pyritised breccia matrix in clast-supported breccia. Note microporosity of breccia matrix. The syn-breccia matrix pyrites are fine-grained and around 0.2 mm in size (sample 11; F4/414.10 – 414.24 m).




PLATE 1:1-12. Hand specimen of U-mineralised redox front in fine-grained phonolite. Note white versus light-grey (with darker nodules) coloured front of total pitchblende dissolution and white versus yellow-brown front of HFO (hydrous ferric oxides, mainly limonite) precipitation. Pyrites were selectively extracted from the fine-grained reduced phonolite avoiding the pitchblende nodules (sample 13; about 1.6 x nat. size).

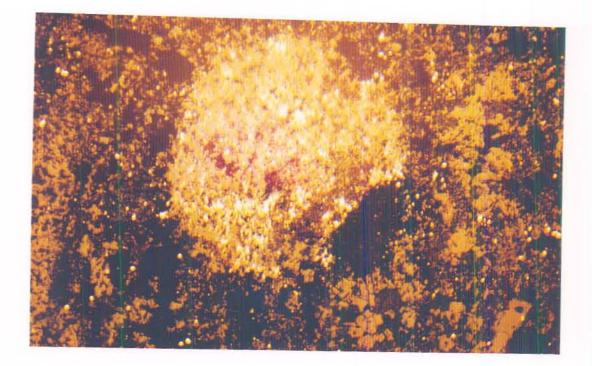


PLATE 1:1-13. Low magnification reflected light micro-photograph of a pitchblende nodule from a mineralised redox front in fine-grained (reduced) phonolite. The rounded nodule (light-grey; dense material in the centre) has a natural size  $\emptyset$  of around 2.5 mm and consists of cryptocrystalline pitchblende impregnated in the highly porous silicate rock matrix (silicates are medium-grey coloured; porosities almost black). Fine-grained pyrites (white coloured regular microcrystals of high reflectivity and natural grain-size between 0.01 - 0.05 mm) occur in small amounts regularly disseminated throughout the rock. In the pitchblende nodule the pyrites are highly concentrated and coarse in size when compared to the rock. This illustrates the presence of a second, additional pyrite generation, exclusively associated with the U-nodule formation.



PLATE 1:1-14. Massive pitchblende nodule showing the silicate core (whitish) surrounded by the main pitchblende zone (black) and a discontinuous external silicate shell (whitish). The pitchblende zone contains, in the upper part of the photograph, a layer of pyrite (yellowish) of post-hydrothermal and pre-pitchblende origin. Coarse pyrites of syn- pitchblende origin (sample 15; S/N-24) are disseminated throughout the pitchblende zone.



PLATE 1:1-15. Massive pitchblende nodule with silicate core (white) and massive pitchblende zone containing disseminated medium-grained pyrites (sizes Ø: 0.5 – 1.5 mm) of syn-pitchblende origin. Lower right-hand corner of nodule is shown in more detail in Plate 1:1-16 (sample 18; VII; about 1.7 x nat. size).



PLATE 1:1-16. Detail of massive pitchblende nodule VII (Plate 1:1-15) showing syn-pitchblende pyrites within the massive pitchblende zone (sample 18; VII; about 3.4 x nat. size).



PLATE 1:1-17. Recent sulphates (colourless-whitish needles) from the reduced side of the mineralised redox front hosted by pseudoleucite phonolite. Note parts of two pitchblende nodules (black) of  $\emptyset \sim 5$  mm and  $\sim 12$  mm respectively cut off by the lower limit of the photograph (sample 19; 04/02).




PLATE 1:1-18. Recent sulphates (bluish-whitish needles and dense mass) from a strongly pyritised phonolite (sample 20; M-1).

### Appendix 2

### Selective phase extraction analyses on four rock samples from the Osamu Utsumi mine site, Poços de Caldas, Brazil.

# Contents

|        |                         | page |
|--------|-------------------------|------|
| 1.     | Introduction            | 229  |
| 2.     | Method and materials    | 236  |
| 2.1.   | Samples and preparation | 236  |
| 2.2.   | Extractions             | 236  |
| 2.2.1. | Morgan's extraction     | 237  |
| 2.2.2. | TAO                     | 237  |
| 2.2.3. | CDB                     | 237  |
| 2.2.4. | Total digestion         | 238  |
| 3.     | Results and samples     | 238  |
| 4.     | Conclusions             | 244  |
| 5.     | References              | 244  |



### Appendix 2 Selective phase extraction analyses on four rock samples from the Osamu Utsumi mine site, Poços de Caldas, Brazil.

#### R. EDGHILL

Alligator Rivers Analogue Project, Australian Nuclear Science & Technology Organisation, Lucas Heights Research Laboratories, Australia.

### 1. Introduction

Four phase selective reagents were used to extract different adsorbed and mineral phases with associated radionuclides from four rock samples from the Poços de Caldas region. The four extractions undertaken were:

- Morgan's sodium acetate reagent for the removal of species adsorbed onto solids or associated with carbonates.
- Tamm's acid oxalate (TAO) for the extraction of amorphous phases of Si, Al and Fe (such as ferrihydrite).
- Citrate dithionite bicarbonate (CDB) for the extraction of crystalline iron oxides and contained elements.
- Total digestion.

The following are excerpts from Tim Nightingale's MSc Thesis (Mobilisation and Redistribution of Radionuclides during Weathering of a Uranium Ore Body. University of Sydney, Australia (1988)), and explain some of the properties and effects of the phase selective reagents.

#### "2.7.1 Aims of selective phase extraction schemes

Many selective phase extraction schemes have been described in the literature, each one tailored to suit the particular requirements and constraints of the investigation. The diversity not only of schemes but also of different substrates makes intercomparison difficult. Although it is unlikely that any single extraction scheme could be universally accepted as a standard for use on all possible substrates, most schemes tend to concentrate on the distribution of metal species in five general forms:

- (a) Exchangeable metal species.
- (b) Metals associated with carbonates.
- (c) Metals associated with Fe and Mn oxides and oxyhydroxides.
- (d) Organically bound metals,
- (e) Metals in chemically resistant minerals.

#### 2.7.3 Metals adsorbed or associated with carbonates

Most authors choose to follow an extraction of the exchangeable species with one by a reagent that is acidic enough to dissolve carbonate species yet mild enough in its action to leave slightly more acid-soluble minerals (such as amorphous ferric oxyhydroxides) intact. A 1 M sodium acetate solution buffered at pH 5.0 with acetic acid\* is commonly employed for this purpose and was used as early as 1935 by Morgan (1935). Grossman and Millet (1961) reported no change in the organic carbon and free iron concentrations in non-calcareous soil samples after being in contact with this solution for nine weeks. Tessier *et al.* (1979) studied the effectiveness of this reagent in dissolving calcium from the carbonate fraction of marine sediments and found that dissolution was complete after a period of about 4 hours at room temperature. This treatment was also recommended by Nirel *et al.* (1985), Rapin *et al.* (1983) and Förstner *et al.* (1981). In each case it was used as a second treatment within a sequential extraction scheme for the specific purpose of dissolving the carbonate-bound fraction of heavy metal species occurring in polluted sediments. Schwertmann (1979) also recommended it for similar use with clay-containing substrates.

The fact that Morgan's reagent was used for the extraction of heavy metals warrants its possible application for substrates containing uranium, thorium and other actinides. In particular the fact that the solution is slightly acidic and contains acetate, a potentially complexing ion, suggests that it may be more effective in retaining these nuclides in solution than say magnesium chloride solution.

\* For the sake of convenience this will be termed "Morgan's reagent" from hereon.

Tessier *et al.* (1979) reported that the apparent levels of Cu, Ni, Pb and Zn in the carbonate-bound fraction (i.e. in the extract of Morgan's reagent) were well in excess of what was expected for dolomite on the basis of available information on trace metal contents. They proposed that this was due to the incomplete (or negligible) dissolution of specifically adsorbed trace metals by the MgCl solution, the preceding reagent in the extraction scheme. The same considerations may well apply to uranium. Several authors have shown that uranium tends to adsorb very strongly onto the substrate at pH values above 5.0. For example Hsi and Langmuir (1985) demonstrated this using both ferrihydrite and goethite as the substrate. From this point of view Morgan's reagent, which is buffered at pH 5.0, would appear to be an excellent reagent for removing specifically adsorbed uranium, less so for thorium. Furthermore, the tendency of uranium and thorium to form complexes with organic ligands would tend to favour their retention in solution in the presence of acetate. In the present study the use of Morgan's reagent was investigated for the purpose of extracting both the loosely bound 'exchangeable' fraction, that associated with carbonates, and the specifically adsorbed fraction.

#### 2.7.4 Metals associated with Fe and Mn oxides

Oxides of Fe and Mn are known to play an important part in the adsorption of metal species in both soils and sediments. Many authors have chosen to make a distinction between poorly crystalline iron III oxyhydroxides, which give only poorly defined X-ray diffraction (XRD) patterns, and more crystalline iron oxides such as hematite and goethite. The distinction is of particular importance with regard to the much greater surface area of the poorly crystalline oxide. This can impart a high adsorptive capacity and chemical activity to soils and sediments.

The differing effects of 'amorphous' and crystalline iron oxides on soil properties have long been recognised. To give three examples, Schwertmann (1959), Mackenzie (1949) and Taylor (1959) noted the occurrence of the amorphous form although extreme difficulty was encountered in characterising it due to its very low concentration in soils. Chukrov *et al.* (1972) studied a natural ferric oxide sample and were able to characterise it in terms of its X-ray reflections and infra-red adsorption. It was then considered to be an identifiable mineral and given the name 'ferrihydrite'. Schwertmann and Taylor (1977) published electron micrographs of specimens of natural ferrihydrite, showing it to consist of spheres with dimensions of less than 100 nm. Hematite consisted of better defined crystals of similar dimensions while goethite consisted of needles up to 50 nm long. Johnston and Lewis (1983) published a series of electron micrographs detailing the

transformation of synthetic ferrihydrite to hematite. The X-ray reflections corresponding to stages in the transformation were also shown. It could clearly be seen how poorly defined peaks of ferrihydrite gave way to sharp peaks of hematite.

The dissolution of ferrihydrite (this name will be used henceforth) is commonly achieved using a solution of ammonium oxalate buffered with oxalic acid. The use of such a method was reported by Tamm (1922 and 1934) and the reagent will be referred to as 'Tamm's reagent' from hereon. In order to make it more selective towards less crystalline iron oxides and oxyhydroxides, Schwertmann (1964) proposed a modification. It was found that in the absence of light at pH 3 the dissolution of the crystalline oxides was greatly reduced. McKeague and Day (1966) found that 0.2 M ammonium oxalate solution, buffered at pH 3.0 with oxalic acid and also used in the dark, was highly selective towards the 'amorphous' form. They proposed this extraction as an aid in differentiating various classes of soils in relation to their relative contents of 'amorphous' and crystalline iron oxides.

Pawluk (1971) used the same procedure, in the absence of light, to remove traces of 'amorphous' iron oxides for the purpose of enhancing the intensities of the XRD reflections of crystalline oxides. Conversely Pawluk (1972) tested the repeated effect of the Tamm's extraction and found that the second and third treatments were capable of completely dissolving the crystalline oxides goethite and lepidocrocite. Prolonged extraction could remove all traces of these reflections although the treatment decreased the relative intensities of hydrous micas and trioctahedral chlorite (a mineral that features in this study).

Both Chau and Zhou (1983) and Sondag (1981) employed the Tamm's reagent to extract 'amorphous iron oxides' within a sequential extraction scheme in the application of geochemical exploration. Chau and Zhou showed that up to 20% of a synthetically prepared magnetite was dissolved in the Tamm's treatment, demonstrating that the reagent is not entirely selective towards non-crystalline iron oxides. They proposed a 30 minute extraction with a solution of 0.25 M hydroxylamine hydrochloride and 0.24 M HCl at 70°C as the most efficient method of dissolving 'amorphous' iron oxides, showing that it dissolved far less magnetite than the Tamm's reagent.

Le Riche and Weir (1963) and de Endredy (1963) employed the Tamm's reagent in the presence of ultraviolet light to extract the total iron oxide content of soils. They also reported that this method dissolved part of the soil organic content. Sondag (1981) employed the standard Tamm's extraction (i.e. in the dark) to dissolve 'amorphous' iron oxides, then the same reagent in the presence of ultraviolet light to dissolve crystalline oxides. Megumi and Mamuro (1976) used the same method to extract uranium and thorium associated with goethite.

#### 2.7.5 Dissolution of crystalline iron oxides

Dissolution of crystalline iron oxides is normally achieved by a combination of a reducing agent and a complexing agent. The two most frequently used combinations are citrate/dithionite and hydroxylamine hydrochloride/acetic acid.

In early studies of iron oxides their dissolution was achieved by simply reducing the iron III with a solution of sodium dithionite, thereby liberating the more soluble iron II species. This technique was described by Mackenzie (1954) and was later employed by Taylor (1959) and Norrish and Taylor (1961) who used it to study the aluminium content of soil goethites.

Mehra and Jackson (1960) proposed a modification to this procedure whereby sodium citrate was added to the solution as a complexing agent and sodium bicarbonate was employed to buffer it at pH 7.3. Two extractions were performed at 80°C for 15 minutes. Coffin (1961) suggested a variation of this technique whereby the citrate-dithionite solution was buffered at pH 4.75 with citric acid and a single extraction performed at 50°C for 30 minutes. It was reported that no clay minerals other than nontronite (1 layer silicate mineral resembling smectite) were significantly affected by this procedure. It also showed good reproducibility with the Mehra and Jackson reagent with regard to the quantities of iron and aluminium extracted. Holmgren (1967) suggested that the extent of the extraction was dependent more on the amount of citrate present than the pH, and that the maintenance of a high pH helped to prevent the decomposition of dithionite. A single overnight extraction at room temperature was employed and the pH was maintained above 6. Above critical concentrations of dithionite and citrate, no additional iron was dissolved by further addition of these reagents.

#### 2.7.6 Comparative dissolution of 'amorphous' and crystalline oxides

The Mehra and Jackson reagent, which will henceforth be referred to as the CDB reagent (short for citrate-dithionite-bicarbonate), was subsequently used in conjunction with the Tamm's reagent by several authors in order to differentiate between 'amorphous' and crystalline iron oxides in soils. For example Blume and Schwertmann (1969) used the ratio of 'amorphous' to crystalline iron, measured by sequential treatments with the Tamm's and CDB reagents, to study the genesis of soil profiles.

Included in this study was some interpretation of the extractability of both manganese oxides and aluminium.

Arshad et al. (1972) examined the effect of the Tamm's and CDB reagents on a selection of trioctahedral layer silicates and found that the release of cations from these minerals increased with decreasing particle size, becoming significant in the 2  $\mu$ m fraction. This was attributed in part to the exposure of fresh surfaces during grinding. They concluded that the Tamm's extraction removed an appreciable amount of iron and aluminium from trioctahedral layer silicates while the CDB extraction removed a slightly smaller amount. They recommended caution when interpretating the results of extractions on soils containing these minerals.

Dudas and Harward (1971) investigated the effect of the Tamm's and CDB treatments on crystalline and clay mineral components and reported some structural alteration of nontronite but more by the Tamm's reagent than by the CDB. The Tamm's reagent was found to cause little or no structural alteration of biotite and interstratified vermiculite-mica. Pawluk (1972) compared the effects of repeated extractions with the Tamm's and CDB reagents. Crystalline iron oxides were found to be removed after several extractions with the Tamm's reagent. XRD reflections for goethite and lepidocrocite were found to be partially removed after the second Tamm's extraction and completely removed after the third. A single CDB extraction was found to remove nearly all reflections associated with crystalline oxides but they also showed some removal of iron that was more closely associated with clays. It was concluded that a double extraction with the Tamm's reagent and a separate, single extraction with CDB served as a reasonable indicator of the relative amounts of 'amorphous' and total 'free' iron oxide contents respectively. However, some misgivings were expressed regarding the use of the Tamm's reagent to measure absolute quantities of 'amorphous' iron. The method was suggested rather as a more general indicator of the 'amorphous' content.

Schwertmann (1973) commented on the findings of Arshad et al. (1972) and Pawluk (1972). It was pointed out that a single Tamm's extraction, rather than being a quantitative measure of 'amorphous' iron content, offered a general measure of the 'activity' of the iron oxides in a sample (the 'amorphous' oxides imparting a greater activity to the soil) and that it extracted a major part of the organically bound iron. Subsequent extractions would then highlight the 'less activity' component. It was pointed out that the occurrence of trioctahedral layer silicates in soils was the exception rather than the rule, but that the grinding of soils containing such minerals could increase the quantity of CDB-extractable iron due to the dissolution of iron on freshly exposed

surfaces. The important point was also made that the crystal structure of iron oxides comprises a continuum ranging from amorphous to highly crystalline.

Schwertmann (1979) recommended the CDB treatment for use within a sequential extraction scheme for samples containing clay minerals, proposing two successive extractions for samples containing 'well-crystallised' or greater amounts of iron oxides. It was pointed out that considerable amounts of aluminium were commonly found in the extract, which was attributed either to the dissolution of free alumina or to isomorphous substitution of aluminium within natural goethites. The latter was first proposed by Norrish and Taylor (1961).

More recently the CDB treatment has been used by several authors in the study of trace metal speciation in polluted sediments. In such a study the strict selectivity of reagents is generally considered less important than the measurement of a representative portion of the trace metals occurring within each fraction. If such trace metals are prone to adsorption then the ability of the extracting reagent to retain them in solution is also a major concern.

Gupta and Chen (1975) incorporated the CDB treatment within an extraction scheme for harbour sediments while Jenne *et al.* (1974) used it for the removal of metals present in hydrous manganese and iron oxides. Malo (1977) compared the action of the DB reagent on aquatic sediments with that of a half hour extraction with 0.3 <u>M</u> HCl. The HCl extraction produced very similar results with respect to the amounts of trace elements dissolved. It was therefore proposed, owing to its far greater simplicity, as an alternative to the CDB extraction in cases where a large number of analyses were required. Förstner *et al.* (1981) and Tessier *et al.* (1979) expressed some misgivings regarding the practicality of the CDB treatment, claiming that the dithionite reagent was normally contaminated with several common trace elements and that it was impractical for use in conjunction with absorption spectrometry (AAS), owing to the high salt content. Substantial precipitation of trace metals was observed and this was attributed to the formation of insoluble sulphides.

Rendell *et al.* (1980) expressed further caution regarding the CDB treatment, claiming that when applied to the study of sediments there was a misinterpretation of the data. To demonstrate this they measured adsorption of copper, lead and cadmium from 0.1 M sodium citrate solutions and found the degree of adsorption onto a sample of river sediment to be 33,52 and 36% of total element respectively. This result clearly warranted caution when applying the CDB treatment to the study of samples containing uranium and thorium.

Lowson et al. (1986) employed both the Tamm's and CDB treatments within a sequential extraction scheme for the purpose of studying the distribution of uranium and thorium isotopes in mineral phases of a lateritic weathered zone. The Tamm's reagent was used to dissolve 'amorphous' Fe and Al oxides while the CDB treatment removed crystalline oxides. XRD analysis demonstrated that while the Tamm's treatment had no effect on goethite, the CDB treatment appeared to completely dissolve it. Quartz and clay mineral reflections were unaffected by either treatment.

Michel (1984) used a single CDB extraction to measure amount of uranium and thorium associated with secondary phases in isovolumetrically weathered granites. Up to 81% of the total thorium and 23% of total uranium were found to be dissolved in this treatment. Little attention, however, was paid to the selectivity of the extractant. These results, and those of Lowson *et al.*, demonstrated that both elements had appreciable solubility in the CDB reagent. The fact that thorium tends to form stable complexes with oxoligands would tend to favour the use of the Tamm's and CDB reagents. Langmuir and Herman (1980), who extensively reviewed data on thorium complexation behaviour, reported that it formed strong complexes with both oxalate and citrate."

#### 2. Method and materials

#### 2.1. Samples and preparation

Four samples were studied -

| OUM 9-1A  | Oxidised phonolite          | 1324 m a.s.l. |
|-----------|-----------------------------|---------------|
| OUM 26-1A | Oxidised phonolite near RF  | 1356 m a.s.l. |
| OUM 35-1B | Oxidised argillic phonolite | 1364 m a.s.l. |
| OUM 37-1A | Laterite                    | 1372 m a.s.l. |

Approximately 100 g of each was crushed in a tungsten ring grinder to a particle size of about  $<2 \mu m$ .

#### 2.2. Extractions

Four extractions were done on each sample. The whole sample was used for the extractions, as opposed to using the residue from the previous extraction. This was to minimise the risk of contamination through frequent exposure and handling.

Uranium-236 and thorium-229 tracers were used, and were added during the extraction to minimise effects of readsorption of uranium and thorium after dissolution of the host phase.

In the case of the Morgan's, TAO and CDB extractions, the slurry resulting from the extraction period was centrifuged at about 3000 rpm for 10 minutes. The supernatent was then filtered through 0.45  $\mu$ m and collected, while the pellet was washed once with the extraction reagent and twice with distilled water. The washings were collected and added to the supernatent.

#### 2.2.1. Morgan's extraction

Reagent: 1 M sodium acetate, buffered at pH 5.0 with acetic acid.

40 mL of reagent was added to about 1 g (accurately weighed) of sample. The tracers were added and the slurry was shaken for 5 hours, then the solid and solution were separated as described above.

The supernatent was taken to dryness with 8 <u>M</u> nitric acid. The residue was taken up in a minimum volume of 9 <u>M</u> HCl, and put through the normal analytical procedure for uranium and thorium using  $\alpha$ -spectrometry.

#### 2.2.2. TAO

Reagent: 10.9 g/L oxalic acid + 16.1 g/L ammonium oxalate, adjusted to pH 3.0. 40 mL of reagent was added to an accurately weighed mass of about 1 g of sample, the tracers were added, and the slurry was shaken in darkness for 4 hours. The solid and liquid were then separated.

The supernatent was taken to dryness with nitric acid to destroy the oxalate. The residue was taken up in a minimum volume of 9  $\underline{M}$  HCl, and processed normally for thorium and uranium.

#### 2.2.3. CDB

Reagent: Sodium dithionite 1 g, and a solution of trisodium citrate (0.3 M) and sodium hydrogen carbonate (0.2 M) at pH 7.2.

40 mL of reagent was added to about 1 g of sample; <sup>20</sup>Th and <sup>236</sup>U tracers were added. The mixture was heated to about 70°C and stirred for half an hour. The extraction was repeated at least once, until all the iron oxide colouration was removed. Previous attempts at digesting the resulting solution proved futile and resulted in a black tarry residue that was extremely difficult to redissolve. Instead, the solution was refluxed for about two hours in aqua regia by placing a watchglass over the beaker on a hotplate, then made up to an accurate volume with about 3 <u>M</u> HCl. Care was taken to avoid boiling the solution to dryness during the refluxing step and to prevent the tarry residue from forming. No precipitation was observed from the solution since any sulphur compounds arising from residual dithionite had presumably been oxidised to sulphates by the aqua regia.

The supernatent was taken to dryness with 8 <u>M</u> nitric acid. The residue was taken up in a minimum volume of 9 <u>M</u> HCl, and put through the normal analytical procedure for uranium and thorium using  $\alpha$ -spectrometry.

#### 2.2.4. Total digestion

About 0.5 g of sample was accurately weighed into a platinum beaker then HF (40%, 15 mL), perchloric acid (70%, 5 mL) and yield tracer were added. The mixture was evaporated slowly to dryness on a hotplate with extra heat being applied at the final stage to remove traces of perchloric acid. The residue was then dissolved in 6 M HCl. No further processes, such as alkaline fusion, were required to achieve complete dissolution of the samples.

#### 3. Results and samples

The parameters considered here are the <sup>214</sup>U/<sup>230</sup>U and <sup>220</sup>Th/<sup>234</sup>U activity ratios and the concentrations of <sup>218</sup>U and <sup>212</sup>Th in the different phases. Table 2-I gives the data from each separate extraction of the whole sample. Table 2-II shows the same data converted to give the differences between one extraction and the previous one, which is similar to having extracted residues rather than the whole sample. Figures 2-1 to 2-4 show graphically the percentage of uranium extracted, the <sup>234</sup>U/<sup>238</sup>U and <sup>230</sup>Th/<sup>234</sup>U activity ratios, and the percentage of thorium extracted respectively for the four extractions of the four samples.

### TABLE 2-I

Results from selective phase extraction analyses on whole-rock samples.

(Standard deviations in brackets include counting statistics and estimated 2% measurement errors)

|             | 234U/238U     | 230Th/234U    | 238U<br>µg/g | 232Th<br>µg/g | %<br>Total<br>238U | %<br>Total<br>232Th |
|-------------|---------------|---------------|--------------|---------------|--------------------|---------------------|
| OUM 9-1A    |               |               |              |               |                    |                     |
| Morgan's    | 0.758 (0.015) | 0.641 (0.031) | 8.15 (0.21)  | 6.28 (0.37)   | 10.3               | 6.8                 |
| TAO         | 0.785 (0.031) | 0.998 (0.048) | 29.4 (1.2)   | 25.3 (0.9)    | 37.2               | 27.4                |
| CDB         | 1.028 (0.026) | 1.104 (0.046) | 49.7 (1.7)   | 49.1 (2.1)    | 62.9               | 53.2                |
| Total Dig.  | 0.931 (0.042) | 1.168 (0.063) | 79 (4.0)     | 92.4 (3.1)    | 100.0              | 100.0               |
| OUM 26-1A   |               |               |              |               |                    |                     |
| Morgan's    | 0.892 (0.006) | 0.018 (0.002) | 67.9 (2.0)   | 1.05 (0.16)   | 36.7               | 3.7                 |
| TAO         | 0.985 (0.028) | 0.079 (0.004) | 151.2 (7.4)  | 5.8 (0.4)     | 81.7               | 20.1                |
| CDB         | 1.011 (0.016) | 0.151 (0.006) | 180.5 (5.9)  | 17.4 (1.0)    | 97 <i>.</i> 5      | 60.7                |
| Total Dig.  | 1.045 (0.002) | 0.195 (0.013) | 184.9 (10.9) | 28.6 (1.7)    | 100.0              | 100.0               |
| OUM 35-1E   | ;             |               |              |               |                    |                     |
| Morgan's    | 1.154 (0.013) | 0.278 (0.009) | 110.6 (3.0)  | 2.75 (0.21)   | 9.6                | 3.1                 |
| TAO         | 0.987 (0.027) | 0.996 (0.069) | 354.0 (23.8) | 16.3 (1.1)    | 30.8               | 18.1                |
| CDB         | 1.218 (0.015) | 1.111 (0.045) | 485.0 (16.7) | 25.6 (1.5)    | 42.2               | 28.7                |
| Total Dig.  | 1.053 (0.016) | 1.184 (0.056) | 1150 (40)    | 89.8 (6.9)    | 100.0              | 100.0               |
| OUM 37-1A   | L.            |               |              |               |                    |                     |
| Morgan's    | 0.987 (0.019) | 0.193 (0.020) | 8.4 (0.2)    | 6.64 (0.58)   | 13.5               | 5.1                 |
| TAO         | 1.028 (0.052) | 0.553 (0.046) | 16.5 (0.8)   | 27.0 (2.0)    | 26.5               | 20.8                |
| CDB         | 1.143 (0.030) | 1.012 (0.046) | 24.7 (0.8)   | 70.9 (2.8)    | 39.7               | 54.5                |
| 'Total Dig. | 1.008 (0.055) | 1.107 (0.065) | 62.3 (3.4)   | 130.1 (4.2)   | 100.0              | 100.0               |

### TABLE 2-II

Results from selective phase extraction analyses, individual phases.

(Values for each extraction minus the previous extraction, i.e. for the particular phase)

|            | 234U/238U | 230Th/234U | 238U<br>48/8 | <sup>232</sup> Th<br>µ <b>2</b> /2 | %<br>Total<br>238 <sub>U</sub> | %<br>Total<br>23277 |
|------------|-----------|------------|--------------|------------------------------------|--------------------------------|---------------------|
| OUM 9-1A   |           |            |              |                                    |                                |                     |
| Morgan's   | 0.758     | 0.641      | 8,15         | 6.28                               | 10.3                           | 6.8                 |
| TAO        | 0.795     | 1.129      | 21.2         | 19.0                               | 26.8                           | 20.6                |
| CDB        | 1.686     | 1.380      | 20,3         | 23.8                               | 25.7                           | 25.8                |
| Total Dig. | 0.767     | 1.313      | 29.3         | 43.3                               | 37.1                           | 46.9                |
| OUM 26-1/  | 4         |            |              |                                    |                                |                     |
| Morgan's   | 0.892     | 0.018      | 67,9         | 1.05                               | 36.7                           | 3.7                 |
| TAO        | 1.061     | 0.120      | 83.2         | 4.7                                | 45.0                           | 16.4                |
| CDB        | 1.145     | 0.471      | 29.3         | 11.6                               | 15.8                           | 40.0                |
| Total Dig. | 2.440     | 0.952      | 4.4          | 11.2                               | 2.4                            | 39.2                |
| OUM 35-11  | 8         |            |              |                                    |                                |                     |
| Morgan's   | 1.154     | 0.278      | 110.6        | 2.75                               | 9.5                            | 3.1                 |
| TAO        | 0.915     | 1.407      | 243.4        | 13.5                               | 21.4                           | 15.0                |
| CDB        | 1.841     | 1.278      | 131.0        | 9.4                                | 11.4                           | 10.0                |
| Total Dig. | 0.934     | 1.171      | 655.5        | 64.1                               | 57.8                           | 71.4                |
| OUM 37-1.  | Ą         |            |              |                                    |                                |                     |
| Morgan's   | 0.986     | 0.193      | 8,4          | 6.64                               | 13.5                           | 5.                  |
| TAO        | 1.070     | 0.898      | 8,1          | 20.4                               | 13.0                           | 15.                 |
| CDB        | 1,374     | 2.339      | 8.2          | 43.9                               | 13.2                           | 33.                 |
| Total Dig. | 0.919     | 1.089      | 37.6         | 59.2                               | 60.4                           | 45.                 |

For sample 9-1A, 37% of the uranium was contained within the residual phases, 26% was contained within crystalline iron oxides, and 25% was either very strongly and very specifically adsorbed or entrapped by amorphous species of Si, Al and Fe (such as ferrihydrite). Only about 8% of the U was simply or specifically adsorbed onto the substrate.

The lower than unity activity ratio for the adsorbed phases suggest that <sup>238</sup>U has a greater activity than <sup>234</sup>U in the groundwater and is consequently being transported preferentially to <sup>234</sup>U. The greater than unity values for the amorphous crystalline iron and residual <sup>230</sup>Th/<sup>234</sup>U activity ratios suggest a loss of uranium from these phases. The <sup>234</sup>U/<sup>238</sup>U value for the TAO extract suggests preferential loss of <sup>234</sup>U (or gain of <sup>238</sup>U) from this phase. The very high <sup>234</sup>U/<sup>238</sup>U ratio for the crystalline iron phases (CDB extracts) suggests a preferential emplacement process for <sup>234</sup>U. This may include a recoil effect of <sup>234</sup>Th from the amorphous surface sites into the crystalline iron phases. Differences in available sites and entrapment rates for <sup>238</sup>U and <sup>234</sup>Th may also play a role. The ratios for the residual phases also suggest a net leaching of U, with preferential loss of <sup>234</sup>U. Thorium-232 was found mostly in the residual phases, although significant quantities were also present in the amorphous material and crystalline iron oxide phases.

Sample 26-1A had most of its uranium associated with amorphous phases or adsorbed, with very little associated with residual phases (2-4%) and only 16% associated with crystalline iron oxides. The very low <sup>230</sup>Th/<sup>234</sup>U ratios suggest a recent influx of uranium entering the region of the sample. The adsorbed material again seemed depleted in <sup>234</sup>U compared to <sup>238</sup>U. Thorium-232 was most concentrated in the crystalline iron oxides and residual phases.

In sample 35-1B most of the uranium was contained within the residual phases, with the amorphous phases being the next richest material. This sample contained by far the most uranium of the four samples in any of the four phases extracted. The activity ratios, especially <sup>230</sup>Th/<sup>234</sup>U, suggest that this sample had experienced net leaching of uranium. The crystalline iron oxides again appeared to be enriched in <sup>234</sup>U compared with <sup>238</sup>U. Thorium-232 was found mostly in the residual phases, with a quarter of the total in the crystalline iron oxides.

Sample 37-1A the least active of the four, had most of its uranium contained in residual phases. The <sup>230</sup>Th/<sup>234</sup>U activity ratios of the residual material were close to unity, suggesting that very little leaching or accumulation of uranium in this phase had occurred. The very high <sup>230</sup>Th/<sup>234</sup>U activity ratio for the crystalline iron oxides suggests that loss of uranium had occurred from these phases, although differences in entrapment

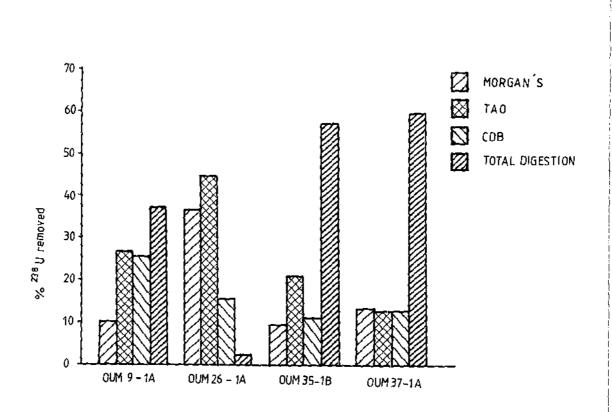
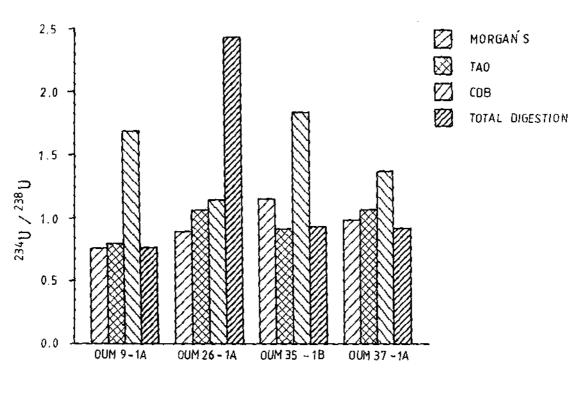
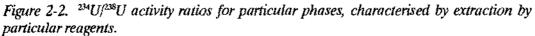
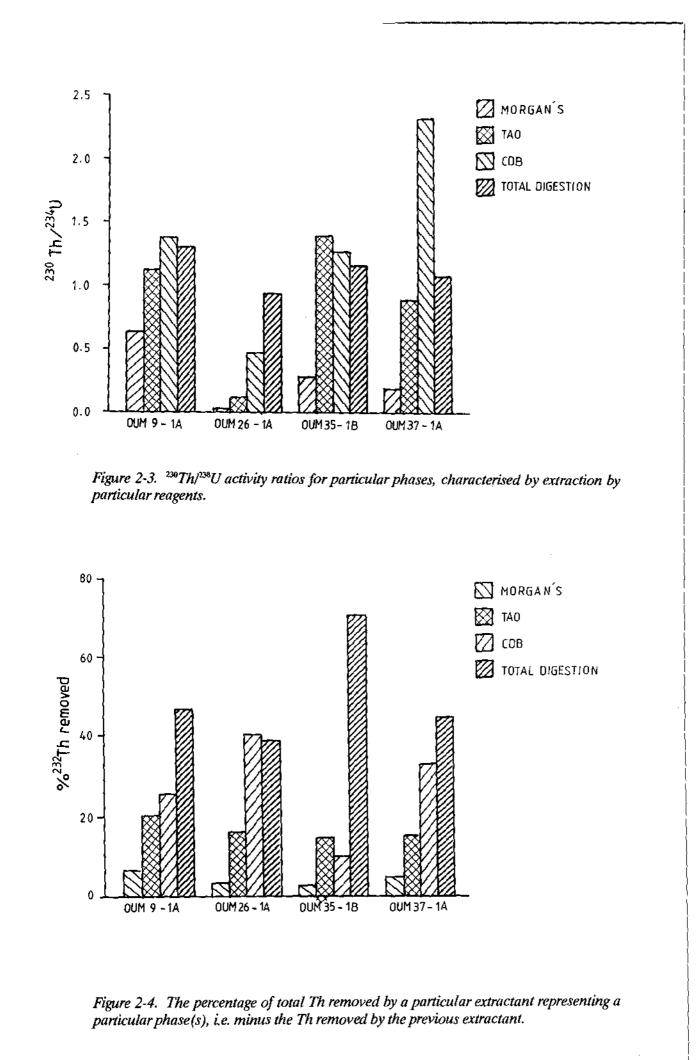


Figure 2-1. The percentage of total U removed by a particular extractant representing a particular phase(s), i.e. minus the uranium removed by the previous extractant.







between uranium and thorium may also be important. This sample contained the highest concentration of <sup>232</sup>Th of the four samples, with the residual phases containing the most.

# 4. Conclusions

The four samples appeared to be very different in terms of uranium series disequilibria and general concentrations of radionuclides. It is difficult to draw clear conclusions from this data without more knowledge of mineralogy and the sample positions. It does appear, however, that for samples 9-1A, 35-1B and 37-1A, the residual phases such as clays, feldspars, etc., contained the most uranium and thorium, and that net leaching of uranium has probably occurred from these areas. In sample 26-1A most of the uranium and thorium was associated with amorphous phases or carbonates. This, and the values of the activity ratios, suggest this sample has experienced an influx of uranium much more recently than the others. Crystalline iron oxides appear to be responsible for a significant amount of the disequilibria observed, especially in samples 9-1A, 35-1B and 37-1A. The iron oxides appear to have entrapped <sup>234</sup>U preferentially to <sup>238</sup>U. The processes that may have contributed to the phenomena include  $\alpha$ -recoil, extremely strong and irreversible binding of <sup>234</sup>Th, and preferential inclusion of <sup>234</sup>Th into faults of the crystal structure during iron oxide transformations.

### 5. References

- Arshad, M.A., St. Arnaud, R.J. and Huang, P.M., 1972. Dissolution of trioctahedral layer silicates by ammonium oxalate, sodium dithionite-citrate-bicarbonate and potassium pyrophosphate. *Can. J. Soil Sci.*, 52, 19-26.
- Blume, H.P. and Schwertmann, U., 1969. Genetic evaluation of profile distribution of aluminium, iron and manganese oxides. Soil Sci. Soc. Amer. Proc., 33, 438-444.
- Chukrov, F.V., Zvyagin, B.B., Ermilova, L.P. and Gorshkov, A.I., 1972. New data on iron oxides in the weathering zone. *Proc. Int. Clay Conf.*, Madrid, I. 397-404.
- Coffin, D.E, 1961. A method for the determination of free iron in soils. Can. J. Soil Sci., 43, 7-17.
- de Endredy, A.S., 1963. Estimation of free iron oxides in soils and clays by photolytic method. Clay Minerals, 5, 218-226.

- Dudas, M.J. and Harward, M.E., 1971. Effect of dissolution treatments on standard soils and clays. Soil Sci. Soc. Amer. Proc., 35, 134-140.
- Förstner, U., Calmano, W., Conradt, K., Jaksch, H., Schimkus, C. and Schoer, J., 1981. Chemical speciation of heavy metals in solid waste materials (sewage, mining wastes, dredged materials, polluted sediments) by sequential extraction. Int. Conf. on heavy metals in the environment, Amsterdam, September 1981, co-sponsored by CEC, WHO; pp. 698-704.
- Grossman, R.B. and Millet, J.C., 1961. Carbonate removal from soils by a modification of the acetate buffer method. Soil Sci. Soc. Am. Proc., 25, 325-326.
- Gupta, S.K. and Chen, K.Y., 1975. Partitioning of trace metals in selective chemical fractions of nearshore sediments. *Environ. Lett.*, 10, 129-158.
- Holmgren, G.G.S., 1967. A rapid citrate-dithionite extractable iron procedure. Soil Sci. Soc. Am. Proc., 31, 210-211.
- Hsi, C-K.D. and Langmuir, D., 1985. Adsorption of uranyl onto ferric oxohydroxides: application to the surface complexation site binding model. *Geochim. Cosmochim. Acta*, 49, 1931-1941.
- Jenne, E.A., Ball, J.W. and Simpson, C., 1974. Determination of trace metals in sodium dithionite-citrate extracts of soils and sediments by atomic adsorption. J. Environ. Quality, 3, 281-287.
- Johnston, J.H. and Lewis, D.G., 1983. A detailed study of the transformation of ferrihydrite to hematite in an aqueous medium at 92°C. Geochim. Cosmochim. Acta, 47, 1823-1831.
- Langmuir, D. and Herman, J.S., 1980. The mobility of thorium in natural waters at low temperatures. *Geochim. Cosmochim. Acta*, 44, 1753-1766.
- Le Riche, H.H. and Weir, A.H., 1963. A method of studying trace elements in soil fractions. J. Soil Sci., 14, 229-239.
- Lowson, R.T., Short, S.A., Davey, B.G. and Gray, D.J., 1986. <sup>234</sup>U/<sup>238</sup>U and <sup>230</sup>Th/<sup>234</sup>U activity ratios in mineral phases of a lateritic zone. *Geochim. Cosmochim. Acta*, 50, 1697-1702.
- Mackenzie, R.C., 1949. The nature of free iron oxides in soil clays. Nature, 164, 244.
- Mackenzie, R.C., 1954. Free iron oxide removal from soils. J. Soil. Sci., 5, 167-162.
- Malo, B.A., 1977. Partial extraction of metals from aquatic sediments. Environ. Sci. Technol., 11(3), 277-292.

- McKeague, J.A. and Day, JH., 1966. Dithionite-and oxalate-extractable Fe and Al as aids in differentiating various classes of solids. *Can. J. Soil Sci.*, 46, 13-22.
- Megumi, K. and Mamuro, T., 1976. The bearing of uranium series nuclides in soil. Annual report of the Radiation Centre of Osaka Prefecture, 17, 22-27.
- Mehra, O.P. and Jackson, M., 1960. Iron oxide removal from soils and clays by a dithionite-citrate system buffered with sodium bicarbonate. *Proceedings of 7th Int. Conf. on Clays and Clay Minerals*, 1958, Washington D.C., Monograph No. 5, 317-327.
- Michel, J., 1984. Redistribution of uranium and thorium series nuclides during isovolumetric weathering of granite. Geochim. Cosmochim. Acta, 48, 1249-1255.
- Morgan, M.F., 1935. The universal soil testing systems. Connecticut Agricultural Experiment Station Bulletin, 372.
- Nightingale, T., 1988. Mobilisation and Redistribution of Radionuclides during Weathering of a Uranium Ore Body. *Msc Thesis*, University of Sydney.
- Nirel, P., Thomas, A.J. and Martin, J.M., 1985. A critical evaluation of sequential extraction techniques. In "Seminar on Speciation of Fission and Activation Products in the Environment". Oxford, April 1985.
- Norrish, K. and Taylor, R.M., 1961. The isomorphous replacement of iron by aluminium in soil goethites. J. Soil Sci., 12, 294-306.
- Pawluk, S., 1971. Characteristics of Ferra Elluviated Gleysols developed from acid shales in northwestern Alberta. Can. J. Soil Sci., 51, 113-124.
- Pawluk, S., 1972. Measurement of crystalline and amorphous iron oxides. Can. J. Soil Sci., 52, 119-123.
- Rapin, F., Nembrini, G.P., Förstner, U and Garcia, J.I., 1983. Heavy metals in marine sediment phases determined by sequential extraction and their interaction with interstitial water. *Environ. Tech. Lett.*, 4, 387-396.
- Rendell, P.S., Batley, G.E. and Cameron, A.J., 1980. Adsorption as a control of metal concentrations in sediment extracts. *Environ. Sci. Tech.*, 14, 314-318.
- Schwertmann, U., 1959. Die fractionierte Extraktion der freien Eisenoxide in Boden, ihre mineralogischen Formen und ihre Entstehungsweisen (the step-wise extraction of free iron oxide in soil, its mineralogical form and its mode of formation). Z. Pflanzenernähr. Dung., Bodenk., 84, 194-204.

- Schwertmann, U., 1964. Differenzierung der Eisenoxide des Bodens durch Extraktion mit Ammonium-Oxalat-Lösung. (The differentiation of iron oxide in soils by a photochemical extraction with acid ammonium oxalate). Z. Pflanzenernähr. Dung., Bodenk., 105, 194-202.
- Schwertmann, U. and Taylor, R.M., 1977. Iron Oxides. In: J.B. Dixon and S.B. Weed (Editors). Minerals in soil environments. Soil Science Society of America, Madison, Wisconsin, 145-180.
- Schwertmann, U., 1979. Dissolution Methods. In: H. Van Olphen and J.J. Fripiat (Editors), Data handbook for clay minerals and other non-metallic minerals, prepared under the auspices of the OECD and the Clay Minerals Society, 163-172. *Pergamon Press*, Oxford.
- Sondag, F, 1981. Selective extracting procedures applied to geochemical prospecting in an area contaminated by old mine workings. J. Geochem. Explor., 15, 645-652.
- Tamm, O., 1922. Om bestämning av de oorganiska komponenterna i markens gelkomplex. Medd. Statens Skogsförsökanst., 19, 384-404.
- Tamm, O., 1934. Über die Oxalatmethode in der chemischen Bodenanalyse (oxalate method in chemical extraction of soils). Medd. Statens Skogsförsökanst., Stockholm, 27, 1-20.
- Taylor, R.M., 1959. Amorphous iron oxides in soils. J. Soil Sci., 10, 309-315.
- Tessier, A., Campbell, P.G.C. and Bisson, M., 1979. Sequential extraction procedure for the speciation of particulate trace metals. *Anal. Chem.*, 51, 844-851.


•

# Appendix 3

# Mineral chemistry studies of rocks from the Osamu Utsumi uranium mine, Poços de Caldas, Brazil.

# Contents

| 1.   | Introduction                                                           | page<br>253 |
|------|------------------------------------------------------------------------|-------------|
| 2.   | Samples and analytical programme                                       | 253         |
| 3.   | Results                                                                | 255         |
| 3.1. | Alkali feldspar                                                        | 255         |
| 3.2. | Kaolinites                                                             | 257         |
| 3.3. | Illites/sericites                                                      | 258         |
| 3.4. | Zircon and ZrO <sub>2</sub> -minerals                                  | 259         |
| 3.5. | Fluorites                                                              | 263         |
| 3.6. | TiO <sub>2</sub> -(rutile) minerals                                    | 263         |
| 3.7. | U-minerals                                                             | 264         |
| 3.8. | Other minerals                                                         | 265         |
| 4.   | References                                                             | 267         |
|      | APPENDICES:                                                            |             |
|      | Appendix 3:1: K-feldspar<br>Textural and electron microprobe data      | 269         |
|      | Appendix 3:2: Kaolinite<br>Textural and electron microprobe data       | 277         |
|      | Appendix 3:3: Illite/sericite<br>Textural and electron microprobe data | 283         |
|      | Appendix 3:4: Zircon<br>Textural and electron microprobe data          | 291         |
|      | Appendix 3:5: Fluorite<br>Textural and electron microprobe data        | 299         |
|      | Appendix 3:6: Rutile and Ti-oxides<br>Electron microprobe data         | 303         |
|      | Appendix 3:7: Pyrite<br>Electron microprobe data                       | 307         |
|      | Appendix 3:8: Uranium-oxides<br>Electron microprobe data               | 311         |
|      | Appendix 3:9 PLATES 3:9-1 – 3:9-8                                      | 315         |



# Appendix 3 Mineral chemistry studies of rocks from the Osamu Utsumi uranium mine, Poços de Caldas, Brazil.

#### H.D. SCHORSCHER<sup>1</sup>

<sup>1</sup>Universidade de São Paulo, Instituto de Geociências – DMP. C.P. 20 899, 014 98 São Paulo (Brazil).

# 1. Introduction

Microprobe – mineral chemistry studies were carried out during research visits to the Institute of Mineralogy and Petrography, University of Bern, using an automatic ARL-SEMQ microprobe equipped with 6 crystal spectrometers and an Energy Dispersive System (EDS). The raw data were corrected for drift, dead time and background with the aid of the COMIC-ED control program (Sommerauer, 1982), and the final complete ZAF corrections were carried out using the EMMA-5/1-86 program.

#### 2. Samples and analytical programme

The studied samples include rocks of redox fronts collected in the Osamu Utsumi open mine pit, massive pitchblende nodules from earlier Urânio do Brasil (previously NUCLEBRÁS) collections, and from the F1 (9-1WC11) drillcore specimens. Table 3-I presents a list of the samples, their locations, and brief petrographic descriptions. The sample locations use the coordinate system of Urânio do Brasil completed, in the case of the drillcore specimens, with the borehole depth in metres. The sampling locations of the massive pitchblende nodules (from earlier Urânio do Brasil collections) are uncertain; these nodules occurred in the oxidised portions of the mine profile above zones of higher grade U-mineralisation which have been since removed during mining activities.

The analytical programme included the major and minor rock minerals and the uranium mineralisation-forming silicate and ore minerals; selection of these was based on detailed mircroscopic and bulk rock geochemical studies (Waber *et al.*, this report series; Rep. 2). Minerals included: alkali feldspar, kaolinite, illite/sericite, zircon, Ti-oxide, pyrite, U-oxide and Fe-oxyhydroxides (HFO). Fluorite was checked for possible contents of REEs, and the presence of greenockite (CdS) was confirmed in the massive pitchblende nodules.

TABLE 3-I Samples selected for microprobe – mineral chemistry studies

| Curr. No. | Sample No. | Location (Depth in m)       | Petrography                                                                                                                        |
|-----------|------------|-----------------------------|------------------------------------------------------------------------------------------------------------------------------------|
| 1         | F1/67-1A   | 9-1WC11 (66.06 - 66.34)     | Redox front in fine-grained pseudoleucite phonolite without U-mineralisation.                                                      |
| 2         | F1/68-1A   | 9-1WC11 (67.00 - 67.38)     | Reduced, cataclastic phonolite.                                                                                                    |
| 3         | F1/69-1A   | 9-1WC11 (67.99 - 68.07)     | Reduced, porous (leached) phonolite,<br>(Appendix 3:9; Plate 3:9-1).                                                               |
| 4         | F1/71-1B   | 9-1WC11 (70.44 ~ 70.76)     | Reduced, very porous, "pegmatoid", phonolite.                                                                                      |
| 5         | F1/75-1B1  | 9-1WC11 (74.79 - 74.93)     | Reduced, medium-grained, compact (massive structure) phonolite (Appendix 3:9; Plate 3:9-2).                                        |
| 6         | F1/75-1B   | 9-1WC11 (74.79 - 75.12)     | Reduced, medium-grained, compact (massive structure) phonolite.                                                                    |
| 7         | F1/78-1A   | 9-1WC11 (77.40 - 77.59)     | Cataclastic zone in reduced phonolite.                                                                                             |
| 8         | F1/110-1A  | 8-1WC11 (109,44 - 109,53)   | Reduced, porous, grey coloured phonolite of conductive zone.                                                                       |
| 9         | S/N-18(05) | 8-2 BI 33                   | Reduced fine-grained phonolite near redox<br>front with pitchblende nodules (Appendix 3:9)<br>Plates 3:9-3 and 3:9-4).             |
| 10        | S/N-21(04) | 8-2 AH 63                   | Redox front with pitchblende nodules, in fine-<br>grained microxenolithic phonolite<br>(Appendix 3:9; Plates 3:9-5 and 3:9-6).     |
| 11        | S/N-24     | Urânio do Brasil collection | Massive pitchblende nodule with two pyrite<br>generations and argillised phonolite core<br>(Appendix 3:9; Plates 3:9-7 and 3:9-8). |

The minerals were analysed in three groups:

- a) alkali feldspar, kaolinite, illite/sericite, zircon, Fe-oxide/HFO and for the partial analysis of fluorite;
- b) Ti-Fe-U oxide ore minerals, and
- c) pyrite and eventually other sulphides.

Additionally it should be mentioned that the initial U-oxide measurements from a massive pitchblende nodule (S/N-24; Table 3-I) were carried out using a program developed for the measurement of U-silicates. Some measurements were later repeated, and these are discussed below.

#### 3. Results

Emphasis of the microprobe analytical work was upon the reduced rock and redox front silicates, ore minerals and mineralisations. Oxidised rocks were included only for the tentative analysis of hydrous ferric oxides. These, together with other supergenic (weathering) silicates and oxide ore minerals (mainly Mo and Mn), usually prove too unstable under the electron beam.

The analysed minerals are discussed in groups according to the mineral species.

#### 3.1 Alkali feldspar

More than 60 quantitative point analyses of alkaline feldspars were performed (Appendix 3:1), including all the microscopically distinguished types presented by Waber *et al.*, (this report series; Rep. 2). For example, structurally and chemically recrystallised phenocrysts and groundmass crystals with or without the exchange of former albitic exsolutions, and neoformed, hydrothermally precipitated alkali feldspars in rock voids, pores and leached caverns.

When possible, the central and intermediary portions, as well as borders of the alkali feldspars were analysed. Attention was given to the adjacent mineral types and to the emitted cathodoluminescence colours.

As stated above, the large majority of the analysed alkali feldspars were structurally and chemically modified from the magmatic parent minerals. Newly formed, hydrothermally precipitated alkali feldspars are quite rare. Microscopically, these two types are easily distinguished: the modified alkali feldspars substitute for their magmatic predecessors preserving the original igneous textures of the rocks. Besides, these feldspars are typically "clouded", replete with myriads of tiny minerals. Inclusions consist of argillic components (mainly kaolinite), fluid and, as suspected, hydrous ferric oxides, resulting in a yellow-brown colouration under the microscope. The neoformed hydrothermal alkali feldspars are normally fine- to very fine-grained, idiomorphic, colourless to clear and, microscopically, fully transparent (without any significantly observable mineral or fluid inclusions).

Analytical results (Appendix 3:1) showed all of the analysed alkali feldspars to consist of almost pure K-feldspar. Na<sub>2</sub>O contents, if present, remain below 0.5 wt.%. Detected impurities include Fe (as FeO<sub>tot</sub>) in contents below 1 wt.% and sporadic Ce and Y. Significant variations between the replaced igneous and hydrothermally precipitated,

newly formed alkali feldspars, (i.e. zonation), could not be detected. Even preserved perthitic exsolutions proved to be alkali exchanged, composed of almost pure K-feldspar, although of different optical orientation from that of the hosting K-feldspar. The observed analytical variability of the "totals" and of the alkali/alumina ratios is due to the argillic alteration of the feldspar content.

The alkali feldspars are the major minerals of the studied rocks. Comparing the microscopic and microprobe results, and considering the texturally equivalent alkali feldspars of the regional rocks, it can be concluded that the hydrothermal event that affected the mine site and drillcore F1, resulting in the so-called "potassic rocks", performed a very effective homogenisation of all the distinct primary magmatic feldspars (Ulbrich, M., 1983, 1986; Ulbrich, M. *et al.*, 1984), i.e. various types of orthoclase phenocrysts, groundmass sanidines, albite-rich plagioclases, alkali feldspars  $_{2}$  in pseudoleucites etc., converting them into very pure K-feldspars. Primary magmatic Fe-contents (in trace amounts) may have been present, for example, Ulbrich, M. (1983) and Ulbrich, M. *et al.* (1984) measured and calculated Fe<sub>2</sub>O<sub>3</sub>-contents of 0.4 – 0.7 wt.% in alkali feldspars of regional nepheline syenites. However, the sporadically observed quite high Fe-contents of the analysed F1 feldspars described here are of different origin, resulting from inclusions of Fe-minerals, mainly pyrite.

Calcium, as expected from earlier mineralogical and bulk geochemical studies, which showed very low contents in alkali feldspars of the regional nepheline syenites of <0.1 wt.% (Ulbrich, M., 1983, 1986; Ulbrich, M. *et al.*, 1984), and also in drillcore F1 with a mean value of 0.07 wt.% of CaO (Waber *et al.*, this report series; Rep. 2), this element was not detected in any significant amount in the F1 alkali feldspars. It was therefore not included in the microanalytical programme.

Alkali feldspars of the oxidised rocks (Table 3-I; e.g. sample F1/67-1A, Appendix 3:9; Plates 3:9-5 and 3:9-6) were also analysed. They showed normal compositional variations (Appendix 3:1). However, the analytical uncertainties are greater due to the more pervasive argillisation/kaolinisation (2nd. generation, supergenic kaolinite formation) and the general pigmentation with HFO from the oxidation of pyrites.

Relict alkali feldspars occur in the silicate matrix of pitchblende nodules near redox fronts (Appendix 3:9; Plates 3:9-3 – 3:9-5) and even in the massive parts of massive pitchblende nodules that survived dissolution in the oxidised parts of the mine profile (Appendix 3:9; Plates 3:9-7 and 3:9-8). Their optical characteristics are indistinguishable from the analysed alkali feldspars, indicating similar compositions.

#### **3.2 Kaolinites**

Kaolinite, resulting from hydrothermal and supergene processes, is another important mineral of drillcore F1. In common with the feldspars, the existence of distinct generations of different origin is obvious, for example, by the systematically varying abundance of this mineral between the regional rocks and in the rocks of the mine (Waber et al., op. cit.). In the former, kaolinite is present as a rare to trace constituent of "postmagmatic hydrothermal" origin. In the mine rocks, two generations of kaolinites can be distinguished and a possible third type of "postmagmatic hydrothermal" origin may also exist, as in the regional rocks. The two recognised kaolinite generations in the mine rocks are: a) in the reduced rocks the main hydrothermal "potassic rock"-related kaolinite generation, and b) in the oxidised rocks there occurs a secondary, additional generation of kaolinites, of supergenic (weathering) origin. Compared to the reduced rocks, the oxidised rocks show an increase in kaolinite (Waber et al., op. cit.). Only the coarsest, flaky kaolinite individuals and booklets (max. Ø of about 15-30µ) of the reduced F1 rocks were analysed. These tend to occur as hydrothermal substitution products of nephelines and as neoprecipitates in rock pores and interstices, intimately intergrown with similarly fine-grained pyrite, somewhat coarser illite/sericite and, in some cases, with zircon. These are the typical kaolinites of the main hydrothermalism that produced the "potassic rock" alteration and (hydrothermal) uranium mineralisation at the Osamu Utsumi site. They are texturally very characteristic and similar types were not observed in the regional rocks. Besides, they occur in the reduced F1 rocks, formed by the incipient kaolinisation of the alkali feldspars throughout the rocks, and others are associated with pyrite in fracture-hosted mineralisations. The former kaolinites are very fine-grained (of max.  $\emptyset < 5\mu$ ) and therefore not suitable for conventional microprobe analysis. In addition, these kaolinites are texturally indistinguishable from those of the regional rocks that resulted from the "postmagmatic-hydrothermal" stage, even though more abundant (i.e., of more general occurrence) than in the F1 rocks. The fracture kaolinites, dispite their association with pyrite, are of uncertain origin, whether hydrothermal "potassic rock"-related or even supergene, as was indicated in one case by the S-isotope signature of the associated pyrites (see Appendix 1). The supergene kaolinite generation in the oxidised F1 rocks is post-hydrothermal; this continued kaolinisation, mainly of the alkali feldspars, resulted from weathering solutions and has resulted in neoprecipitates forming in pores and caverns from pyrite oxidation and dissolution.

More than 40 quantitative kaolinite analyses are contained in Appendix 3:2 which also lists brief textural descriptions and other chemical observations of the analysed phases.

Some analytical problems arose due to the instability of kaolinite under the electron beam; other more serious problems resulted from the contamination of the soft kaolinite aggregate with Pb from the polishing discs. The Pb-contamination (even weak) becomes quickly evident during analysis by high absorbtion losses (Appendix 3:2; analyses with "H<sub>2</sub>O" > 18 wt.%). More frequently encountered chemical impurities include iron (expressed as total FeO), Na<sub>2</sub>O and MgO (respectively < 0.7, < 0.1 and <0.3 wt.%) and, sporadically, Ce and Y (trace amounts).

The kaolinites suffered partial substitution by illite/sericite in the course of the "potassic rock" hydrothermal alteration, probably under conditions of increasing temperature and potassium activity of the hydrothermal fluids.

#### 3.3 Illites/sericites

These minerals are major characteristic constituents of the "potassic rock" hydrothermal alteration at the mine site. They occur as very fine-grained dense aggregates of microcrystalline individuals intergrown with pyrite and, in largely variable proportions, with kaolinite which pseudomorphs former nephelines. In rock voids, interstices and along fractures, the illite/sericite form as neoprecipitates associated frequently with zircon and/or fluorite.

The proportions of the illite/sericite-kaolinite aggregates vary over the whole range between the two almost monomineralic compositions. Textural observations show that the illites/sericites are always coarser grained when compared to the associated kaolinites. In absolute terms, they normally range from  $30-60\mu$  (mean flake diameters) and not infrequently several tenths of mm (max. dimensions). The mean types are typical 'sericites', i.e., microcrystalline, colourless-white potassic micas devoid of any marked structural character. The coarsest types have been described in drillcore F4 as muscovite (Waber *et al.*, this report series; Rep. 2). X-ray diffraction data of the F1 rocks were also presented and showed, for the illites, high crystallinites in the order of 0.13 - 0.18 (after Kübler, 1968) interpreted as indicating relatively high hydrothermal temperatures) (above approx.  $360^{\circ}$ C) and/or very high K<sup>+</sup>-activity conditions.

The illite/sericite-kaolinite aggregates can exhibit homogeneous, random, or zoned intergrowth of the major minerals. The last-mentioned is by far the most frequent and the zoned aggregates may show regular textures of illite/sericite-rich border zones and kaolinite-rich centres or irregular ones, within domains where one or the other main mineral predominates. In both cases of zonation, the margins of the aggregates are more

illite/sericite-rich (even if not sufficiently to be characterised as an illite/sericite zone) and the transitions between the different domains are predominantly gradational.

Microscopically in all of the observed hydrothermal associations the illite/sericitekaolinite relationships can be interpreted as a substitution of the kaolinite (as the earlier formed lower temperature mineral) by illite/sericite in the course of prograde hydrothermalism, i.e., rising temperatures and increasing  $K^*$ -activities in the hydrothermal fluids.

Quantitative analyses of more than 40 illites/sericites are presented in Appendix 3:3 together with additional information on the textural and chemical character of the analysed points/crystals. Problems of Pb-contamination resulting from the polishing discs and residues still occurred, but were less significant than in the case of the kaolinite analyses. In general, the analysed K-mica minerals of the F1 samples are more similar to hydro-muscovites, as indicated by their major element Si:Al:K proportions, than to either illite or muscovite. Fe, Na and Mg are usually always present; Mg as a major element (calculated di-valent oxide of >1.0 - 3.0 wt.%) and Fe and Na as minor elements (both <0.5 wt.% of the respective oxides). In addition, Y (in a few cases) and Ce (in one case) were detected.

#### 3.4 Zircon and ZrO<sub>2</sub>-minerals

Special attention was paid to this mineral group due to the relatively high Zr-contents of the "potassic rock" which characterise much of the Osamu Utsumi mine (Waber *et al.*, this report series; Rep. 2) and also to the very high contents (up to 15.000 ppm Zr) associated with the deep-seated hydrothermal uranium mineralisations in the area (Frænkel *et al.*, 1985).

Zircons and intergrown  $ZrO_2$ -minerals are the only Zr- and other rare metal-bearing minerals that occur as regular constituents of the hydrothermally altered rock of the mine. They are variable in amount, and occur as traces in both minor and major minerals. Furthermore, it is interesting to note that this mineral, which normally occur as a high temperature magmatic accessory in igneous rocks, is exclusively of hydrothermal origin at the mine site and totally absent from the studied regional (igneous) rocks of the Poços de Caldas complex (Schorscher and Shea, this report series; Rep. 1).

These rocks contain other Zr-rich rare metal silicates such as giannetite (in the studied regional rocks) and eudialite (in the case of most of the agpaitic rocks of the Poços de

Caldas complex) sometimes associated as minor amounts with other rare metal silicates; these are totally absent from the hydrothermally altered "potassic rocks" of the mine.

Table 3-II contains some comparative geochemical data of the mean Zr and U contents of the regional igneous rocks and the mine rocks, e.g. F1 rocks and the deep-seated hydrothermal U-mineralisations of the F4 reduced magmatic breccias respectively.

Three main morphological types of zircons/ZrO2-minerals have been identified:

- a) fine-grained, granular, idiomorphic to hypidiomorphic zircons (of grain size <1 mm) that occur as rare isolated grains in nepheline symites and phonolites,
- b) idiomorphic to hypidiomorphic-zoned zircons of variable grain sizes (mainly fineto medium-grained) that normally occur as aggregated individuals and clusters in rock voids, pores and interstices, and
- c) skeletal zircons occurring as intergranular mosaics within the hydrothermally altered rock matrices and along leached primary grain boundaries.

#### TABLE 3-II

Comparative Zr and U geochemistry (mean values) of regional alkaline igneous rocks of the Poços de Caldas complex and of rocks of the Osamu Utsumi uranium mine (F1 = potassic rocks and F4 = deep-seated hydrothermal U-mineralisations; n = number of analyses).

| Rock types                                | Zr (ppm) | U (ppm) | n  |  |
|-------------------------------------------|----------|---------|----|--|
| Regional igneous rocks <sup>1)</sup>      | 965      | 0       | 10 |  |
| F1-oxidised rocks <sup>2)</sup>           | 826      | 48      | 10 |  |
| F1-reduced rocks <sup>2)</sup>            | 854      | 24      | 16 |  |
| F1-total <sup>2)</sup>                    | 918      | 133     | 38 |  |
| F4-hydrotherm, U-mineralis. <sup>1)</sup> | 16.500   | 2.410   | 17 |  |

<sup>1)</sup>Analytical data from Univ. Bern.

<sup>2)</sup>Data from Waber et al. (this report series; Rep. 2).

All the zircons/ $ZrO_2$ -minerals were heterogeneous with variations in colouration, metamictisation and zoning indicating compositional differences within single crystals and between crystals.

More than 140 analysis of zircons were carried out and different textural types were selected. Furthermore, observations of the cathodoluminescence colours emitted under the incidence of the electron beam during microprobe analysis were also registered, if different from the normal bluish-white colouration. Appendix 3:4 lists the  $zircon/ZrO_2$ mineral analyses and some additional diagnostic observations of the studied crystals.

The lack of an adequate zircon standard mineral gave rise to some problems; a synthetic  $ZrS_2$  was used and proved to be very inhomogeneous. This problem, together with the strong natural variability of the minerals to be analysed, made accurate standardisation for Zr impossible. Even so, most of the "typical" zircons that proved to be stable under the electron beam, and were relatively poor in minor elements, resulted in "totals" summing near 100 wt.%. However, a systematic over-estimation of  $ZrO_2$  to the extent of 3-6 wt.%, have still to be accounted for.

Despite of the problems of standardisation, it was possible to define the chemical variability of the analysed zircons, zircon intergrowths and alterations. As a result, five groups of zircons/ZrO<sub>2</sub>-minerals were defined:

<u>Common zircons</u>. These are represented by 105 of the analyses and contain  $Y_2O_3$ <1.0 wt.%,  $ZrO_2 <74.0$  wt.% and "totals" differing by <5% of the 100.0 wt.%. Of the analysed individuals/points, 11 show contents of ThO<sub>2</sub> (max. 0.41 wt.%); 93 of HfO<sub>2</sub> (max. 1.43 wt.%); 93 of  $Y_2O_3$  (max. 0.88 wt.%); 83 of Ce<sub>2</sub>O<sub>3</sub> (max. 0.56 wt.%), and 55 of Yb<sub>2</sub>O<sub>3</sub> (max. 0.26 wt.%). Yb and Ce show, in most cases (but not always), relationships of mutual exclusion. The "totals" of most of these analyses are on the high side by a few wt.% and frequently show correlated contents of  $ZrO_2 >70.0$  wt.%, clearly indicating an overestimation of Zr.

<u>High-Y zircons</u>. These are represented by 13 of the analyses. This group contains  $Y_2O_3 > 1.01$  wt.% and "totals" that lie within the absolute limits of the common zircons group; however, most of the analyses total to less than 100.0 wt.%. These zircons may or may not contain HfO<sub>2</sub> (max. 0.70 wt.%), i.e., they are generally Hf-poor. They show maximum contents of  $Y_2O_3 > 6.0$  wt.% and are generally Yb- and Ce-bearing. One Yb-free (Ce-bearing) and one Ce-free (Yb-bearing) exception, however, do occur. The former also contains ThO<sub>2</sub> (0.82 wt.%). It is believed that the zircons of this group (Appendix 3:3, analyses nos. 20, 58, 61, 64, 65, 66, 77, 78, 79, 88, 89, 111 and 116) generally contain greater amounts of isomorphic xenotime.

<u>High Zr-zircons/ZrO<sub>2</sub>-minerals</u>. These included 13 analyses that show contents of  $ZrO_2 > 74.0 \text{ wt.\%}$  and totals > 104.0 wt.%. In all cases the excess of the analytical totals above 100.0 wt.% corresponds almost entirely to an excess of  $ZrO_2$  (>70.0 wt.%). These minerals are moderately  $Y_2O_3$ -bearing (max. 0.50 wt.%) and generally contain HfO<sub>2</sub> (2

exceptions; max. 0.70 wt.%), Ce<sub>2</sub>O<sub>3</sub> (2 exceptions; max. 0.16 wt.%) and less frequently,  $Yb_2O_3$  (6 exceptions; 0.21 wt.%).

The analytical and microscopical evidence (Appendix 3:3; analyses nos. 67, 69, 80, 81, 82, 83, 84, 85, 86, 90, 91, 92, 93) indicate that these compositions may represent  $zircon/ZrO_2$  intergrowths/transitions.

<u>High Y-zircons and zircons characterised by low total contents</u>. 10 analyses (Appendix 3:3; analyses nos. 52, 53, 54, 55, 56, 57, 59, 60, 94, 117) were included in this group characterised by  $Y_2O_3$  contents >1.0 wt.% (max. 7.52 wt.%) and generally by the presence and quite high contents of both Yb and Ce (max. of the trivalent oxides: 0.66 and 0.56 wt.% respectively). In these zircons Hf was not detected and the analytical totals are low, ranging from ~80.0 to not more than 94.0 wt.%. It is considered that these compositions may represent REE- and H<sub>2</sub>O<sup>+</sup>-containing amorphous structural sites in the analysed zircons.

There is also a small group of 3 analyses (Appendix 3:3, analyses nos. 62, 100, 101) of two zircons which contain  $ZrO_2$  contents <60 wt.% and the analytical totals lie between 86 and 91 wt.%. Ce, Yb and Hf may be sporadically present in small amounts. It is considered that these analyses may represent metamict zones within the analysed grains.

#### **General remarks**

None of the analysed zircons/ $ZrO_2$ -minerals showed the presence of U and only a few showed Th. Contamination from other major silicate or sulphide mineral elements (Al, K, Si, Fe) are almost absent, although Na is probably present in several cases (Appendix 3:3). Moreover, it is of interest to note that the different zircon/ $ZrO_2$ -mineral compositions are dominantly heterogeneously intergrown within the individual crystals, for instance in skeletal zircons, and that they also substitute for each other, even within optically contiguous areas of zoned idiomorphic single crystals. However, the zircons/ $ZrO_2$ - minerals appear to be stable throughout the lithological profile of the mine, from the deepest, reduced hydrothermally altered rocks up to the lateritic cover.

Correspondingly, they did not contribute much to the formation of the supergenic redox front-related U-mineralisations of the mine. The mineralogy of the  $zircon/ZrO_2$  species will be more important for estimations of P-T and the chemical conditions which resulted in the "potassic rock" and related deep-seated hydrothermal U-mineralisation forming processes.

#### **3.5 Fluorites**

Some fluorite crystals (Appendix 3:5) were included in the microanalytical work.

Petrographical studies of drillcores F1 and F4 and of the regional rocks (Schorscher and Shea and Waber *et al.*, this report series; Reps. 1 and 2) show that violet fluorite is present at the Osamu Utsumi mine in the deep-seated U-mineralised breccias related to the mineralising hydrothermal event. However, colourless or light yellowish and light greenish fluorites also occur at the mine and also regionally, without showing, at least in the regional case, any particular relation to the normal postmagmatic hydrothermal U-enrichment processes.

Examples containing homogeneous and inhomogeneous fluorite crystals of variable colours and colour intensities were chosen for analysis. However, both belong to the "potassic rock" and the U-mineralisation-related hydrothermal event that affected the mine site. The analytical data are presented in Appendix 3:5, together with some observations on colour and textures.

The analyses revealed compositions of quite pure fluorites: U and Th were not detected and only the strongly violet coloured varieties showed the correlated presence of Y, and in one case, additionally of Ce (in amounts higher than Y). K-contents ( $K_2O$  <1.0 wt.%) were detected in all cases and Na (Na<sub>2</sub>O <0.1 wt.%) less regularly. The origin of the alkalis is uncertain, but some contribution from fluid inclusions seems possible.

#### 3.6 TiO<sub>2</sub>-(rutile)-minerals

TiO<sub>2</sub>-minerals, probably rutiles, occur throughout the rocks and ores of the Osamu Utsumi mine. Their origin from the reducing "potassic rock"-related hydrothermal alteration of mainly aegirine-augites has been described in Schorscher and Shea, and Waber *et al.* (this report series; Reps. 1 and 2). The main processes include:

- removal into solution of Na, Ca and Mg from the sodic pyroxenes,
- reduction and reprecipitation of iron as pyrite,
- reprecipitation of Ti as TiO2-minerals, probably rutile, and
- clay mineral formation.

Once formed, the TiO<sub>2</sub>-minerals remained preserved throughout the supergene mineralisation and the redox front-forming processes. TiO<sub>2</sub>-mineral species from many

igneous, hydrothermal and even supergenic origins, are known to be very effective scavengers for elements such as Nb and Ta, but may also fix REEs, U and Th among others. Consequently these were also included in the microanalytical programme.

Most interesting from a crystal-chemical viewpoint are the HfO<sub>2</sub>-contents. It seems that the tetravalent Hf substitutes preferentially for Ti in the analysed Ti-oxide species, without being accompanied, in spite of the hydrothermal activity, by Zr. Besides, there regularly occur small Fe- and Si-contents and irregularly minor Al-, K- and, in one case, Na-contents. Of the REEs only Ce was regularly detected.

Quantitative results are presented in Appendix 3:6. Mineralogical and textural descriptions of the analysed individuals/points are not presented. All the analysed grains show granular forms (individual dimensions of a few tens of microns in diameter) and occur frequently aggregated in clusters pseudomorphosing mostly former aegirine-augites.

The analyses confirmed the common presence of Fe, Si and Al, and further revealed the equally frequent presence of Nb and, less regularly, of Y; the presence of Ce was not confirmed.

The microanalytical data support the excellent correlation of Nb and TiO<sub>2</sub> shown by the drillcore F1 bulk rock geochemistry (Waber *et al.*, this report series; Rep. 2), and reveal some additional probable relationships of these mineral species with Hf and Y. The sporadically observed Th-contents of the TiO<sub>2</sub>-minerals cannot be correlated with any other particular geochemical or mineralogical feature of the studied samples. The U-content observed in sample SN 24-2RU2, i.e., a massive pitchblende nodule, arose from contamination.

### 3.7 U-minerals

Among the previously described minerals, U determinations were limited by the detection level of conventional microprobe techniques.

The only U-minerals detected at Osamu Utsumi mine, associated with deep-seated hydrothermal and redox front mineralisations (including the massive nodules as particular cases; Appendix 3:9; Plates 3:9-3 - 3:9-8) are black coloured cryptocrystalline U-oxides, generally termed pitchblendes. Analysis were carried out on pitchblendes from redox fronts (Appendix 3:9; Plates 3:9-3 - 3:9-6) and of massive nodules (Appendix 3:9; Plates 3:9-3 - 3:9-6) and of massive nodules (Appendix 3:9; Plates 3:9-7 and 3:9-8).

Transmitted light and ore reflectance studies showed that the redox front-related pitchblende nodules (Appendix 3:9; Plates 3:9-3 to 3:9-6) consist of cryptocrystalline U-oxide impregnations located along grain boundaries and micropores in the reduced hydrothermally altered rocks. Furthermore, in the pitchblende nodules there was always observed the precipitation of a younger, secondary pyrite generation of pre- to early syn-pitchblende origin. Pitchblende precipitation took place over a broader time interval exceeding the formation of the 2nd. generation pyrites and was accompanied by minor greenockite (CdS) formation. This is particularly exhibited in the massive pitchblende nodules (Appendix 3:9; Plates 3:9-7 and 3:9-8).

From the analytical viewpoint it must be stressed that only pitchblendes of the massive nodules furnished reasonably reliable analysis. The pitchblendes of the redox front-related nodules (Appendix 3:9; Plates 3:9-3 – 3:9-6) are more problematical because they occur in fine inter-silicate mineral seams with cryptocrystalline porous textures, thus preventing selective point analysis with conventional microprobe techniques. In the massive nodules the pitchblendes form both cryptocrystalline textures, finely intergrown with silicates, and more massive homogeneous ones. These latter types reveal beautiful botryoidal- drusy growth forms, as coatings and fillings of micropores within the massive nodules, and colloidal ore textures with typical shrinking cracks. These textures are characteristic of low-temperature chemical precipitation followed by partial dehydration during formation of the massive nodule.

The analyses of the massive pitchblendes show higher analytical "totals" ( $\geq 94 \text{ wt.\%}$ ) than those of the cryptocrystalline intergrowth and porous varieties. In both cases the pitchblendes consist of quite pure U-oxides. Minor elements (not contaminations) always include SiO<sub>2</sub> ( $\geq 0.9 - \geq 2.0 \text{ wt.\%}$ ) and P<sub>2</sub>O<sub>5</sub> (0.1 - 0.2 wt.%). K<sub>2</sub>O was common (usually around 1.0 - 2.0 wt.%) and Al<sub>2</sub>O<sub>3</sub> only in some cases (normally <1 wt.%). The quite frequent Fe-contents (as FeO<sub>tot</sub>:  $0.0 - \geq 0.3 \text{ wt.\%}$ ) are considered due to slight contamination caused by subsurface pyrite inclusions. Thorium was not detected. Among the analysed trace and REEs, only Ce occurs with certain regularity (Ce<sub>2</sub>O<sub>3</sub>: 0.00 - 0.25 wt.%; Y was observed rarely and Yb just in one case.

#### 3.8 Other minerals

These included pyrites of drillcore F1 rock samples (110-1A; 78-1A and 75-1B) and Fe-oxyhydroxide (HFO) minerals from oxidised rocks adjacent to redox front samples.

#### Pyrite

More than 50 quantitative analysis of distinct textural generations of pyrites from drillcore F1 were made, and all revealed pure pyrite compositions devoid of any minor element content. Occasionally, some (minor) Pb-contamination was detected, invariably associated with traces of As, from the polishing discs. The presence of minor amounts of Mo in pyrite was not possible to establish because of the analytical interference of sulphur.

#### **Oxidised rocks**

Samples of oxidised rocks from U-mineralised redox fronts were included for two reasons: a) the occurrence and analysis of U-oxide minerals on the reduced side, and b) the occurrence of HFO-minerals, possibly co-precipitated with measurable concentrations of radionuclides, REEs and other elements of analogue interest, on the oxidised side of the front. Particular attention was paid to samples hosting sharp redox fronts (Appendix 3:9; Plates 3:9-5 and 3:9-6) that permitted all the zones and minerals intended for analysis to be contained within individual polished sections. The unsuccessful attempt to measure the pitchblendes of the redox front-related nodules has been already discussed above. Equally unsuccessful was the attempt to measure HFO-minerals of low crystallinity because of their instability under the electron beam. The more stable iron species proved to be pure Fe-oxides. Analysis of the HFO-minerals require additional specific analytical techniques (see Veiga *et al.*, 1989) that were not available.

The microprobe work also revealed the presence of hydrated Ti-oxides in the oxidised rocks near the redox fronts. They correspond to hydrated varieties of the analysed Nb-bearing Ti-oxides of the reduced rocks (see above). The number of analyses, however, were not enough to verify whether the hydrated Nb-bearing Ti-oxides are substitution/alteration products of the reduced equivalents, or if they occur as additional, more recent independent species of supergenic origin.

### 4. References

- Frænkel, M.O., Santos, R.C.d., Loureiro, F.E.d.L. and Muniz, W.d.S., 1985. Jazida de urânio do planalto de Poços de Caldas Minas Gerais. Chap. V, 89-103. In: C. Schobbenhaus and C.E. Silva Coelho (Editors). Principais depósitos minerais do Brasil/Vol. 1 Recursos minerais energéticos. DNPM/MME CVRD CPRM, Brasília, 187 pp.
- Kübler, B., 1968. Evaluation quantitative du métamorphisme par la crystallinité de l'illite, Bull. Centre Rech. Pan., SNEAP, 1, 259-278.
- Sommerauer, J., 1982. COMIC-ED Manual; comic-ed version 2. EXT, June 1981/October 1982 (102 pp., 3 append. and Program Listing). Inst. Krist. Petrog., ETH Zürich.
- Ulbrich, M.N.C., 1983. Aspectos mineralógicos e petrológicos de nefelina sienitos do maciço alcalino de Poços de Caldas, MG-SP. PhD. Thesis (unpubl.). Inst. Geociências, Univ. São Paulo, USP, São Paulo, 369 pp.
- Ulbrich, M.N.C., 1986. K-feldspars from the Poços de Caldas nepheline syenites, Southern Brazil: chemical, optical and XRD studies. Acad. Bras. Ciências, Anais, 58(1), Rio de Janeiro, 166 pp.
- Ulbrich, M.N.C., Gomes, C.B. de and Ulbrich, H.H.G.J., 1984. Nefelina sienitos do maciço alcalino de Poços de Caldas, MG-SP. 33° Cong. Bras. Geol., Anais, IX, 4362-4376 (publ. Soc. Bras. Geol., SP), Rio de Janeiro.
- Veiga, M.M. (Paulo Abib Eng., São Paulo, Brazil), Nogneira, Francisco T., Schorscher,
  H.D. and Fyfe, W.S., 1989. Relationship of copper with hydrous ferric oxides:
  Salobo, Carajas, Pa., Brazil [abstr.]: Program with Abstracts Geological
  Association of Canada; Mineralogical Association of Canada; Canadian
  Geophysical Union, Joint Annual Meeting, 14, p. 115, May 1989. Meeting: May
  15-17, 1989, Montreal, PQ, Canada.



# Appendix 3:1

# K-feldspar

Textural and electron microprobe data

| Sample    | Rock type                                          |
|-----------|----------------------------------------------------|
| WC-75-1B  | Reduced, medium-grained leucocratic phonolite.     |
| WC-78-1A  | Cataclastic zone in reduced leucocratic phonolite. |
| WC-110-1A | Reduced porous leucocratic phonolite.              |

Textural and some chemical characteristics of the analysed alkali feldspars (dimensions used are coarse-, medium- and fine-grained and microcrystals, i.e. respectively > 5mm, 1-5, 0,2-1 and <0,2 mm).

| 1       75/1-KF11       Neoformed microcrystal -1, centre.         2       75/1-KF12       Neoformed microcrystal -1, border.         3       75/1-KF16       Neoformed microcrystal -2.         4       75/1-KF17       Neoformed microcrystal -2.         5       75/1-KF18       Neoformed microcrystal -2.         6       75/1-KF18       Neoformed fine-grained crystal -4, border.         7       75/1-KF13       Neoformed fine-grained crystal -4, centre.         8       75/1-KF14       Neoformed fine-grained crystal -4, centre.         9       75/3KF01       Fine-grained crystal -1, intermediate zone, poor in inclusion         10       75/3-KF02       Fine-grained crystal -1, centre very rich in kaolinite, fluid and (?)HFO inclusions.         11       75/3-KF01A       Fine-grained crystal -1, clouded centre (same as -01A).         13       75/3-KF03       Fine-grained crystal -2, clear border.         14       75/3-KF04       Fine-grained crystal -3, clear border.         15*       75/3-KF05       Fine-grained crystal -3, clear border.         16       75/3-KF05       Fine-grained crystal -3, centre-rich in inclusions; weak Pb-contamination.         18       75/3-KF06       Fine-grained crystal -3, centre (near point -06); very weak Pb-contamination.         19       75/4-KF01                                     | 2<br>3<br>4<br>5<br>6 | 75/1-KF11     | Neoformed microcrystal -1, centre.                         |  |
|---------------------------------------------------------------------------------------------------------------------------------------------------------------------------------------------------------------------------------------------------------------------------------------------------------------------------------------------------------------------------------------------------------------------------------------------------------------------------------------------------------------------------------------------------------------------------------------------------------------------------------------------------------------------------------------------------------------------------------------------------------------------------------------------------------------------------------------------------------------------------------------------------------------------------------------------------------------------------------------------------------------------------------------------------------------------------------------------------------------------------------------------------------------------------------------------------------------------------------------------------------------------------------------------------------------------------------------------------------------------------------|-----------------------|---------------|------------------------------------------------------------|--|
| 275/1-KF12Neoformed microcrystal -1, border.375/1-KF16Neoformed microcrystal -2.475/1-KF17Neoformed microcrystal -2.575/1-KF18Neoformed microcrystal -3.675/1-KF15Neoformed fine-grained crystal -4, border.775/1-KF13Neoformed fine-grained crystal -4, centre.875/1-KF14Neoformed fine-grained crystal -4, intermediate zone.975/3-KF01Fine-grained crystal -1, intermediate zone, poor in inclusion1075/3-KF02Fine-grained crystal -1, centre very rich in<br>kaolinite, fluid and (?)HFO inclusions.1175/3-KF01AFine-grained crystal -1, centre very rich in<br>kaolinite, fluid and (?)HFO inclusions.1275/3-KF03Fine-grained crystal -2, clear border.1475/3-KF03Fine-grained crystal -3, centre (with inclusions).15*75/3-KF05Fine-grained crystal -3, centre (with inclusions).15*75/3-KF06Fine-grained crystal -3, centre (near point -06);<br>very weak Pb-contamination.1975/4-KF01Groundmass crystal -1, border with inclusions.2075/4-KF02Groundmass crystal -1, centre with inclusions.2175/4-KF03Groundmass crystal -1, border with inclusions.                                                                                                                                                                                                                                                                                                                  | 2<br>3<br>4<br>5<br>6 | /J/1-156 LL   | rworvi most and ovi jatai "1, white,                       |  |
| 3       75/1-KF16       Neoformed microcrystal -2.         4       75/1-KF17       Neoformed microcrystal -2.         5       75/1-KF18       Neoformed microcrystal -3.         6       75/1-KF15       Neoformed fine-grained crystal -4, border.         7       75/1-KF13       Neoformed fine-grained crystal -4, centre.         8       75/1-KF14       Neoformed fine-grained crystal -4, intermediate zone.         9       75/3-KF01       Fine-grained crystal -1, intermediate zone, poor in inclusion         10       75/3-KF02       Fine-grained crystal -1, clear border - free of inclusions; Y-(trace) contents.         11       75/3-KF01A       Fine-grained crystal -1, centre very rich in kaolinite, fluid and (?)HF0 inclusions.         12       75/3-KF01B       Fine-grained crystal -2, clear border.         14       75/3-KF03       Fine-grained crystal -2, clear border.         14       75/3-KF05       Fine-grained crystal -3, clear border.         16       75/3-KF05       Fine-grained crystal -3, centre (with inclusions).         17*       75/3-KF06       Fine-grained crystal -3, centre in inclusions; weak Pb-contamination.         18       75/3-KF06A       Fine-grained crystal -3, centre (near point -06); very weak Pb-contamination.         19       75/4-KF01       Groundmass crystal -1, border with inclusions. | 3<br>4<br>5<br>6      | 75/1-KF12     | •                                                          |  |
| <ul> <li>4 75/1-KF17 Neoformed microcrystal -2.</li> <li>5 75/1-KF18 Neoformed microcrystal -3.</li> <li>6 75/1-KF15 Neoformed fine-grained crystal -4, border.</li> <li>7 75/1-KF13 Neoformed fine-grained crystal -4, centre.</li> <li>8 75/1-KF14 Neoformed fine-grained crystal -4, intermediate zone.</li> <li>9 75/3KF01 Fine-grained crystal -1, intermediate zone, poor in inclusions; Y-(trace) contents.</li> <li>11 75/3-KF01A Fine-grained crystal -1, centre very rich in kaolinite, fluid and (?)HFO inclusions.</li> <li>12 75/3-KF01B Fine-grained crystal -1, clouded centre (same as -01A).</li> <li>13 75/3-KF03 Fine-grained crystal -2, clouded centre (with inclusions).</li> <li>15* 75/3-KF05 Fine-grained crystal -3, centre (with inclusions).</li> <li>15* 75/3-KF05 Fine-grained crystal -3, centre-rich in inclusions.</li> <li>17* 75/3-KF06 Fine-grained crystal -3, centre (near point -06); very weak Pb-contamination.</li> <li>18 75/3-KF01 Groundmass crystal -1, contre with inclusions.</li> <li>20 75/4-KF01 Groundmass crystal -1, centre with inclusions.</li> <li>21 75/4-KF03 Groundmass crystal -1, centre with inclusions.</li> </ul>                                                                                                                                                                                              | 4<br>5<br>6           |               |                                                            |  |
| 575/1-KF18Neoformed microcrystal -3.675/1-KF15Neoformed fine-grained crystal -4, border.775/1-KF13Neoformed fine-grained crystal -4, centre.875/1-KF14Neoformed fine-grained crystal -4, intermediate zone.975/3KF01Fine-grained crystal -1, intermediate zone, poor in inclusion1075/3-KF02Fine-grained crystal -1, clear border - free of inclusions; Y -(trace) contents.1175/3-KF01AFine-grained crystal -1, contre very rich in kaolinite, fluid and (?)HFO inclusions.1275/3-KF01BFine-grained crystal -2, clear border.1475/3-KF03Fine-grained crystal -3, centre (with inclusions).15*75/3-KF05Fine-grained crystal -3, centre (with inclusions).15*75/3-KF06Fine-grained crystal -3, centre in inclusions;1875/3-KF06AFine-grained crystal -3, centre (near point -06); very weak Pb-contamination.1975/4-KF01Groundmass crystal -1, border with inclusions.2075/4-KF03Groundmass crystal -1, intermediate zone with                                                                                                                                                                                                                                                                                                                                                                                                                                                   | 5<br>6                |               |                                                            |  |
| 675/1-KF15Neoformed fine-grained crystal -4, border.775/1-KF13Neoformed fine-grained crystal -4, centre.875/1-KF14Neoformed fine-grained crystal -4, intermediate zone.975/3KF01Fine-grained crystal -1, intermediate zone, poor in inclusion1075/3-KF02Fine-grained crystal -1, clear border - free of inclusions; Y-(trace) contents.1175/3-KF01AFine-grained crystal -1, centre very rich in kaolinite, fluid and (?)HFO inclusions.1275/3-KF01BFine-grained crystal -1, clouded centre (same as -01A).1375/3-KF03Fine-grained crystal -2, clear border.1475/3-KF05Fine-grained crystal -3, clear border.1675/3-KF05AFine-grained crystal -3, centre (with inclusions).17*75/3-KF06AFine-grained crystal -3, centre in inclusions; weak Pb-contamination.1875/3-KF01Groundmass crystal -3, centre (mear point -06); very weak Pb-contamination.1975/4-KF02Groundmass crystal -1, centre with inclusions.2075/4-KF03Groundmass crystal -1, centre with inclusions.2175/4-KF03Groundmass crystal -1, intermediate zone with                                                                                                                                                                                                                                                                                                                                                    | 6                     |               | •                                                          |  |
| <ul> <li>7 75/1-KF13 Neoformed fine-grained crystal -4, centre.</li> <li>8 75/1-KF14 Neoformed fine-grained crystal -4, intermediate zone.</li> <li>9 75/3KF01 Fine-grained crystal -1, intermediate zone, poor in inclusion</li> <li>10 75/3-KF02 Fine-grained crystal -1, clear border - free of inclusions; Y-(trace) contents.</li> <li>11 75/3-KF01A Fine-grained crystal -1, centre very rich in kaolinite, fluid and (?)HFO inclusions.</li> <li>12 75/3-KF01B Fine-grained crystal -1, clouded centre (same as -01A).</li> <li>13 75/3-KF03 Fine-grained crystal -2, clear border.</li> <li>14 75/3-KF04 Fine-grained crystal -2, clear border.</li> <li>16 75/3-KF05 Fine-grained crystal -3, clear border.</li> <li>16 75/3-KF06A Fine-grained crystal -3, centre-rich in inclusions; weak Pb-contamination.</li> <li>18 75/3-KF06A Fine-grained crystal -3, centre (near point -06); very weak Pb-contamination.</li> <li>19 75/4-KF01 Groundmass crystal -1, border with inclusions.</li> <li>20 75/4-KF02 Groundmass crystal -1, centre with inclusions.</li> </ul>                                                                                                                                                                                                                                                                                                |                       |               | •                                                          |  |
| 875/1-KF14Neoformed fine-grained crystal -4, intermediate zone.975/3KF01Fine-grained crystal -1, intermediate zone, poor in inclusion1075/3-KF02Fine-grained crystal -1, clear border - free of<br>inclusions; Y-(trace) contents.1175/3-KF01AFine-grained crystal -1, centre very rich in<br>kaolinite, fluid and (?)HFO inclusions.1275/3-KF01BFine-grained crystal -1, clouded centre (same as -01A).1375/3-KF03Fine-grained crystal -2, clear border.1475/3-KF03Fine-grained crystal -2, clouded centre (with inclusions).15*75/3-KF05Fine-grained crystal -3, clear border.1675/3-KF05AFine-grained crystal -3, centre-rich in inclusions;<br>weak Pb-contamination.1875/3-KF06AFine-grained crystal -3, centre (near point -06);<br>very weak Pb-contamination.1975/4-KF01Groundmass crystal -1, border with inclusions.2075/4-KF02Groundmass crystal -1, centre with inclusions.2175/4-KF03Groundmass crystal -1, intermediate zone with                                                                                                                                                                                                                                                                                                                                                                                                                                 | ,                     |               |                                                            |  |
| 975/3KF01Fine-grained crystal -1, intermediate zone, poor in inclusion1075/3-KF02Fine-grained crystal -1, clear border - free of<br>inclusions; Y-(trace) contents.1175/3-KF01AFine-grained crystal -1, centre very rich in<br>kaolinite, fluid and (?)HFO inclusions.1275/3-KF01BFine-grained crystal -1, clouded centre (same as -01A).1375/3-KF03Fine-grained crystal -2, clear border.1475/3-KF04Fine-grained crystal -2, clouded centre (with inclusions).15*75/3-KF05Fine-grained crystal -3, clear border.1675/3-KF05AFine-grained crystal -3, centre-rich in inclusions;<br>weak Pb-contamination.1875/3-KF06AFine-grained crystal -3, centre (near point -06);<br>very weak Pb-contamination.1975/4-KF01Groundmass crystal -1, border with inclusions.2075/4-KF03Groundmass crystal -1, centre with inclusions.2175/4-KF03Groundmass crystal -1, intermediate zone with                                                                                                                                                                                                                                                                                                                                                                                                                                                                                                | 8                     |               | - ·                                                        |  |
| 1075/3-KF02Fine-grained crystal -1, clear border - free of<br>inclusions; Y-(trace) contents.1175/3-KF01AFine-grained crystal -1, centre very rich in<br>kaolinite, fluid and (?)HFO inclusions.1275/3-KF01BFine-grained crystal -1, clouded centre (same as -01A).1375/3-KF03Fine-grained crystal -2, clear border.1475/3-KF04Fine-grained crystal -2, clouded centre (with inclusions).15*75/3-KF05Fine-grained crystal -3, clear border.1675/3-KF05AFine-grained crystal -3, clear border.17*75/3-KF06Fine-grained crystal -3, centre-rich in inclusions;<br>weak Pb-contamination.1875/3-KF06AFine-grained crystal -3, centre (near point -06);<br>very weak Pb-contamination.1975/4-KF01Groundmass crystal -1, border with inclusions.2075/4-KF02Groundmass crystal -1, centre with inclusions.2175/4-KF03Groundmass crystal -1, intermediate zone with                                                                                                                                                                                                                                                                                                                                                                                                                                                                                                                    |                       |               |                                                            |  |
| <ul> <li>inclusions; Y-(trace) contents.</li> <li>11 75/3-KF01A Fine-grained crystal -1, centre very rich in kaolinite, fluid and (?)HFO inclusions.</li> <li>12 75/3-KF01B Fine-grained crystal -1, clouded centre (same as -01A).</li> <li>13 75/3-KF03 Fine-grained crystal -2, clear border.</li> <li>14 75/3-KF04 Fine-grained crystal -2, clouded centre (with inclusions).</li> <li>15* 75/3-KF05 Fine-grained crystal -3, clear border.</li> <li>16 75/3-KF05A Fine-grained crystal -3, intermediate zone with inclusions.</li> <li>17* 75/3-KF06 Fine-grained crystal -3, centre-rich in inclusions; weak Pb-contamination.</li> <li>18 75/3-KF06A Fine-grained crystal -3, centre (near point -06); very weak Pb-contamination.</li> <li>19 75/4-KF01 Groundmass crystal -1, border with inclusions.</li> <li>20 75/4-KF02 Groundmass crystal -1, intermediate zone with</li> </ul>                                                                                                                                                                                                                                                                                                                                                                                                                                                                                   |                       |               | ÷                                                          |  |
| 1175/3-KF01AFine-grained crystal -1, centre very rich in<br>kaolinite, fluid and (?)HFO inclusions.1275/3-KF01BFine-grained crystal -1, clouded centre (same as -01A).1375/3-KF03Fine-grained crystal -2, clear border.1475/3-KF04Fine-grained crystal -2, clouded centre (with inclusions).15*75/3-KF05Fine-grained crystal -3, clear border.1675/3-KF05AFine-grained crystal -3, intermediate zone with inclusions.17*75/3-KF06Fine-grained crystal -3, centre-rich in inclusions;<br>weak Pb-contamination.1875/3-KF06AFine-grained crystal -3, centre (near point -06);<br>very weak Pb-contamination.1975/4-KF01Groundmass crystal -1, border with inclusions.2075/4-KF03Groundmass crystal -1, intermediate zone with                                                                                                                                                                                                                                                                                                                                                                                                                                                                                                                                                                                                                                                     | 40                    | 10/0 10 00    |                                                            |  |
| kaolinite, fluid and (?)HFO inclusions.1275/3-KF01B1375/3-KF031475/3-KF041475/3-KF0415*75/3-KF051675/3-KF05A17*75/3-KF06A1875/3-KF06A1975/4-KF011975/4-KF022075/4-KF032175/4-KF032175/4-KF032175/4-KF032175/4-KF032175/4-KF032175/4-KF032175/4-KF032275/4-KF032375/4-KF032475/4-KF032575/4-KF032675/4-KF032775/4-KF032875/4-KF032975/4-KF032075/4-KF032175/4-KF032175/4-KF03                                                                                                                                                                                                                                                                                                                                                                                                                                                                                                                                                                                                                                                                                                                                                                                                                                                                                                                                                                                                    | 11                    | 75/3-KF01A    |                                                            |  |
| 1275/3-KF01BFine-grained crystal -1, clouded centre (same as -01A).1375/3-KF03Fine-grained crystal -2, clear border.1475/3-KF04Fine-grained crystal -2, clouded centre (with inclusions).15*75/3-KF05Fine-grained crystal -3, clear border.1675/3-KF05AFine-grained crystal -3, intermediate zone with inclusions.17*75/3-KF06Fine-grained crystal -3, centre-rich in inclusions;<br>weak Pb-contamination.1875/3-KF06AFine-grained crystal -3, centre (near point -06);<br>very weak Pb-contamination.1975/4-KF01Groundmass crystal -1, border with inclusions.2075/4-KF02Groundmass crystal -1, centre with inclusions.2175/4-KF03Groundmass crystal -1, intermediate zone with                                                                                                                                                                                                                                                                                                                                                                                                                                                                                                                                                                                                                                                                                               | 1.                    | 1010 100 0-11 | • • • ·                                                    |  |
| 1375/3-KF03Fine-grained crystal -2, clear border.1475/3-KF04Fine-grained crystal -2, clouded centre (with inclusions).15*75/3-KF05Fine-grained crystal -3, clear border.1675/3-KF05AFine-grained crystal -3, intermediate zone with inclusions.17*75/3-KF06Fine-grained crystal -3, centre-rich in inclusions;<br>weak Pb-contamination.1875/3-KF06AFine-grained crystal -3, centre (near point -06);<br>very weak Pb-contamination.1975/4-KF01Groundmass crystal -1, border with inclusions.2075/4-KF02Groundmass crystal -1, centre with inclusions.2175/4-KF03Groundmass crystal -1, intermediate zone with                                                                                                                                                                                                                                                                                                                                                                                                                                                                                                                                                                                                                                                                                                                                                                  | 12                    | 75/3.KF01B    |                                                            |  |
| 1475/3-KF04Fine-grained crystal -2, clouded centre (with inclusions).15*75/3-KF05Fine-grained crystal -3, clear border.1675/3-KF05AFine-grained crystal -3, intermediate zone with inclusions.17*75/3-KF06Fine-grained crystal -3, centre-rich in inclusions;<br>weak Pb-contamination.1875/3-KF06AFine-grained crystal -3, centre (near point -06);<br>very weak Pb-contamination.1975/4-KF01Groundmass crystal -1, border with inclusions.2075/4-KF02Groundmass crystal -1, centre with inclusions.2175/4-KF03Groundmass crystal -1, intermediate zone with                                                                                                                                                                                                                                                                                                                                                                                                                                                                                                                                                                                                                                                                                                                                                                                                                   |                       |               |                                                            |  |
| 15*75/3-KF05Fine-grained crystal -3, clear border.1675/3-KF05AFine-grained crystal -3, intermediate zone with inclusions.17*75/3-KF06Fine-grained crystal -3, centre-rich in inclusions;<br>weak Pb-contamination.1875/3-KF06AFine-grained crystal -3, centre (near point -06);<br>very weak Pb-contamination.1975/4-KF01Groundmass crystal -1, border with inclusions.2075/4-KF02Groundmass crystal -1, centre with inclusions.2175/4-KF03Groundmass crystal -1, intermediate zone with                                                                                                                                                                                                                                                                                                                                                                                                                                                                                                                                                                                                                                                                                                                                                                                                                                                                                        |                       |               | <b>₩</b>                                                   |  |
| 1675/3-KF05AFine-grained crystal -3, intermediate zone with inclusions.17*75/3-KF06Fine-grained crystal -3, centre-rich in inclusions;<br>weak Pb-contamination.1875/3-KF06AFine-grained crystal -3, centre (near point -06);<br>very weak Pb-contamination.1975/4-KF01Groundmass crystal -1, border with inclusions.2075/4-KF02Groundmass crystal -1, centre with inclusions.2175/4-KF03Groundmass crystal -1, intermediate zone with                                                                                                                                                                                                                                                                                                                                                                                                                                                                                                                                                                                                                                                                                                                                                                                                                                                                                                                                          |                       |               | - ·                                                        |  |
| 17*75/3-KF06Fine-grained crystal -3, centre-rich in inclusions;<br>weak Pb-contamination.1875/3-KF06AFine-grained crystal -3, centre (near point -06);<br>very weak Pb-contamination.1975/4-KF01Groundmass crystal -1, border with inclusions.2075/4-KF02Groundmass crystal -1, centre with inclusions.2175/4-KF03 .Groundmass crystal -1, intermediate zone with                                                                                                                                                                                                                                                                                                                                                                                                                                                                                                                                                                                                                                                                                                                                                                                                                                                                                                                                                                                                               |                       | -             |                                                            |  |
| <ul> <li>18 75/3-KF06A Fine-grained crystal -3, centre (near point -06);<br/>very weak Pb-contamination.</li> <li>19 75/4-KF01 Groundmass crystal -1, border with inclusions.</li> <li>20 75/4-KF02 Groundmass crystal -1, centre with inclusions.</li> <li>21 75/4-KF03 . Groundmass crystal -1, intermediate zone with</li> </ul>                                                                                                                                                                                                                                                                                                                                                                                                                                                                                                                                                                                                                                                                                                                                                                                                                                                                                                                                                                                                                                             |                       | -             |                                                            |  |
| <ul> <li>very weak Pb-contamination.</li> <li>75/4-KF01 Groundmass crystal -1, border with inclusions.</li> <li>75/4-KF02 Groundmass crystal -1, centre with inclusions.</li> <li>75/4-KF03 , Groundmass crystal -1, intermediate zone with</li> </ul>                                                                                                                                                                                                                                                                                                                                                                                                                                                                                                                                                                                                                                                                                                                                                                                                                                                                                                                                                                                                                                                                                                                          |                       | ····          | - · ·                                                      |  |
| <ul> <li>very weak Pb-contamination.</li> <li>75/4-KF01 Groundmass crystal -1, border with inclusions.</li> <li>75/4-KF02 Groundmass crystal -1, centre with inclusions.</li> <li>75/4-KF03 , Groundmass crystal -1, intermediate zone with</li> </ul>                                                                                                                                                                                                                                                                                                                                                                                                                                                                                                                                                                                                                                                                                                                                                                                                                                                                                                                                                                                                                                                                                                                          | 18                    | 75/3-KF06A    | Fine-grained crystal -3, centre (near point -06);          |  |
| 2075/4-KF02Groundmass crystal -1, centre with inclusions.2175/4-KF03Groundmass crystal -1, intermediate zone with                                                                                                                                                                                                                                                                                                                                                                                                                                                                                                                                                                                                                                                                                                                                                                                                                                                                                                                                                                                                                                                                                                                                                                                                                                                               |                       |               |                                                            |  |
| 2075/4-KF02Groundmass crystal -1, centre with inclusions.2175/4-KF03Groundmass crystal -1, intermediate zone with                                                                                                                                                                                                                                                                                                                                                                                                                                                                                                                                                                                                                                                                                                                                                                                                                                                                                                                                                                                                                                                                                                                                                                                                                                                               | 19                    | 75/4-KF01     | Groundmass crystal -1, border with inclusions.             |  |
| 21 75/4-KF03 . Groundmass crystal -1, intermediate zone with                                                                                                                                                                                                                                                                                                                                                                                                                                                                                                                                                                                                                                                                                                                                                                                                                                                                                                                                                                                                                                                                                                                                                                                                                                                                                                                    | 20                    | 75/4-KF02     | -                                                          |  |
| •                                                                                                                                                                                                                                                                                                                                                                                                                                                                                                                                                                                                                                                                                                                                                                                                                                                                                                                                                                                                                                                                                                                                                                                                                                                                                                                                                                               |                       |               | Groundmass crystal -1, intermediate zone with              |  |
| inclusions; Ce-, Y- (trace) contents.                                                                                                                                                                                                                                                                                                                                                                                                                                                                                                                                                                                                                                                                                                                                                                                                                                                                                                                                                                                                                                                                                                                                                                                                                                                                                                                                           |                       |               | inclusions; Ce-, Y- (trace) contents.                      |  |
| 22 78/2-KF28 Medium-grained crystal, border with inclusions.                                                                                                                                                                                                                                                                                                                                                                                                                                                                                                                                                                                                                                                                                                                                                                                                                                                                                                                                                                                                                                                                                                                                                                                                                                                                                                                    | 22                    | 78/2-KF28     | Medium-grained crystal, border with inclusions.            |  |
| 23 78/2-KF26 Medium-grained crystal, border with inclusions.                                                                                                                                                                                                                                                                                                                                                                                                                                                                                                                                                                                                                                                                                                                                                                                                                                                                                                                                                                                                                                                                                                                                                                                                                                                                                                                    | 23                    | 78/2-KF26     | Medium-grained crystal, border with inclusions.            |  |
| 24 78/2-KF27 Medium-grained crystal, border with inclusions;                                                                                                                                                                                                                                                                                                                                                                                                                                                                                                                                                                                                                                                                                                                                                                                                                                                                                                                                                                                                                                                                                                                                                                                                                                                                                                                    | 24                    | 78/2-KF27     | Medium-grained crystal, border with inclusions;            |  |
| Fe-(minor) contents.                                                                                                                                                                                                                                                                                                                                                                                                                                                                                                                                                                                                                                                                                                                                                                                                                                                                                                                                                                                                                                                                                                                                                                                                                                                                                                                                                            |                       |               | Fe-(minor) contents.                                       |  |
| 25 78/2-KF29 Medium-grained crystal, intermediate zone with inclusion                                                                                                                                                                                                                                                                                                                                                                                                                                                                                                                                                                                                                                                                                                                                                                                                                                                                                                                                                                                                                                                                                                                                                                                                                                                                                                           | 25                    | 78/2-KF29     | Medium-grained crystal, intermediate zone with inclusions. |  |
| 26 78/2-KF30 Medium-grained crystal, centre with inclusions.                                                                                                                                                                                                                                                                                                                                                                                                                                                                                                                                                                                                                                                                                                                                                                                                                                                                                                                                                                                                                                                                                                                                                                                                                                                                                                                    | 26                    | 78/2-KF30     | Medium-grained crystal, centre with inclusions.            |  |
| 27 78/2-KF31 Medium-grained crystal, centre with inclusions.                                                                                                                                                                                                                                                                                                                                                                                                                                                                                                                                                                                                                                                                                                                                                                                                                                                                                                                                                                                                                                                                                                                                                                                                                                                                                                                    | 27                    | 78/2-KF31     | Medium-grained crystal, centre with inclusions.            |  |
| 28 78/3-KF12 Fine-grained groundmass crystal with inclusions;                                                                                                                                                                                                                                                                                                                                                                                                                                                                                                                                                                                                                                                                                                                                                                                                                                                                                                                                                                                                                                                                                                                                                                                                                                                                                                                   | 28                    | 78/3-KF12     | Fine-grained groundmass crystal with inclusions;           |  |
| Y-(trace) contents.                                                                                                                                                                                                                                                                                                                                                                                                                                                                                                                                                                                                                                                                                                                                                                                                                                                                                                                                                                                                                                                                                                                                                                                                                                                                                                                                                             |                       |               |                                                            |  |
| 29 78/3-KF13 Fine-grained groundmass crystal with inclusions;                                                                                                                                                                                                                                                                                                                                                                                                                                                                                                                                                                                                                                                                                                                                                                                                                                                                                                                                                                                                                                                                                                                                                                                                                                                                                                                   | 29                    | 78/3-KF13     | Fine-grained groundmass crystal with inclusions;           |  |
| Fe-(minor) contents.                                                                                                                                                                                                                                                                                                                                                                                                                                                                                                                                                                                                                                                                                                                                                                                                                                                                                                                                                                                                                                                                                                                                                                                                                                                                                                                                                            |                       |               | • •                                                        |  |
| 30 78/3-KF13B Fine-grained groundmass crystal with inclusions;                                                                                                                                                                                                                                                                                                                                                                                                                                                                                                                                                                                                                                                                                                                                                                                                                                                                                                                                                                                                                                                                                                                                                                                                                                                                                                                  | 30                    | 78/3-KF13B    | -                                                          |  |
| Fe-(minor) contents.                                                                                                                                                                                                                                                                                                                                                                                                                                                                                                                                                                                                                                                                                                                                                                                                                                                                                                                                                                                                                                                                                                                                                                                                                                                                                                                                                            |                       |               | Fe-(minor) contents.                                       |  |

| Anal, No. | Sample No.          | Descriptions                                                                                          |  |
|-----------|---------------------|-------------------------------------------------------------------------------------------------------|--|
| 31        | 78/ <b>3-KF</b> 11  | Fine-grained groundmass crystal with inclusions.                                                      |  |
| 32*       | 78/6-KF21           | Fine-grained groundmass crystal -1, border with inclusions.                                           |  |
| 33*       | 78/6-KF22           | Fine-grained groundmass crystal -1, intermediate zone with inclusions.                                |  |
| 34*       | 78/6-KF23           | Fine-grained groundmass crystal -2, border, in contact with fluorite.                                 |  |
| 35        | 78/6-KF24           | Fine-grained groundmass crystal -3, border with inclusions; in contact with zircon.                   |  |
| 36*       | 78/6 <b>-K</b> F25  | Fine-grained groundmass crystal -3, intermediate zone with inclusions.                                |  |
| 37*       | 78/7-KF01           | Fine-grained groundmass crystal, border with inclusions; in contact with zircon; Fe-(minor) contents. |  |
| 38*       | 78/8-KF06           | Neoformed microcrystal -1, grown into kaolinite;<br>border free of inclusions.                        |  |
| 39        | 78/8-KF07           | Neoformed microcrystal -1, centre, free of inclusions.                                                |  |
| 40        | 78/8-KF08           | Fine-grained groundmass crystal -2, intermediate zone with inclusions; Y-(trace) contents.            |  |
| 41        | 78/8-KF09           | Fine-grained groundmass crystal -2, intermediate zone with inclusions.                                |  |
| 42        | 78/8-KF09A          | Fine-grained groundmass crystal -2, border with inclusions.                                           |  |
| 43        | 78/9- <b>KF</b> 01  | Microcrystal finely intergrown with illite/sericite.                                                  |  |
| 44        | 110/1-KF66          | Microcrystal -1, border with zircon; pale blue cathodoluminescence.                                   |  |
| 45        | 110/1-KF67          | Microcrystal -1, centre, pale blue cathodoluminescence.                                               |  |
| 46*       | 110/1-KF68          | Microcrystal -1, border with zircon; red cathodo-<br>luminescence; Fe-(minor) contents.               |  |
| 47        | 110/1-KF69          | Microcrystal -1, centre; red cathodoluminescence;<br>Fe-(minor) contents.                             |  |
| 48        | 110/1-KF65          | Microcrystal -1, intermediate zone; red cathodo-<br>luminescence; Fe-(minor) contents.                |  |
| 49        | 110/1-KF70          | Microcrystal -2, intermediate zone.                                                                   |  |
| 50        | 110/1-KF71          | Microcrystal -2, border with zircon, Y-(minor) contents.                                              |  |
| 51        | 110/3-KF01          | Coarse-grained phenocryst -1, centre, very rich in inclusions                                         |  |
| 52        | 110/ <b>3-KF</b> 02 | Coarse phenocryst -1, intermediate zone, very rich in inclusions.                                     |  |
| 53        | 110/3-KF03          | Coarse phenocryst -1, intermediate zone; very rich in inclusions.                                     |  |
| 54        | 110/3-KF04          | Coarse phenocryst -1, border with illite/sericite;<br>with inclusions.                                |  |
| 55        | 110/3-KF04A         | Coarse phenocryst -1, border with pyrite; with inclusions.                                            |  |
| 56        | 110/3-KFM22         | Fine-grained groundmass crystal -2, centre with inclusions.                                           |  |
|           |                     |                                                                                                       |  |

| Anal. No, | Sample No.  | Descriptions                                                                  |
|-----------|-------------|-------------------------------------------------------------------------------|
| 57*       | 110/3-KFM20 | Fine-grained groundmass crystal -2, border with inclusions.                   |
| 58        | 110/3-KFM21 | Fine-grained groundmass crystal -2, intermediate zone with inclusions.        |
| 59        | 110/3-KFM19 | Fine-grained groundmass crystal -2, border with inclusions.                   |
| 60        | 110/4-KF10  | Coarse phenocryst -1, border with kaolinite;<br>with inclusions.              |
| 61        | 110/4-KF11  | Coarse phenocryst -1, border with kaolinite; with inclusions                  |
| 62*       | 110/4-KF12  | Coarse phenocryst -1, intermediate zone with inclusions.                      |
| 63        | 110/4-KF13  | Coarse phenocryst -1, centre with inclusions.                                 |
| 64        | 110/4-KFM29 | Fine-grained groundmass crystal, border with inclusions; Fe-(minor) contents. |
| 65        | 110/4-KFM28 | Fine-grained groundmass crystal with inclusions.                              |
| 66*       | 110/4-KFM27 | Fine-grained groundmass crystal with inclusions.                              |
| 67        | 110/4-KFM26 | Fine-grained groundmass crystal with inclusions.                              |

\*Analysis not reported.

|     | ~ |
|-----|---|
| - 2 |   |
|     |   |
|     |   |

|                                | Crystal m  | atrix: fine-  | grained ce         | entre          |           | Crystal matrix: fine | -grained int | termediate zone   | Crystal n                                     | natrix: fine | -grained cl | ear rim  |
|--------------------------------|------------|---------------|--------------------|----------------|-----------|----------------------|--------------|-------------------|-----------------------------------------------|--------------|-------------|----------|
| Sample                         | 75/3-KF01A | 75/3-KF01B    | 75/ <u>3-</u> KF04 | 75/3-KF06A     |           | 75/3-KF01            | 75/3-KF05A   |                   | 75/3-KF02                                     |              | 75/3-KF03   |          |
| SiO <sub>2</sub>               | 64.07      | 63.51         | 63.66              | 63.12          |           | 63.00                | 63.83        |                   | 63.75                                         |              | 63.75       |          |
| FeO                            | 0.00       | 0.00          | 0.00               | 0.00           |           | 0.00                 | 0.00         |                   | 0.00                                          |              | 0.00        |          |
| Na <sub>2</sub> O              | 0.19       | 0.16          | 0.26               | 0.19           |           | 0.44                 | 0.17         |                   | 0.09                                          |              | 0.13        |          |
| MgO                            | 0.00       | 0.00          | 0.00               | 0.00           |           | 0.00                 | 0.00         |                   | 0.00                                          |              | 0.00        |          |
| K <sub>2</sub> O               | 16.02      | 16.16         | 15.84              | 15.77          |           | 15.89                | 16.18        |                   | 16.33                                         |              | 16.08       |          |
| Al <sub>2</sub> O <sub>3</sub> | 18.11      | 17.62         | 17_54              | 18.06          |           | 17.68                | 18.27        |                   | 17.64                                         |              | 18.02       |          |
| UÔ2                            | 0.00       | 0,00          | 0.00               | 0.00           |           | 0.00                 | 0.00         |                   | 0.00                                          |              | 0.00        |          |
| ThO <sub>2</sub>               | 0.00       | 0.00          | 0.00               | 0.00           |           | 0.00                 | 0.00         |                   | 0.00                                          |              | 0.00        |          |
| Yb <sub>2</sub> O <sub>3</sub> | 0.00       | 0.00          | 0.00               | 0.00           |           | 0.00                 | 0.00         |                   | 0.00                                          |              | 0.00        |          |
| Ce <sub>2</sub> O <sub>3</sub> | 0.00       | 0.00          | 0.00               | 0.00           |           | 0.00                 | 0.00         |                   | 0.00                                          |              | 0.00        |          |
| Y <sub>2</sub> O <sub>3</sub>  | 0.00       | 0.00          | 0.00               | 0.00           |           | 0.00                 | 0.00         |                   | 0.05                                          |              | 0.00        |          |
| La <sub>2</sub> O <sub>3</sub> | 0.00       | 0.00          | 0.00               | 0.00           |           | 0.00                 | 0.00         |                   | 0.00                                          |              | 0.00        |          |
| <u>Total (wt.%)</u>            | 98.39      | <u>9</u> 7.44 | 97.29              | 9 <u>7.1</u> 4 |           | 97.01                | 98.44        |                   | 97.86                                         |              | 97.98       |          |
| Or                             | 97,94      | 98.94         | 97.85              | 97.85          |           | 95.79                | 97.96        |                   | 98.99                                         |              | 98.97       |          |
| <u>Ab</u>                      | 2.06       | 1.06          | 2.15               | 2.15           |           | 4.21                 | 2.04         |                   | 1.01                                          |              | 1.03        |          |
| <b></b>                        |            |               |                    |                |           | Crystal matrix: med  | lium-graine  | d centre          | · <b>····</b> ······························· |              | <u> </u>    | ·        |
| Sample                         | 75/4-KF02  | 78/2-KF30     | 78/2-KF31          | 78/3-KF12      | 78/3-KF13 | 78/3-KF13B 78/3-KF11 | 78/9-KF01    | 110/1-KF67 110/1- | KF69 110/3-KF22                               | 110/4-KF26   | 110/4-KF27  | 110/4-KI |

| Sample                         | 75/4-KF02 | 78/2-KF30 | 78/2-KF31 | 78/3-KF12 | 78/3-KF13 | 78/3-KF13B    | 78/3-KF11 | 78/9-KF01 | 110/1-KF67 | 110/1-KF69    | 110/3-KF22 | 110/4-KF26 | 110/4-KF27 | 110/4-K |
|--------------------------------|-----------|-----------|-----------|-----------|-----------|---------------|-----------|-----------|------------|---------------|------------|------------|------------|---------|
| SiOz                           | 64.23     | 63.68     | 65.23     | 65.84     | 64.54     | 64.9 <b>2</b> | 65.50     | 63.70     | 63.97      | 64.11         | 64.87      | 65.59      | 64.17      | 63.37   |
| FeO                            | 0.00      | 0.00      | 0.00      | 0.00      | 0.90      | 0.59          | 0.00      | 0.00      | 0.00       | 0.46          | 0.00       | 0.00       | 0.00       | 0.00    |
| Na <sub>2</sub> O              | 0.25      | 0.18      | 0.11      | 0.40      | 0.38      | 0.30          | 0.26      | 0.34      | 0.00       | 0.11          | 0.00       | 0.10       | 0.18       | 0.14    |
| MgC                            | 0.00      | 0.00      | 0.00      | 0.00      | 0.00      | 0.00          | 0.00      | 0.00      | 0.00       | 0.00          | 0.00       | 0.00       | 0.00       | 0.00    |
| K20                            | 15.71     | 15.88     | 16.42     | 16.10     | 16.41     | 16.15         | 16.33     | 15.94     | 16.24      | 16.29         | 16.83      | 16.89      | 16.35      | 15.98   |
| Al <sub>2</sub> O <sub>3</sub> | 17.71     | 17.98     | 18.16     | 18.33     | 18.26     | 18.49         | 18.08     | 17.41     | 18.07      | 18.04         | 18.23      | 18.10      | 18.64      | 17.61   |
| UÕ2                            | 0.00      | 0.00      | 0.00      | 0.00      | 0.00      | 0.00          | 0.00      | 0.00      | 0.00       | 0.00          | 0.00       | 0.00       | 0.00       | 0.00    |
| ThO <sub>2</sub>               | 0.00      | 0.00      | 0.00      | 0.00      | 0.00      | 0.00          | 0.00      | 0.00      | 0.00       | 0.00          | 0.00       | 0.00       | 0.00       | 0.00    |
| Yb <sub>2</sub> O <sub>3</sub> | 0.00      | 0.00      | 0.00      | 0.00      | 0.00      | 0.00          | 0.00      | 0.00      | 0.00       | 0.00          | 0.00       | 0.00       | 0.00       | 0.00    |
| Ce <sub>2</sub> O <sub>3</sub> | 0.00      | 0.00      | 0.00      | 0.00      | 0.00      | 0.00          | 0.00      | 0.00      | 0.00       | 0.00          | 0.00       | 0.00       | 0.00       | 0.00    |
| Y203                           | 0.00      | 0.00      | 0.00      | 0.09      | 0.00      | 0.00          | 0.00      | 0.00      | 0.00       | 0.00          | 0.00       | 0.00       | 0.00       | 0.00    |
| La <sub>2</sub> O <sub>3</sub> | 0.00      | 0.00      | 0.00      | 0.00      | 0.00      | 0.00          | 0.00      | 0.00      | 0.00       | 0.00          | 0.00       | 0.00       | 0.00       | 0.00    |
| <u>Total (wt.%)</u>            | 97.90     | 97.72     | 99.93     | 100.75    | 100.49    | 100.45        | 100.18    | 97.39     | 98.28      | <b>99</b> .01 | 99.93      | 100.69     | 99.33      | 97.11   |
| Or                             | 97.92     | 97.94     | 98.97     | 95.92     | 96.97     | 96.94         | 97.96     | 96.84     | 100.00     | 98.98         | 100.00     | 98.92      | 97.98      | 99.00   |
|                                | 2.08      | 2.06      | 1.03      | 4.08      | 3.03      | 3.06          | 2.04      | 3.16      | 0.00       | 1.02          | 0.00       | 1.08       | 2.02       | 1.00    |

**N** N

|                                |           | Crystal n | atrix: med | lium-grain | ed intermed | liate zon <del>c</del> |            |
|--------------------------------|-----------|-----------|------------|------------|-------------|------------------------|------------|
| Sample                         | 75/4-KF03 | 78/2-KF29 | 78/8-KF08  | 78/8-KF09  | 110/1-KF65  | 110/1-KF70             | 110/3-KF21 |
| SiO <sub>2</sub>               | 63.38     | 63.53     | 64.53      | 63,66      | 63.96       | 63.51                  | 63.88      |
| FeO                            | 0.00      | 0.00      | 0.00       | 0.00       | 0.43        | 0.00                   | 0.00       |
| Na <sub>2</sub> O              | 0.28      | 0.15      | 0.16       | 0.27       | 0.08        | 0.09                   | 0.05       |
| MgO                            | 0.00      | 06.0      | 0.00       | 0.00       | 00.0        | 0.00                   | 0.00       |
| K <sub>2</sub> O               | 15.52     | 16.59     | 15.81      | 16.06      | 15.95       | 16.05                  | 16.86      |
| Al <sub>2</sub> O <sub>3</sub> | 17.30     | 18.66     | 18.68      | 17.61      | 17.84       | 17.94                  | 18,30      |
| UO2                            | 0.00      | 0.00      | 0.00       | 0.00       | 0.00        | 0.00                   | 0.00       |
| ThO <sub>2</sub>               | 0.00      | 0.00      | 0.00       | 0.00       | 0.00        | 0.00                   | 0.00       |
| Yb <sub>2</sub> O <sub>3</sub> | 0.00      | 0.00      | 0.00       | 0.00       | 0.00        | 0.00                   | 0.00       |
| Ce <sub>2</sub> O <sub>3</sub> | 0,18      | 0.00      | 0.00       | 0.00       | 0.00        | 0.00                   | 0.00       |
| Y <sub>2</sub> O <sub>3</sub>  | 0.09      | 0.00      | 0.04       | 0.00       | 0.00        | 0.00                   | 0.00       |
| La <sub>2</sub> O <sub>3</sub> | 0.00      | 0.00      | 0.00       | 0.00       | 0.00        | 0.00                   | 0.00       |
| Total (wt.%)                   | 96.75     | 98.92     | 99.22      | 97.61      | 98.26       | 97.59                  | 99.09      |
| Òr                             | 97.80     | 99.00     | 97.89      | 97,89      | 98.96       | 98.94                  | 100.00     |
| Ab                             | 2.20      | 1.00      | 2.11       | 2.11       | 1.04        | 1.06                   | 0.00       |

|                                |           |           |           | Crystal n | natrix: med | lium-graine | d rim      |            |            |           |
|--------------------------------|-----------|-----------|-----------|-----------|-------------|-------------|------------|------------|------------|-----------|
| Sample                         | 75/4-KF01 | 78/2-KF28 | 78/2-KF26 | 78/2-KF27 | 78/6-KF24   | 78/8-KF09A  | 110/1-KF66 | 110/1-KF71 | 110/3-KF19 | 110/4-KF2 |
| SiO <sub>2</sub>               | 64.37     | 64.42     | 63.40     | 64.93     | 64.55       | 64.55       | 63.64      | 63.73      | 64.09      | 64.77     |
| FeO                            | 0.00      | 0.00      | 0.00      | 0.59      | 0.00        | 0.00        | 0.00       | 0.00       | 0.00       | 0.56      |
| Na <sub>2</sub> O              | 0.32      | 0.06      | 0.13      | 0.09      | 0.18        | 0,17        | 0.00       | 0.00       | 0.00       | 0.18      |
| MgO                            | 0.00      | 0.00      | 0.00      | 0.00      | 0.00        | 0.00        | 0.00       | 6.00       | 0.00       | 0.00      |
| K <sub>2</sub> O               | 15.72     | 16.26     | 16.75     | 16.13     | 16.35       | 16.23       | 16.75      | 16.39      | 17.07      | 16.76     |
| Al <sub>2</sub> O <sub>3</sub> | 17.82     | 18.71     | 18.03     | 18.63     | 18.11       | 18.34       | 17.70      | 18,41      | 17.82      | 17.58     |
| UO <sub>2</sub>                | 0.00      | 0.00      | 0.00      | 0.00      | 0.00        | 0.00        | 0.00       | 0.00       | 0.00       | 0.00      |
| ThO <sub>2</sub>               | 0.00      | 0.00      | 0.00      | 0.00      | 0.00        | 00.0        | 0.00       | 00.0       | 0.00       | 0.00      |
| YD2O3                          | 0.00      | 0.00      | 9.00      | 0.00      | 0.00        | 0.00        | 0.00       | 0.00       | 0.00       | 0.00      |
| Ce2O3                          | 0.00      | 0.00      | 0.00      | 0.00      | 0.00        | 0.00        | 0.00       | 0.00       | 0.00       | 0.00      |
| ¥2O3                           | 0.00      | 0.00      | 0.00      | 0.00      | 0.00        | 0.00        | 0.00       | 0.20       | 0.00       | 0.00      |
| La2O3                          | 0.00      | 0.00      | 0.00      | 0.00      | 0.00        | 0.00        | 0.00       | 0.00       | 0.00       | 0.00      |
| Total (wt.%)                   | 98.22     | 99.46     | 98.31     | 100.36    | 99.18       | 99.28       | 98.10      | 98.73      | 98.98      | 99.85     |
| Or                             | 96.91     | 98.97     | 90.91     | 98.95     | 97.98       | 97.96       | 100.00     | 100.00     | 100.00     | 98.02     |
| Ab                             | 3.09      | 1.03      | 9.09      | 1.05      | 2.02        | 2.04        | 0.00       | 0.00       | 0.00       | 1.98      |

|                                | Crystal matrix: | phenocryst centre | Crystal matrix | : phenocryst intermediate zone | Crystal m  | atrix: pheno | ocryst rim |                     |
|--------------------------------|-----------------|-------------------|----------------|--------------------------------|------------|--------------|------------|---------------------|
| Sample                         | 110/3-KF01      | 110/4-KF13        | 110/3-KF02     | 110/3-KF03                     | 110/3-KF04 | 110/3-KF04A  | 110/4-KF10 | 110/4 <b>-KF1</b> 1 |
| SiO <sub>2</sub>               | 64.41           | 63.76             | 63.88          | 64.88                          | 63.94      | 65.07        | 64.33      | 64.23               |
| FeO                            | 0.00            | 0.00              | 0.00           | 0.00                           | 0.00       | 0.00         | 0.00       | 0.00                |
| Na <sub>2</sub> O              | 0.00            | 0.00              | 0.05           | 0.05                           | 0.10       | 0.00         | 0.00       | 0.13                |
| MgO                            | 0.00            | 0.00              | 0.00           | 0.00                           | 0.00       | 0.00         | 0.00       | 0.00                |
| K <sub>2</sub> O               | 15.62           | 16.88             | 16.04          | 16.59                          | 17.09      | 16.38        | 16.70      | 16.89               |
| Al <sub>2</sub> O <sub>3</sub> | 18.23           | 17.71             | 18.04          | 18.30                          | 18.16      | 18.42        | 17.99      | 18.38               |
| UO <sub>2</sub>                | 0.00            | 0.00              | 0.00           | 0.00                           | 0.00       | 0.00         | 0.00       | 0.00                |
| ThO <sub>2</sub>               | 0.00            | 0.00              | 0.00           | 0.00                           | 0.00       | 0.00         | 0.00       | 0.00                |
| Yb <sub>2</sub> O <sub>3</sub> | 0.00            | 0.00              | 0.00           | 0.00                           | 0.00       | 0.00         | 0.00       | 0.00                |
| Ce <sub>2</sub> O <sub>3</sub> | 0.00            | 0.00              | 0.00           | 0.00                           | 0.00       | 0.00         | 0.00       | 0.00                |
| Y <sub>2</sub> O <sub>3</sub>  | 0.00            | 0.00              | 0.00           | 0.00                           | 0.00       | 0.00         | 0.00       | 0.00                |
| $La_2O_3$                      | 0.00            | 0.00              | 0.00           | 0.00                           | 0.00       | 0.00         | 0.00       | 0.00                |
| Total (wt.9                    | %) 98.26        | 98.35             | 98.01          | 99.82                          | 99.29      | 99.87        | 99.03      | 99.63               |
| Or                             | 100.00          | 100.00            | 100.0          | 109.00                         | 99.03      | 100.00       | 100.00     | 100.00              |
| Ab                             | 0.00            | 0.00              | 0.00           | 0.00                           | 0.97       | 0.00         | 0.00       | 0.00                |

|                                |           | Crystal n | natrix: neol      | formed cen | tre       |           | Crystal u | natrix: neo   | formed clear rim |
|--------------------------------|-----------|-----------|-------------------|------------|-----------|-----------|-----------|---------------|------------------|
| Sample                         | 75/1-KF11 | 75/1-KF16 | <b>75/1-KF1</b> 7 | 75/1-KF18  | 75/1-KF13 | 78/8-KF07 | 75/1-KF12 | 75/1-KF14     | 75/1-KF15        |
| SiO <sub>2</sub>               | 63.26     | 63.73     | 63.43             | 63.92      | 63.38     | 63.86     | 63.50     | 63.56         | 63.40            |
| FeO                            | 0.00      | 0.00      | 0.00              | 0.00       | 0.00      | 0.00      | 0.00      | 0.00          | 0.00             |
| Na <sub>2</sub> O              | 0.10      | 0.15      | 0.09              | 0.19       | 0.00      | 0.13      | 0.10      | 0.16          | 0.11             |
| MgO                            | 0.00      | 0.00      | 0.00              | 0.00       | 0.00      | 0.00      | 0.00      | 0.00          | 0.00             |
| K <sub>2</sub> O               | 15.63     | 16.39     | 15.85             | 15.70      | 16.75     | 15.81     | 16.20     | 16.69         | 16.35            |
| Al <sub>2</sub> O <sub>3</sub> | 20.13     | 18.56     | 17.76             | 17.99      | 17.61     | 17.54     | 17.75     | 17.85         | 17.83            |
| UO <sub>2</sub>                | 0.00      | 0.00      | 0.00              | 0.00       | 0.00      | 0.00      | 0.00      | 0.00          | 0.00             |
| ThO <sub>2</sub>               | 0.00      | 0.00      | 0.00              | 0.00       | 0.00      | 0.00      | 0.00      | 0.00          | 0.00             |
| Yb2O3                          | 0.00      | 0.00      | 0.00              | 0.00       | 0.00      | 0.00      | 0.00      | 0.00          | 0.00             |
| Ce <sub>2</sub> O <sub>3</sub> | 0.00      | 0.00      | 0.00              | 0.00       | 0.00      | 0.00      | 0.00      | 0.00          | 0.00             |
| Y <sub>2</sub> O <sub>3</sub>  | 0.00      | 0.00      | 0.00              | 0.00       | 0.00      | 0.00      | 0.00      | 0.00          | 0.00             |
| La2O3                          | 0.00      | 0.00      | 0.00              | 0.00       | 0.00      | 0.00      | 0.00      | 0.00          | 0.00             |
| Total (wt.%)                   | 99.11     | 98.82     | 97.14             | 97.80      | 97.74     | 97.34     | 97.55     | 98.26         | 97.68            |
| Or                             | 98.92     | 98.99     | 98.91             | 97.92      | 100.00    | 98.91     | 98.94     | <b>98.</b> 04 | 98.96            |
| Ab                             | 1.08      | 1.01      | 1.09              | 2.08       | 0.00      | 1.09      | 1.06      | 1.96          | 1.04             |

### Kaolinite

Textural and electron microprobe data

| Sample    | Rock type                                          |
|-----------|----------------------------------------------------|
| WC-75-1B  | Reduced, medium-grained leucocratic phonolite.     |
| WC-78-1A  | Cataclastic zone in reduced leucocratic phonolite. |
| WC-110-1A | Reduced porous leucocratic phonolite.              |

Textural and some chemical characteristics of the analysed kaolinites (minor

element contents were considered to be <0.7 wt.% of the respective oxides).

| Anai, No. | Sample No.         | Description                                                                                                 |
|-----------|--------------------|-------------------------------------------------------------------------------------------------------------|
|           |                    |                                                                                                             |
| 1         | 78/5-KO00          | Kaolinite-zircon-pyrite precipitate in a void.                                                              |
| 2         | 78/8-KO01          | Kaolinite-pyrite precipitate in a void, near pyrite;                                                        |
|           |                    | minor element contents of Na and Mg.                                                                        |
| 3         | 78/8-KO02          | Idem, near pyrite; minor element contents of Fe,<br>Na and Mg.                                              |
| 4         | 78/8-KO03          | Idem, near pyrite; minor element contents of<br>Na and Mg; weak Pb-contamination.                           |
| 5         | 78/8-KO04          | Idem, intermediate zone; minor element contents of<br>Na and Mg; weak Pb-contamination.                     |
| 6         | 75/5-KO01          | Zoned kaolinite (centre)-sericite (border) pseudomorph                                                      |
| -         | PER MAAA           | of nepheline, near sericite border; weak Pb-contamination.                                                  |
| 7         | 75/5-KO01A         | Idem, near sericite border; minor element content of Na.                                                    |
| 8         | 75/5-KO02          | Idem, near sericite border; Pb-contamination!                                                               |
| 9         | 75/5-KO02A         | Idem, intermediate zone of kaolinite; Pb-contamination!                                                     |
|           | 76 K 12000         | Minor element contents of Fe and Na.                                                                        |
| 10        | 75/5-KO03          | Idem, intermediate zone of kaolinite; Pb-contamination!                                                     |
| 11        | 75/5-KO04          | Idem, central part of kaolinite; K-(sericite) and<br>Pb-contamination; minor element contents of Fe and Na. |
| 13        | 75/5-KO05          | Idem, central part of kaolinite; minor element contents of Fe                                               |
| 12        | (5)54605           | and Na.                                                                                                     |
| 13        | 75/5-KO06          | Idem, intermediate zone of kaolinite; Pb-contamination.                                                     |
| 14        | 75/5 <b>-KO</b> 07 | Idem, central part of kaolinite; minor element contents of Fe<br>and Na.                                    |
| 15        | 78/2-KO00          | Kaolinite-zircon-pyrite precipitate in a void centre.                                                       |
| 16        | 78/2-KO19          | As above, near zircon; minor element content of Mg.                                                         |
| 17        | 78/2-KO20          | Idem, near zircov.                                                                                          |
| 18        | 78/2-KO21          | Idem, intermediate 20ne.                                                                                    |
| 19        | 78/2-KO22          | Idem, intermediate zone; minor element content of Mg; Pb-<br>contamination.                                 |
| 20        | 78/2-KO22A         | Idem, intermediate zone.                                                                                    |
| 21        | 78/2-KO23          | Idem, intermediate zone; minor element content of Mg.                                                       |
| 22        | 78/2-KO24          | Idem, intermediate zone.                                                                                    |
| 23        | 78/2-KO24A         | Idem, intermediate zone.                                                                                    |
| 24        | 78/2-KO25          | Idem, near alkali feldspar; minor element content of Mg.                                                    |
| 25*       | 110/5-KO03A        | Mainly sericite pseudomorph of nepheline; minor element content of Ce.                                      |
| 26        | 110/5-KO02         | As above, centre; K-(sericite) contamination; minor element<br>content of Fe.                               |
| 27        | 110/5-KO04         | Idem, centre.                                                                                               |
| 28        | 110/5-KO03         | ldem, centre.                                                                                               |
| 20<br>29  | 110/4-K01          | Mainly kaolinite pseudomorph of nepheline; centre.                                                          |
| 29<br>30  | 110/4-K02          | As above, intermediate zone.                                                                                |

7

| Anal. No. | Sample No.         | Description                                                                    |
|-----------|--------------------|--------------------------------------------------------------------------------|
| 31        | 110/4-K03          | Idem, centre; associated with pyrite.                                          |
| 32        | 110/4-K04          | Idem, centre; associated with pyrite; minor content of Na;                     |
|           |                    | K-(sericite) contamination.                                                    |
| 33        | 110/4-K05          | Idem, centre; associated with pyrite.                                          |
| 34        | 110/ <b>4-K</b> 06 | Idem, centre.                                                                  |
| 35        | 110/4-K07          | Idem, border; K-(sericite) contamination.                                      |
| 36        | 110/4-K08A         | Idem, intermediate zone; Pb contamination.                                     |
| 37        | 110/4-K09          | Idem, intermediate zone; K-(sericite) and Pb-contamination.                    |
| 38        | 78/5-KO19          | Kaolinite-zircon-pyrite precipitate in a void, near zircon;                    |
|           |                    | Pb-contamination; minor element content of Mg.                                 |
| 40        | 78/5-KO18          | Idem, near zircon; minor element content of Na.                                |
| 41        | 78/5-KO18A         | Idem, intermediate zone; Pb-contamination; minor element content of Y.         |
| 42        | 78/5-KO21          | Idem, near pyrite.                                                             |
| 43        | 78/5-KO22          | Idem, intermediate zone; Pb-contamination; minor element contents of Na and Y. |
| 44        | 78/5-KO20          | Idem, intermediate zone.                                                       |

\*Analysis not reported.

|                                                                                                                                                                                                                                          |                                                                                        |                                                                                        | C                                                                                                     | rystal matu                                                                 | rix: kaolini                                                                                                | tes from n                                                                                                          | epheline ps                                                                                                         | eudomorp                                                                                                            | bs                                                                                                     |                                                                                                |                                                                                        |
|------------------------------------------------------------------------------------------------------------------------------------------------------------------------------------------------------------------------------------------|----------------------------------------------------------------------------------------|----------------------------------------------------------------------------------------|-------------------------------------------------------------------------------------------------------|-----------------------------------------------------------------------------|-------------------------------------------------------------------------------------------------------------|---------------------------------------------------------------------------------------------------------------------|---------------------------------------------------------------------------------------------------------------------|---------------------------------------------------------------------------------------------------------------------|--------------------------------------------------------------------------------------------------------|------------------------------------------------------------------------------------------------|----------------------------------------------------------------------------------------|
| Sample                                                                                                                                                                                                                                   | 75/5-KO01                                                                              | 75/S-KO01                                                                              | A 75/5-KO02                                                                                           | 75/5-KO02A                                                                  | 75/5-KO03                                                                                                   | 75/5-KO()4                                                                                                          | 75/S-KO05                                                                                                           | 75/5-KO06                                                                                                           | 75/5-KO07                                                                                              | 110/5-KO03                                                                                     | 110/5-KO0                                                                              |
| SiO <sub>2</sub>                                                                                                                                                                                                                         | 43.88                                                                                  | 47.12                                                                                  | 45.20                                                                                                 | 48.05                                                                       | 47.59                                                                                                       | 47.96                                                                                                               | 47.99                                                                                                               | 47.50                                                                                                               | 47,48                                                                                                  | 47.16                                                                                          | 46.73                                                                                  |
| FeO                                                                                                                                                                                                                                      | 0.00                                                                                   | 0.00                                                                                   | 0.00                                                                                                  | 0.68                                                                        | 0.00                                                                                                        | 0.64                                                                                                                | 0.44                                                                                                                | 0,00                                                                                                                | 0.51                                                                                                   | 0.00                                                                                           | 0.47                                                                                   |
| Na <sub>2</sub> O                                                                                                                                                                                                                        | 0.00                                                                                   | 0.06                                                                                   | 0.00                                                                                                  | 0.05                                                                        | 0.00                                                                                                        | 0.05                                                                                                                | 0,06                                                                                                                | 0.00                                                                                                                | 0.09                                                                                                   | 0.00                                                                                           | 0.00                                                                                   |
| MgO                                                                                                                                                                                                                                      | 0.00                                                                                   | 0.00                                                                                   | 0.00                                                                                                  | 0.00                                                                        | 0.00                                                                                                        | 0.00                                                                                                                | 0.00                                                                                                                | 0.00                                                                                                                | 0.00                                                                                                   | 0.00                                                                                           | 0.00                                                                                   |
| K <sub>2</sub> O                                                                                                                                                                                                                         | 0.00                                                                                   | 0.00                                                                                   | 0.00                                                                                                  | 0.00                                                                        | 0.00                                                                                                        | 0.73                                                                                                                | 0.00                                                                                                                | 0.00                                                                                                                | 0.00                                                                                                   | 0.00                                                                                           | 0.30                                                                                   |
| Al <sub>2</sub> O <sub>3</sub>                                                                                                                                                                                                           | 36.54                                                                                  | 39.00                                                                                  | 37.87                                                                                                 | 39,43                                                                       | 39.32                                                                                                       | 39.37                                                                                                               | 40.17                                                                                                               | 39.86                                                                                                               | 39,00                                                                                                  | 38.38                                                                                          | 38.14                                                                                  |
| UÕ₂                                                                                                                                                                                                                                      | 0.00                                                                                   | 0,00                                                                                   | 0.00                                                                                                  | 0.00                                                                        | 0.00                                                                                                        | 0.00                                                                                                                | 0.00                                                                                                                | 0.00                                                                                                                | 0.00                                                                                                   | 0.00                                                                                           | 0.00                                                                                   |
| ThO <sub>2</sub>                                                                                                                                                                                                                         | 0.00                                                                                   | 0.00                                                                                   | 0.00                                                                                                  | 0.00                                                                        | 0.00                                                                                                        | 0.00                                                                                                                | 0.09                                                                                                                | 0.00                                                                                                                | 0.00                                                                                                   | 0.00                                                                                           | 0.00                                                                                   |
| 2r0,                                                                                                                                                                                                                                     | 0.00                                                                                   | 0.00                                                                                   | 0.00                                                                                                  | 0.00                                                                        | 0.00                                                                                                        | 0.00                                                                                                                | 0.00                                                                                                                | 0.00                                                                                                                | 0.00                                                                                                   | 0.00                                                                                           | 0.00                                                                                   |
| Ce <sub>2</sub> O <sub>3</sub>                                                                                                                                                                                                           | 0.00                                                                                   | 0.00                                                                                   | 0.00                                                                                                  | 0.00                                                                        | 0.00                                                                                                        | 0.00                                                                                                                | 0.00                                                                                                                | 0.00                                                                                                                | 0.00                                                                                                   | 0.17                                                                                           | 0.00                                                                                   |
| La <sub>2</sub> O <sub>3</sub>                                                                                                                                                                                                           | 0.00                                                                                   | 0.00                                                                                   | 0.00                                                                                                  | 0.00                                                                        | 0,00                                                                                                        | 0.00                                                                                                                | 0.00                                                                                                                | 0.00                                                                                                                | 0.00                                                                                                   | 0.00                                                                                           | 0.00                                                                                   |
| Y <sub>2</sub> O <sub>3</sub>                                                                                                                                                                                                            | 0.00                                                                                   | 0.00                                                                                   | 0.00                                                                                                  | 0.00                                                                        | 0.00                                                                                                        | 0.00                                                                                                                | 0.00                                                                                                                | 0.00                                                                                                                | 0,00                                                                                                   | 0.00                                                                                           | 0.00                                                                                   |
| Yb <sub>2</sub> O <sub>3</sub>                                                                                                                                                                                                           | 0.00                                                                                   | 0.00                                                                                   | 0.00                                                                                                  | 0.00                                                                        | 0.00                                                                                                        | 0.00                                                                                                                | 0.00                                                                                                                | 0.00                                                                                                                | 0.00                                                                                                   | 0.00                                                                                           | 0.00                                                                                   |
| HfO <sub>2</sub>                                                                                                                                                                                                                         | 0.00                                                                                   | 0,00                                                                                   | 0.00                                                                                                  | 0.00                                                                        | 0.00                                                                                                        | 0.00                                                                                                                | 0.00                                                                                                                | 0.00                                                                                                                | 0.00                                                                                                   | 0.00                                                                                           | 0.00                                                                                   |
|                                                                                                                                                                                                                                          |                                                                                        |                                                                                        |                                                                                                       |                                                                             | the booksite                                                                                                |                                                                                                                     |                                                                                                                     | udomorph                                                                                                            | . (                                                                                                    |                                                                                                |                                                                                        |
|                                                                                                                                                                                                                                          |                                                                                        |                                                                                        | Cr                                                                                                    | ystai matri                                                                 |                                                                                                             | s hom be                                                                                                            | puenne pse                                                                                                          | ngornoi hu                                                                                                          | s (conta.)                                                                                             |                                                                                                |                                                                                        |
| Sample                                                                                                                                                                                                                                   | 110/5-KO04                                                                             | 110/S-KO0                                                                              | Cr<br>3 110/4-K01                                                                                     | 110/4-K02                                                                   |                                                                                                             | 110/4-K04                                                                                                           | 110/4-K05                                                                                                           |                                                                                                                     | s (conta.)<br>110/4-R07                                                                                | 110/4-K08A                                                                                     | 110/4-K09                                                                              |
|                                                                                                                                                                                                                                          |                                                                                        |                                                                                        | 3 110/4-K01                                                                                           | 110/4-K02                                                                   | 110/4-K03                                                                                                   | 110/4-K04                                                                                                           | 110/4-K05                                                                                                           | 110/4-K06                                                                                                           | 110/4- <b>K</b> 07                                                                                     |                                                                                                |                                                                                        |
| SiO <sub>2</sub>                                                                                                                                                                                                                         | 45.32                                                                                  | 45.51                                                                                  | 3 110/4-K01<br>45.90                                                                                  | 110/4-K02<br>45.00                                                          | 110/4-K03<br>44.65                                                                                          |                                                                                                                     | 110/4-K05<br>45.67                                                                                                  | 110/4-K06<br>45.83                                                                                                  | 110/4-K07<br>46.10                                                                                     | 43.00                                                                                          | 41.17                                                                                  |
| SiO2<br>FeO                                                                                                                                                                                                                              | 45.32<br>0.00                                                                          | 45.51<br>0.00                                                                          | 3 110/4-K01<br>45.90<br>0.00                                                                          | 110/4-K02<br>45.00<br>0.00                                                  | 110/4-K03<br>44.65<br>0.00                                                                                  | 110/4-K04<br>45.17<br>0.00                                                                                          | 110/4-K05<br>45.57<br>0.00                                                                                          | 110/4-K06<br>45.83<br>0.00                                                                                          | 110/4- <b>K</b> 07<br>46.10<br>0.00                                                                    | 43.00<br>0.00                                                                                  | 41.17<br>0.00                                                                          |
| SiO2<br>FeO<br>N82O                                                                                                                                                                                                                      | 45.32<br>0.00<br>0.00                                                                  | 45.51<br>0.00<br>0.00                                                                  | 3 110/4-K01<br>45.90<br>0.00<br>0.00                                                                  | 110/4-K02<br>45.00                                                          | 110/4-K03<br>44.65                                                                                          | 110/4-K04<br>45.17<br>0.00<br>0.05                                                                                  | 110/4-K05<br>45.67                                                                                                  | 110/4-K06<br>45.83                                                                                                  | 110/4-K07<br>46.10<br>0.00<br>0.00                                                                     | 43.00<br>0.00<br>0.00                                                                          | 41.17<br>0.00<br>0.00                                                                  |
| SiO <sub>2</sub><br>FeO<br>Na <sub>2</sub> O<br>MgO                                                                                                                                                                                      | 45.32<br>0,00<br>0.00<br>0.00                                                          | 45.51<br>0.00<br>0.00<br>0.00                                                          | 3 110/4-K01<br>45.90<br>0.00<br>0.00<br>0.00                                                          | 110/4-K02<br>45.00<br>0.00<br>0.00                                          | 110/4-K03<br>44.65<br>0.00<br>0.00                                                                          | 110/4-K04<br>45.17<br>0.00                                                                                          | 110/4-K05<br>45.57<br>0.00<br>0.00                                                                                  | 45.83<br>0.00<br>0.09<br>0.00                                                                                       | 110/4-K07<br>46.10<br>0.00<br>0.00<br>0.00                                                             | 43.00<br>0.00<br>0.00<br>0.00<br>0.00                                                          | 41.17<br>0.00<br>0.00<br>0.00                                                          |
| SiO <sub>2</sub><br>FeO<br>Na <sub>2</sub> O<br>MgO<br>K <sub>2</sub> O                                                                                                                                                                  | 45.32<br>0.00<br>0.00<br>0.00<br>0.00<br>0.00                                          | 45.51<br>0.00<br>0.00<br>0.00<br>0.00                                                  | 3 110/4-K01<br>45.90<br>0.00<br>0.00                                                                  | 110/4-K02<br>45.00<br>0.00<br>0.00<br>0.00                                  | 110/4-K03<br>44.65<br>0.00<br>0.00<br>0.00                                                                  | 45.17<br>0.00<br>0.05<br>0.00                                                                                       | 110/4-K05<br>45.57<br>0.00<br>0.00<br>0.00                                                                          | 110/4-K06<br>45.83<br>0.00<br>0.09                                                                                  | 46.10<br>0.00<br>0.00<br>0.00<br>0.00<br>0.71                                                          | 43.00<br>0.00<br>0.00<br>0.00<br>0.00<br>0.00                                                  | 41.17<br>0.00<br>0.00<br>0.00<br>0.45                                                  |
| SiO <sub>2</sub><br>PeO<br>Na2O<br>MgO<br>K2O<br>Al <sub>2</sub> O <sub>3</sub>                                                                                                                                                          | 45.32<br>0.00<br>0.00<br>0.00<br>0.00<br>37.22                                         | 45.51<br>0.00<br>0.00<br>0.00<br>0.00<br>36.92                                         | 3 110/4-K01<br>45.90<br>0.00<br>0.00<br>0.00<br>0.00<br>39.18                                         | 110/4-K02<br>45.00<br>0.00<br>0.00<br>0.00<br>0.00                          | 110/4-K03<br>44.65<br>0.00<br>0.00<br>0.00<br>0.00<br>0.00                                                  | 45.17<br>0.00<br>0.05<br>0.00<br>1.73                                                                               | 110/4-K05<br>45.57<br>0.00<br>0.00<br>0.00<br>0.00<br>0.00                                                          | 110/4-K06<br>45.83<br>0.00<br>0.09<br>0.00<br>0.00<br>39.16                                                         | 46.10<br>0.00<br>0.00<br>0.00<br>0.71<br>39.56                                                         | 43.00<br>0.00<br>0.00<br>0.00<br>0.00<br>36.82                                                 | 41.17<br>0.00<br>0.00<br>0.00<br>0.45<br>35.16                                         |
| SiO <sub>2</sub><br>FeO<br>Na <sub>2</sub> O<br>MgO<br>K <sub>2</sub> O<br>Al <sub>2</sub> O <sub>3</sub><br>UO <sub>2</sub>                                                                                                             | 45.32<br>0.00<br>0.00<br>0.00<br>0.00<br>37.22<br>0.00                                 | 45.51<br>0.00<br>0.00<br>0.00<br>0.00                                                  | 3 110/4-K01<br>45.90<br>0.00<br>0.00<br>0.00<br>0.00                                                  | 110/4-K02<br>45.00<br>0.00<br>0.00<br>0.00<br>0.00<br>39.09                 | 110/4-K03<br>44.65<br>0.00<br>0.00<br>0.00<br>0.00<br>38.66                                                 | 45.17<br>0.00<br>0.05<br>0.00<br>1.73<br>37.43                                                                      | 110/4-K05<br>45.57<br>0.00<br>0.00<br>0.00<br>0.00<br>38.78                                                         | 45.83<br>0.00<br>0.09<br>0.00<br>0.00<br>0.00                                                                       | 46.10<br>0.00<br>0.00<br>0.71<br>39.56<br>0.00                                                         | 43.00<br>0.00<br>0.00<br>0.00<br>0.00<br>36.82<br>0.00                                         | 41.17<br>0.00<br>0.00<br>0.00<br>0.45<br>35.16<br>0.00                                 |
| SiO <sub>2</sub><br>FeO<br>Na <sub>2</sub> O<br>MgO<br>K <sub>2</sub> O<br>Al <sub>2</sub> O <sub>3</sub><br>UO <sub>2</sub><br>ThO <sub>2</sub>                                                                                         | 45.32<br>0.00<br>0.00<br>0.00<br>0.00<br>37.22                                         | 45.51<br>0.00<br>0.00<br>0.00<br>0.00<br>36.92<br>0.00                                 | 45.90<br>0.00<br>0.00<br>0.00<br>0.00<br>0.00<br>39.18<br>0.00                                        | 110/4-K02<br>45.00<br>0.00<br>0.00<br>0.00<br>0.00<br>39.09<br>0.00         | 110/4-K03<br>44.65<br>0.00<br>0.00<br>0.00<br>0.00<br>38.66<br>0.00                                         | 110/4-K04<br>45.17<br>0.00<br>0.05<br>0.00<br>1.73<br>37.43<br>0.00                                                 | 110/4-K05<br>45.57<br>0.00<br>0.00<br>0.00<br>0.00<br>38.78<br>0.00                                                 | 110/4-K06<br>45.83<br>0.00<br>0.00<br>0.00<br>0.00<br>39.16<br>0.00                                                 | 46.10<br>0.00<br>0.00<br>0.00<br>0.71<br>39.56                                                         | 43.00<br>0.00<br>0.00<br>0.00<br>0.00<br>36.82<br>0.00<br>0.00                                 | 41.17<br>0.00<br>0.00<br>0.45<br>35.16<br>0.00<br>0.00                                 |
| SiO <sub>2</sub><br>FeO<br>Na <sub>2</sub> O<br>MgO<br>K <sub>2</sub> O<br>Al <sub>2</sub> O <sub>3</sub><br>UO <sub>2</sub><br>ThO <sub>2</sub><br>ZrO <sub>2</sub>                                                                     | 45.32<br>0.00<br>0.00<br>0.00<br>37.22<br>0.00<br>0.00<br>0.00                         | 45.51<br>0.00<br>0.00<br>0.00<br>0.00<br>36.92<br>0.00<br>0.00<br>0.00                 | 3 110/4-K01<br>45.90<br>0.00<br>0.00<br>0.00<br>0.00<br>39.18<br>0.00<br>0.00                         | 110/4-K02<br>45.00<br>0.00<br>0.00<br>0.00<br>0.00<br>39.09<br>0.00<br>0.00 | 110/4-K03<br>44.65<br>0.00<br>0.00<br>0.00<br>0.00<br>38.66<br>0.00<br>0.00                                 | 110/4-K04<br>45.17<br>0.00<br>0.05<br>0.00<br>1.73<br>37.43<br>0.00<br>0.00                                         | 110/4-K05<br>45.57<br>0.00<br>0.00<br>0.00<br>0.00<br>38.78<br>0.00<br>0.00                                         | 110/4-K06<br>45.83<br>0.00<br>0.00<br>0.00<br>39.16<br>0.00<br>0.00<br>39.16                                        | 46.10<br>0.00<br>0.00<br>0.71<br>39.56<br>0.00<br>0.00                                                 | 43.00<br>0.00<br>0.00<br>0.00<br>0.00<br>36.82<br>0.00<br>0.00<br>0.00                         | 41.17<br>0.00<br>0.00<br>0.45<br>35.16<br>0.00<br>0.00<br>0.00<br>0.00<br>0.00         |
| SiO <sub>2</sub><br>FeO<br>Na <sub>2</sub> O<br>MgO<br>K <sub>2</sub> O<br>Al <sub>2</sub> O <sub>3</sub><br>UO <sub>2</sub><br>ThO <sub>2</sub><br>ZrO <sub>2</sub><br>Cc <sub>2</sub> O <sub>3</sub>                                   | 45.32<br>0.00<br>0.00<br>0.00<br>0.00<br>37.22<br>0.00<br>0.00<br>0.00<br>0.00         | 45.51<br>0.00<br>0.00<br>0.00<br>0.00<br>36.92<br>0.00<br>0.00<br>0.00<br>0.00         | 3 110/4-K01<br>45.90<br>0.00<br>0.00<br>0.00<br>0.00<br>39.18<br>0.00<br>0.00<br>0.00                 | 110/4-K02<br>45.00<br>0.00<br>0.00<br>0.00<br>39.09<br>0.00<br>0.00<br>0.00 | 110/4-K03<br>44.65<br>0.00<br>0.00<br>0.00<br>0.00<br>38.66<br>0.00<br>0.00<br>0.00                         | 110/4-K04<br>45.17<br>0.00<br>0.05<br>0.00<br>1.73<br>37.43<br>0.00<br>0.00<br>0.00<br>0.00                         | 110/4-K05<br>45.57<br>0.00<br>0.00<br>0.00<br>0.00<br>38.78<br>0.00<br>0.00<br>0.00<br>0.00                         | 45.83<br>0.00<br>0.09<br>0.00<br>0.00<br>39.16<br>0.00<br>0.00<br>0.00<br>0.00                                      | 46.10<br>0.00<br>0.00<br>0.71<br>39.56<br>0.00<br>0.00<br>0.00<br>0.00<br>0.00<br>0.00                 | 43.00<br>0.00<br>0.00<br>0.00<br>36.82<br>0.00<br>0.00<br>0.00<br>0.00<br>0.00                 | 41.17<br>0.00<br>0.00<br>0.45<br>35.16<br>0.00<br>0.00<br>0.00<br>0.00                 |
| SiO <sub>2</sub><br>FeO<br>Na <sub>2</sub> O<br>MgO<br>K <sub>2</sub> O<br>Al <sub>2</sub> O <sub>3</sub><br>UO <sub>2</sub><br>ThO <sub>2</sub><br>ZrO <sub>2</sub><br>Cc <sub>2</sub> O <sub>3</sub><br>La <sub>2</sub> O <sub>3</sub> | 45.32<br>0.00<br>0.00<br>0.00<br>0.00<br>37.22<br>0.00<br>0.00<br>0.00<br>0.00<br>0.00 | 45.51<br>0.00<br>0.00<br>0.00<br>0.00<br>36.92<br>0.00<br>0.00<br>0.00                 | 3 110/4-K01<br>45.90<br>0.00<br>0.00<br>0.00<br>39.18<br>0.00<br>0.00<br>0.00<br>0.00<br>0.00         | 110/4-K02<br>45.00<br>0.00<br>0.00<br>0.00<br>0.00<br>39.09<br>0.00<br>0.00 | 110/4-K03<br>44.65<br>0.00<br>0.00<br>0.00<br>0.00<br>38.66<br>0.00<br>0.00<br>0.00<br>0.60<br>0.00         | 110/4-K04<br>45.17<br>0.00<br>0.05<br>0.00<br>1.73<br>37.43<br>0.00<br>0.00<br>0.00<br>0.00<br>0.00                 | 110/4-K05<br>45.57<br>0.00<br>0.00<br>0.00<br>0.00<br>38.78<br>0.00<br>0.00<br>0.00<br>0.00<br>0.00                 | 45.83<br>0.00<br>0.00<br>0.00<br>0.00<br>39.16<br>0.00<br>0.00<br>0.00<br>0.00<br>0.00<br>0.00                      | 46.10<br>0.00<br>0.00<br>0.00<br>0.71<br>39.56<br>0.00<br>0.00<br>0.00<br>0.00<br>0.00<br>0.00<br>0.00 | 43.00<br>0.00<br>0.00<br>0.00<br>36.82<br>0.00<br>0.00<br>0.00<br>0.00<br>0.00<br>0.00<br>0.00 | 41.17<br>0.00<br>0.00<br>0.45<br>35.16<br>0.00<br>0.00<br>0.00<br>0.00<br>0.00<br>0.00 |
| SiO <sub>2</sub><br>FeO<br>Na <sub>2</sub> O<br>MgO<br>K <sub>2</sub> O<br>Al <sub>2</sub> O <sub>3</sub><br>UO <sub>2</sub><br>ThO <sub>2</sub><br>ZrO <sub>2</sub><br>Cc <sub>2</sub> O <sub>3</sub>                                   | 45.32<br>0.00<br>0.00<br>0.00<br>0.00<br>37.22<br>0.00<br>0.00<br>0.00<br>0.00         | 45.51<br>0.00<br>0.00<br>0.00<br>36.92<br>0.00<br>0.00<br>0.00<br>0.00<br>0.00<br>0.00 | 3 110/4-K01<br>45.90<br>0.00<br>0.00<br>0.00<br>39.18<br>0.00<br>0.00<br>0.00<br>0.00<br>0.00<br>0.00 | 110/4-K02<br>45.00<br>0.00<br>0.00<br>0.00<br>0.00<br>39.09<br>0.00<br>0.00 | 110/4-K03<br>44.65<br>0.00<br>0.00<br>0.00<br>0.00<br>38.66<br>0.00<br>0.00<br>0.00<br>0.00<br>0.00<br>0.00 | 110/4-K04<br>45.17<br>0.00<br>0.05<br>0.00<br>1.73<br>37.43<br>0.00<br>0.00<br>0.00<br>0.00<br>0.00<br>0.00<br>0.00 | 110/4-K05<br>45.57<br>0.00<br>0.00<br>0.00<br>0.00<br>38.78<br>0.00<br>0.00<br>0.00<br>0.00<br>0.00<br>0.00<br>0.00 | 110/4-K06<br>45.83<br>0.00<br>0.00<br>0.00<br>0.00<br>39.16<br>0.00<br>0.00<br>0.00<br>0.00<br>0.00<br>0.00<br>0.00 | 46.10<br>0.00<br>0.00<br>0.71<br>39.56<br>0.00<br>0.00<br>0.00<br>0.00<br>0.00<br>0.00                 | 43.00<br>0.00<br>0.00<br>0.00<br>36.82<br>0.00<br>0.00<br>0.00<br>0.00<br>0.00                 | 41.17<br>0.00<br>0.00<br>0.45<br>35.16<br>0.00<br>0.00<br>0.00<br>0.00                 |

| _                                                                                                                                                                                                                                                                         |                                                                                                        |                                                                                                                     |                                                                                                                  |                                                                                                                  |                                                                                                                     |                                                                                                                     |                                                                                                                   |                                                                                                        |                                                                                                             |                                                                                                                      |                                                                                                |
|---------------------------------------------------------------------------------------------------------------------------------------------------------------------------------------------------------------------------------------------------------------------------|--------------------------------------------------------------------------------------------------------|---------------------------------------------------------------------------------------------------------------------|------------------------------------------------------------------------------------------------------------------|------------------------------------------------------------------------------------------------------------------|---------------------------------------------------------------------------------------------------------------------|---------------------------------------------------------------------------------------------------------------------|-------------------------------------------------------------------------------------------------------------------|--------------------------------------------------------------------------------------------------------|-------------------------------------------------------------------------------------------------------------|----------------------------------------------------------------------------------------------------------------------|------------------------------------------------------------------------------------------------|
| Sample                                                                                                                                                                                                                                                                    | 78/5-KO00                                                                                              | 78/8-KO01                                                                                                           | 78/8-KO02                                                                                                        | 78/8-KO03                                                                                                        | 78/8-KO04                                                                                                           | 78/5-KO19                                                                                                           | 78/5-KO19/                                                                                                        | A 78/5-KO18                                                                                            | 78/5-KO18A                                                                                                  | 78/5-KO21                                                                                                            | 78/5-KO2                                                                                       |
| SiO <sub>2</sub>                                                                                                                                                                                                                                                          | 46.21                                                                                                  | 43.87                                                                                                               | 43,78                                                                                                            | 44.14                                                                                                            | 43.11                                                                                                               | 44.73                                                                                                               | 44.99                                                                                                             | 46.63                                                                                                  | 46.67                                                                                                       | 46.33                                                                                                                | 45.28                                                                                          |
| FeO                                                                                                                                                                                                                                                                       | 0.00                                                                                                   | 0.00                                                                                                                | 0.52                                                                                                             | 0.00                                                                                                             | 0.00                                                                                                                | 0.00                                                                                                                | 0.00                                                                                                              | 0.00                                                                                                   | 0.00                                                                                                        | 0.00                                                                                                                 | 0.00                                                                                           |
| Na <sub>2</sub> O                                                                                                                                                                                                                                                         | 0.00                                                                                                   | 0.12                                                                                                                | 0.11                                                                                                             | 0.08                                                                                                             | 0.10                                                                                                                | 0.00                                                                                                                | 0.00                                                                                                              | 0.04                                                                                                   | 0.00                                                                                                        | 0.00                                                                                                                 | 0.05                                                                                           |
| MgO                                                                                                                                                                                                                                                                       | 0.00                                                                                                   | 0.26                                                                                                                | 0.30                                                                                                             | 0.12                                                                                                             | 0.25                                                                                                                | 0.16                                                                                                                | 0.00                                                                                                              | 0.00                                                                                                   | 0.00                                                                                                        | 0.00                                                                                                                 | 0.00                                                                                           |
| K <sub>2</sub> O                                                                                                                                                                                                                                                          | 0.00                                                                                                   | 0.00                                                                                                                | 0.00                                                                                                             | 0.00                                                                                                             | 0.00                                                                                                                | 0.00                                                                                                                | 0.00                                                                                                              | 0.00                                                                                                   | 0.00                                                                                                        | 0.00                                                                                                                 | 0.00                                                                                           |
| Al <sub>2</sub> O <sub>3</sub>                                                                                                                                                                                                                                            | 38.71                                                                                                  | 37.91                                                                                                               | 38.00                                                                                                            | 36.33                                                                                                            | 37.27                                                                                                               | 37.07                                                                                                               | 37.24                                                                                                             | 39.53                                                                                                  | 39.43                                                                                                       | 39.27                                                                                                                | 37.60                                                                                          |
| UO <sub>2</sub>                                                                                                                                                                                                                                                           | 0.00                                                                                                   | 0.00                                                                                                                | 0.00                                                                                                             | 0.00                                                                                                             | 0.00                                                                                                                | 0.00                                                                                                                | 0.00                                                                                                              | 0.00                                                                                                   | 0.00                                                                                                        | 0.00                                                                                                                 | 0.00                                                                                           |
| ThO <sub>2</sub>                                                                                                                                                                                                                                                          | 0.00                                                                                                   | 0.00                                                                                                                | 0,00                                                                                                             | 0.00                                                                                                             | 0.00                                                                                                                | 0.00                                                                                                                | 0.00                                                                                                              | 0.00                                                                                                   | 0.00                                                                                                        | 0.00                                                                                                                 | 0.00                                                                                           |
| ZrO2                                                                                                                                                                                                                                                                      | 0.00                                                                                                   | 0.00                                                                                                                | 0.00                                                                                                             | 0.00                                                                                                             | 0.00                                                                                                                | 0.00                                                                                                                | 0.00                                                                                                              | 0.00                                                                                                   | 0.00                                                                                                        | 0.00                                                                                                                 | 0.00                                                                                           |
| Ce <sub>2</sub> O <sub>3</sub>                                                                                                                                                                                                                                            | 0.00                                                                                                   | 0.00                                                                                                                | 0,00                                                                                                             | 0.00                                                                                                             | 0.00                                                                                                                | 0.00                                                                                                                | 0.00                                                                                                              | 0.00                                                                                                   | 0.00                                                                                                        | 0.00                                                                                                                 | 0.00                                                                                           |
| $La_2O_3$                                                                                                                                                                                                                                                                 | 0.00                                                                                                   | 0.00                                                                                                                | 0.00                                                                                                             | 0.00                                                                                                             | 0.00                                                                                                                | 0.00                                                                                                                | 0.00                                                                                                              | 0.00                                                                                                   | 0.00                                                                                                        | 0.00                                                                                                                 | 0.00                                                                                           |
| Y <sub>2</sub> O <sub>3</sub>                                                                                                                                                                                                                                             | 0.00                                                                                                   | 0.00                                                                                                                | 0.00                                                                                                             | 0.00                                                                                                             | 0.00                                                                                                                | 0.00                                                                                                                | 0.00                                                                                                              | 0.00                                                                                                   | 0.05                                                                                                        | 0.00                                                                                                                 | 0.06                                                                                           |
| Yb <sub>2</sub> O <sub>3</sub>                                                                                                                                                                                                                                            | 0.00                                                                                                   | 0.00                                                                                                                | 0.00                                                                                                             | 0.00                                                                                                             | 0.00                                                                                                                | 0.00                                                                                                                | 0.00                                                                                                              | 0.00                                                                                                   | 0.00                                                                                                        | 0.00                                                                                                                 | 0.00                                                                                           |
| HfO <sub>2</sub>                                                                                                                                                                                                                                                          | 0.00                                                                                                   | 0.00                                                                                                                | 0.00                                                                                                             | 0.00                                                                                                             | 0.00                                                                                                                | 0.00                                                                                                                | 0.00                                                                                                              | 0.00                                                                                                   | 0.00                                                                                                        | 0.00                                                                                                                 | 0.00                                                                                           |
| Total (wt.%)                                                                                                                                                                                                                                                              | 84.92                                                                                                  | 82.17                                                                                                               | 82.71                                                                                                            | 80.67                                                                                                            | 80.73                                                                                                               | 81.96                                                                                                               | 82.23                                                                                                             | 86.20                                                                                                  | 86.15                                                                                                       | 85.60                                                                                                                | 83.00                                                                                          |
|                                                                                                                                                                                                                                                                           |                                                                                                        | <u> </u>                                                                                                            | veto] motri                                                                                                      | ix: kaelinit                                                                                                     | es from zir                                                                                                         | con-nvrite                                                                                                          | -clay precip                                                                                                      | nitate in vo                                                                                           | ids (contd.)                                                                                                |                                                                                                                      |                                                                                                |
|                                                                                                                                                                                                                                                                           |                                                                                                        |                                                                                                                     | John man                                                                                                         |                                                                                                                  |                                                                                                                     |                                                                                                                     | cial proces                                                                                                       |                                                                                                        |                                                                                                             |                                                                                                                      |                                                                                                |
| Sample                                                                                                                                                                                                                                                                    | 78/5-KO20                                                                                              | 78/2-KO00                                                                                                           |                                                                                                                  | ·                                                                                                                |                                                                                                                     |                                                                                                                     |                                                                                                                   | :                                                                                                      | 78/2-KO24                                                                                                   |                                                                                                                      | 78/2-KO2                                                                                       |
| <b>.</b>                                                                                                                                                                                                                                                                  |                                                                                                        | 78/2-KO00                                                                                                           | 78/2-KO19                                                                                                        | 78/2-KO20                                                                                                        | 78/2-KO21                                                                                                           | 78/2-KO22                                                                                                           | 78/2-KO22/                                                                                                        | A 78/2-KO23                                                                                            | 78/2-KO24                                                                                                   | 78/2-KO24A                                                                                                           |                                                                                                |
| SiO <sub>2</sub>                                                                                                                                                                                                                                                          | 43.70                                                                                                  | 78/2-KO00<br>46.60                                                                                                  | 78/2-KO19<br>45.98                                                                                               | 78/2-KO20<br>45.38                                                                                               | 78/2-KO21<br>45.64                                                                                                  | 78/2-KO22<br>43.25                                                                                                  | 78/2-KO22/<br>46.79                                                                                               | 46.92                                                                                                  | 78/2-KO24<br>44.23                                                                                          | <u>78/2-KO24A</u><br>44.37                                                                                           | 44.58                                                                                          |
| SiO <sub>2</sub><br>FeO                                                                                                                                                                                                                                                   | 43.70<br>0.00                                                                                          | 78/2-KO00<br>46.60<br>0.00                                                                                          | 78/2-KO19<br>45.98<br>0.00                                                                                       | 78/2-KO20<br>45.38<br>0.00                                                                                       | 78/2-KO21<br>45.64<br>0.00                                                                                          | 78/2-KO22<br>43.25<br>0.00                                                                                          | 78/2-KO22/<br>46.79<br>0.00                                                                                       | 46.92<br>0.00                                                                                          | 78/2-KO24<br>44.23<br>0.00                                                                                  | 78/2-KO24A<br>44.37<br>0.00                                                                                          | 44.58                                                                                          |
| SiO <sub>2</sub><br>FeO<br>Na <sub>2</sub> O                                                                                                                                                                                                                              | 43.70<br>0.00<br>0.00                                                                                  | 78/2-KO00<br>46.60<br>0.00<br>0.00                                                                                  | 78/2-KO19<br>45.98<br>0.00<br>0.00                                                                               | 78/2-KO20<br>45.38<br>0.00<br>0.00                                                                               | 78/2-KO21<br>45.64<br>0.00<br>0.00                                                                                  | 78/2-KO22<br>43.25<br>0.00<br>0.00                                                                                  | 78/2-KO22/<br>46.79<br>0.00<br>0.00                                                                               | 46.92<br>0.00<br>0.00                                                                                  | 78/2-KO24<br>44.23<br>0.00<br>0.00                                                                          | 78/2-KO24A<br>44.37<br>0.00<br>0.00                                                                                  | 44.58<br>0.00<br>0.00                                                                          |
| SiO <sub>2</sub><br>FeO<br>Na <sub>2</sub> O<br>MgO                                                                                                                                                                                                                       | 43.70<br>0.00<br>0.00<br>0.00                                                                          | 78/2-KO00<br>46.60<br>0.00<br>0.00<br>0.00                                                                          | 78/2-KO19<br>45.98<br>0.00<br>0.00<br>0.09                                                                       | 78/2-KO20<br>45.38<br>0.00<br>0.00<br>0.00                                                                       | 78/2-KO21<br>45.64<br>0.00                                                                                          | 78/2-KO22<br>43.25<br>0.00                                                                                          | 78/2-KO224<br>46.79<br>0.00<br>0.00<br>0.00<br>0.00                                                               | 46.92<br>0.00                                                                                          | 78/2-KO24<br>44.23<br>0.00                                                                                  | 78/2-KO24A<br>44.37<br>0.00<br>0.00<br>0.00                                                                          | 44.58<br>0.00<br>0.00<br>0.06                                                                  |
| SiO <sub>2</sub><br>FeO<br>Na <sub>2</sub> O<br>MgO<br>K <sub>2</sub> O                                                                                                                                                                                                   | 43.70<br>0.00<br>0.00<br>0.00<br>0.00<br>0.00                                                          | 78/2-KO00<br>46.60<br>0.00<br>0.00<br>0.00<br>0.00<br>0.00                                                          | 78/2-KO19<br>45.98<br>0.00<br>0.00<br>0.09<br>0.00                                                               | 78/2-KO20<br>45.38<br>0.00<br>0.00<br>0.00<br>0.00<br>0.00                                                       | 78/2-KO21<br>45.64<br>0.00<br>0.00<br>0.00<br>0.00<br>0.00                                                          | 78/2-KO22<br>43.25<br>0.00<br>0.00<br>0.07<br>0.00                                                                  | 78/2-KO224<br>46.79<br>0.00<br>0.00<br>0.00<br>0.00<br>0.00                                                       | 46.92<br>0.00<br>0.00<br>0.11<br>0.00                                                                  | 78/2-KO24<br>44.23<br>0.00<br>0.00<br>0.00<br>0.00                                                          | 78/2-KO24A<br>44.37<br>0.00<br>0.00<br>0.00<br>0.00<br>0.00                                                          | 44.58<br>0.00<br>0.00<br>0.06<br>0.00                                                          |
| SiO <sub>2</sub><br>FeO<br>Na <sub>2</sub> O<br>MgO<br>K <sub>2</sub> O<br>Al <sub>2</sub> O <sub>3</sub>                                                                                                                                                                 | 43.70<br>0.00<br>0.00<br>0.00<br>0.00<br>37.45                                                         | 78/2-KO00<br>46.60<br>0.00<br>0.00<br>0.00<br>0.00<br>38.85                                                         | 78/2-KO19<br>45.98<br>0.00<br>0.00<br>0.09<br>0.00<br>38.41                                                      | 78/2-KO20<br>45.38<br>0.00<br>0.00<br>0.00<br>0.00<br>38.56                                                      | 78/2-KO21<br>45.64<br>0.00<br>0.00<br>0.00<br>0.00<br>38.60                                                         | 78/2-KO22<br>43.25<br>0.00<br>0.00<br>0.07<br>0.00<br>36.24                                                         | 78/2-KO224<br>46.79<br>0.00<br>0.00<br>0.00<br>0.00<br>39.14                                                      | 46.92<br>0.00<br>0.00<br>0.11<br>0.00<br>38.18                                                         | 78/2-KO24<br>44.23<br>0.00<br>0.00<br>0.00<br>0.00<br>36.96                                                 | 78/2-KO24A<br>44.37<br>0.00<br>0.00<br>0.00<br>0.00<br>37.44                                                         | 44.58<br>0.00<br>0.00<br>0.06<br>0.00<br>37.59                                                 |
| SiO <sub>2</sub><br>FeO<br>Na <sub>2</sub> O<br>MgO<br>K <sub>2</sub> O<br>Al <sub>2</sub> O <sub>3</sub><br>UO <sub>2</sub>                                                                                                                                              | 43.70<br>0.00<br>0.00<br>0.00<br>0.00<br>37.45<br>0.00                                                 | 78/2-KO00<br>46.60<br>0.00<br>0.00<br>0.00<br>0.00<br>38.85<br>0.00                                                 | 78/2-KO19<br>45.98<br>0.00<br>0.00<br>0.09<br>0.00<br>38.41<br>0.00                                              | 78/2-KO20<br>45.38<br>0.00<br>0.00<br>0.00<br>0.00<br>38.56<br>0.00                                              | 78/2-KO21<br>45.64<br>0.00<br>0.00<br>0.00<br>0.00<br>38.60<br>0.00                                                 | 78/2-KO22<br>43.25<br>0.00<br>0.00<br>0.07<br>0.00<br>36.24<br>0.00                                                 | 78/2-KO224<br>46.79<br>0.00<br>0.00<br>0.00<br>0.00<br>39.14<br>0.00                                              | 46.92<br>0.00<br>0.00<br>0.11<br>0.00<br>38.18<br>0.00                                                 | 78/2-KO24<br>44.23<br>0.00<br>0.00<br>0.00<br>0.00<br>36.96<br>0.00                                         | 78/2-KO24A<br>44.37<br>0.00<br>0.00<br>0.00<br>0.00<br>37.44<br>0.00                                                 | 44.58<br>0.00<br>0.00<br>0.06<br>0.00<br>37.59<br>0.00                                         |
| SiO <sub>2</sub><br>FeO<br>Na <sub>2</sub> O<br>MgO<br>K <sub>2</sub> O<br>Al <sub>2</sub> O <sub>3</sub><br>UO <sub>2</sub><br>ThO <sub>2</sub>                                                                                                                          | 43.70<br>0.00<br>0.00<br>0.00<br>0.00<br>37.45<br>0.00<br>0.00                                         | 78/2-KO00<br>46.60<br>0.00<br>0.00<br>0.00<br>0.00<br>38.85<br>0.00<br>0.00                                         | 78/2-KO19<br>45.98<br>0.00<br>0.09<br>0.00<br>38.41<br>0.00<br>0.00                                              | 78/2-KO20<br>45.38<br>0.00<br>0.00<br>0.00<br>0.00<br>38.56<br>0.00<br>0.00                                      | 78/2-KO21<br>45.64<br>0.00<br>0.00<br>0.00<br>0.00<br>38.60<br>0.00<br>0.00<br>0.00                                 | 78/2-KO22<br>43.25<br>0.00<br>0.00<br>0.07<br>0.00<br>36.24<br>0.00<br>0.00                                         | 78/2-KO224<br>46.79<br>0.00<br>0.00<br>0.00<br>0.00<br>39.14<br>0.00<br>0.00                                      | 46.92<br>0.00<br>0.00<br>0.11<br>0.00<br>38.18<br>0.00<br>0.00                                         | 78/2-KO24<br>44.23<br>0.00<br>0.00<br>0.00<br>0.00<br>36.96<br>0.00<br>0.00                                 | 78/2-KO24A<br>44.37<br>0.00<br>0.00<br>0.00<br>0.00<br>37.44<br>0.00<br>0.00                                         | 44.58<br>0.00<br>0.00<br>0.06<br>0.00<br>37,59<br>0.00<br>0.00                                 |
| SiO <sub>2</sub><br>FeO<br>Na <sub>2</sub> O<br>MgO<br>K <sub>2</sub> O<br>Al <sub>2</sub> O <sub>3</sub><br>UO <sub>2</sub><br>ThO <sub>2</sub><br>ZrO <sub>2</sub>                                                                                                      | 43.70<br>0.00<br>0.00<br>0.00<br>0.00<br>37.45<br>0.00<br>0.00<br>0.00                                 | 78/2-KO00<br>46.60<br>0.00<br>0.00<br>0.00<br>0.00<br>38.85<br>0.00<br>0.00<br>0.00<br>0.00                         | 78/2-KO19<br>45.98<br>0.00<br>0.09<br>0.00<br>38.41<br>0.00<br>0.00<br>0.00<br>0.00                              | 78/2-KO20<br>45.38<br>0.00<br>0.00<br>0.00<br>0.00<br>38.56<br>0.00<br>0.00<br>0.00                              | 78/2-KO21<br>45.64<br>0.00<br>0.00<br>0.00<br>0.00<br>38.60<br>0.00                                                 | 78/2-KO22<br>43.25<br>0.00<br>0.00<br>0.07<br>0.00<br>36.24<br>0.00                                                 | 78/2-KO224<br>46.79<br>0.00<br>0.00<br>0.00<br>39.14<br>0.00<br>0.00<br>0.00<br>0.00                              | 46.92<br>0.00<br>0.00<br>0.11<br>0.00<br>38.18<br>0.00                                                 | 78/2-KO24<br>44.23<br>0.00<br>0.00<br>0.00<br>0.00<br>36.96<br>0.00                                         | 78/2-KO24A<br>44.37<br>0.00<br>0.00<br>0.00<br>0.00<br>37.44<br>0.00<br>0.00<br>0.00                                 | 44.58<br>0.00<br>0.06<br>0.00<br>37.59<br>0.00<br>0.00<br>0.00                                 |
| SiO <sub>2</sub><br>FeO<br>Na <sub>2</sub> O<br>MgO<br>K <sub>2</sub> O<br>Al <sub>2</sub> O <sub>3</sub><br>UO <sub>2</sub><br>ThO <sub>2</sub><br>ZrO <sub>2</sub><br>Ce <sub>2</sub> O <sub>3</sub>                                                                    | 43.70<br>0.00<br>0.00<br>0.00<br>0.00<br>37.45<br>0.00<br>0.00<br>0.00<br>0.00                         | 78/2-KO00<br>46.60<br>0.00<br>0.00<br>0.00<br>0.00<br>38.85<br>0.00<br>0.00<br>0.00<br>0.00<br>0.00                 | 78/2-KO19<br>45.98<br>0.00<br>0.09<br>0.00<br>38.41<br>0.00<br>0.00<br>0.00<br>0.00<br>0.00                      | 78/2-KO20<br>45.38<br>0.00<br>0.00<br>0.00<br>38.56<br>0.00<br>0.00<br>0.00<br>0.00<br>0.00                      | 78/2-KO21<br>45.64<br>0.00<br>0.00<br>0.00<br>0.00<br>38.60<br>0.00<br>0.00<br>0.00<br>0.00<br>0.00                 | 78/2-KO22<br>43.25<br>0.00<br>0.00<br>0.07<br>0.00<br>36.24<br>0.00<br>0.00<br>0.00<br>0.00<br>0.00                 | 78/2-KO224<br>46.79<br>0.00<br>0.00<br>0.00<br>0.00<br>39.14<br>0.00<br>0.00<br>0.00<br>0.00<br>0.00              | 46.92<br>0.00<br>0.00<br>0.11<br>0.00<br>38.18<br>0.00<br>0.00<br>0.00                                 | 78/2-KO24<br>44.23<br>0.00<br>0.00<br>0.00<br>36.96<br>0.00<br>0.00<br>0.00<br>0.00                         | 78/2-KO24A<br>44.37<br>0.00<br>0.00<br>0.00<br>0.00<br>37.44<br>0.00<br>0.00<br>0.00<br>0.00<br>0.00                 | 44.58<br>0.00<br>0.00<br>0.06<br>0.00<br>37,59<br>0.00<br>0.00<br>0.00<br>0.00                 |
| SiO <sub>2</sub><br>FeO<br>Na <sub>2</sub> O<br>MgO<br>K <sub>2</sub> O<br>Al <sub>2</sub> O <sub>3</sub><br>UO <sub>2</sub><br>ThO <sub>2</sub><br>ZrO <sub>2</sub><br>Ce <sub>2</sub> O <sub>3</sub><br>La <sub>2</sub> O <sub>3</sub>                                  | 43.70<br>0.00<br>0.00<br>0.00<br>0.00<br>37.45<br>0.00<br>0.00<br>0.00<br>0.00<br>0.00                 | 78/2-KO00<br>46.60<br>0.00<br>0.00<br>0.00<br>0.00<br>38.85<br>0.00<br>0.00<br>0.00<br>0.00<br>0.00<br>0.00         | 78/2-KO19<br>45.98<br>0.00<br>0.09<br>0.00<br>38.41<br>0.00<br>0.00<br>0.00<br>0.00<br>0.00<br>0.00              | 78/2-KO20<br>45.38<br>0.00<br>0.00<br>0.00<br>38.56<br>0.00<br>0.00<br>0.00<br>0.00<br>0.00<br>0.00<br>0.00      | 78/2-KO21<br>45.64<br>0.00<br>0.00<br>0.00<br>0.00<br>38.60<br>0.00<br>0.00<br>0.00<br>0.00<br>0.00<br>0.00         | 78/2-KO22<br>43.25<br>0.00<br>0.00<br>0.07<br>0.00<br>36.24<br>0.00<br>0.00<br>0.00<br>0.00<br>0.00<br>0.00<br>0.00 | 78/2-KO224<br>46.79<br>0.00<br>0.00<br>0.00<br>0.00<br>39.14<br>0.00<br>0.00<br>0.00<br>0.00<br>0.00<br>0.00      | 46.92<br>0.00<br>0.00<br>0.11<br>0.00<br>38.18<br>0.00<br>0.00<br>0.00<br>0.00<br>0.00                 | 78/2-KO24<br>44.23<br>0.00<br>0.00<br>0.00<br>36.96<br>0.00<br>0.00<br>0.00<br>0.00<br>0.00<br>0.00<br>0.00 | 78/2-KO24A<br>44.37<br>0.00<br>0.00<br>0.00<br>0.00<br>37.44<br>0.00<br>0.00<br>0.00<br>0.00<br>0.00<br>0.00         | 44.58<br>0.00<br>0.06<br>0.00<br>37.59<br>0.00<br>0.00<br>0.00<br>0.00<br>0.00                 |
| SiO <sub>2</sub><br>FeO<br>Na <sub>2</sub> O<br>MgO<br>K <sub>2</sub> O<br>Al <sub>2</sub> O <sub>3</sub><br>UO <sub>2</sub><br>ThO <sub>2</sub><br>ZrO <sub>2</sub><br>Ce <sub>2</sub> O <sub>3</sub><br>La <sub>2</sub> O <sub>3</sub><br>Y <sub>2</sub> O <sub>3</sub> | 43.70<br>0.00<br>0.00<br>0.00<br>0.00<br>37.45<br>0.00<br>0.00<br>0.00<br>0.00<br>0.00<br>0.00<br>0.00 | 78/2-KO00<br>46.60<br>0.00<br>0.00<br>0.00<br>0.00<br>38.85<br>0.00<br>0.00<br>0.00<br>0.00<br>0.00<br>0.00<br>0.00 | 78/2-KO19<br>45.98<br>0.00<br>0.09<br>0.00<br>38.41<br>0.00<br>0.00<br>0.00<br>0.00<br>0.00<br>0.00<br>0.00<br>0 | 78/2-KO20<br>45.38<br>0.00<br>0.00<br>0.00<br>38.56<br>0.00<br>0.00<br>0.00<br>0.00<br>0.00<br>0.00<br>0.00<br>0 | 78/2-KO21<br>45.64<br>0.00<br>0.00<br>0.00<br>0.00<br>38.60<br>0.00<br>0.00<br>0.00<br>0.00<br>0.00<br>0.00<br>0.00 | 78/2-KO22<br>43.25<br>0.00<br>0.00<br>0.07<br>0.00<br>36.24<br>0.00<br>0.00<br>0.00<br>0.00<br>0.00<br>0.00<br>0.00 | 78/2-KO224<br>46.79<br>0.00<br>0.00<br>0.00<br>39.14<br>0.00<br>0.00<br>0.00<br>0.00<br>0.00<br>0.00<br>0.00<br>0 | 46.92<br>0.00<br>0.00<br>0.11<br>0.00<br>38.18<br>0.00<br>0.00<br>0.00<br>0.00<br>0.00<br>0.00<br>0.00 | 78/2-KO24<br>44.23<br>0.00<br>0.00<br>0.00<br>36.96<br>0.00<br>0.00<br>0.00<br>0.00<br>0.00<br>0.00<br>0.00 | 78/2-KO24A<br>44.37<br>0.00<br>0.00<br>0.00<br>0.00<br>37.44<br>0.00<br>0.00<br>0.00<br>0.00<br>0.00<br>0.00<br>0.00 | 44.58<br>0.00<br>0.06<br>0.00<br>37.59<br>0.00<br>0.00<br>0.00<br>0.00<br>0.00<br>0.00<br>0.00 |
| SiO <sub>2</sub><br>FeO<br>Na <sub>2</sub> O<br>MgO<br>K <sub>2</sub> O<br>Al <sub>2</sub> O <sub>3</sub><br>UO <sub>2</sub><br>ThO <sub>2</sub><br>ZrO <sub>2</sub><br>Ce <sub>2</sub> O <sub>3</sub><br>La <sub>2</sub> O <sub>3</sub>                                  | 43.70<br>0.00<br>0.00<br>0.00<br>0.00<br>37.45<br>0.00<br>0.00<br>0.00<br>0.00<br>0.00                 | 78/2-KO00<br>46.60<br>0.00<br>0.00<br>0.00<br>0.00<br>38.85<br>0.00<br>0.00<br>0.00<br>0.00<br>0.00<br>0.00         | 78/2-KO19<br>45.98<br>0.00<br>0.09<br>0.00<br>38.41<br>0.00<br>0.00<br>0.00<br>0.00<br>0.00<br>0.00              | 78/2-KO20<br>45.38<br>0.00<br>0.00<br>0.00<br>38.56<br>0.00<br>0.00<br>0.00<br>0.00<br>0.00<br>0.00<br>0.00      | 78/2-KO21<br>45.64<br>0.00<br>0.00<br>0.00<br>0.00<br>38.60<br>0.00<br>0.00<br>0.00<br>0.00<br>0.00<br>0.00         | 78/2-KO22<br>43.25<br>0.00<br>0.00<br>0.07<br>0.00<br>36.24<br>0.00<br>0.00<br>0.00<br>0.00<br>0.00<br>0.00<br>0.00 | 78/2-KO224<br>46.79<br>0.00<br>0.00<br>0.00<br>0.00<br>39.14<br>0.00<br>0.00<br>0.00<br>0.00<br>0.00<br>0.00      | 46.92<br>0.00<br>0.00<br>0.11<br>0.00<br>38.18<br>0.00<br>0.00<br>0.00<br>0.00<br>0.00<br>0.00<br>0.00 | 78/2-KO24<br>44.23<br>0.00<br>0.00<br>0.00<br>36.96<br>0.00<br>0.00<br>0.00<br>0.00<br>0.00<br>0.00<br>0.00 | 78/2-KO24A<br>44.37<br>0.00<br>0.00<br>0.00<br>0.00<br>37.44<br>0.00<br>0.00<br>0.00<br>0.00<br>0.00<br>0.00         | 44.58<br>0.00<br>0.06<br>0.00<br>37.59<br>0.00<br>0.00<br>0.00<br>0.00<br>0.00                 |

# **Nlite/sericite**

Textural and electron microprobe data

| Sample    | Rock type                                          |
|-----------|----------------------------------------------------|
| WC-75-1B  | Reduced, medium-grained leucocratic phonolite.     |
| WC-78-1A  | Cataclastic zone in reduced leucocratic phonolite. |
| WC-110-1A | Reduced porous leucocratic phonolite.              |

Textural and some chemical characteristics of the analysed illites/sericites (major element contents (M) were considered to be  $\geq$  1.0 wt.% and minor element contents (m) to be <1.0 wt.%, of the respective oxides).

| Алаl. No.  | Sample No.                              | Description                                                            | Chemistry                               |
|------------|-----------------------------------------|------------------------------------------------------------------------|-----------------------------------------|
|            | 1010 Bad                                | 4 f f                                                                  | 1. M. M. M. M                           |
| 1          | 78/9-501                                | Almost monomineralic<br>illite/sericite pseudomorph of                 | Fe - M; Na, Mg - m                      |
| 2          | 78/9-S02                                | nepheline<br>As above                                                  | Fe - M; Na, Mg - m;                     |
| 3          | 78/9-503                                | Idem                                                                   | Pb-contamination!<br>Fe - M; Na, Mg - m |
| 4          | 78/9-S03<br>78/9-S04                    | Idem                                                                   | Fe - M; Na, Mg - m                      |
| 4<br>5     | 78/9-505                                | Idem                                                                   | Fe, Na, Mg - m                          |
| 5<br>6*    | 78/9-303<br>78/9-806                    | Idem                                                                   | Fe - M; Na, Mg, Y - m.                  |
| 0          | /0/9-000                                | Iden                                                                   | Pb-contamination!                       |
| 7          | 78/9-S07                                | Idem                                                                   | Fe - M; Na, Mg - m;                     |
| Ŧ          | 1947 - 979 I                            |                                                                        | Pb-contamination!                       |
| 8*         | 78/9-808                                | Idem                                                                   | Fe - M; Na, Mg, Y - m;                  |
| ·          | 1012 000                                |                                                                        | Pb-contamination!                       |
| g*         | 78/9-S08A                               | Idem                                                                   | Fe - M; Na, Mg - m;                     |
| ,          | 10/2 GUGA                               | 1000                                                                   | Pb-contamination!                       |
| 10         | 75/2-801                                | Almost monomineralic                                                   | Fe - M; Na, Mg - m                      |
| -0         | 1014 300                                | illite/sericite precipitate in a                                       | · / -                                   |
|            |                                         | void                                                                   |                                         |
| 11         | 75/2-802                                | As above                                                               | Fe, Na, Mg, Y - m                       |
| 12         | 75/2-\$03                               | Idem                                                                   | Fe, Na - m                              |
| 13*        | 75/2-805                                | Idem                                                                   | Fe - M; Na, Mg - m;                     |
|            |                                         |                                                                        | Pb-contamination!                       |
| 14*        | 75/2-806                                | Idem                                                                   | Fe - M; Na, Mg - m;                     |
| <b>x</b> . | ,,,,,,,,,,,,,,,,,,,,,,,,,,,,,,,,,,,,,,, |                                                                        | Pb-contamination!                       |
| 15         | 75/2-S06A                               | Idem                                                                   | Fe - M; Na, Mg - m                      |
| 16         | 75/2-S06B                               | Idem                                                                   | Fe-M; Na, Mg, Y - m                     |
| 10         | 75/5-808                                | Zoned illite/sericite-kaolinite                                        | Fe - M; Na, Mg, Ce - n                  |
| 17         | 1010 000                                | aggregate, near border of kaolinite                                    |                                         |
| 18         | 75/5-810                                | As above, internal part of                                             | Fe - M; Na, Mg - m                      |
| 10         | IDID GAN                                | illite/sericite zone                                                   |                                         |
| 19         | 75/5-811                                | Idem, internal part                                                    | Fe - M; Na, Mg - m                      |
| 19<br>20   | 75/5-812                                | Idem, internal part                                                    | Fe - M; Na, Mg - m                      |
| 20         | 110/1-\$72                              | Illite/sericite-zircon-pyrite                                          | Fe, Mg - m                              |
| 41         |                                         | precipitate in rock interstices,<br>border of larger single crystal- 1 |                                         |
| 22         | 110/1-\$73                              | As above, internal part of<br>crystal - 1                              | Mg · m                                  |
| 23         | 110/1-574                               | Idem, internal part of crystal - 1                                     | Fe - m                                  |

| Anal. No.   | Sample No.         | Description                                                          | Chemistry                               |
|-------------|--------------------|----------------------------------------------------------------------|-----------------------------------------|
| 24          | 110/ <b>1-</b> 875 | Idem, larger single crystal - 2,<br>bordering pyrite                 | Fe, Mg - m                              |
| 25          | 110/1-\$76         | Idem, larger crystal - 2, bordering<br>zircon and pyrite             | Fe - M; Na, Mg - m;<br>Zr-contamination |
| 26          | 110/1-876          | Idem, repeated analysis without Zr-<br>contamination                 | Fe - M; Mg - m                          |
| 27          | 110/1-\$77         | Idem, intermediate zone of crystal - 2                               | Fe, Mg - m                              |
| 28          | 110/1-\$78         | Idem, internal part of crystal - 3                                   | Fe, Na, Mg - m                          |
| 29          | 110/1-\$79         | Idem, crystal - 3, border with pyrite                                | Fe, Mg - m                              |
| 30          | 110/1-580          | Idem, internal part of crystal - 2                                   | Fe, Na - m                              |
| 31          | 110/3-\$23         | Centre of larger individual crystal -1                               | Fe - M; Mg - m                          |
| 32*         | 110/3-824          | Internal part of larger crystal - 1;                                 | Fe - M; Mg - m;                         |
|             |                    |                                                                      | Pb-contamination!                       |
| 33          | 110/3-825          | Rim of larger crystal - 1                                            | Fe - M; Mg - m                          |
| 34*         | 110/3-826          | Rim of larger crystal - 1                                            | Fe - M; Na, Mg - m;                     |
|             |                    |                                                                      | Pb-contamination!                       |
| 35          | 110/5-SO05         | Composed pseudomorph of ne,<br>internal part of illite/sericite zone | Na - m                                  |
| 36          | 110/5-SO06         | As above                                                             | Fe, Na, Mg, Y - m                       |
| 37          | 110/5-SO07         | Idem                                                                 | Fe - M; Na - m                          |
| 38          | 110/6-SO08         | Idem                                                                 | Fe - M; Na, Mg - m                      |
| 39          | 110/5-SO09         | Idem                                                                 | Fe - M; Na, Mg - m                      |
| 40          | 110/ <b>4-S</b> 21 | Almost monomineralic illite/sericite                                 | Fe - M; Na - m                          |
|             |                    | domain of composed aggregate                                         |                                         |
| \$1         | 110/4-S22          | As above                                                             | Fe, Mg - m                              |
| 42          | 110/4-\$23         | Idem                                                                 | Fe - M; Mg - m                          |
| 43*         | 110/4-\$24         | Idem                                                                 | Fe - M; Mg - m                          |
| <b>14</b> * | 110/4-825          | Idem                                                                 | Fe - M; Na, Mg - m                      |

\*Analysis not reported.

| Sample                         | 78/9-501                     | 78/9-502             | 78/9-503             | 78/9-504             | 78/9-505             | 78/9-507             | 110/5-SO05           | 110/5-8006           | 110/5-\$007          | 110/5-5008           | 110/5-5009           | 110/4-521            | 110/4-522            | 110/4-523            |
|--------------------------------|------------------------------|----------------------|----------------------|----------------------|----------------------|----------------------|----------------------|----------------------|----------------------|----------------------|----------------------|----------------------|----------------------|----------------------|
| SíO <sub>2</sub>               | 45.46                        | 45.01                | 45.29                | 45.78                | 45,47                | 44.63                | 47.62                | 46.34                | 47,40                | 46.41                | 46.88                | 45.95                | 44.81                | 46.43                |
| FeO                            | 1.55                         | 2.33                 | 2.09                 | 2.52                 | 0.90                 | 2,38                 | 0.00                 | 0.67                 | 1.17                 | 2.19                 | 1.33                 | 1.05                 | 0.95                 | 1.32                 |
| Na <sub>2</sub> O              | 0.14                         | 0.13                 | 0.13                 | 0.14                 | 0.15                 | 0.09                 | 0.06                 | 0.09                 | 0.12                 | 0.07                 | 0.13                 | 0.09                 | 0.00                 | 0.00                 |
| MgO                            | 0.19                         | 0.29                 | 0.31                 | 0.24                 | 0.14                 | 0.27                 | 0.00                 | 0.08                 | 0.00                 | 0.27                 | 0.29                 | 0.00                 | 0.08                 | 0.21                 |
| K20                            | 9.91                         | 9.60                 | 9.73                 | 9.37                 | 9.81                 | 9.34                 | 10.87                | 11.13                | 11.37                | 10.60                | 10.84                | 10.84                | 10.38                | 10.40                |
| 2-<br>Аl <sub>2</sub> O3       | 35.13                        | 33.12                | 34.31                | 33.92                | 35.80                | 33.52                | 37.75                | 36.25                | 35.48                | 34.42                | 35.14                | 37.08                | 35.88                | 35,74                |
| UÔ <sub>2</sub>                | 0.00                         | 0.00                 | 0,00                 | 0.00                 | 0.00                 | 0.00                 | 0.00                 | 0.00                 | 0.00                 | 0.00                 | 0.00                 | 0.00                 | 0,00                 | 0.00                 |
| ThO <sub>2</sub>               | 0.00                         | 0.00                 | 0.00                 | 0.00                 | 0.00                 | 0.00                 | 0.00                 | 0.00                 | 0.00                 | 0.00                 | 0.00                 | 0.00                 | 0.00                 | 0.00                 |
| Yb2O3                          | 0.00                         | 0.00                 | 0.00                 | 0.00                 | 0.00                 | 0.00                 | 0.00                 | 0.00                 | 0.00                 | 0.00                 | 0.00                 | 0.00                 | 0.00                 | 0.00                 |
| Ce <sub>2</sub> O <sub>3</sub> | 0.00                         | 0.00                 | 0.00                 | 0.00                 | 0.00                 | 0.00                 | 0.00                 | 0.00                 | 0.00                 | 0.00                 | 0.00                 | 0.00                 | 0.00                 | 0.00                 |
| ¥ <sub>2</sub> O <sub>3</sub>  | 0.00                         | 0.00                 | 0.00                 | 0.00                 | 0.00                 | 0.00                 | 0.00                 | 0.61                 | 0.00                 | 0.00                 | 0.00                 | 0.00                 | 0.00                 | 0.00                 |
| La <sub>2</sub> O <sub>3</sub> | 0.00                         | 0.00                 | 0.00                 | 0.00                 | 0.00                 | 0.00                 | 0.00                 | 0.00                 | 0.00                 | 0.00                 | 0.00                 | 0,00                 | 0.00                 | 0.00                 |
| Total (wt.%)                   | 92.39                        | 90.48                | 91.85                | 91.97                | 92,26                | 90.23                | 96.31                | 95.16                | 95.54                | 93.96                | 94.61                | 95.00                | 92.09                | 94.09                |
|                                |                              |                      |                      |                      |                      |                      |                      |                      |                      |                      |                      |                      |                      |                      |
| Normalised on                  | 22 0                         |                      |                      |                      |                      |                      |                      |                      |                      |                      |                      |                      |                      |                      |
|                                |                              | 6.30                 | 6.24                 | 6.29                 | 6.19                 | 6.26                 | 6.20                 | 6.17                 | 6.22                 | 6.27                 | 6.27                 | 6.11                 | 6.14                 | 6.23                 |
| Si                             | 6.21                         | 6.30<br>1.70         | 6.24<br>1.76         | 6.29<br>1.71         | 6.19<br>1.81         | 6.26<br>1.74         | 6.20<br>1.80         | 6.17<br>1.83         | 6.22<br>1.78         | 6.27<br>1.73         | 6.27<br>1.73         | 6.11<br>1.89         | 6.14<br>1.86         | 6.23<br>1.77         |
| Si<br>Al IV                    | 6.21<br>1.79                 | 1,70                 |                      |                      |                      |                      |                      |                      |                      |                      |                      |                      |                      |                      |
| Si<br>Al IV<br>Al VI           | 6.21<br>1.79<br>3.86         | 1,70<br>3,76         | 1.76                 | 1.71                 | 1,81                 | 1.74                 | 1.80                 | 1.83                 | 1.78                 | 1.73                 | 1.73                 | 1.89                 | 1.86                 | 1.77                 |
| Si<br>Al IV<br>Al VI<br>Fe     | 6.21<br>1.79<br>3.86<br>0.18 | 1,70<br>3,76<br>0.27 | 1.76<br>3.81         | 1.71<br>3.78         | 1,81<br>3,93         | 1.74<br>3.80         | 1.80<br>3.99         | 1.83<br>3.86         | 1.78<br>3.86         | 1.73<br>3.75         | 1.73<br>3.81         | 1.89<br>3.93         | 1.86<br>3.93         | 1.77<br>3,88         |
| Si<br>Al IV<br>Al VI           | 6.21<br>1.79<br>3.86         | 1,70<br>3,76         | 1.76<br>3.81<br>0.24 | 1.71<br>3.78<br>0.29 | 1,81<br>3,93<br>0.10 | 1.74<br>3.80<br>0.28 | 1.80<br>3.99<br>0.00 | 1.83<br>3.86<br>0.07 | 1.78<br>3.86<br>0.13 | 1.73<br>3.75<br>0.25 | 1.73<br>3.81<br>0.15 | 1.89<br>3.93<br>0.12 | 1.86<br>3.93<br>0.11 | 1.77<br>3,88<br>0,15 |

|                                | Crystal matrix<br>pseudomorphs | :: illite from nepheline<br>s, central zone (contd.) | Crystal matrix: illite from nepheline pseudomorphs, border zone |          |          |          |  |  |
|--------------------------------|--------------------------------|------------------------------------------------------|-----------------------------------------------------------------|----------|----------|----------|--|--|
| Sample                         | 110/4-\$25                     | 110/4-S24                                            | 75/5-\$08                                                       | 75/5-810 | 75/5-811 | 75/5-S12 |  |  |
| SiO <sub>2</sub>               | 45.83                          | 45.56                                                | 46.66                                                           | 46.60    | 46.86    | 46.87    |  |  |
| FeO                            | 2.00                           | 2.80                                                 | 1.56                                                            | 2.38     | 1.71     | 2.29     |  |  |
| Na <sub>2</sub> O              | 0.08                           | 0.00                                                 | 0.12                                                            | 0.13     | 0.13     | 0.11     |  |  |
| MgO                            | 0.23                           | 0.47                                                 | 0.21                                                            | 0.16     | 0.15     | 0.21     |  |  |
| ĸ <sub>2</sub> 0               | 10.83                          | 10.37                                                | 8.34                                                            | 8.80     | 8.36     | 8.69     |  |  |
| Al <sub>2</sub> O <sub>3</sub> | 36.26                          | 34.30                                                | 35.54                                                           | 35.63    | 35.27    | 35.41    |  |  |
| UO <sub>2</sub>                | 0.00                           | 0.00                                                 | 0.00                                                            | 0.00     | 0.00     | 0.00     |  |  |
| ΤhŌ <sub>2</sub>               | 0.00                           | 0.00                                                 | 0.00                                                            | 0.00     | 0.00     | 0.00     |  |  |
| Yb <sub>2</sub> O <sub>3</sub> | 0.00                           | 0.00                                                 | 0.00                                                            | 0.00     | 0.00     | 0.00     |  |  |
| Ce <sub>2</sub> O <sub>3</sub> | 0.00                           | 0.00                                                 | 0.33                                                            | 0.00     | 0.00     | 0.00     |  |  |
| Y <sub>2</sub> O <sub>3</sub>  | 0.00                           | 0.00                                                 | 0.00                                                            | 0.00     | 0.00     | 0.00     |  |  |
| La2O3                          | 0.00                           | 0.00                                                 | 0.00                                                            | 0.00     | 0.00     | 0.00     |  |  |
| Total (wt.%)                   | 95.24                          | 93.50                                                | 92.76                                                           | 93,70    | 92.48    | 93.58    |  |  |
| Normalised on                  | 22 O                           |                                                      |                                                                 |          |          |          |  |  |
| Si                             | 6.12                           | 6.21                                                 | 6.28                                                            | 6.25     | 6.32     | 6.28     |  |  |
| Al IV                          | 1.88                           | 1.79                                                 | 1.72                                                            | 1.75     | 1.68     | 1.72     |  |  |
| Al VI                          | 3.83                           | 3.72                                                 | 3.92                                                            | 3.88     | 3.92     | 3.87     |  |  |
| Fe                             | 0.22                           | 0.32                                                 | 0.18                                                            | 0.27     | 0.19     | 0.26     |  |  |
| Mg                             | 0.05                           | 0.10                                                 | 0.04                                                            | 0.03     | 0.03     | 0.04     |  |  |
| K                              | 1.84                           | 1.80                                                 | 1.43                                                            | 1.50     | 1.44     | 1.49     |  |  |
| <u>Na</u>                      | 0.02                           | 0.00                                                 | 0.03                                                            | 0.03     | 0.03     | 0.03     |  |  |

|                                | Crystal matrix: interstitial illite-zircon-pyrite assemblage |           |           |           |           |           |           |           |           |           |            |           |
|--------------------------------|--------------------------------------------------------------|-----------|-----------|-----------|-----------|-----------|-----------|-----------|-----------|-----------|------------|-----------|
| Sample                         | 110/1-572                                                    | 110/1-873 | 110/1-574 | 110/1-575 | 110/1-576 | 110/1-576 | 110/1-577 | 110/1-578 | 110/1-579 | 110/1-580 | 110/3-\$23 | 110/3-525 |
| SiO <sub>2</sub>               | 45.77                                                        | 46.08     | 45.61     | 45.85     | 45.99     | 46.67     | 45.88     | 46,23     | 46.31     | 44.45     | 45.22      | 45.50     |
| FeO                            | 0.54                                                         | 0.00      | 0,82      | 0.92      | 1.38      | 1.26      | 0.77      | 0,47      | 0.61      | 0,37      | 2.28       | 1,57      |
| Na <sub>2</sub> O              | 0.00                                                         | 0.00      | 0.00      | 0.00      | 0.04      | 0.00      | 0.00      | 0.04      | 0.00      | 0.03      | 0.00       | 0.00      |
| MgO                            | 0.06                                                         | 0.05      | 0.00      | 0.09      | 0.22      | 0.18      | 0.15      | 0.36      | 0.08      | 0.00      | 0.20       | 0.17      |
| K <sub>2</sub> O               | 9.92                                                         | 10.25     | 10.43     | 7.82      | 9.41      | 8.24      | 10.36     | 10.28     | 10.11     | 10.65     | 9.71       | 8.94      |
| A12O3                          | 37.62                                                        | 37,94     | 37.59     | 36.72     | 36.08     | 36.58     | 36.83     | 35.95     | 37.18     | 37.00     | 34.40      | 35.73     |
| UO2                            | 0.00                                                         | 0.00      | 0.00      | 00.6      | 0.00      | 0.00      | 0.00      | 0.00      | 0.00      | 0.00      | 0.00       | 0.00      |
| ThO <sub>2</sub>               | 0.00                                                         | 0.00      | 0.00      | 0.00      | 0.00      | 0.00      | 0.00      | 0.00      | 0.00      | 0.00      | 0.00       | 0.00      |
| Yb <sub>2</sub> O <sub>3</sub> | 6.00                                                         | 0.00      | 0.00      | 0.00      | 0.00      | 0.00      | 0.00      | 0.00      | 0,00      | 0.00      | 0.00       | 6.60      |
| Ce <sub>2</sub> O <sub>3</sub> | 0.00                                                         | 0.00      | 0.00      | 0.00      | 00.6      | 0.00      | 0.00      | 0.00      | 0.00      | 0.00      | 0.00       | 0.00      |
| Y <sub>2</sub> O <sub>3</sub>  | 0.00                                                         | 0.00      | 0.00      | 0.00      | 0.00      | 0.00      | 0.00      | 0.00      | 0.00      | 0.00      | 0.00       | 0.00      |
| La203                          | 0.00                                                         | 0.00      | 0.00      | 0,00      | 0.00      | 0.00      | 0.00      | 0.00      | 0.00      | 0.00      | 0.00       | 0.00      |
| Total (wt.%)                   | 93.89                                                        | 94_32     | 94.45     | 91.39     | 93.23     | 92.93     | 93.99     | 93.33     | 94.29     | 92.51     | 91.81      | 91.92     |
| Normalised on                  | 22 O                                                         |           |           |           |           |           |           |           |           |           |            |           |
| Si                             | 6.11                                                         | 6.11      | 6.08      | 6.21      | 6.19      | 6.24      | 6.14      | 6.22      | 6.16      | 6.06      | 6,23       | 6.20      |
| AI IV                          | 1.89                                                         | 1.89      | 1.92      | 1.79      | 1.81      | 1.76      | 1,86      | 1.78      | 1.84      | 1.94      | 1.77       | 1.80      |
| Al VI                          | 4.03                                                         | 4.04      | 3.99      | 4.07      | 3.92      | 4.00      | 3.95      | 3.92      | 3.99      | 4.00      | 3.82       | 3.94      |
| Fc                             | 0.06                                                         | 0.00      | 0.09      | 0.10      | 0.15      | 0.14      | 0.09      | 0.05      | 0.07      | 0.04      | 0.26       | 0.18      |
| Mg                             | 0.01                                                         | 0.01      | 00.9      | 0.02      | 0.04      | 0.04      | 0.03      | 0.07      | 0.02      | 00.0      | 0.04       | 0.04      |
| ห้                             | 1.69                                                         | 1.73      | 1.77      | 1.35      | 1.62      | 1.40      | 1.77      | 1.76      | 1.72      | 1.85      | 1.71       | 1.55      |
| Na                             | 0.00                                                         | 0.00      | 0.00      | 0.00      | 0.01      | 0.00      | 0.00      | 0.01      | 0.00      | 0.01      | 0.00       | 0.00      |

-

| 3 |  |
|---|--|
| ð |  |

|                                | Crystal matrix: void infilling |          |           |            |           |  |  |  |  |  |
|--------------------------------|--------------------------------|----------|-----------|------------|-----------|--|--|--|--|--|
| Sample                         | 75/2-\$01                      | 75/2-802 | 75/2-\$03 | 75/2-\$06A | 75/2-S06E |  |  |  |  |  |
| SiO <sub>2</sub>               | 45.84                          | 45.29    | 45.42     | 45.92      | 45.50     |  |  |  |  |  |
| FeO                            | 1.63                           | 0.96     | 0.61      | 2.00       | 2.36      |  |  |  |  |  |
| Na <sub>2</sub> O              | 0.08                           | 0.10     | 0.04      | 0.10       | 0.14      |  |  |  |  |  |
| MgO                            | 0.16                           | 0.08     | 0.00      | 0.08       | 0.09      |  |  |  |  |  |
| K <sub>2</sub> O               | 9.37                           | 9.73     | 9.52      | 8.11       | 9.49      |  |  |  |  |  |
| Al <sub>2</sub> O <sub>3</sub> | 34.67                          | 35.55    | 35.45     | 35.07      | 34.77     |  |  |  |  |  |
| UO <sub>2</sub>                | 0.00                           | 0.00     | 0.00      | 0.00       | 0.00      |  |  |  |  |  |
| ThO <sub>2</sub>               | 0.00                           | 0.00     | 0.00      | 0.00       | 0.00      |  |  |  |  |  |
| Yb <sub>2</sub> O <sub>3</sub> | 0.00                           | 0.00     | 0.00      | 0.00       | 0.00      |  |  |  |  |  |
| Ce <sub>2</sub> O <sub>3</sub> | 0.00                           | 0.00     | 0.00      | 0.00       | 0.00      |  |  |  |  |  |
| Y <sub>2</sub> O <sub>3</sub>  | 0.00                           | 0.11     | 0.00      | 0.00       | 0.06      |  |  |  |  |  |
| La <sub>2</sub> O <sub>3</sub> | 0.00                           | 0.00     | 0.00      | 0.00       | 0.00      |  |  |  |  |  |
| Total (wt.%)                   | 91.74                          | 91.83    | 91.05     | 91.29      | 92.42     |  |  |  |  |  |
| Normalised on                  | 22 O                           |          |           |            |           |  |  |  |  |  |
| Si                             | 6.28                           | 6.20     | 6.24      | 6.28       | 6.22      |  |  |  |  |  |
| Al IV                          | 1.72                           | 1.80     | 1.76      | 1.72       | 1.78      |  |  |  |  |  |
| AI VI                          | 3.88                           | 3.93     | 3.98      | 3.93       | 3.83      |  |  |  |  |  |
| Fe .                           | 0.19                           | 0.11     | 0.07      | 0.23       | 0.27      |  |  |  |  |  |
| Mg                             | 0.03                           | 0.02     | 0.00      | 0.02       | 0.02      |  |  |  |  |  |
| ĸ                              | 1.64                           | 1.70     | 1.67      | 1.41       | 1.66      |  |  |  |  |  |
| Na                             | 0.02                           | 0.03     | 0.01      | 0.03       | 0.04      |  |  |  |  |  |

#### Zircon

Textural and electron microprobe data

Sample

WC-78-1A

Rock type

Cataclastic zone in reduced leucocratic phonolite.

. . . . . . .

| Anal, No.  | Sample No.   | Description                                        |
|------------|--------------|----------------------------------------------------|
| 1*         | 110/1-2015   | Large sized (~6 mm) skeletal                       |
| 1          | 110/1-2013   | crystal - 1, population 1; border.                 |
| 2*         | 110/1-ZO16   | Idem - 1, population 1; border.                    |
| 2*<br>3*   | 110/1-ZO14   | Idem - 1, population 1; internal part.             |
| J<br>4*    | 110/1-ZO13   | Idem - 1, population 2; border(-1)                 |
| 4<br>5*    | 110/1-2018   | Idem - 1, population 2; centre profile across      |
| 5*<br>6*   | 110/1-ZO12   | Idem - 1, population 2; intermediate zone (crystal |
| 0*<br>7*   | 110/1-2011   | Idem - 1, population 2; border(-2)                 |
| 8*         | 110/1-ZO38   | Idem - 1, population 3; border.                    |
| 9*         | 110/1-2037   | Idem - 1, population 3; internal part              |
| 10*        | 110/1-2036   | Idem - 1, population 3; internal part,             |
| 10         | 110/1-20/20  | inclusions of higher reflectivity.                 |
| 11*        | 110/1-2041   | Idem - 1, population 3; internal part,             |
| 11         | 110/2 200-14 | inclusions of higher reflectivity                  |
| 12*        | 110/1-ZO10   | Idem - 1, population 4; internal border near       |
| 14         | 1.0/1 20/24  | K-feldspar inclusion.                              |
| 13*        | 110/1-ZO20   | Idem - 1, population 4; internal border near       |
|            | 22412 2020   | K-feldspar inclusion.                              |
| 14*        | 110/1-2031   | Idem - 1, population 4; internal part.             |
| 15*        | 110/1-ZO30   | Idem - 1, population 4; intermediate zone.         |
| 16*        | 110/1-2009   | Idem - 1, population 4; centre.                    |
| 17*        | 110/1-ZO29   | Idem - 1, border.                                  |
| 18*        | 110/1-2008   | Idem - 1, population 5; intermediate zone.         |
| 19*        | 110/1-2042   | Medium sized skeletal crystal - 2,                 |
|            |              | intermediate zone.                                 |
| 20*        | 110/1-2043   | Idem - 2, intermediate zone near TiO2-inclusion.   |
| 21*        | 110/1-2048   | Idem - 2, internal part, altered: higher           |
|            |              | reflectivity, strong anisotropy.                   |
| 22*        | 110/1-ZO49   | Idem - 2, same as ZO48 different                   |
|            | ·····        | analytical point.                                  |
| 23*        | 110/1-ZO03   | Idem - 2, centre.                                  |
| 24*        | 110/1-2002   | Idem - 2, border with K-feldspar, very strong      |
| -          |              | blue cathodoluminescence; weak K-,                 |
|            |              | Al-contamination!                                  |
| 25*        | 110/1-ZO02   | Repetition of analysis ZO02, without               |
|            |              | contamination.                                     |
| 26*        | 110/1-ZO01   | Idem - 2, intermediate zone; very strong           |
|            | · · · · ·    | yellow cathodoluminescence.                        |
| 27*        | 110/1-ZO45   | Idem - 2, centre                                   |
| 28*        | 110/1-2000   | Idem - 2, centre.                                  |
| 20)<br>29* | 110/1-2046   | Idem - 2, intermediate zone.                       |
| 30*        | 110/1-2047   | Idem - 2, border.                                  |
| 30<br>31*  | 110/1-2007   | Idem - 1, population 5; intermediate zone.         |

Characteristics of the analysed zircons/ZrO2-minerals.

| Anal, No.              | Sample No.               | Description                                               |
|------------------------|--------------------------|-----------------------------------------------------------|
| 32*                    | 110/1- <b>Z</b> O06      | Idem - 1, population 5; internal border                   |
|                        |                          | near K-feldspar inclusion.                                |
| 33*                    | 110/1-ZO05               | Idem - 1, population 5; internal part.                    |
| 34*                    | 110/1-ZO04               | Idem - 1, population 5; border.                           |
| 35*                    | 110/2-Z00                | Idem - 1, intermediate zone; very strong                  |
|                        |                          | yellow cathodoluminescence.                               |
| 36*                    | 110/2-Z06                | Idem - 1, intermediate zone.                              |
| 37*                    | 110/2-Z07                | Idem - 1, border; very strong yellow                      |
|                        |                          | cathodoluminescence.                                      |
| 38*                    | 110/2-Z10                | Skeletal crystal - 2, border                              |
| 39*                    | 110/2-Z09                | Idem - 2, border; very strong yellow                      |
|                        |                          | cathodoluminescence.                                      |
| 40*                    | 110/2-Z08                | Idem - 2, border                                          |
| 41*                    | 110/2-Z16                | Idem - 2, border; very strong yellow                      |
| •                      | -10,2                    | cathodoluminescence.                                      |
| 42*                    | 110/2-Z11                | Skeletal crystal - 3, border; very strong                 |
| 12                     |                          | yellow cathodoluminescence.                               |
| 43*                    | 110/2-Z12                | Idem - 3, border; very strong yellow                      |
|                        | 110/2-212                | cathodoluminescence.                                      |
| 44*                    | 110/2-Z13                | Idem - 3, centre.                                         |
| 45*                    | 110/2-Z14                | Idem - 3, intermediate zone.                              |
| 46*                    | 110/2-Z14                | Idem - 3, border.                                         |
| 47*                    | 110/2-Z02                | Skeletal crystal - 1, border.                             |
| 48*                    | 110/2-Z01                | Idem - 1, border.                                         |
| 49*                    | 110/2-Z03                | Idem - 1, centre.                                         |
| <del>4</del> 9*<br>50* | 110/2-205<br>110/2-205   | Idem - 1, centre.                                         |
| 51*                    | 110/2-205<br>110/2-204   | Idem - 1, intermediate zone.                              |
| 52*                    | 110/2-204<br>110/4-Z19   | Zircon-ZrO <sub>2</sub> -mineral intergrowth - 1, border. |
| 52*<br>53*             | 110/4- <b>Z</b> 15       | Idem - 1, border.                                         |
| 53*<br>54*             | 110/4-Z13<br>110/4-Z17   | Idem - 1, internal part.                                  |
| 54*<br>55*             | 110/4-Z20                | Idem - 1, border; Al-contamination!                       |
| 55*<br>56*             | 110/4-220<br>110/4-Z0    | Idem - 1.                                                 |
| 50*<br>57*             | 110/4-Z16                | Idem - 1, internal part.                                  |
| 57*<br>58*             | 110/4-Z18<br>110/4-Z18   | Idem - 1, internal part.                                  |
| 58*<br>59*             | 110/4-2.18<br>110/4-Z19A | Idem - 1, border.                                         |
| 59*<br>60*             | 110/4-Z19A<br>110/4-Z14  | Idem - 1, border.                                         |
|                        | 110/4-Z14<br>110/4-Z13   | Idem - 1.                                                 |
| 61*<br>62*             | 78/2-Z15                 | Zoned crystal - 3, border.                                |
| 62*<br>62*             | -                        | •                                                         |
| 63*<br>64*             | 78/2-15A<br>78/2-15      | Zoned crystal - 3, centre.<br>Zoned crystal - 3, border   |
| 64*<br>65*             | 78/2-15                  | Zoned crystal - 3, border.                                |
| 65*<br>66*             | 78/2-Z16                 | Idem - 3, centre.                                         |
| 66*<br>(7*             | 78/2-Z19                 | Idem - 3, border.                                         |
| 67*                    | 78/2-Z15A                | Idem - 3, centre.                                         |
| 68*<br>(0*             | 78/2-Z11                 | Idem - 3, border.                                         |
| 69*<br>70*             | 78/2-Z17                 | Zoned crystal - 1, border.                                |
| 70*                    | 78/2-Z17A                | Idem - 1, border $\sim 20\mu$                             |

| Anal. No.                | Sample No.        | Description                                    | ~~~~~          |
|--------------------------|-------------------|------------------------------------------------|----------------|
| 71*                      | 78/2-Z18          | Idem - 1, centre.                              |                |
| 72*                      | 78/2-Z18A         | Idem - 1, centre.                              |                |
| 73*                      | 78/2-Z18B         | Idem - 1, intermediate zone.                   |                |
| 74*                      | 78/2-Z18C         | Idem - 1, intermediate zone.                   |                |
| 75*                      | 78/2-720          | Idem - 1, about 40 µ from border.              |                |
| 76*                      | 78/2-721          | Idem - 1, border.                              |                |
| 77*                      | 78/2-Z01          | Zoned crystal - 2, border zone - 1.            | )              |
| 78*                      | 78/2-Z01A         | Idem - 2, border zone - 1.                     | {              |
| 79*                      | 78/2-202          | Idem - 2, border zone - 1.                     | }              |
| 80*                      | 78/2-203          | Idem - 2, border zone - 1; alteration(?)       |                |
| 81*                      | 78/2-204          | Idem - 2, intermediate zone - 2; alteration(?) | > Profile 1    |
| 82*                      | 78/2-Z04A         | Idem - 2, intermediate zone - 2; alteration(?) |                |
| 83*                      | 78/2-204B         | Idem - 2, intermediate zone - 2; alteration(?) |                |
| 84*                      | 78/2-205          | Idem - 2, intermediate zone - 3; alteration(?) | 1              |
| 85*                      | 78/2-Z05A         | Idem - 2, intermediate zone - 3; alteration(?) | }              |
| 86*                      | 78/2-206          | Idem - 2, centre zone - 4; alteration(?)       | 5              |
| 87*                      | 78/2-208          | Idem - 2, centre zone - 6; basis of crystal.   | )              |
| 88*                      | 78/2-207          | Idem - 2, centre zone - 5.                     |                |
| 89*                      | 78/2-Z07A         | Idem - 2, centre zone - 5.                     |                |
| 90*                      | 78/2-Z14          | Idem - 2, centre zone -4; alteration(?)        | > Profile 2    |
| 91 <b>*</b>              | 78/2-Z13A         | Idem - 2, intermediate zone - 3; alteration(?) | ł              |
| 92 <b>*</b>              | 78/2-Z13          | Idem - 2, intermediate zone - 3; alteration(?) | {              |
| 93*                      | 78/2-7.12         | Idem - 2, border zone - 1; alteration(?)       | J              |
| 94 <b>*</b>              | 78/3-Z01          | Skeletal crystal - 1, border.                  |                |
| 95                       | 78/3-Z01A         | Idem - 1, border.                              |                |
| 96                       | 78/3-Z02          | Idem - 1, border.                              |                |
| 97                       | 78/3-Z03          | Idem - 1, border.                              |                |
| 98 <b>*</b>              | 78/3-204          | Idem - 1, border.                              |                |
| 99                       | 78/3-Z05          | Idem - 1, border.                              | ~              |
| 100*                     | 78/3-Z11          | Idem - 1, intermediate zone; alteration(?)     | }              |
| 101*                     | 78/3-212          | Idem - 1, intermediate zone; alteration(?)     | border to      |
| 102                      | 78/3-Z10A         | Idem - 1, intermediate zone.                   | centre profile |
| 102                      | 78/3-Z10B         | Idem - 1, intermediate zone.                   | }              |
| 103                      | 78/3-Z10C         | Idem - 1, intermediate zone.                   |                |
| 104                      | 78/3-210          | Idem - 1, centre.                              | 3              |
| 105<br>106*              | 78/3-209          | Idem - 1, centre.                              |                |
| 107                      | 78/3-Z08          | Idem - 1, centre.                              |                |
| 107                      | 78/3-Z08A         | Idem - 1, intermediate zone.                   |                |
|                          | 78/3-Z07          | Idem - 1, centre.                              |                |
| 109<br>110               | 78/3-Z06          | ldem - 1, intermediate zone.                   | <u>_</u>       |
| 111*                     | 78/5-Z01          | Zoned idiomorphic crystal - 1, border.         | \$             |
| 112*                     | 78/5-Z02          | Idem - 1, intermediate zone - 1.               | border to      |
| 112*                     | 78/5-Z03          | Idem - 1, intermediate zone - 2.               | centre profile |
| 115*                     | 78/5-Z04          | Idem - 1, centre.                              | J              |
| 114*                     | 78/5 <b>-20</b> 5 | Idem - 1, intermediate zone.                   |                |
| 115*                     | 78/5- <b>20</b> 5 | Idem - 1, border.                              |                |
| 110 <sup>*</sup><br>117* | 78/5-Z07          | Idem - 1, border.                              |                |

| Anal, No. | Sample No.         | Description                               |
|-----------|--------------------|-------------------------------------------|
| 118*      | 78/5-Z17           | Zoned idiomorphic crystal - 2, centre.    |
| 119*      | 78/5-Z16           | Idem - 2, border; very strong yellow      |
|           |                    | cathodoluminescence.                      |
| 120*      | 78/5-Z13           | Idem - 2, centre.                         |
| 121*      | 78/5-Z14           | Idem - 2, intermediate zone.              |
| 122*      | 78/6-Z01           | Skeletal crystal - 1, border.             |
| 123*      | 78/6- <b>Z</b> 02  | Idem - 1, internal part.                  |
| 124       | 78/6-Z03           | Skeletal crystal - 1, border.             |
| 125*      | 78/6-Z05           | Idem - 2, border.                         |
| 126       | 78/6-Z04           | Idem - 2, centre.                         |
| 127*      | <b>78/6-Z06</b>    | Idem - 2, border; very strong yellow      |
|           |                    | cathodoluminescence.                      |
| 128       | 78/6- <b>Z0</b> 6A | Idem - 2, centre.                         |
| 129*      | 78/6- <b>Z</b> 07  | Idem - 2, border; very strong yellow      |
|           |                    | cathodoluminescence.                      |
| 130       | 78/6-Z09           | Idem - 2, border; very strong yellow      |
|           |                    | cathodoluminescence.                      |
| 131       | 78/6-Z08           | Idem - 2, intermediate zone.              |
| 132*      | 78/6-Z10           | Skeletal crystal - 3, centre.             |
| 133       | 78/6-Z10A          | Idem - 3, border; very strong yellow      |
|           |                    | cathodoluminescence.                      |
| 134       | 78/6-Z11           | Idem - 3, centre.                         |
| 135       | 78/6-Z15           | Idem - 3, sutured border; strong blue     |
|           |                    | cathodoluminescence.                      |
| 136       | 78/6-Z14           | Idem - 3, border; very strong yellow      |
|           |                    | cathodoluminescence.                      |
| 137*      | 78/7-Z01           | Skeletal crystal - 1, border; very strong |
|           |                    | yellow cathodoluminescence.               |
| 138*      | 78/7-Z01A          | Idem - 1.                                 |
| 139       | 78/7-Z02           | Idem - 1, intermediate zone; very strong  |
|           |                    | yellow cathodoluminescence.               |
| 140*      | 78/7- <b>Z</b> 03  | Idem - 1, border.                         |
| 141       | 78/7-Z04           | Idem - 1, intermediate zone.              |
| 142       | 78/7-Z05           | Idem - 1, centre.                         |
| 143       | <b>78/7-Z0</b> 6   | Idem - 1, border.                         |
| 144*      | 78/7- <b>Z</b> 07  | Idem - 1, internal part.                  |

\*Analysis not reported.

|                                |                      |                       |                         |        |                   | Crystal r            | natrix: zirc       | 0 <b>n</b>        |                   |                    |                       |                       | _               |                   |
|--------------------------------|----------------------|-----------------------|-------------------------|--------|-------------------|----------------------|--------------------|-------------------|-------------------|--------------------|-----------------------|-----------------------|-----------------|-------------------|
| Sample<br>Location             | 78/6-Z04<br>Centre a | 78/6-Z06A<br>Centre a | 78/6-Z08<br>Intermed. a |        | 78/6-Z09<br>Rim a | 78/6-Z11<br>Centre b | 78/6-Z10A<br>Rim b | 78/6-Z14<br>Rim b | 78/6-Z15<br>Rim b | 78/7-Z05<br>Centre | 78/7-Z02<br>Intermed. | 78/7-Z04<br>Intermed. | 78/7-Z06<br>Rim | 78/3-Z0<br>Centre |
| SiO <sub>2</sub>               | 32.77                | 33.34                 | 33.23                   | 32.90  | 33.57             | 33.20                | 32.33              | 31.87             | 33.74             | 33.13              | 32.43                 | 32.89                 | 33.11           | 33.06             |
| FeO                            | 0.00                 | 0.00                  | 0.00                    | 0.00   | 0.00              | 0.00                 | 0.00               | 0.00              | 0.00              | 0.00               | 0.00                  | 0.00                  | 0.00            | 0.00              |
| Na <sub>2</sub> O              | 0.10                 | 0.10                  | 0.11                    | 0.15   | 0.07              | 0.08                 | 0.13               | 0.11              | 0.09              | 0.18               | 0.07                  | 0.08                  | 0.12            | 0.06              |
| MgO                            | 0.00                 | 0.00                  | 0.00                    | 0.00   | 0.00              | 0.00                 | 0.00               | 0.00              | 0.00              | 0.00               | 0,00                  | 0.00                  | 0.00            | 0.00              |
| UO <sub>2</sub>                | 0.00                 | 0.00                  | 0.00                    | 0.00   | 0.00              | 0.00                 | 0.00               | 0.00              | 0.00              | 0.00               | 0.00                  | 0.00                  | 0.00            | 0.00              |
| ThO <sub>2</sub>               | 0.00                 | 0.00                  | 0.00                    | 0.00   | 0.00              | 0.00                 | 0.00               | 0.00              | 0.00              | 0.00               | 0.00                  | 0.00                  | 0.00            | 0.00              |
| ZrO <sub>2</sub>               | 67.43                | 66.77                 | 66.86                   | 66.11  | 67.20             | 66.36                | 65.04              | 64.80             | 67.61             | 67.12              | 64.44                 | 66.28                 | 67.91           | 65.73             |
| Yb <sub>2</sub> O <sub>3</sub> | 0.00                 | 0.00                  | 0.12                    | 0.16   | 0.12              | 0.12                 | 0.12               | 0.13              | 0.16              | 0.26               | 0.18                  | 0.14                  | 0.19            | 0.00              |
| Ce <sub>2</sub> O <sub>3</sub> | 0.07                 | 0.17                  | 0.19                    | 0.11   | 0.11              | 0.10                 | 0.09               | 0.19              | 0.14              | 0.15               | 0.16                  | 0.13                  | 0.10            | 0.13              |
| Y <sub>2</sub> O <sub>3</sub>  | 0.39                 | 0.23                  | 0.36                    | 0.29   | 0.33              | 0.62                 | 0.68               | 0.33              | 0.46              | 0.20               | 0.06                  | 0.31                  | 0.39            | 0.16              |
| K <sub>2</sub> O               | 0.00                 | 0.00                  | 0.00                    | 0.00   | 0.00              | 0.00                 | 0.00               | 0.00              | 0.00              | 0.00               | 0.00                  | 0.00                  | 0.00            | 0.00              |
| Al <sub>2</sub> O <sub>3</sub> | 0.00                 | 0.00                  | 0.00                    | 0.00   | 0.00              | 0.00                 | 0.00               | 0.00              | 0.00              | 0.00               | 0.00                  | 0.00                  | 0.00            | 0.00              |
| La <sub>2</sub> O <sub>3</sub> | 0.00                 | 0.00                  | 0.00                    | 0.00   | 0.00              | 0.00                 | 0.00               | 0.00              | 0.00              | 0.00               | 0.00                  | 0.00                  | 0.00            | 0.00              |
| HfO2                           | 0.47                 | 0.72                  | 0.79                    | 0.70   | 0.00              | 0.79                 | 0.39               | 0.69              | 0.00              | 0.00               | 0.80                  | 0.62                  | 0.71            | 0.57              |
| Total (wt.%)                   | 101.22               | 101.33                | 101.66                  | 100.40 | 101.40            | 101.28               | 98.77              | 98.13             | 102.21            | 101.03             | 98.14                 | 100.46                | 102.53          | <u>99.71</u>      |
| Normalised to                  | 16 O                 |                       |                         |        |                   |                      |                    |                   |                   |                    |                       |                       |                 |                   |
| Si                             | 3.97                 | 4.02                  | 4.01                    | 4.01   | 4.04              | 4.02                 | 4.01               | 3.99              | 4.03              | 4.01               | 4.04                  | 4.01                  | 3.97            | 4.04              |
| Fc                             | 0.00                 | 0.00                  | 0.00                    | 0.00   | 0.00              | 0.00                 | 0.00               | 0.00              | 0.00              | 0.00               | 0.00                  | 0.00                  | 0.00            | 0.00              |
| Na                             | 0.02                 | 0.02                  | 0.03                    | 0.04   | 0.02              | 0.02                 | 0.03               | 0.03              | 0.02              | 0.04               | 0.02                  | 0.02                  | 0.03            | 0.02              |
| Mg                             | 0.00                 | 0.00                  | 0.00                    | 0.00   | 0.00              | 0.00                 | 0.00               | 0.00              | 0.00              | 0.00               | 0.00                  | 0.00                  | 0.00            | 0.00              |
| ບັ                             | 0.00                 | 0.00                  | 0.00                    | 0.00   | 0.00              | 0.00                 | 0.00               | 0.00              | 0.00              | 0.00               | 0.00                  | 0.00                  | 0.00            | 0.00              |
| ፐኮ                             | 0.00                 | 0.00                  | 0.00                    | 0.00   | 0.00              | 0.00                 | 0.00               | 0.00              | 0.00              | 0.00               | 0.00                  | 0.00                  | 0.00            | 0.00              |
| Zr                             | 3.98                 | 3.93                  | 3.93                    | 3,93   | 3.94              | 3.91                 | 3.93               | 3.95              | 3.94              | 3.96               | 3.91                  | 3.94                  | 3.97            | 3.92              |
| ΥЪ                             | 0.00                 | 0.00                  | 0.00                    | 0.01   | 0.00              | 0.00                 | 0.00               | 0.01              | 0.01              | 0.01               | 0.01                  | 0.01                  | 0.01            | 0.00              |
| Ce                             | 0.00                 | 0.01                  | 0.01                    | 0.00   | 0.01              | 0.00                 | 0.00               | 0.01              | 0.01              | 0.01               | 0.01                  | 0.01                  | 0.00            | 0.01              |
| Y                              | 0.03                 | 0.02                  | 0.02                    | 0.02   | 0.02              | 0.04                 | 0.05               | 0.02              | 0.03              | 0.01               | 0.00                  | 0.02                  | 0.03            | 0.01              |
| ĸ                              | 0.00                 | 0.00                  | 0.00                    | 0.00   | 0.00              | 0.00                 | 0.00               | 0.00              | 0.00              | 0.00               | 0.00                  | 0.00                  | 0.00            | 0.00              |
| Al                             | 0.00                 | 0.00                  | 0.00                    | 0.00   | 0.00              | 0.00                 | 0.00               | 0.00              | 0.00              | 0.00               | 0.00                  | 0.00                  | 0.00            | 0.00              |
| La                             | 0.00                 | 0.00                  | 0.00                    | 0.00   | 0.00              | 0.00                 | 0.00               | 0.00              | 0.00              | 0.00               | 0.00                  | 0.00                  | 0.00            | 0.00              |
| Hf                             | 0.02                 | 0.03                  | 0.03                    | 0.02   | 0.00              | 0.03                 | 0.01               | 0.03              | 0.00              | 0.00               | 0.03                  | 0.02                  | 0.02            | 0.02              |

.

|                                |                    |                        | Crystal n              | atrix: zirc            | on (contd.            | )               |                 | <b>.</b>        |
|--------------------------------|--------------------|------------------------|------------------------|------------------------|-----------------------|-----------------|-----------------|-----------------|
| Sample<br>Location             | 78/3-Z10<br>Centre | 78/3-Z01A<br>Intermed. | 78/3-Z10A<br>Intermed. | 78/3-Z10B<br>Interned. | 78/3-Z06<br>Intermed. | 78/3-ZD2<br>Rim | 78/3-Z03<br>Rim | 78/3-205<br>Rim |
| SiOz                           | 32.19              | 33.23                  | 33.27                  | 32.99                  | 32.68                 | 32.52           | 33.18           | 32.84           |
| FeO                            | 0.00               | 0.00                   | 0.00                   | 0.00                   | 0.00                  | 0.00            | 0.00            | 0.00            |
| Na <sub>2</sub> O              | 0.09               | 0.08                   | 0.10                   | 0.09                   | 80.0                  | 0.11            | 0.10            | 0.14            |
| MgO                            | 0.00               | 0.00                   | 0.00                   | 0.00                   | 0.00                  | 0.00            | 0.00            | 0.00            |
| UÕ2                            | 0.00               | 0.00                   | 6.90                   | 0.90                   | 0.00                  | 0.00            | 0.00            | 0.00            |
| ThÔ2                           | 0.00               | 0.00                   | 0.00                   | 0.00                   | 0.00                  | 0.00            | 0.00            | 0.00            |
| ZrO <sub>2</sub>               | 65,95              | 66.60                  | 67.77                  | 65.86                  | 64.92                 | 66.64           | 66.82           | 65.64           |
| Yb <sub>2</sub> O <sub>3</sub> | 0.00               | 0.00                   | 0.19                   | 0.00                   | 0.13                  | 0.20            | 0.13            | 0.00            |
| Ce203                          | 0.08               | 0.18                   | 0.37                   | 0.16                   | 0.08                  | 0.11            | 0.09            | 0.29            |
| Y <sub>2</sub> O <sub>3</sub>  | 0.05               | 0.25                   | 0.40                   | 0.18                   | 0.25                  | 0.26            | 0.32            | 0.32            |
| K <sub>2</sub> O               | 0.00               | 0.00                   | 0.00                   | 0.00                   | 0.00                  | 0.00            | 0.00            | 0,00            |
| Al <sub>2</sub> O <sub>3</sub> | 0.00               | 0.00                   | 0.00                   | 0.00                   | 0.00                  | 0,00            | 0,00            | 0.00            |
| $La_2O_3$                      | 0.00               | 0.00                   | 0.00                   | 0.00                   | 0.00                  | 0.00            | 0.00            | 8.00            |
| HfO <sub>2</sub>               | 0,00               | 0.00                   | 0.00                   | 0.48                   | 0.58                  | 0.41            | 0.00            | 0.52            |
| Testal (not 66)                | 98.35              | 100.35                 | 102.10                 | 99.77                  | 98.71                 | 100.25          | 100.64          | 99.75           |
| Total (wt.%)                   | 76.33              | 100.35                 | 102.10                 | 39.11                  | 70.71                 | 100.23          | 100.04          | 99.73           |
| Normalised to                  | 16 O               |                        |                        |                        |                       |                 |                 |                 |
| Si                             | 4.00               | 4.03                   | 3,99                   | 4.04                   | 4.04                  | 3.98            | 4.02            | 4.02            |
| Fe                             | 0.00               | 0.00                   | 0.00                   | 0.00                   | 0.00                  | 0.00            | 0.00            | 0.00            |
| Na                             | 0.02               | 0.02                   | 0.02                   | 0.02                   | 0.02                  | 0.03            | 0.02            | 0.03            |
| Mg                             | 0.00               | 0.00                   | 0.00                   | 0.00                   | 0.00                  | 0.00            | 0.00            | 0.00            |
| ບັ                             | 0.00               | 0.00                   | 0.00                   | 0.00                   | 0.00                  | 0.00            | 0.00            | 0.00            |
| Th                             | 0.00               | 0.00                   | 0.00                   | 0.00                   | 0.00                  | 0.00            | 0.00            | 0.00            |
| Zr                             | 3.99               | 3,94                   | 3,97                   | 3.93                   | 3.91                  | 3.98            | 3.95            | 3.92            |
| Yb                             | 0.00               | 0.00                   | 0.01                   | 0.00                   | 0.00                  | 0.01            | 0.00            | 0.00            |
| Ce                             | 0.00               | 0.01                   | 0.02                   | 0.01                   | 0.00                  | 0.01            | 0.00            | 0.01            |
| Y                              | 0.00               | 0.02                   | 0.03                   | 0.01                   | 0.02                  | 0.02            | 0.02            | 0.02            |
| ĸ                              | 0.00               | 0.00                   | 0.00                   | 0.00                   | 0.00                  | 0.00            | 0.00            | 0.00            |
| AJ                             | 0.00               | 00.0                   | 0.00                   | 0.00                   | 0.00                  | 0.00            | 0.00            | 0.06            |
| Ĺa                             | 0.00               | 0.00                   | 0.00                   | 0.00                   | 0.00                  | 0.00            | 0.00            | 0.00            |
| Hf                             | 0.00               | 0.00                   | 0.00                   | 0.02                   | 0.02                  | 0.01            | 0.00            | 0.02            |

#### Fluorite

### Textural and electron microprobe data

Rock type

Sample

WC-78-1A

Cataclastic zone in reduced leucocratic phonolite.

#### Characteristics of the analysed fluorites.

| Anal. No. | Sample No.         | Description                                                                                                                                                                                                                                                                                                                                                                                                                                                                                                                                                                                                                                                                                                                                                                                                                                                                                                                                                                                                                                                                                                                                                                                                                                                                                                                                                                                                                                                                                                                                                                                                                                                                                                                                                                                                                                                                                                                                                                                                                                                                                                                    |
|-----------|--------------------|--------------------------------------------------------------------------------------------------------------------------------------------------------------------------------------------------------------------------------------------------------------------------------------------------------------------------------------------------------------------------------------------------------------------------------------------------------------------------------------------------------------------------------------------------------------------------------------------------------------------------------------------------------------------------------------------------------------------------------------------------------------------------------------------------------------------------------------------------------------------------------------------------------------------------------------------------------------------------------------------------------------------------------------------------------------------------------------------------------------------------------------------------------------------------------------------------------------------------------------------------------------------------------------------------------------------------------------------------------------------------------------------------------------------------------------------------------------------------------------------------------------------------------------------------------------------------------------------------------------------------------------------------------------------------------------------------------------------------------------------------------------------------------------------------------------------------------------------------------------------------------------------------------------------------------------------------------------------------------------------------------------------------------------------------------------------------------------------------------------------------------|
| 1         | 78/6-Fl16          | Colourless crystal - 1, intergrown with                                                                                                                                                                                                                                                                                                                                                                                                                                                                                                                                                                                                                                                                                                                                                                                                                                                                                                                                                                                                                                                                                                                                                                                                                                                                                                                                                                                                                                                                                                                                                                                                                                                                                                                                                                                                                                                                                                                                                                                                                                                                                        |
| 2         | 79.47 EH17         | skeletal zircon.                                                                                                                                                                                                                                                                                                                                                                                                                                                                                                                                                                                                                                                                                                                                                                                                                                                                                                                                                                                                                                                                                                                                                                                                                                                                                                                                                                                                                                                                                                                                                                                                                                                                                                                                                                                                                                                                                                                                                                                                                                                                                                               |
| 2         | 78/6-F <b>l</b> 17 | Colourless crystal - 2, intergrown with skeletal zircon.                                                                                                                                                                                                                                                                                                                                                                                                                                                                                                                                                                                                                                                                                                                                                                                                                                                                                                                                                                                                                                                                                                                                                                                                                                                                                                                                                                                                                                                                                                                                                                                                                                                                                                                                                                                                                                                                                                                                                                                                                                                                       |
| 3         | 78/6-F118          | Solution Section Secti |
| 5         | 10/0-1110          | skeletal zircon.                                                                                                                                                                                                                                                                                                                                                                                                                                                                                                                                                                                                                                                                                                                                                                                                                                                                                                                                                                                                                                                                                                                                                                                                                                                                                                                                                                                                                                                                                                                                                                                                                                                                                                                                                                                                                                                                                                                                                                                                                                                                                                               |
| 4         | 78/6-Fl19          | Light violet coloured crystal - 4, intergrown                                                                                                                                                                                                                                                                                                                                                                                                                                                                                                                                                                                                                                                                                                                                                                                                                                                                                                                                                                                                                                                                                                                                                                                                                                                                                                                                                                                                                                                                                                                                                                                                                                                                                                                                                                                                                                                                                                                                                                                                                                                                                  |
| -         |                    | with skeletal zircon.                                                                                                                                                                                                                                                                                                                                                                                                                                                                                                                                                                                                                                                                                                                                                                                                                                                                                                                                                                                                                                                                                                                                                                                                                                                                                                                                                                                                                                                                                                                                                                                                                                                                                                                                                                                                                                                                                                                                                                                                                                                                                                          |
| 5         | 78/4-F101          | Heterogeneously coloured crystal - 1, partly                                                                                                                                                                                                                                                                                                                                                                                                                                                                                                                                                                                                                                                                                                                                                                                                                                                                                                                                                                                                                                                                                                                                                                                                                                                                                                                                                                                                                                                                                                                                                                                                                                                                                                                                                                                                                                                                                                                                                                                                                                                                                   |
|           |                    | deep violet in colour.                                                                                                                                                                                                                                                                                                                                                                                                                                                                                                                                                                                                                                                                                                                                                                                                                                                                                                                                                                                                                                                                                                                                                                                                                                                                                                                                                                                                                                                                                                                                                                                                                                                                                                                                                                                                                                                                                                                                                                                                                                                                                                         |
| 6         | 78/4-F102          | Idem 1, deep violet colour.                                                                                                                                                                                                                                                                                                                                                                                                                                                                                                                                                                                                                                                                                                                                                                                                                                                                                                                                                                                                                                                                                                                                                                                                                                                                                                                                                                                                                                                                                                                                                                                                                                                                                                                                                                                                                                                                                                                                                                                                                                                                                                    |
| 7         | 78/4-F103          | Idem 1, light violet – almost colourless.                                                                                                                                                                                                                                                                                                                                                                                                                                                                                                                                                                                                                                                                                                                                                                                                                                                                                                                                                                                                                                                                                                                                                                                                                                                                                                                                                                                                                                                                                                                                                                                                                                                                                                                                                                                                                                                                                                                                                                                                                                                                                      |
| 8         | 78/4-F104          | Idem 1, light violet – almost colourless.                                                                                                                                                                                                                                                                                                                                                                                                                                                                                                                                                                                                                                                                                                                                                                                                                                                                                                                                                                                                                                                                                                                                                                                                                                                                                                                                                                                                                                                                                                                                                                                                                                                                                                                                                                                                                                                                                                                                                                                                                                                                                      |
| 9         | 78/4-F106          | Idem 1, violet colour, border of crystal.                                                                                                                                                                                                                                                                                                                                                                                                                                                                                                                                                                                                                                                                                                                                                                                                                                                                                                                                                                                                                                                                                                                                                                                                                                                                                                                                                                                                                                                                                                                                                                                                                                                                                                                                                                                                                                                                                                                                                                                                                                                                                      |
| 10        | 78/4-F109          | Idem 1, deep violet colour, internal part of                                                                                                                                                                                                                                                                                                                                                                                                                                                                                                                                                                                                                                                                                                                                                                                                                                                                                                                                                                                                                                                                                                                                                                                                                                                                                                                                                                                                                                                                                                                                                                                                                                                                                                                                                                                                                                                                                                                                                                                                                                                                                   |
|           |                    | the crystal.                                                                                                                                                                                                                                                                                                                                                                                                                                                                                                                                                                                                                                                                                                                                                                                                                                                                                                                                                                                                                                                                                                                                                                                                                                                                                                                                                                                                                                                                                                                                                                                                                                                                                                                                                                                                                                                                                                                                                                                                                                                                                                                   |
| 11        | 78/4-F110          | Idem 1, deep violet colour, intermediate zone of crystal.                                                                                                                                                                                                                                                                                                                                                                                                                                                                                                                                                                                                                                                                                                                                                                                                                                                                                                                                                                                                                                                                                                                                                                                                                                                                                                                                                                                                                                                                                                                                                                                                                                                                                                                                                                                                                                                                                                                                                                                                                                                                      |
| 12        | 78/4-Fl11          | Idem 1, deep violet colour, border of crystal.                                                                                                                                                                                                                                                                                                                                                                                                                                                                                                                                                                                                                                                                                                                                                                                                                                                                                                                                                                                                                                                                                                                                                                                                                                                                                                                                                                                                                                                                                                                                                                                                                                                                                                                                                                                                                                                                                                                                                                                                                                                                                 |

.

| $\underline{\omega}$ |
|----------------------|
| Ξ.                   |
| $\sim$               |

|                                | Crystal matrix: fluorite |           |           |           |           |           |           |           |           |           |           |          |
|--------------------------------|--------------------------|-----------|-----------|-----------|-----------|-----------|-----------|-----------|-----------|-----------|-----------|----------|
| Sample                         | 78/6-F116                | 78/6-F117 | 78/6-F118 | 78/6-F119 | 78/4-F101 | 78/4-F102 | 78/4-F103 | 78/4-F104 | 78/4-F106 | 78/4-F109 | 78/4-F110 | 78/4-F11 |
| SiO2                           | 0.00                     | 0.00      | 0.00      | 0.00      | 0.00      | 0.00      | 0.00      | 0.00      | 0.00      | 0.00      | 0.00      | 0.00     |
| FeO                            | 0.00                     | 0.00      | 0.00      | 0.00      | 6.00      | 0.00      | 0.00      | 0.00      | 0.00      | 0.00      | 0.00      | 0.00     |
| Na <sub>2</sub> O              | 0.06                     | 0.07      | 0.09      | 0.06      | 0.00      | 0.00      | 0.00      | 0.08      | 0.00      | 0.00      | 0.09      | 0.00     |
| MgO                            | 0.00                     | 0.00      | 0.00      | 0.00      | 0.00      | 0.00      | 0.00      | 0.00      | 0.00      | 0.00      | 0.00      | 0.00     |
| UŎ₂                            | 0,00                     | 0.00      | 0.00      | 0.00      | 0.00      | 0.00      | 0.00      | 0.00      | 0.00      | 0.00      | 0.00      | 8.00     |
| ThO <sub>2</sub>               | 0.00                     | 0.00      | 0.00      | 0.00      | 0.00      | 0.00      | 0.00      | 0.00      | 0.00      | 0.00      | 0.00      | 0.00     |
| ZrO <sub>2</sub>               | 0.00                     | 0.00      | 0,00      | 0.00      | 0.00      | 0.00      | 0.00      | 0.00      | 0.00      | 0.00      | 0.00      | 0.00     |
| YÞ <sub>Z</sub> O <sub>3</sub> | 0.00                     | 0.00      | 0.00      | 0.00      | 0.00      | 0.00      | 0.00      | 0.00      | 0.00      | 0.00      | 0.00      | 0.00     |
| Ce <sub>2</sub> O <sub>3</sub> | 0.00                     | 0.00      | 0.00      | 0.00      | 00.0      | 0.00      | 0.00      | 0.00      | 0.00      | 0.50      | 0.00      | 0,00     |
| Y <sub>2</sub> O <sub>3</sub>  | 0.00                     | 0.00      | 0.00      | 0.07      | 0.12      | 0.15      | 0.00      | 0.00      | 0.07      | 0.15      | 0.20      | 0.10     |
| K <sub>2</sub> O               | 0.93                     | 0.70      | 0.79      | 0.83      | 0.76      | 0.96      | 0.87      | 0.73      | 0.81      | 0.79      | 0.73      | 0.81     |
| Al <sub>2</sub> O <sub>3</sub> | 0,00                     | 0,00      | 0.00      | 0.00      | 0.00      | 0.00      | 0.00      | 0.00      | 0.00      | 0.00      | 0.00      | 0.00     |
| $La_2O_3$                      | 8.00                     | 0,00      | 0,00      | 0.00      | 0.00      | 0.00      | 0.00      | 0.00      | 0.00      | 0.00      | 0.00      | 0.00     |
| Hf <sub>2</sub> O <sub>3</sub> | 0.00                     | 0.00      | 0.00      | 0.00      | 0.00      | 0.00      | 0.00      | 0.00      | 0.00      | 0.00      | 0.00      | 0.00     |
| F                              | 48.67                    | 48.67     | 48.67     | 48.67     | 48.67     | 48.67     | 48.67     | 48.67     | 48.67     | 48.67     | 48.67     | 48.67    |
| CaO                            | 50.51                    | 50.70     | 50.62     | 50.54     | 50.60     | 50.42     | 50.61     | 50.66     | 50.61     | 50.12     | 50.50     | 50.58    |
| Total (wt.%)                   | 100.17                   | 100.14    | 100.17    | 100.17    | 100.15    | 100.20    | 100,15    | 100.14    | 100.16    | 100.23    | 100.19    | 100.16   |

## Rutile and Ti-oxides Electron microprobe data

| Sample    | Rock                                                      |
|-----------|-----------------------------------------------------------|
| S/N-24    | Massive pitchblende nodule (Urânio do Brasil collection). |
| WC-75-1B  | Reduced, medium-grained leucocratic phonolite.            |
| WC-78-1A  | Cataclastic zone in reduced leucocratic phonolite.        |
| WC-110-1A | Reduced porous leucocratic phonolite.                     |

#### Mineralogical characteristics of the analysed TiO<sub>2</sub>-minerals (rutiles).

The presented analyses are of sample nos.; 110-1A, 78-1A, 75-1B and SN24 (see Table next page). All analysed grains are microgranular hydrothermal replacement products of aegirine-augites.

|                               | Crystal matrix: rutile and Ti-oxides |           |                                         |              |                        |           |                    |              |          |              |              |            |  |  |
|-------------------------------|--------------------------------------|-----------|-----------------------------------------|--------------|------------------------|-----------|--------------------|--------------|----------|--------------|--------------|------------|--|--|
| Sample                        | SN24-1RU5                            | SN24-1RU6 | SN24-2RU2                               | SN24-2RU3    | SN24-2RU4              | SN24-2RUS | SN24-2RU7          | 110/1RU4     | 110/1RU5 | 110/1RU6     | 110/IRU7     | 110/1RU13. |  |  |
| riO <sub>2</sub>              | 95.42                                | 95.44     | 94.22                                   | 95,85        | 94.40                  | 93,78     | 94.81              | 87.91        | 91.00    | 91.62        | 91.54        | 92.91      |  |  |
| MnŎ                           | 0.00                                 | 0.00      | 0.00                                    | 0.00         | 0.00                   | 0.00      | 0.00               | 0.00         | 0.00     | 0.00         | 0.00         | 0.00       |  |  |
| FeO                           | 0,00                                 | 1.95      | 1.02                                    | 1.67         | 1,08                   | 0.76      | 0.91               | 4.77         | 4.59     | 2.89         | 3.55         | 1.63       |  |  |
| Al2O3                         | 0.76                                 | 0.81      | 1.10                                    | 0.68         | 0.93                   | 0.94      | 1.07               | 0.68         | 0.64     | 0.66         | 0.70         | 0.98       |  |  |
| SiO <sub>2</sub>              | 0.76                                 | 1.04      | 1.11                                    | 0.60         | 0.97                   | 0,76      | 1.05               | 1.34         | 0.57     | 0.60         | 0.68         | 1.35       |  |  |
| CaO                           | 0.00                                 | 0,00      | 0.00                                    | 0.00         | 0.00                   | 0.00      | 0.00               | 0.00         | 0.00     | 0.00         | 0.00         | 0.00       |  |  |
| K20                           | 0.00                                 | 0.00      | 0.00                                    | 0.00         | 0.00                   | 0.00      | 0.00               | 0.38         | 00.0     | 0.00         | 00.0         | 0.00       |  |  |
| Nb2O3                         | 0.50                                 | 0.00      | 0,47                                    | 0.24         | 0.36                   | 0.30      | 0.50               | 2.07         | 1.08     | 1.96         | 0.87         | 1.06       |  |  |
| UO2                           | 0.00                                 | 0.00      | 0.00                                    | 0.00         | 0.00                   | 0.65      | 0.00               | 0.00         | 0,00     | 0.00         | 0.00         | 0.00       |  |  |
| ThO <sub>Z</sub>              | 8.00                                 | 0.00      | 0.21                                    | 0.00         | 0.00                   | 0.00      | 0.00               | 0.00         | 0.00     | 0,00         | 0.00         | 0.00       |  |  |
| Y <sub>2</sub> O <sub>3</sub> | 0.00                                 | 0.10      | 0.15                                    | 0.31         | 0.07                   | 0.00      | 0,06               | 0.46         | 0.00     | 0.00         | 0.21         | 0.00       |  |  |
| 1203<br>Ce2O3                 | 0.00                                 | 0.00      | 0.00                                    | 0.00         | 0.00                   | 0.00      | 0.00               | 0.00         | 0.00     | 0.00         | 0.00         | 0.00       |  |  |
| Ce203<br>La203                | 0.00                                 | 0.00      | 0.00                                    | 0.00         | 0,00                   | 0.00      | 0.00               | 0.00         | 0.00     | 0.00         | 0.00         | 0.00       |  |  |
| La203<br>Yb2O3                | 0.00                                 | 0.00      | 0.00                                    | 0.00         | 0.00                   | 00,0      | 0.00               | 0.00         | 0.00     | 0.00         | 0.00         | 0.00       |  |  |
| Total (wt.%                   | 97.45                                | 99,33     | 98.27                                   | 99.36        | 97.82<br>rystal matrix | 97.18     | 98.40<br>Ti-orides | 97.62        | 97.88    | 97.73        | 97.55        | 97.92      |  |  |
| 5).                           | 78/1RU18A                            | 78/1RU18  | 78/1RU19                                | 78/10RU7     | 78/10RU12A             |           | 78/10RU17          | 75/1RU6      | 75/1RU5  | 75/1RU8      | 75/4RU4A     | -          |  |  |
| Sample                        | 76/1K016A                            | /6/1018   | /////////////////////////////////////// |              |                        |           |                    |              |          |              |              | -          |  |  |
| TiO2                          | 90.65                                | 95.01     | 97,74                                   | 92.60        | 94.87                  | 93.90     | 92.36              | 93.55        | 94,27    | 93.64        | 91.66        |            |  |  |
| MnÓ                           | 0.00                                 | 0.00      | 00.0                                    | 0.00         | 0.00                   | 0.00      | 0.00               | 0.00         | 0.00     | 0.00         | 0.00         |            |  |  |
| FeO                           | 1.51                                 | 0.86      | 0.00                                    | 1.97         | 1.16                   | 1.72      | 2.83               | 1.49         | 1.30     | 1.76         | 2.21         |            |  |  |
| Al2O3                         | 1.17                                 | 0.82      | 0.53                                    | 0.63         | 0.83                   | 0.74      | 0.95               | 0.64         | 0.68     | 0.59         | 0.63         |            |  |  |
| SiO <sub>2</sub>              | 1.95                                 | 0.65      | 0.00                                    | 0.81         | 0.81                   | 0.00      | 0.83               | 0.53         | 0.68     | 0.00         | 0.63         |            |  |  |
| CaO                           | 0.00                                 | 0.00      | 00,0                                    | 0.00         | 0.00                   | 0.00      | 0.00               | 0.00         | 0.00     | 0.00         | 0.00         |            |  |  |
| K20                           | 0.58                                 | 0.00      | 0.00                                    | 0.00         | 0.00                   | 0.00      | 0.00               | 0.00         | 0.00     | 0.00         | 0.00         |            |  |  |
| Nb2O3                         | 2.00                                 | 1.87      | 1.31                                    | 1.33         | 1.11                   | 1.76      | 0.55               | 1.86         | 1.44     | 1.84         | 2.04         |            |  |  |
| UO2                           | 0.00                                 | 0.00      | 0.00                                    | 0.00         | 0.00                   | 0.00      | 0.00               | 0.00         | 0.00     | 0.00         | 0.00         |            |  |  |
| ThO <sub>2</sub>              | 0.00                                 | 0.00      | 0.00                                    | 0.00         | 0.00                   | 0.00      | 0.00               | 0.00         | 0.00     | 0.00         | 0.00         |            |  |  |
|                               | 0.00                                 | 0.07      | 0.00                                    | 0.00         | 0.00                   | 0.00      | 0.18               | 0.06         | 0.12     | 0.00         | 0.03         |            |  |  |
|                               |                                      | 0.00      | 0.00                                    | 0.00         | 0.00                   | 0.00      | 0.00               | 0.00         | 0.00     | 0.00         | 0.00         |            |  |  |
| ¥203                          | 0.00                                 | V.W       |                                         |              |                        |           |                    | 0.00         |          |              |              |            |  |  |
|                               | 0.00<br>0,00                         | 0.00      | 0.00                                    | 8.00<br>0.00 | 0.00                   | 0.00      | 0.00<br>0.00       | 0.00<br>0.00 | 0.00     | 0.00<br>0.00 | 0.00<br>0.00 |            |  |  |

### Pyrite

Electron microprobe data

SampleRock typeWC-78-1ACataclastic zone in reduced leucocratic phonolite.WC-110-1AReduced porous leucocratic phonolite.

|              |            |               | Crystal matrix: pyrite |            |            |            |         |              |              |                   |                     |           |  |  |  |  |
|--------------|------------|---------------|------------------------|------------|------------|------------|---------|--------------|--------------|-------------------|---------------------|-----------|--|--|--|--|
| Sample       | 110/1-PY54 | 110/1-PY55    | 110/1-PY58             | 110/1-PY60 | 110/1-PY01 | 110/1-PY64 | 110/-PY | 110/1-PY54   | 110/1-PY55   | <u>110/1-PY01</u> | 110/1- <b>PY</b> 61 | 110/3-PY1 |  |  |  |  |
| Fe           | 46.23      | 45.20         | 44.93                  | 46.40      | 45.97      | 46.29      | 46,62   | 45.07        | 45.50        | 46.13             | <b>44.9</b> 1       | 46.39     |  |  |  |  |
| 5            | 53.20      | 52.77         | 51.83 1                | 52.96      | 53.01      | 53.36      | 52.52   | 51.72        | 52.51        | 52.42             | 52.52               | 52.63     |  |  |  |  |
| РЪ           | 0.67       | 0.94          | 0.89                   | 0.00       | 0.00       | 0.00       | 1.13    | 1.41         | 1.29         | 1.49              | 0.75                | 1.29      |  |  |  |  |
| As           | 0.12       | 0.17          | 0.17                   | 0.00       | 0.00       | 0.00       | 0.00    | 0.00         | 0.00         | 0.00              | 0.00                | 0.00      |  |  |  |  |
| Mo           | 0.70       | 0.57          | 0.74                   | 0.60       | 0.57       | 0.56       | 0.57    | 0.00         | 0.00         | 0.00              | 0.00                | 0.00      |  |  |  |  |
| Ag           | 0.00       | 0.16          | 0.00                   | 0.00       | 0.00       | 0.00       | 0.00    | 0.00         | 0.00         | 0.00              | 0.00                | 0.00      |  |  |  |  |
| Total (wt.%) | 100.91     | <b>99.8</b> 1 | 98.56                  | 99.96      | 99.56      | 100.20     | 100.84  | <u>98.19</u> | <u>99.30</u> | 100.04            | 98.18               | 100.31    |  |  |  |  |

|               | Crystal matrix: pyrite (contd.) |            |           |               |           |           |           |                |  |  |  |  |
|---------------|---------------------------------|------------|-----------|---------------|-----------|-----------|-----------|----------------|--|--|--|--|
| Sample        | 110/3-PY13                      | 110/5-PY09 | 78/1-PY15 | 78/1-PY13     | 78/1-PY14 | 78/1-PY10 | 78/1-PY04 | 78/2-PY34      |  |  |  |  |
| Fe            | 45.69                           | 46.85      | 45.54     | <b>46.3</b> 1 | 45.69     | 45.57     | 44.48     | 45.34          |  |  |  |  |
| s             | 53.18                           | 52.64      | 52.92     | 53.05         | 52.83     | 50.97     | 51.76     | 52.77          |  |  |  |  |
| Pb            | 0.80                            | 0.93       | 0.00      | 0.51          | 0.75      | 3.73      | 2.84      | 0.86           |  |  |  |  |
| As            | 0.00                            | 0.00       | 0.00      | 0.00          | 0.00      | 0.17      | 0.00      | 0.00           |  |  |  |  |
| Мо            | 0.00                            | 0.00       | 0.00      | 0.00          | 0.00      | 0.00      | 0.00      | 0.00           |  |  |  |  |
| Ag            | 0.00                            | 0.00       | 0.00      | 0.00          | 0.00      | 0.00      | 0.00      | 0.00           |  |  |  |  |
| Total (wt.%)  | 99.67                           | 100.41     | 98.46     | 99.87         | 99.27     | 100.44    | 99.08     | 9 <u>8.9</u> 8 |  |  |  |  |
| S/Fe (atomic) | 1.97                            | 1.96       | 2.02      | 2.00          | 2.01      | 1.95      | 2.04      | 2.03           |  |  |  |  |

# Appendix 3:8

Uranium-oxides

Electron microprobe data

Sample S/N-24

#### Rock

Massive pitchblende nodule with two pyrite generations and argillised phonolitic core (Urânio do Brasil collection, see Appendix 3:9; Plates 3:9-7 and 3:9-8).

|                                                                                                                      |              |              |          |          | Crystal n       | natrix: ura     | nium-oxide   | \$           |           |                  |              |           |              |              |
|----------------------------------------------------------------------------------------------------------------------|--------------|--------------|----------|----------|-----------------|-----------------|--------------|--------------|-----------|------------------|--------------|-----------|--------------|--------------|
| Sample                                                                                                               | SN24-1U1     | SN24-1U2     | SN24-1U3 | SN24-1U4 | <u>SN24-1U7</u> | SN24-1U9        | SN24-1U11    | SN24-1U12    | SN24-1U13 | <u>SN24-1U14</u> | SN24-2U1     | SN24-2U2  | SN24-2U3     | SN24-21      |
| FeO                                                                                                                  | 0.00         | 0.00         | 0.00     | 0.00     | 0.00            | 0.00            | 0.00         | 0.00         | 0.00      | 0.00             | 0.00         | 0.00      | 0.00         | 0.00         |
| CaO                                                                                                                  | 0.00         | 0.00         | 0.00     | 0.00     | 0.00            | 0.00            | 0.00         | 0.00         | 0.00      | 0.00             | 0.00         | 0.00      | 0.00         | 0.00         |
| SiO <sub>2</sub>                                                                                                     | 2.42         | 2.15         | 2.23     | 2.09     | 2.13            | 2.96            | 2.59         | 2.52         | 2.13      | 2.87             | 2.99         | 2.14      | 2.88         | 2.72         |
| Al <sub>2</sub> O <sub>3</sub>                                                                                       | 0.29         | 0.15         | 0.00     | 0.20     | 0.18            | 0.53            | 0.39         | 0.12         | 0.16      | 0.51             | 0.33         | 0.11      | 0.21         | 0.14         |
| TiO <sub>2</sub>                                                                                                     | 0.00         | 0.00         | 0.00     | 0.00     | 0.00            | 0.00            | 0.00         | 0.00         | 0.00      | 0.00             | 0.00         | 0.00      | 0.00         | 0.00         |
| MnO                                                                                                                  | 0.00         | 0.00         | 0.00     | 0.00     | 0.00            | 0.00            | 0.00         | 0.00         | 0.00      | 0.00             | 0.00         | 0.00      | 0.00         | 0.00         |
| K <sub>2</sub> O                                                                                                     | 1.39         | 1.16         | 1.01     | 0.94     | 0.86            | 0.84            | 1.16         | 1.11         | 1.16      | 1.32             | 1.51         | 1.23      | 0.88         | 1.07         |
| Nb <sub>2</sub> O <sub>3</sub>                                                                                       | 0.00         | 0.00         | 0.00     | 0.00     | 0.00            | 0.00            | 0.00         | 0.00         | 0.00      | 0.00             | 0.00         | 0.00      | 0.00         | 0.00         |
| Yb <sub>2</sub> O <sub>3</sub>                                                                                       | 0.00         | 0.00         | 0.00     | 0.00     | 0.00            | 0.00            | 0.00         | 0.00         | 0.00      | 0.00             | 0.00         | 0.00      | 0.00         | 0.00         |
| UO <sub>2</sub>                                                                                                      | 87.17        | 82.80        | 82.32    | 82.66    | 84.06           | 84.89           | 82.16        | 84.47        | 82.55     | 82.04            | 84.02        | 85.78     | 85.97        | 83.28        |
| Y <sub>2</sub> O <sub>3</sub>                                                                                        | 0.42         | 0.00         | 0.30     | 0.07     | 0.00            | 0.14            | 0.00         | 0,00         | 0.00      | 0.11             | 0.09         | 0.13      | 0.62         | 0.00         |
| Ce <sub>2</sub> O <sub>3</sub>                                                                                       | 0.32         | 0.00         | 0.00     | 0.00     | 0.00            | 0.30            | 0.00         | 0.16         | 0.14      | 0.12             | 0.13         | 0.14      | 0.00         | 0.00         |
| La <sub>2</sub> O <sub>3</sub>                                                                                       | 0.00         | 0.00         | 0.00     | 0.00     | 0.00            | 0.00            | 0.00         | 0.00         | 0.00      | 0.00             | 0.00         | 0.00      | 0.00         | 0.00         |
| ThO <sub>2</sub>                                                                                                     | 0.00         | 0.00         | 0.00     | 0.00     | 0.00            | 0.00            | 0.00         | 0.00         | 0.00      | 0.00             | 0.00         | 0.00      | 0.00         | 0.00         |
|                                                                                                                      |              |              |          | ••       |                 |                 |              |              |           |                  |              |           |              |              |
| Total (wt.%)                                                                                                         | 92.01        | 86.26        | 85.86    | 85.97    | 87.23           | 89.66           | 86.30        | 88.39        | 86.13     | 86.98            | 89.08        | 89.53     | 90.56        | 87.21        |
|                                                                                                                      |              |              |          | <u></u>  | Crystal n       | atrix: ura      | nium-oxide   | s (contd.)   |           |                  |              |           |              |              |
| Sample                                                                                                               | SN24-2U5     | SN24-2U6     | SN24-3U1 | SN24-3U2 | SN24-3U3        | <u>SN24-3U4</u> | SN24-3U5     | SN24-3U6     | SN24-3U7  | SN24-3U8         | SN24-3U9     | SN24-3U10 | SN24-4U2     | SN24-4U      |
| FeO                                                                                                                  | 0.00         | 0.00         | 0.00     | 0.00     | 0.98            | 0.00            | 0.00         | 0.00         | 1.19      | 0.00             | 0.00         | 0.00      | 0.00         | 0.00         |
| CaO                                                                                                                  | 0.00         | 0.00         | 0.00     | 0.00     | 0.00            | 0.00            | 0.00         | 0,00         | 0.00      | 0.00             | 0.00         | 0.00      | 0.00         | 0.00         |
| SiO <sub>2</sub>                                                                                                     | 3.23         | 2.90         | 2.33     | 2.23     | 2.35            | 2.49            | 2.26         | 2.46         | 2.19      | 2.87             | 2.09         | 2.07      | 2.67         | 2.71         |
| Al <sub>2</sub> O <sub>3</sub>                                                                                       | 0.38         | 0.43         | 0.00     | 0.00     | 0.00            | 0.00            | 0.00         | 0.00         | 0.00      | 0.00             | 0.12         | 0.31      | 0.88         | 0.62         |
| TiO <sub>2</sub>                                                                                                     | 0.00         | 0.00         | 0.00     | 0.00     | 0.00            | 0.00            | 0.00         | 0.00         | 0.00      | 0.00             | 0.00         | 0.00      | 0.00         | 0.00         |
| MnO                                                                                                                  | 0.00         | 0.00         | 0.00     | 0.00     | 0.00            | 0.00            | 0.00         | 0.00         | 0.00      | 0.00             | 0.00         | 0.00      | 0.00         | 0.00         |
| K <sub>2</sub> O                                                                                                     | 1.52         | 1.39         | 1.22     | 1.51     | 1.20            | 1.40            | 1.01         | 1.95         | 1.08      | 0.00             | 0.90         | 1.36      | 0.84         | 0.92         |
| Nb <sub>2</sub> O <sub>3</sub>                                                                                       | 0.00         | 0.00         | 0.00     | 0.00     | 0.00            | 0.00            | 0.00         | 0.00         | 0.00      | 0.00             | 0.00         | 0.00      | 0.00         | 0.00         |
|                                                                                                                      | 0.00         | 0.00         | 0.00     | 0.00     | 0.00            | 0.00            | 0.00         | 0.00         | 0.00      | 0.00             | 0.00         | 0.00      | 0.00         | 0.00         |
| Vh-O-                                                                                                                | 84.75        | 84.80        | 81.53    | 81.26    | 79.94           | 80.84           | 79.78        | 81.92        | 79.16     | 81.97            | 82.71        | 81.18     | 79.06        | 78.62        |
| Yb <sub>2</sub> O <sub>3</sub>                                                                                       | 04.75        | 0.00         | 0.00     | 0.05     | 0.05            | 0.00            | 0.16         | 0.08         | 0.15      | 0.00             | 0.00         | 0.18      | 0.00         | 0.07         |
| UO <sub>2</sub>                                                                                                      | 0.11         |              |          |          | 0.00            | 0.00            | 0.00         | 0.00         | 0.00      | 0.00             | 0.00         | 0.13      | 0.00         | 0.12         |
| UO <sub>2</sub><br>Y <sub>2</sub> O <sub>3</sub>                                                                     | 0.11         |              | 0.00     | LEURA    |                 | 0.00            | v            |              |           |                  |              |           | 0.00         | V.14         |
| UO <sub>2</sub><br>Y <sub>2</sub> O <sub>3</sub><br>Cc <sub>2</sub> O <sub>3</sub>                                   | 0.00         | 0.00         | 0.00     | 0.00     |                 | 0.00            | 0.00         | 0.00         | 0.00      | 0.00             | 0.00         | 0.00      | 0.00         | 0.00         |
| UO <sub>2</sub><br>Y <sub>2</sub> O <sub>3</sub><br>Ce <sub>2</sub> O <sub>3</sub><br>La <sub>2</sub> O <sub>3</sub> | 0.00<br>0.00 | 0.00<br>0.00 | 0.00     | 0.00     | 0.00            | 0.00<br>0.00    | 0.00<br>0.00 | 0.00<br>0.00 | 0.00      | 0.00             | 0.00<br>0.00 | 0.00      | 0.00         | 0.00         |
| UO <sub>2</sub><br>Y <sub>2</sub> O <sub>3</sub><br>Cc <sub>2</sub> O <sub>3</sub>                                   | 0.00         | 0.00         |          |          |                 | 0.00<br>0.00    | 0.00         | 0.00<br>0.00 | 0.00      | 0.00             | 0.00<br>0.00 | 0.00      | 0.00<br>0.00 | 0.00<br>0.00 |

.

| <b>ب</b> ب |
|------------|
|            |
| - 10-      |

|                                | Crystal n | natrix: ura | alum-oxide | s (contd.) |  |  |
|--------------------------------|-----------|-------------|------------|------------|--|--|
| Sample                         | SN24-4U4  | SN24-4U5    | SN24-4U6   | SN24-4U7   |  |  |
| FeO                            | 0.00      | 0.00        | 0.00       | 0.00       |  |  |
| CaO                            | 0,00      | 0.00        | 9,00       | 0.00       |  |  |
| SiO <sub>2</sub>               | 1.67      | 1.83        | 4_52       | 2.38       |  |  |
| Al <sub>2</sub> O <sub>3</sub> | 0.10      | 0,00        | 2.39       | 0.00       |  |  |
| TiO <sub>2</sub>               | 0.00      | 0.00        | 0.00       | 0.00       |  |  |
| MaÔ                            | 0.00      | 0.00        | 0,00       | 0.00       |  |  |
| K <sub>2</sub> O               | 1.19      | 1.01        | 1.38       | 1.10       |  |  |
| Nb <sub>2</sub> O <sub>3</sub> | 0.00      | 0.00        | 0.00       | 0.00       |  |  |
| Yb <sub>2</sub> O <sub>3</sub> | 0.00      | 0.00        | 0.00       | 0,00       |  |  |
| ນດ໌,                           | 80.10     | 78.97       | 76.34      | 80.82      |  |  |
| Y203                           | 0.00      | 0.00        | 0.06       | 0.00       |  |  |
| Ce <sub>2</sub> O <sub>3</sub> | 00.0      | 0.00        | 0.00       | 0.00       |  |  |
| La <sub>2</sub> O <sub>3</sub> | 0.00      | 0,00        | 0.00       | 0.00       |  |  |
| ThO <sub>2</sub>               | 0.00      | 0.00        | 0.00       | 0,00       |  |  |
|                                |           |             |            |            |  |  |
| Total (wt.%)                   | 83.06     | 81.81       | 84.69      | 84.29      |  |  |

|                                | Crystal matrix: uranium-oxides (contd.) |        |        |        |        |        |        |        |         |         |         |         |         |         |         |
|--------------------------------|-----------------------------------------|--------|--------|--------|--------|--------|--------|--------|---------|---------|---------|---------|---------|---------|---------|
| Sampic                         | 2 1.15                                  | 3 1-15 | 4 1-15 | 5 1-15 | 6 1-15 | 7 1-15 | 8 1-15 | 9 1-15 | 10 1-15 | 11 1-15 | 12 1-15 | 13 1-15 | 14 1-15 | 15 1-15 | 16 1-15 |
| SiO <sub>2</sub>               | 0.99                                    | 0.98   | 0.99   | 0.94   | 0.98   | 0.93   | 1.12   | 0.94   | 1.23    | 1.23    | 1.18    | 1.56    | 1.61    | 1.61    | 4.58    |
| CaO                            | 0.00                                    | 0.00   | 0.00   | 0.00   | 0.00   | 0.00   | 0.00   | 0.00   | 0.00    | 0.00    | 0.00    | 0.00    | 0.00    | 0.00    | 0.00    |
| P <sub>2</sub> O <sub>5</sub>  | 0.20                                    | 0.20   | 0.00   | 0.18   | 0.14   | 0.15   | 0.22   | 0.13   | 0.13    | 0.17    | 0.15    | 0.16    | 0.16    | 0.16    | 0.06    |
| FeO                            | 0.14                                    | 0.11   | 0.17   | 0.10   | 0.35   | 0.00   | 0.10   | 0.10   | 0.00    | 0.00    | 0.00    | 0.00    | 0.11    | 0.00    | 0.00    |
| Na <sub>2</sub> O              | 0.00                                    | 0.06   | 0.00   | 0.00   | 0.00   | 0.00   | 0.00   | 0.00   | 0.00    | 0,00    | 0.00    | 0.00    | 0.00    | 0.00    | 0.00    |
| MgO                            | 0.00                                    | 0.00   | 0.00   | 0.00   | 0.00   | 0.00   | 0.00   | 0.00   | 0.00    | 0.00    | 0.00    | 0.00    | 0.00    | 0.00    | 0.00    |
| UO <sub>2</sub>                | 90.97                                   | 89.29  | 85.74  | 86.05  | 89.75  | 94.28  | 96.48  | 94.03  | 89.82   | 90.51   | 92.04   | 94,05   | 98.92   | 99.85   | 97.86   |
| ThO <sub>2</sub>               | 0.00                                    | 0.00   | 0.00   | 0.00   | 0.00   | 0.00   | 0.00   | 0.00   | 0.00    | 0.00    | 0.00    | 0.00    | 0.00    | 0.00    | 0.00    |
| TiO <sub>2</sub>               | 0.00                                    | 0.00   | 0.00   | 0.00   | 0.00   | 0.00   | 0.00   | 0.00   | 0.00    | 0.57    | 0.00    | 0.00    | 0.00    | 0.00    | 0.00    |
| ZrO <sub>2</sub>               | 0.00                                    | 0.00   | 0.00   | 0.00   | 0.00   | 0.00   | 0.00   | 0.00   | 0.00    | 0.00    | 0.00    | 0.00    | 0.00    | 0.00    | 0.00    |
| Yb2O3                          | 0.00                                    | 0.00   | 0.00   | 0.00   | 0.00   | 0.00   | 0.00   | 0.00   | 0.00    | 0.00    | 0.00    | 0.18    | 0.00    | 0.00    | 0.00    |
| Nd <sub>2</sub> O <sub>3</sub> | 0.00                                    | 0.00   | 0.00   | 0.00   | 0.00   | 0.00   | 0.00   | 0.00   | 0,00    | 0.00    | 0.00    | 0.00    | 0.00    | 0.00    | 0.00    |
| Ce2O3                          | 0.18                                    | 0.00   | 06.0   | 0.22   | 0.00   | 0.00   | 0.25   | 0.00   | 0.00    | 0.00    | 0.21    | 0.00    | 0.25    | 0.00    | 0.17    |
| $Y_1O_1$                       | 0,00                                    | 0.09   | 0.00   | 0,00   | 0.00   | 0.00   | 0.00   | 0.00   | 0.00    | 0.00    | 0.09    | 0.00    | 0.00    | 0.00    | 0.00    |
| Tots! (wt.%)                   | 92.47                                   | 90.73  | 86.89  | 87.49  | 91.22  | 95,36  | 98.18  | 95.20  | 91.18   | 92.47   | 93.67   | 95.95   | 101.06  | 101.62  | 102.66  |

## Appendix 3:9

PLATES 3:9-1 - 3:9-8

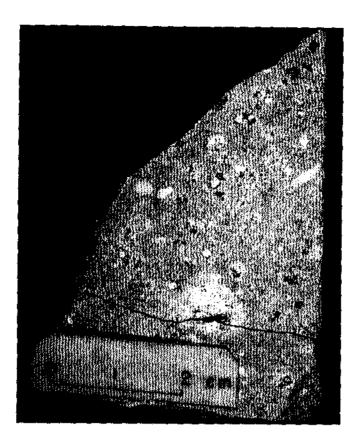


PLATE 3:9-1. Reduced porphyritic phonolite. Note the white alkali-feldspar phenocrysts, microporosities and medium-grey, nearly rectangular pseudomorphs after nepheline. Sample no.: F1/69-1A.




PLATE 3:9-2. Reduced medium-grained porphyritic phonolite with massive structures. The dark seams in the left hand corners of the drillcores are hydrothermally altered fractures mineralised with microcrystalline pyrite.

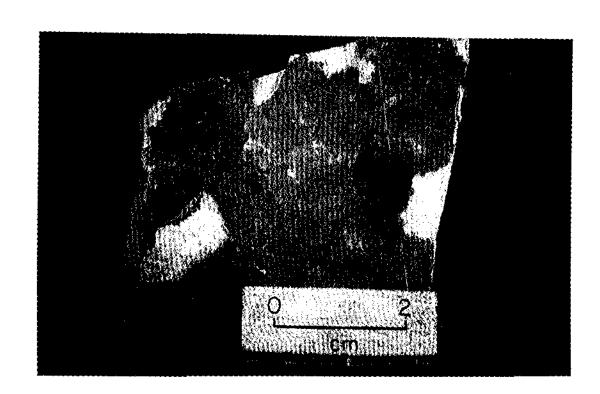


PLATE 3:9-3. Reduced phonolite near redox front. Note the fracture-related formation and dissolution of pitchblende nodules (black). Open pit sample no. S/N-18 (8-2BI 33).

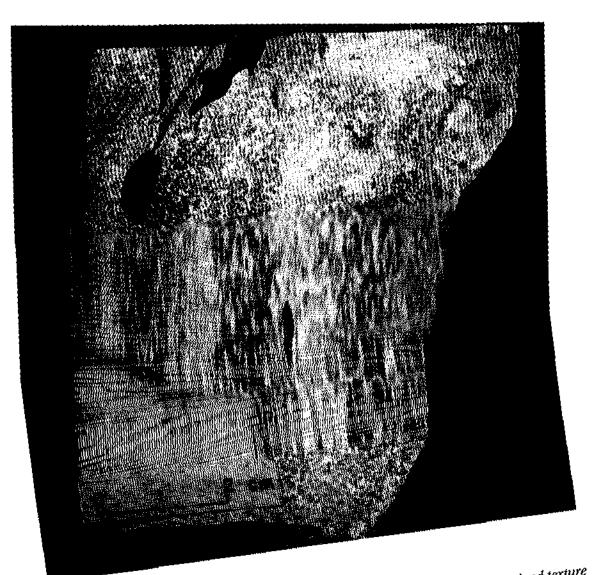


PLATE 3:9-4. Sawn surface of sample illustrated in Plate 3:9-3. Note fine-grained texture of the reduced phonolite and the elongated fracture dependent forms of the black pitchblende nodules.

۱

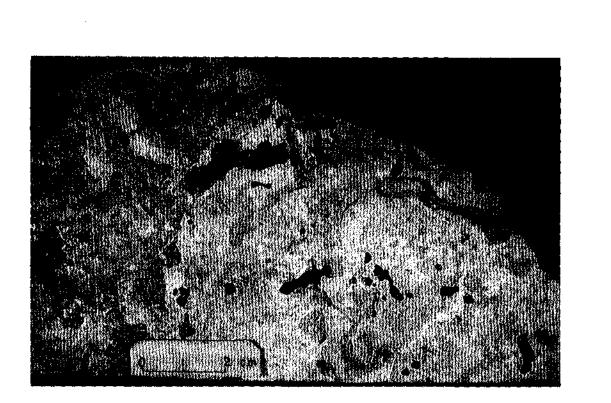


PLATE 3:9-5. Phonolite with redox front. Note the forms of the pitchblende nodules on the natural fracture plane and the incipient dissolution of the nodules near the redox front; these nodules change colour from black to medium-grey. Open pit sample no.: S/N 21 (8-2 AH 63).




PLATE 3:9-6. Sawn surface of sample illustrated in Plate 3:9-5. Note the sharp redox front in the microxenolithic, fine-grained phonolite. The left-hand part consists of reduced rock, light-grey coloured, and shows microporosities and one (kidney shaped) millimetre-sized pitchblende nodule (upper left, about 1 cm from redox front). The right-hand part of the specimen is oxidised, showing the typical colouration caused by finely disseminated limonite/ HFOminerals resulting from pyrite oxidation.



PLATE 3:9-7. Massive pitchblende nodule. Note external concretionary "Löss-Kindl" shape. Specimen no. S/N-24.

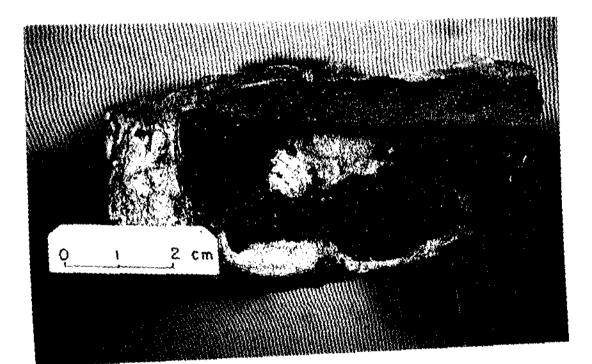


PLATE 3:9-8. Sawn surface of the nodule illustrated in Plate 3:9-7. The nodule consists of a white coloured core of hydrothermally altered and argillised rock (phonolite), surrounded by a black nodule-forming pitchblende zone and a fine external yellowish white clay shell. Note the "horizontal" zone which is extremely rich in secondary coarse-grained pyrites in the top portion of the pitchblende zone (yellow reflectivity). This probably represents a former water table-related phenomenon.


# Appendix 4

# Whole-rock geochemical data and geochemical profiles of boreholes F1, F3 and F4.

(Compiled by N. Waber, University of Bern).

# Contents

|                   |         |         |                |      |      | page |
|-------------------|---------|---------|----------------|------|------|------|
| Abbreviations     |         |         |                |      |      | 325  |
| Borehole F1; Osai | mu Utsu | ımi mir | ne, or         | e bo | ły E | 327  |
| Borehole F3; "    | н       | n       | , <sup>H</sup> | Ħ    | Ε    | 339  |
| Borehole F4; "    | 18      | "       | <b>,</b> "     | H    | В    | 347  |




## Abbreviations

| LPh      | - | leucocratic phonolite                         |
|----------|---|-----------------------------------------------|
| VLPh     | - | volcanic leucocratic phonolite                |
| PlcPh    | - | pseudoleucite-bearing phonolite               |
| PlcCpxPh |   | pseudoleucite-clinopyroxene-bearing phonolite |
| NeS      | - | nepheline syenite xenolith                    |
| VBr      | - | volcanic breccia                              |
| PhD      | - | phonolite dyke                                |
| RF       | _ | redox front                                   |
|          |   |                                               |
| OX.      |   | oxidised                                      |
| red.     |   | reduced                                       |
|          |   |                                               |
| a.       | - | argillic                                      |
| b.       | _ | brecciated                                    |
| f.       | - | fractured                                     |
| 1.       | - | leached                                       |
| m.       | ~ | mineralised                                   |
| vm.      | - | vein mineralisation                           |
|          |   |                                               |

#### **Analysed Samples**

| Ns   | - | nepheline syenite xenolith |
|------|---|----------------------------|
| VB · | - | volcanic breccia           |
| PH   | - | volcanic phonolite         |



### **Borehole F1**

# Osamu Utsumi mine, ore body E

Mine coordinates:9-1WC11Altitude:1324 m above sea levelDepth of borehole:126 mInclination:Vertical boreholeDrilling equipment:Rotary coring system with water flushingCore diameter:47.6 mm

| Sample<br>Depth (m)            | <b>t</b>           | 1-1B<br>0.6   | 1-1C<br>0.75      | 10-1A<br>9.85 | 14-1A<br>13.45 | 16-1A<br>15.05 | 20-1A<br>19.1 | 20-1B<br>19.65 | 23-1A<br>22.05 | 26-1A<br>25.17   | 31-1A<br>30.2 | 33-1A<br>32.94 | 34-1B-B<br>33.38 | 34-1B-E<br>33.63 | 39-1A<br>38.22 | 41-1A<br>40.08 |
|--------------------------------|--------------------|---------------|-------------------|---------------|----------------|----------------|---------------|----------------|----------------|------------------|---------------|----------------|------------------|------------------|----------------|----------------|
| Rock type                      |                    | VLPh<br>Ox/a. | VLPh<br>Ox/a, vm. | VLPh<br>Ox/a. | VLPh<br>Ox/a.  | VLPh<br>Ox.    | VLPh<br>Ox/a  | VLPh<br>Ox/a.  | VLPh<br>Ox/a.  | VLPh<br>Ox/a, b. | VLPa<br>Ox.   | VLPh<br>Ox.    | VLPh<br>Ox/RF,   | VLPh<br>Red/RF   | VLPh<br>Red.   | LPh<br>Red/a.  |
| SiO2                           |                    | 54.49         | 42.24             | 56.05         | 55.51          | 57.30          | 57.04         | 56.02          | 58.32          | 53.67            | 56.67         | 58.61          | 59.45            | 60.92            | 56.77          | 58.28          |
| TiO <sub>2</sub>               |                    | 0.49          | 0.41              | 0.40          | 0.47           | 0.22           | 0.52          | 0.52           | 0.38           | 0.49             | 0,45          | 0.50           | 0.18             | 0.13             | 0.36           | 0.17           |
| Al <sub>2</sub> Ô <sub>3</sub> |                    | 24.05         | 31.78             | 23.14         | 23.09          | 22.37          | 23.84         | 22.71          | 21,69          | 23.10            | 24.17         | 21.41          | 21.95            | 20.54            | 24.70          | 22.88          |
| Fetot                          |                    | 3.65          | 7,33              | 3.50          | 3.57           | 0.70           | 1.18          | 3.30           | 2.03           | 3.56             | 1.46          | 1.49           | 0.81             | 0.73             | 0.92           | 0.88           |
| MnO                            |                    | 0.00          | 0,00              | 0.01          | 0.00           | 0.00           | 0.00          | 0.00           | 0.00           | 8.00             | 0.08          | 0.00           | 0.00             | 0.00             | 8.00           | 0,01           |
| MgO                            |                    | 0.02          | 0.13              | 0.01          | 0.04           | 0.05           | 0.04          | 0,02           | 0.06           | 0.05             | 0.03          | 0.04           | 0.00             | 00.6             | 0.03           | D.02           |
| CaO                            |                    | 0.00          | 0.00              | 0.00          | 0.00           | 0.00           | 0.00          | 0.00           | 0.00           | 0.00             | 0,00          | 0.00           | 0.00             | 0.00             | 0.00           | 0.00           |
| Na <sub>2</sub> O              |                    | 0.35          | 0.18              | 0.27          | 0.39           | 3,03           | 0.27          | 0.26           | 0.30           | 2.19             | 0.48          | 0.34           | 0.84             | 0.45             | 0.28           | 1.00           |
| K <sub>2</sub> O               |                    | 12.33         | 9.95              | 13.64         | 13.62          | 13.53          | 13.42         | 13.58          | 14.33          | 11.76            | 13.10         | 13.81          | 14.22            | 14.50            | 11.99          | 14.19          |
| K20<br>P205                    |                    | 0.07          | 0.05              | 0.02          | 0.03           | 0.05           | 0.05          | 0.03           | 0.03           | 0.05             | 0.05          | 0.05           | 0.05             | 0.05             | 0.05           | 0.05           |
| H <sub>2</sub> O               |                    | 3.37          | 5,42              | 2.36          | 2.47           | 2.44           | 3.04          | 2.39           | 1.85           | 3.96             | 2.91          | 2,23           | 2.00             | 2.04             | 4.10           | 2,44           |
| CO2                            |                    | n.a.          | п.а.              | <b>п.а.</b>   | <b>r.a</b> .   | n.đ.           | a.a.          | D.a.           | n.a.           | <b>B.</b> 2.     | n.a.          | n.a.           | p.a.             | n.a.             | п.а.           | π,a.           |
| Total                          | (wt.%)             | 98.82         | 97.49             | 99.40         | 99,19          | 99.69          | 99.4          | 98.83          | 98.99          | 98.83            | 99.32         | 98.48          | 99,50            | 99.36            | 99.20          | 99.92          |
|                                | (                  |               | 000               |               |                |                | 1100          |                | 1000           |                  |               |                |                  |                  |                |                |
| F                              | (ppm)              | л.а.<br>577   | 903               | n.a.<br>568   | л.я.<br>618    | n.a.<br>767    | 1100          | n.a.           | 1508           | 11.8.            | n.a.          | 0.3.           | Q.4.             | п.а.             | 1.8.           | ภ.ล.           |
| Ba                             |                    | 567           | 225<br>320        | 350           | 359            | 414            | 650<br>343    | 626<br>351     | 733            | 4585             | 1324          | 1497           | 1067             | 870              | 418            | 553            |
| Rb                             |                    | 321<br>176    | 35                | 175           | 163            | 243            | 343<br>180    | 183            | 369            | 304              | 345           | 353            | 355              | 373              | 319            | 347            |
| Sr                             |                    |               | 19                | 23            | 39             | 243<br>19      | 100           |                | 155            | 174              | 136           | 193            | 139              | 146              | 80             | 136            |
| Pb                             |                    | 34            | 140               | 23<br>18      |                | 24             |               | 45             | 59<br>1        | 23               | b.d.          | 11             | b.d.             | 48               | 11             | 13             |
| Th                             |                    | 62            | 140               | 23            | 36             | 24             | 30<br>79      | 26<br>108      | 16             | 36               | 28            | 217            | 78               | 145              | 21             | 65             |
| U                              |                    | 69<br>131     | 74                | 125           | 143            | 47             | 78<br>104     | 108            | 51             | 88               | 27            | 41             | 11               | 391              | 29             | 79             |
| Nb                             |                    | 121<br>307    | 289               | 117           | 97             | 256            | 211           | 121            | 216<br>1498    | 149<br>176       | 114           | 146            | 45               | 46               | 68             | 192            |
| La                             |                    | 805           | 192               | b.đ.          | 393            | 268            | 1606          | 574            | 1276           |                  | 140           | 120            | 137              | 131              | 1128           | 556            |
| Ce                             |                    |               |                   |               |                |                |               |                |                | 327              | 136           | 137            | 185              | 184              | 746            | 468            |
| Nd                             |                    | 105           | 114               | 21            | 51             | 71             | 26            | 42             | 288            | 67               | 31            | 22             | 40               | 55               | 254            | 128            |
| Y                              |                    | 76            | 206               | 37            | 39             | 60             | 36            | 55             | 103            | 63               | 53            | 61             | 70               | 102              | 92             | 53             |
| Zz                             |                    | 912           | 7847              | 567           | 649            | 403            | 420           | 892            | 977            | 1345             | 783           | 702            | 560              | 364              | 333            | 251            |
| v                              |                    | 238           | 1352              | 150           | 156            | 212            | 196           | 143            | 165            | 257              | 142           | 144            | 119              | 30               | దక             | 109            |
| Cr                             |                    | b.đ.          | b.d.              | b.đ.          | b.d.           | 14<br>9        | b.d.          | b.d.           | b.đ.           | 14               | b.d.          | b.d.           | b.d.             | b.d.             | b.d.           | 5.đ.           |
| Ni                             |                    | 12            | b.đ.              | 9             | 9              | -              | b.d.          | b.đ.           | b.đ.           | 9                | b.d.          | b.d.           | 7                | 8                | 10             | 7              |
| Co                             |                    | b.đ.          | b.d.              | b.d.          | b.d.           | b.d.           | b.d.          | b.d.           | b.d.           | b.d.             | b.d.          | b.d.           | 0.d.             | 7                | 7              | b.d.           |
| Cu                             | b.d.<br>20<br>л.а. | 6.d.          | b.d.              | b.d.          | 17             | b.đ.           | b.d.          | b.d.           | 10             | b.d.             | 7             | b.d.           | b.d.             | b.d.             | 4              |                |
| Zn                             |                    | 46            | 10                | 14            | 18             | b.d.           | b.d.          | 7              | 18             | b.đ.             | b.đ.          | b.d.           | b.d.             | b.đ.             | 22             |                |
| HE                             |                    | 169           | n.a.              | n.a.          | n.a.           | 2              | n.a.          | 12             | д.а.           | n.a.             | D.A.          | n.a.           | a.a.             | <b>5.</b> R      | 5.8.           |                |
| Ga                             |                    | 37            | п.а.              | 35            | 42             | 42             | п.а.          | 35             | b.d.           | 44               | 37            | 30             | 26               | 18               | 29             | 34             |
| Sc                             |                    | 2             | 6                 | 1             | 1              | 7              | 4             | 3              | 6              | 10               | 2             | 1              | 1                | b.d.             | 2              | b.d.           |
| S                              |                    | b.d.          | b.d.              | b.d.          | b.d.           | b,đ.           | b.đ.          | b.d.           | b.d.           | 104              | 64            | 127            | 24               | 2548             | 1983           | 2545           |

Borehole F1: Major and trace element analyses.

XRF-data; n.a. = not analysed, b.d. = below detection.

328

| Borehole F1: Major and trace element analyses (contd.).   |
|-----------------------------------------------------------|
| Borenoie 11, Major and frace cicilient analyses (contd.). |
|                                                           |

| Sample<br>Depth (m)      |                      | 42-1A<br>41.87 | 43-1A<br>42.1 | 45-1A<br>44.87 | 47-1A<br>46.1 | 50-1A<br>49.82 | 55-1A<br>54.33  | 59-1A<br>58.15 | 59-1B<br>58.35 | 63-1A<br>62.9   | 67-1A-A<br>66.17 | 67-1А-Е<br>66.27 | 68-1A<br>67.08   | 68-1AA<br>67.15  | 68-1AB<br>67.25  | 68-1AC<br>67.35 |
|--------------------------|----------------------|----------------|---------------|----------------|---------------|----------------|-----------------|----------------|----------------|-----------------|------------------|------------------|------------------|------------------|------------------|-----------------|
| Rock type                |                      | LPh<br>Red/RF  | LPh<br>Ox/RF  | LPh<br>Ox.     | LPh<br>Ox/f.  | LPh<br>Ox/a    | LPh<br>Ox/a, f. | LPh<br>Ox.     | LPh<br>Ox/a.   | LPh<br>Ox/a, f. | LPb<br>Ox/RF     | LPh<br>Red/RF    | LPh<br>Red/a, b. | LPh<br>Red/a, b. | LPh<br>Red/a, b. | LPh<br>Red/a    |
| SiO <sub>2</sub>         |                      | 53.82          | 54.37         | 54.52          | 56.75         | 57.21          | 56.36           | 54.76          | 54.20          | 54.85           | 55.21            | 54.92            | 54.10            | 55.22            | 55.50            | 54.13           |
| TiO <sub>2</sub>         |                      | 0.67           | 0.54          | 0.58           | 0.75          | 0.38           | 0.53            | 0.46           | 0.59           | 0.49            | 0.49             | 0.48             | 0.52             | 0.50             | 0.52             | 0_52            |
| Al₂Ô₃                    |                      | 23.28          | 22.66         | 23.56          | 22.56         | 23,56          | 22.08           | 23,77          | 23.28          | 24.13           | 23.53            | 22.89            | 21.46            | 22.64            | 22.14            | 21.77           |
| Feint                    |                      | 2.78           | 4.56          | 4.05           | 1.97          | 1.46           | 3.30            | 3.71           | 4.33           | 3.72            | 3.21             | 3.52             | 4.07             | 3.81             | 3.76             | 3.72            |
| Fe <sub>tot</sub><br>MnO |                      | 0.02           | 0.01          | 0.00           | 0.00          | 0.00           | 0.00            | 0.00           | 0.00           | 0.01            | 0.00             | 0.00             | 0.01             | 0.00             | 0.00             | 0.00            |
| MgO                      |                      | 0.03           | 0.07          | 0.03           | 0.06          | 0.00           | 0.06            | 0.04           | 0.05           | 0.01            | 0.08             | 0.04             | 0.11             | 0.09             | 0,12             | 0.10            |
| CaO                      |                      | 0.00           | 0.00          | 0.00           | 0.00          | 0.00           | 0.00            | 0.00           | 0.00           | 0.00            | 0.00             | 0,00             | 0.00             | 0.00             | 0.01             | 0.00            |
| Na <sub>2</sub> O        |                      | 1.25           | 1.51          | 0.30           | 0.16          | 0.28           | 0.16            | 0.57           | 0.21           | 0.25            | 0.31             | 0.39             | 131              | 0.24             | 0.25             | 0.18            |
| K <sub>2</sub> Ô         |                      | 12.93          | 12.39         | 13.11          | 13.75         | 12.84          | 13.03           | 12.59          | 11.79          | 12.45           | 13.39            | 13.10            | 12.96            | 13.20            | 13.28            | 13.06           |
| $P_2O_5$                 |                      | 0.07           | 0.09          | 0.07           | 0.09          | 0.05           | 0.08            | 0.09           | 0.10           | 0.06            | 0.06             | 0.05             | 0.05             | 0.05             | 0.05             | 0.05            |
| H <sub>2</sub> O         |                      | 3.74           | 3.35          | 2.86           | 2.95          | 3.03           | 3,98            | 3.28           | 4.97           | 3.50            | 2.68             | 3.87             | 4.84             | 3,99             | 3.94             | 4.29            |
| CO <sub>2</sub>          |                      | n.a.           | п.а.          | n.a.           | n.a.          | n.a.           | n.a.            | n.a.           | п.а.           | п.а.            | п.а.             | n.a.             | n.a.             | n.a.             | ŋ,a.             | n.a.            |
| Total                    | (wt.%)               | 98.59          | 99,55         | 99.08          | 99.04         | 98.81          | 99.58           | 99.27          | 99.52          | 99.47           | 98.96            | 99.26            | 99.43            | 99.74            | 99.57            | 97.82           |
| <br>F                    | <br>(ppm)            | п.а.           | n.a.          | n.ą.           | 1340          | ñ.a.           | 1095            | D.a.           | 1000           | ŋ,a,            | п.а.             | п.а.             | na.              | 1091             | 1220             | 883             |
| Ba                       | 540                  | 571            | 510           | 702            | 578           | 524            | 598             | 528            | 587            | 1449            | 386              | 383              | 310              | 298              | 315              |                 |
| Rb                       |                      | 343            | 311           | 313            | 324           | 336            | 309             | 295            | 283            | 311             | 295              | 286              | 309              | 299              | 295              | 277             |
| Sr                       |                      | 205            | 191           | 158            | 160           | 196            | 180             | 207            | 211            | 226             | 140              | 149              | 196              | 192              | 167              | 148             |
| Ръ                       |                      | 34             | 21            | 17             | 35            | b.d.           | 31              | 29             | 27             | 59              | 8                | 13               | 22               | 15               | 13               | b.đ.            |
| Th                       |                      | 28             | 105           | 30             | 75            | 41             | 27              | 61             | 58             | 42              | 36               | 32               | 17               | 9                | 13               | 8               |
| U                        |                      | 2305           | 49            | 190            | 212           | 91             | 153             | 263            | 308            | 198             | 42               | 131              | 191              | 61               | 45               |                 |
| Nb                       |                      | 272            | 197           | 324            | 184           | 70             | 236             | 278            | 328            | 256             | 238              | 268              | 306              | 244              | 257              | 25              |
| La                       |                      | 259            | 235           | 250            | 412           | 183            | 428             | 298            | 361            | 281             | 208              | 197              | 213              | 233              | 229              | 220             |
| Ce                       |                      | 152            | 188           | 772            | 2331          | 204            | 301             | 277            | 401            | 150             | 186              | 242              | 188              | 178              |                  | 208             |
| Nd                       |                      | 70             | 69            | 97             | 85            | 84             | 79              | 90             | 71             | 60              | 47               | 82               | 46               |                  | 157              | 111             |
| Y                        |                      | 99             | 55            | 59             | 68            | 86             | 66              | 101            | 141            | 56              | 63               | 52               | 40<br>38         | 33<br>48         | 25               | 16              |
| Źr                       |                      | 945            | 1451          | 752            | 857           | 3057           | 1101            | 1794           | 2208           | 596             | 649              | 1102             | 826              |                  | 39               | 23              |
| v                        |                      | 388            | 312           | 171            | 400           | 135            | 170             | 263            | 269            | 296             | 200              | 148              | 318              | 1425             | 1004             | 588             |
| Cr                       |                      | 13             | 20            | 12             | b.d.          | b.d.           | b.d.            | b.d.           | b.d.           | b.d.            | 2.00<br>b.đ.     | b.d.             | 14               | 259<br>b.d.      | 244<br>b.d.      | 251<br>b.d.     |
| Ni                       |                      | 11             | 7             | 7              | b.đ.          | 7              | b.d.            | 10             | b.d.           | 6               | 7                | 7                | 6                | b.d.             | b.d.             |                 |
| Co                       |                      | 7              | 10            | b.d.           | b.d.          | b.d.           | b.d.            | b.d.           | b.d.           | b.d.            | b.d.             | b.d.             | b.d.             | b.d.             |                  | b.d.            |
| Cu                       | b.d.<br>b.d.<br>п.а. | 8              | 4             | b.d.           | 4             | b.d.           | 4               | b.d.           | 4              | 4               | 4                | b.c.<br>b.d.     | b.d.<br>b.d.     | b.d.             | b.d.             |                 |
| Zn                       |                      | 47             | 25            | 20             | b.d.          | 80             | ģ               | 14             | 7              | b.d.            | 99               | 21               |                  | b.đ.             | b.d.             |                 |
| Hf                       |                      | n.a.           | n.a.          | 13             | n.a.          | 11             | n.a.            | 27             | ñ.a.           | n.a.            |                  |                  | 11               | 11               | 13               |                 |
| Ga                       |                      | 532            | 48            | 41             | n.a.          | 29             | n.a.            | 45             | n.a.           | 43              | 40               | л.а.<br>33       | n.a.             | 15               | 7                | 2               |
| Sc                       |                      | 6              | 8             | b.d.           | 5             | b.d.           | 6               | b.d.           | 6              | чэ<br>b.d.      | 40<br>b.d.       |                  | 47               | ດ.ສ.             | n.a.             | п.а.            |
| S                        |                      | 1170           | b.đ.          | 62             | b.đ.          | 32             | b.d.            | b.đ.           | b.đ.           | 47              | 350              | b.d.<br>16028    | 6                | 5                | 4                | 3               |
|                          |                      |                |               |                |               |                |                 |                | 0.4.           | 71              | 330              | 10026            | 1414             | 1527             | 7384             | 7115            |

\_\_\_\_\_

-----

XRF-data; n.a. = not analysed, b.d. = below detection.

|                    |                   | _            |           |
|--------------------|-------------------|--------------|-----------|
| Borehole F1: Major | and trace element | t analyses i | (contd.). |

| iampie<br>Depth (m)                 |        | 69-1B<br>68.9 | 71-1A<br>70.1    | 71-1B<br>70.55      | 74-1A<br>73.7    | 75-1BA<br>74,85 | 75-1BB<br>74.95 | 77-1A<br>76.5 | 77-1B<br>76.85 | 78-1A<br>77.45 | 81-1A<br>80.72 | 85-1A<br>84,2    | 90-113<br>89-2 | 91-1A<br>90.8 | 95-1A<br>84.65 | 101-1A<br>100,3 |
|-------------------------------------|--------|---------------|------------------|---------------------|------------------|-----------------|-----------------|---------------|----------------|----------------|----------------|------------------|----------------|---------------|----------------|-----------------|
| Rock type                           |        | LPh<br>Red/a. | NeS<br>Red/a, b. | NeS<br>Red/a, b.    | LPh<br>Red/a, vn | LPh<br>a. Red.  | LPh<br>Red.     | LPh<br>Red,   | LPh<br>Red.    | LPh<br>Red.    | LPh<br>Red.    | LPh<br>Red/a, vm | L.Ph<br>. Red, | PicPh<br>Red. | LPh<br>Red.    | L.Ph<br>Red.    |
| SiO <sub>2</sub>                    |        | 55.68         | 57.19            | 58.23               | 53.59            | 55.82           | 56.53           | 56.51         | \$6,59         | 56.70          | \$6.10         | 51.82            | 56.01          | 56.52         | 57.71          | 55.33           |
| TiO <sub>2</sub>                    |        | 0.46          | 0.24             | 0.24                | 0.32             | 0.47            | 0.45            | 0.44          | 0.46           | 0.43           | 0.46           | 0.42             | 0.47           | 0.46          | 0.57           | 0.52            |
| Al <sub>2</sub> Õ <sub>3</sub>      |        | 22.29         | 24.11            | 21.54               | 19.41            | 21.60           | 21.77           | 21.90         | 21.71          | 21.51          | 21.69          | 20.59            | 21.73          | 22.12         | 23.23          | 21,95           |
| Fetot                               |        | 3.65          | 0.80             | 1.73                | 4.48             | 3.28            | 3.18            | 2.83          | 2.96           | 3.51           | 3.28           | 6.41             | 3.41           | 2,63          | 0.90           | 3.75            |
| MnÔ                                 |        | 0.00          | 0.00             | 00.0                | 0.02             | 0,01            | 0.00            | 0.00          | 0.00           | 0.00           | 0,01           | 1.48             | 0.00           | 0.01          | 0.01           | 0.00            |
| MgO                                 |        | 0.10          | 0.06             | 0.03                | 0.23             | 0.04            | 0.10            | 0.06          | 0.09           | 0.10           | 0.02           | 0.24             | 0,07           | 0.01          | 0.01           | 0.00            |
| CÃO                                 |        | 0.00          | 0.00             | 0.00                | 0.57             | 0.23            | 0.22            | 0.03          | 0,30           | 0.09           | 0.00           | 0.21             | 0.01           | 0.00          | 0.00           | 0.01            |
| Na <sub>2</sub> O                   |        | 0.20          | 0,16             | 0.42                | 0.35             | 0.58            | 0.33            | 0.43          | 0.36           | 0.29           | 0.33           | 0.49             | 0.68           | 0.30          | 0.38           | 0.35            |
| K2O                                 |        | 13.44         | 13,07            | 13.25               | 12.35            | 13.70           | 13.76           | 13.96         | 13.86          | 14.04          | 14.04          | 11.39            | 13.01          | 13,06         | 14.49          | 13.48           |
| P2O5                                |        | 0.05          | 8.05             | 0.05                | 0.02             | 0.03            | 0.03            | 0.04          | 0.04           | 0.05           | 0.04           | 0.05             | 0.03           | 0.05          | 0,06           | 0.03            |
| H <sub>2</sub> O                    |        | 3.79          | 3.68             | 3.14                | 4.44             | 3.32            | 3.03            | 3.10          | 3.09           | 3.10           | 2,96           | 6.13             | 3.77           | 3.59          | 1.73           | 3.55            |
| н <sub>2</sub> 0<br>со <sub>2</sub> |        | л.а.          | p.a,             | a.a.                | n.a.             | n.a.            | n.a.            | n.a.          | <u>n.a.</u>    | п.а.           | n.a.           | p.a.             | D.a.           | fi,a,         | n.a.           | n.a.            |
| Total                               | (wt.%) | 99.66         | 99.36            | 98.63               | 95.78            | 99.08           | 99.40           | 99.30         | 99.46          | 99.82          | 98.93          | 99.23            | 99.19          | 98.75         | 99.09          | 98.97           |
| F                                   | ()     | 953           | 1003             | • •                 |                  |                 | 2660            |               | 2888           | 1000           |                |                  |                |               |                |                 |
| F<br>Ba                             | (ppm)  | 345           | 457              | <u>а.а</u> .<br>417 | n.e.<br>533      | n.a.<br>375     | 415             | n.a.<br>445   | 477            | 1527           | 5.3.           | 12. <b>a</b> .   | n.a.           | ñ.a.          | <b>D.a</b> .   | £.2.            |
| RD<br>RD                            |        | 296           | 299              | 316                 | 273              | 301             | 283             | 302           | 299            | 451<br>300     | 477<br>315     | 973              | 1668           | 631           | 710            | 607             |
| Sr                                  |        | 132           | 109              | 97                  | 183              | 216             | 307             | 122           | 167            | 171            |                | 264              | 286            | 302           | 342            | 292             |
| Pb                                  |        | b.đ.          | b.d.             | b.d.                | 27               | þ.d.            | b.d.            | b.d.          | b.d.           | b.d.           | 112            | 174              | 96             | 121           | 170            | 109             |
| Th                                  |        | 14            | 13               | 31                  | 6                | 15              | b.d.            | 21            | b.d.           | 5              | b.d.<br>21     | b.d.             | b.d.           | b.d.          | b.d.           | b.d.            |
| Ŭ                                   |        | 86            | 206              | 89                  | 17               | 20              | 5               | 17            | 3              | 30             | 30             | 41<br>37         | 14             | 22            | 26             | 30              |
| Nb                                  |        | 249           | 395              | 445                 | 240              | 211             | 234             | 235           | 207            | 222            | 243            | 247              | 25<br>200      | 14            | 13             | 31              |
|                                     |        |               |                  |                     | 6843             | 272             | 281             | 226           | 248            | 170            |                |                  |                | 241           | 241            | 248             |
| La                                  |        | 260           | 291              | 337                 |                  |                 |                 |               |                |                | 133            | 232              | 205            | 241           | 327            | 264             |
| Ce                                  |        | 182           | 221              | 479<br>145          | 6272<br>1854     | 335<br>85       | 208<br>31       | 278<br>69     | 205<br>29      | 141            | 203<br>49      | 362              | 308            | 351           | 398            | 339             |
| Nð                                  |        | 31            | 43               | 145<br>50           | 461              | 34              | 29              | 38            | 29<br>30       | 12<br>19       | 49<br>23       | 76               | 52             | 78            | 89             | 71              |
| Y                                   |        | 43<br>806     | 22<br>198        | 2222                | 1109             | - 34<br>706     | 655             | 544           | 767            | 851            | 667            | 39<br>645        | 32<br>1218     | 35            | 54             | 48              |
| Zr<br>V                             |        | 231           | 196              | $\tilde{n}$         | 116              | 142             | 161             | 113           | 153            | 262            | 111            | 82               | 102            | 894<br>96     | 453<br>299     | 970             |
|                                     |        | 431<br>b.d.   | b,d.             | b.d.                | 46               | b.d.            | b.d.            | b.d.          | 6.d.           | b.d.           | 6.d.           | 6.d.             | 6.d.           | 5.d.          |                | 208             |
| Cr<br>Ni                            |        | 6.d.          | 5.d.             | 10                  | 47               | S               | b.d.            | b.d.          | b.d.           | b.d.           | 5              | 5                | 5              | 0.u.<br>6     | b.d.<br>5      | b.d.<br>7       |
| Co                                  |        | b.d.          | b.d.             | b.đ.                | b.đ.             | Þ.d.            | þ.d,            | b.d.          | b.d.           | b.d.           | b.d.           | b.d.             | b.d.           | b.đ.          | 6.d.           | b.d.            |
| Cu                                  |        | b.d.          | b.d.             | 4                   | 6                | 4               | b.d.            | 4             | þ.d,           | b.d.           | 4              | 4                | 4              | 4             | 4              | 4               |
| Za                                  |        | 16            | b.d.             | 9                   | 714              | 753             | 843             | 299           | 413            | 311            | 93             | 520              | 123            | 432           | 25             | 213             |
| H                                   |        | 6             | b.d.             | n.a.                | rt.a.            | п.а.            | 4               | n.a.          | 4              | 5              | n.a.           | 0. <b>4</b> .    | 0.4.           | Q.A.          | ал.            | 41.3<br>B.A.    |
| Ga                                  |        | n.a.          | n.a.             | 39                  | 45               | 38              | ŋ.a.            | 32            | B.4.           | ā.ā.           | 34             | 31               | 28             | 26            | 40             | 36              |
| Sc                                  |        | 4             | 4                | b.c.                | 6.d.             | b.d.            | 4               | b.d.          | 4              | 4              | b.d.           | b.d.             | b.đ.           | b.d.          | b.d.           | b.d.            |
| s                                   |        | 5821          | 2164             | 6785                | 18153            | 14074           | 1024            | 11477         | 9447           | 8004           | 13139          | 9126             | 9120           | 12576         | 890            | 17483           |

XRF-data; n.a. = not analysed, b.d. = below detection.

| Sample<br>Depth (m)     |        | 104-1A<br>103.9 | 105-1A<br>104.82 | 106-1A<br>105.43 | 107-1A<br>106.78 | 109-1A<br>108.92   | 109-1B<br>108.98 | 111-1A<br>110-13 | 112-1A<br>111.12 | 112-1AB<br>111.2 | 113-1A<br>112.13 | 113-1B<br>112.42 | 117-1A<br>116.96 | 118-1A<br>117.75 | 119-1A<br>118.2 | 121-14<br>120.17 |
|-------------------------|--------|-----------------|------------------|------------------|------------------|--------------------|------------------|------------------|------------------|------------------|------------------|------------------|------------------|------------------|-----------------|------------------|
| Rock type               |        | LPh<br>Red/vm.  | VBr<br>Red/a,vm. | LPh<br>Red/f.    | LPh<br>Red/f.    | LPh<br>Red/a, f, I | LPh<br>. Red.    | LPh<br>Ređ       | LPh<br>Red/vm.   | LPh<br>Red.      | LPh<br>Red.      | LPh<br>Red.      | L.Ph<br>Red/a.   | LPh<br>Red.      | L.Ph<br>Red.    | LPh<br>Red.      |
| SiO <sub>2</sub>        |        | 56.71           | 48.40            | 56.20            | 56.96            | 51.20              | 56.88            | 56.09            | 55.97            | 56.36            | 59.03            | 59.51            | 55,73            | 56.86            | 56.15           | 61.54            |
| TiO <sub>2</sub>        |        | 0.55            | 0.37             | 0.48             | 0.52             | 0.72               | 0.51             | 0.48             | 0.56             | 0.41             | 0.08             | 0.39             | 0.55             | 0.32             | 0.49            | 0,08             |
| Al <sub>2</sub> Õ3      |        | 21.73           | 20.48            | 21.66            | 21.92            | 25.54              | 22.25            | 22.18            | 18.51            | 21.71            | 22.18            | 21.63            | 22.44            | 21.76            | 22.66           | 19.12            |
| Fe <sub>tot</sub>       |        | 2.38            | 1.56             | 3.20             | 2.56             | 3.84               | 2.28             | 3.12             | 5.64             | 3.09             | 0.73             | 0.99             | 3.34             | 2.75             | 2.44            | 0.84             |
| MnÖ                     |        | 0.01            | 0.00             | 0.00             | 0.01             | 0.03               | 0.00             | 0.00             | 0.00             | 0.00             | 0.01             | 0.00             | 0.00             | 0.02             | 0.02            | 0.01             |
| MgO                     |        | 0.04            | 0.00             | 0.02             | 0.04             | 0.07               | 0.06             | 0.03             | 0.02             | 0.08             | 0.02             | 0.05             | 0.07             | 0.04             | 0.02            | 0.00             |
| CaO                     |        | 0.00            | 0.09             | 0.00             | 0.00             | 0.46               | 0.00             | 0.00             | 0.00             | 0.01             | 0.50             | 0.28             | 0.13             | 0.02             | 0.06            | 0.24             |
| Na <sub>2</sub> O       |        | 0.13            | 0.49             | 0.86             | 0.07             | 0.36               | 0.23             | 0.43             | 0.54             | 0.36             | 0.05             | 0.21             | 0.39             | 0.28             | 0.44            | 0.60             |
| K <sub>2</sub> Õ        |        | 13.40           | 10.40            | 13.86            | 13.61            | 8.23               | 13.51            | 13.96            | 13.85            | 13.60            | 14.13            | 14.42            | 12.64            | 13.24            | 12.86           | 15.02            |
| $P_2O_5$                |        | 0.11            | 0.68             | 0.10             | 0.06             | 0.09               | 0.09             | 0.05             | 0.04             | 0.04             | 0.07             | 0.06             | 0.06             | 0.09             | 0.07            | 0.05             |
| H-O                     |        | 3.34            | 5.33             | 3.13             | 3.24             | 7.50               | 3.47             | 2.99             | 3.70             | 3.25             | 2.17             | 2.21             | 4.11             | 3.58             | 3.70            | 1.25             |
| H <sub>2</sub> O<br>CŎ2 |        | л.а.            | n.a,             | n.a.             | n,a.             | n.a.               | n.a.             | n.a.             | п.а.             | n.a.             | n.a.             | n.a.             | <u>п</u> .а.     | n.a.             | ជ.a.            | n.a.             |
| Total                   | (wt.%) | 9840            | 87.80            | 99.51            | 98.99            | 98.04              | 99.28            | 99.33            | 98.83            | 98.91            | 98.97            | 99.75            | 99.46            | 98.96            | 98.91           | 98.75            |
| F                       | (ppm)  | n.a.            | n-a.             | n,a.             | п.а.             | п.а.               | 1102             | n.a.             | n.a.             | 1331             | n.a.             | 2343             | 1098             | n.a.             | <b>л.</b> а.    | n.a.             |
| Ba                      |        | 1095            | 937              | 779              | 719              | 446                | 891              | 589              | 376              | 634              | 882              | 761              | 660              | 786              | 783             | 715              |
| Rb                      |        | 316             | 151              | 292              | 331              | 197                | 286              | 304              | 290              | 305              | 345              | 331              | 284              | 305              | 286             | 379              |
| Sr                      |        | 480             | 689              | 453              | 255              | 112                | 421              | 237              | 289              | 180              | 240              | 188              | 155              | 100              | 128             | 130              |
| Pb                      |        | 7               | 1202             | 9                | b.d.             | b.d.               | b.d.             | 48               | 11               | b.d.             | b.d.             | b.d.             | b.đ.             | b,đ.             | b.d.            | b.d.             |
| Th                      |        | 127             | 3651             | 91               | 29               | 12                 | 83               | 59               | 45               | 35               | 52               | 22               | 13               | 26               | 51              | 40               |
| U                       |        | 18              | 210              | 51               | 25               | 94                 | 10               | 24               | 24               | b.d,             | 17               | b.đ.             | 79               | 12               | 42              | 10               |
| Nb                      |        | 202             | 105              | 225              | 229              | 336                | 205              | 286              | 507              | 224              | 17               | 91               | 303              | 76               | 338             | 83               |
| La                      |        | 168             | 14204            | 276              | 155              | 259                | 308              | 259              | 322              | 504              | 193              | 417              | 259              | 167              | 227             | 233              |
| Ce                      |        | 258             | 22807            | 435              | 240              | 446                | 243              | 371              | 572              | \$35             | 341              | 374              | 230              | 293              | 321             | 310              |
| Nđ                      |        | 22              | 5578             | 97               | · 41             | 65                 | 41               | 88               | 187              | 127              | 60               | 68               | 47               | 41               | 69              | 65               |
| Y                       |        | 89              | 970              | 127              | 67               | 77                 | 68               | 59               | 110              | 91               | 88               | 59               | 72               | 51               | 46              | 43               |
| Zr                      |        | 2323            | 405              | 1559             | 1754             | 2084               | 898              | 855              | 2785             | 2790             | 1735             | 740              | 2068             | 733              | 431             | 258              |
| v                       |        | 592             | 247              | 258              | 311              | 90                 | 408              | 176              | 185              | 247              | 257              | 218              | 231              | 155              | 97              | 36               |
| Cr                      |        | b.đ.            | 102              | b, <b>d</b> .    | b.d.             | b.d.               | b.d.             | b.d.             | b.d,             | b.d.             | b.d.             | b.d.             | b.d.             | þ.d.             | b.d.            | b.d.             |
| Ni                      |        | b.đ.            | 93               | 12               | b.đ.             | b. <b>d</b> .      | b.đ.             | 6                | 15               | b.d.             | b.d.             | b.d.             | b.d.             | b.d.             | b.d.            | b.d.             |
| Co                      |        | b.đ.            | 9                | b,d.             | b.đ.             | b.d.               | b.d.             | b.đ.             | b.d.             | b.d.             | b.d.             | b.d.             | b.d.             | b.d.             | b.d.            | b.d.             |
| Cu                      |        | b.đ.            | 21               | 4                | b.d.             | b.d.               | b.đ.             | 4                | 4                | b.đ.             | b.d.             | b.d.             | b.d.             | b.d.             | 4               | 4                |
| Zn                      |        | 139             | 4424             | 145              | 107              | 119                | 151              | 83               | 188              | 81               | 81               | 144              | 494              | 42               | 109             | 19               |
| Hf                      |        | n.a.            | п.а.             | n.a.             | na.              | n.a.               | 8                | n.a.             | n.a.             | 38               | n.a.             | 6                | 23               | Q.a.             | n.a.            | ц.a.             |
| Ga                      |        | 56              | 34               | 41               | 42               | 37                 | n.a.             | 36               | 41               | n.a.             | 40               | n.a.             | R.a.             | 43               | 31              | 29               |
| Se                      |        | 7               | 8                | b.d.             | 7                | 4                  | 4                | b.d.             | b. <b>đ</b> .    | 4                | 7                | 4                | 4                | 6                | b.d.            | b.d.             |
| s                       |        | 10081           | 7548             | 14482            | 10079            | 15148              | 842              | 11823            | 29553            | 4191             | 2459             | 3831             | 3743             | 11741            | 11914           | 2366             |

-----

Borehole F1: Major and trace element analyses (contd.).

-----

XRF-data; n.a. = not analysed, b.d. = below detection.

| Sample                         |                 | 126-1A       | 126-1BA | 126-1BB |
|--------------------------------|-----------------|--------------|---------|---------|
| Depth (m)                      |                 | 125.35       | 125.6   | 125.7   |
| Rock type                      |                 | LPh          | LPh     | LPh     |
|                                |                 | Red.         | Red.    | Red,    |
| SiO <sub>2</sub>               |                 | 56.09        | 56.56   | 55.72   |
| TiO <sub>2</sub>               |                 | 0.45         | 0.53    | 0.69    |
| Al <sub>2</sub> O <sub>3</sub> |                 | 22.10        | 22.03   | 21.41   |
| Feitor                         |                 | 1.83         | 2.36    | 2.83    |
| MnO                            |                 | 0.13         | 0.11    | 0.44    |
| MgO                            |                 | 0.02         | 0.06    | 0.07    |
| CaO                            |                 | 1.09         | 0.28    | 0.43    |
| Na <sub>2</sub> O              |                 | 0.32         | 0.31    | 0.48    |
| K <sub>2</sub> Ō               |                 | 13.25        | 13.62   | 13.22   |
| ₽2 <sup>ˆ</sup> O5             |                 | 0.05         | 0.06    | 0.06    |
| H <sub>2</sub> O               |                 | 3.50         | 3.46    | 3.93    |
| CO2                            |                 | n.a.         | n.a.    | п.а.    |
| Total                          | ( <b>w</b> 1.%) | 98.83        | 99.38   | 99.28   |
| F                              | (ppm)           | n.a.         | 2100    | 2733    |
| -<br>Ba                        | (PP-1)          | 750          | 863     | 824     |
| Rb                             |                 | 301          | 296     | 291     |
| Sr                             |                 | 206          | 132     | 131     |
| Po                             |                 | b.d.         | b.d.    | b.d.    |
| Th                             |                 | 14           | 10      | 5       |
| υ                              |                 | 7            | b.d.    | b.d.    |
| Nb                             |                 | 97           | 100     | 131     |
| La                             |                 | 301          | 352     | 457     |
| Ce                             |                 | 355          | 302     | 430     |
| Nd                             |                 | 82           | 49      | 71      |
| Y                              |                 | 55           | 33      | 44      |
| Zı                             |                 | 248          | 403     | 532     |
| v                              |                 | 232          | 471     | 393     |
| Cr                             |                 | b.đ.         | b.d.    | b.đ.    |
| Ni                             |                 | ð.đ.         | b.d.    | b.d.    |
| Co                             |                 | b.d.         | b.d.    | b.d.    |
| Cu                             |                 | 4            | b.đ.    | b.d.    |
| Zn                             |                 | 132          | 77      | 139     |
| Hſ                             |                 | <b>n.a</b> . | b.đ.    | 1       |
| Ga                             |                 | 37           | n.a.    | л.а.    |
| Sc                             |                 | b.d.         | 5       | 6       |
| \$                             |                 | 5273         | 9303    | 7972    |

#### Borehole F1: Major and trace element analyses (contd.).

\_\_\_\_\_

.

\_\_\_\_

XRF-data; n.a. = not analysed, b.d.  $\approx$  below detection.

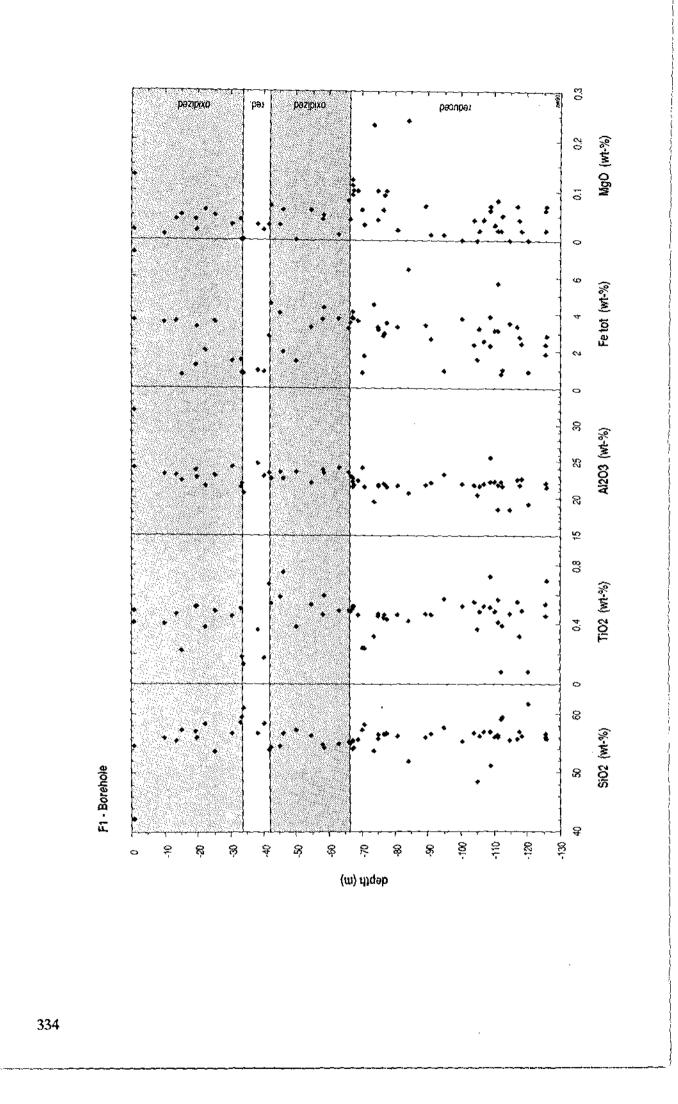
| Sample     | Depth<br>(m) | Rock  | Туре    | As<br>(ppm) | Se<br>(ppb)  |
|------------|--------------|-------|---------|-------------|--------------|
| F1-16-1A   | 15.05        | VLPh  | <br>Ox, | 5           | tt.a.        |
| F1-26-1A   | 25.17        | VLPh  | Ox.     | 21          | 139          |
| F1-33-1A   | 32.94        | VLPh  | Ox.     | 5           | n.a.         |
| F1-34-1B-E | 33.63        | VLPh  | Red     | 5           | n.a.         |
| F1-39-1A   | 38.22        | LPh   | Red.    | b.d.        | п.а.         |
| F1-42-1A   | 41.87        | LPh   | Red.    | b.d.        | 14           |
| F1-43-1A   | 42.10        | LPh   | Ox.     | 13          | 62           |
| F1-45-1A   | 44.87        | LPh   | Ox.     | 17          | n.a.         |
| F1-59-1A   | 58.35        | LPh   | Ox.     | 50          | п.а.         |
| F1-66-1A   | 65.92        | LPh   | Ox,     | 4           | n.a.         |
| F1-67-1A-E | 66.27        | LPh   | Red.    | 7           | n.a.         |
| F1-68-1A   | 67.08        | LPh   | Red.    | 10          | n.a.         |
| F1-74-1A   | 73.70        | LPh   | Red.    | b.d.        | 0.74         |
| F1-91-1A   | 90.80        | PlcPh | Red.    | 7           | n.a.         |
| F1-101-1A  | 100.32       | LPh   | Red.    | n.a.        | 1.4          |
| F1-105-1A  | 104.82       | VBr   | Red.    | b.d.        | n.a.         |
| F1-119-1A  | 108.92       | LPh   | Red.    | 7           | n.a.         |
| F1-122-1A  | 121.75       | LPh   | Red.    | n.a.        | 1.4          |
| F1-126-1A  | 125.35       | LPh   | Red.    | 17          | <b>n.a</b> . |

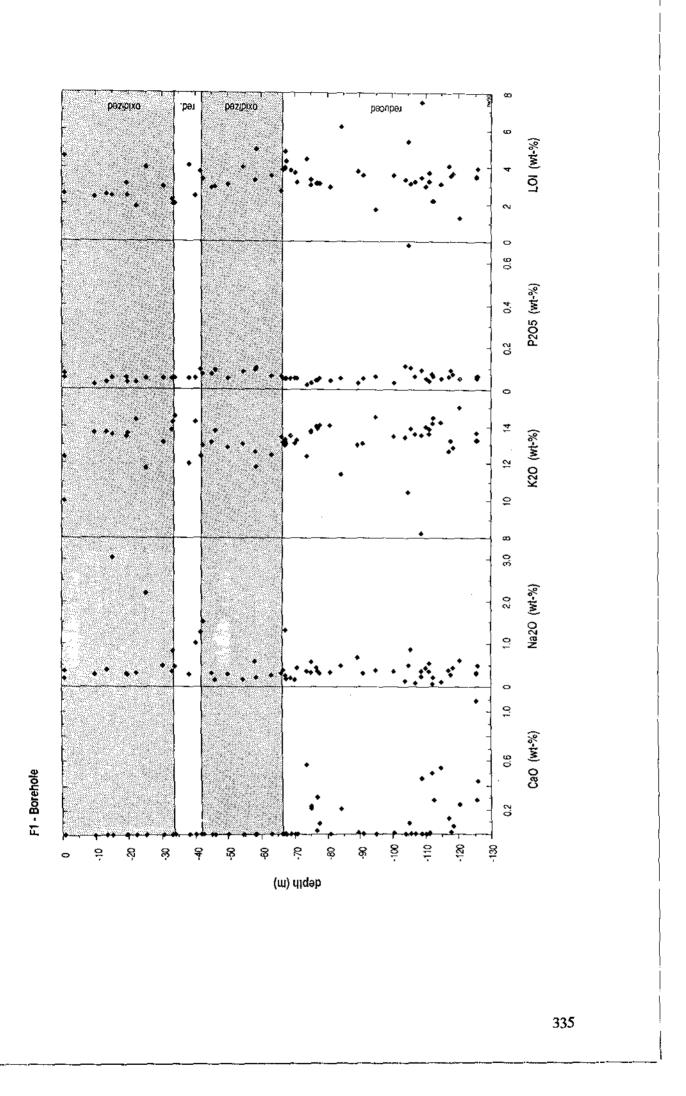
Borehole F1: As and Se-analyses.

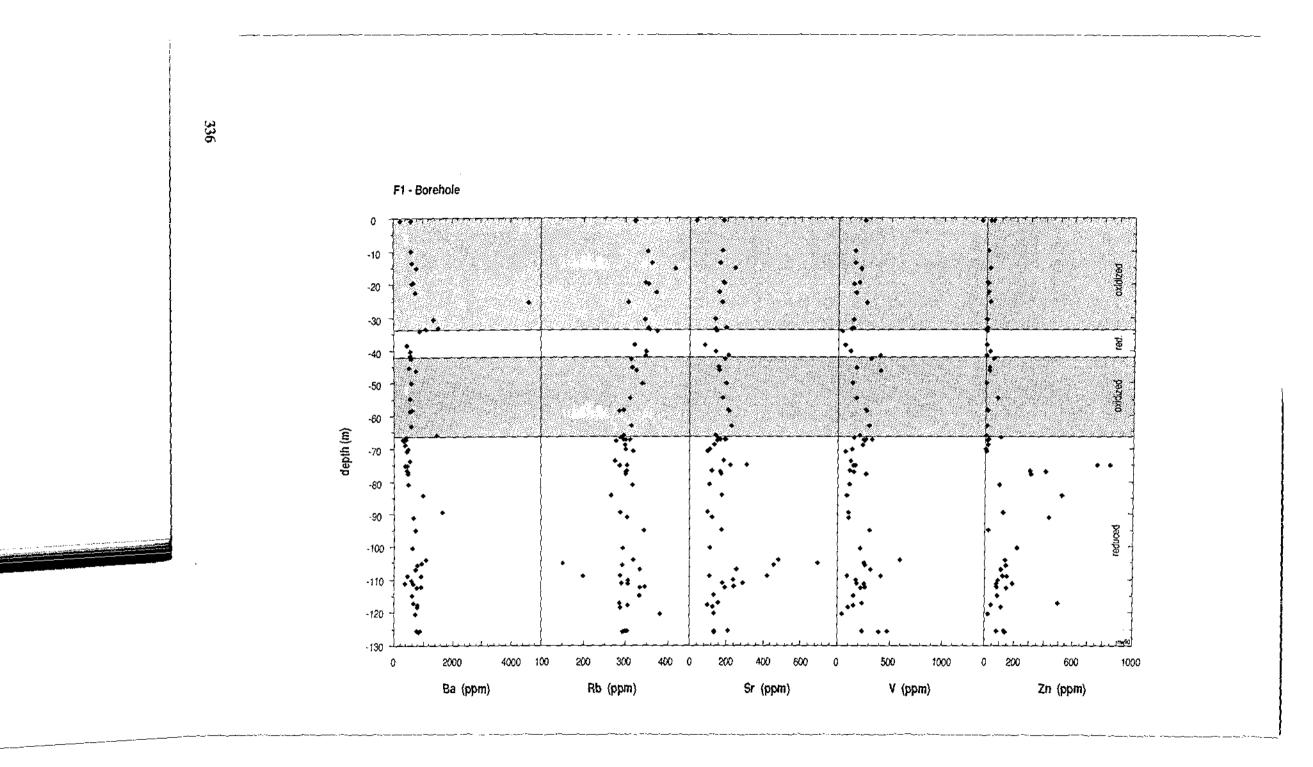
As: manual XRF-data (detection limit 1 ppm).

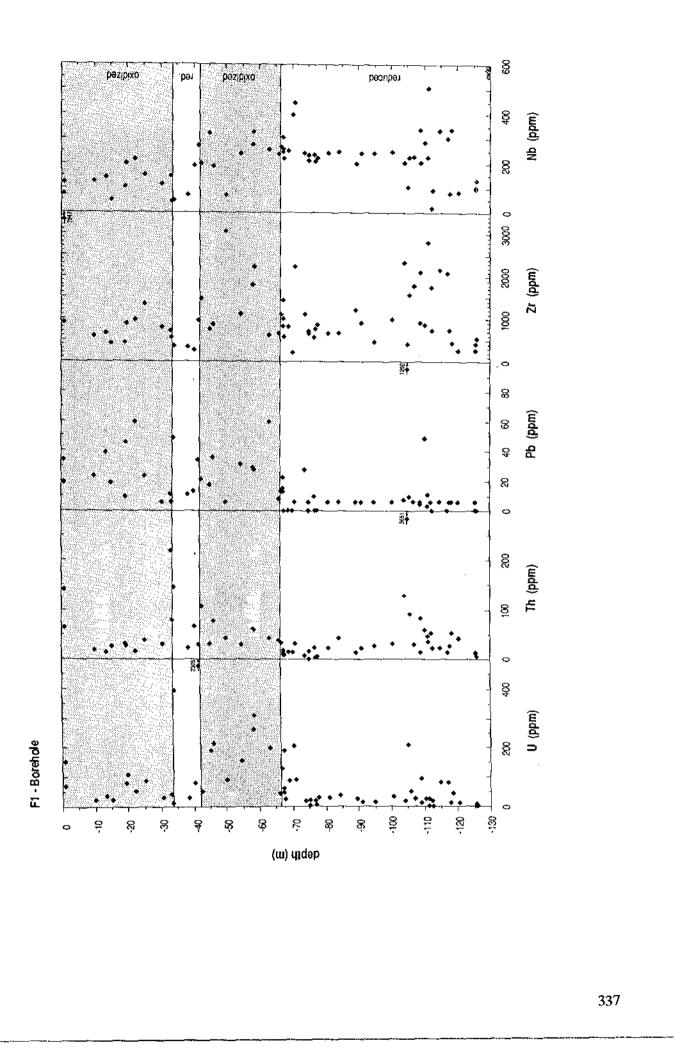
Se: neutron activation data.

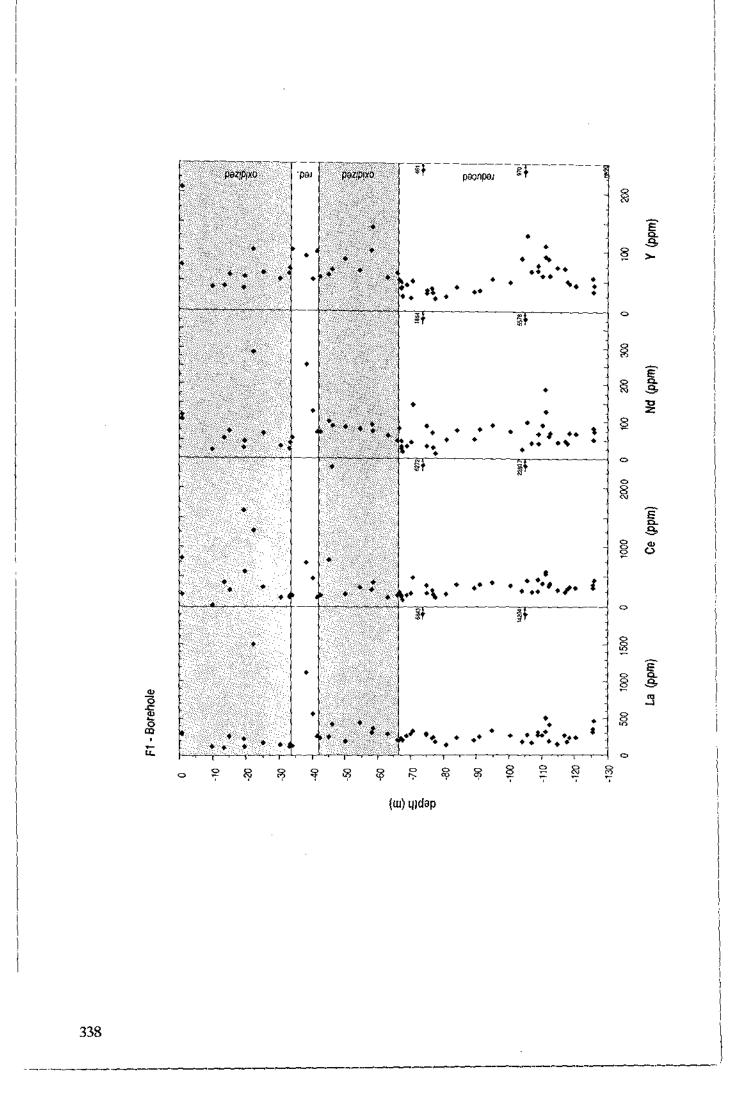
n.a. = not analysed; b.d. = below detection.











## **Borehole F3**

## Osamu Utsumi mine, ore body E

| Mine coordinates:   | 9-1NH47                                  |
|---------------------|------------------------------------------|
| Altitude:           | 1320 m above sea level                   |
| Depth of borehole:  | 80 m                                     |
| Inclination:        | 55° to the horizontal plane              |
| Drilling equipment: | Rotary coring system with water flushing |
| Core diameter:      | 0.0 – 27.45 m : 63.5 mm                  |
|                     | 27.65 – 80.0 m : 47.6 mm                 |

| Sample<br>Depth (m)           |        | 2-1A<br>1.25      | 10-1A<br>9.45 | 20-1B<br>19.75   | 21-1B<br>20.80   | 23-1B<br>22.38  | 28-1A<br>27.23  | 36-1A<br>35.18   | 43-1A<br>41.98        | 46-1B<br>45.84  | 48-1A<br>47.27   | 49-1A<br>48.60 | 53-1A<br>52.51          | 59-1A<br>58.49 | 64-1A<br>63.85 | 69-1A<br>68.50   |
|-------------------------------|--------|-------------------|---------------|------------------|------------------|-----------------|-----------------|------------------|-----------------------|-----------------|------------------|----------------|-------------------------|----------------|----------------|------------------|
| Rock type                     |        | VLPh<br>Red/a, b. | VLPh<br>Red.  | PicCpxPh<br>Red. | PlcCpxPh<br>Red. | PicCpxPh<br>Red | PicCpxPh<br>Red | PlcCpxPh<br>Red. | PlcCpxPh<br>Red/a, b. | PlcCpxPh<br>Red | PlcCpxPh<br>Red. |                | PlcCpxPh<br>, Red/b, vm |                |                | PlcCpxPl<br>Red. |
| SiO <sub>2</sub>              |        | 53.75             | 56.00         | 54,74            | 54.74            | 55.14           | 55.58           | 57.29            | 54.95                 | 56.64           | 56.76            | 55.58          | 55.32                   | 53.59          | \$5.62         | 56.32            |
| TiO2                          |        | 0.47              | 0.61          | 0.45             | 0.41             | 0.39            | 0.36            | 0.43             | 0.41                  | 0.44            | 0.40             | 0.39           | 0.38                    | 0.43           | 0.40           | 0.40             |
| Al <sub>2</sub> Ō3            |        | 21.65             | 21.48         | 22.01            | 21.84            | 21.56           | 21.33           | 23.23            | 22.76                 | 23.19           | 22.83            | 22.01          | 21.44                   | 21.97          | 22.16          | 21.62            |
| Fetot                         |        | 4.22              | 3.02          | 3.39             | 3.56             | 3.25            | 2.67            | 1.21             | 2.77                  | 1.34            | 1.05             | 3.22           | 2.97                    | 3.22           | 2.24           | 2.41             |
| MnO                           |        | 0.00              | 0.00          | 0.00             | 0.00             | 0.00            | 0.00            | 0.00             | 0.00                  | 0.00            | 0.00             | 0.00           | 0.00                    | 0.00           | 0.00           | 0.00             |
| MgO                           |        | 0.11              | 0.16          | 0.20             | 0.17             | 0.11            | 0.22            | 0.17             | 0.12                  | 0.16            | 0.11             | 0.20           | 0.15                    | 0.14           | 0.11           | 0.11             |
| CaO                           |        | 0.07              | 0.10          | 0.07             | 0.07             | 0.04            | 0.07            | 0.08             | 0.06                  | 0.07            | 0.04             | 0.07           | 0.05                    | 0.10           | 0.05           | 0.05             |
| Na <sub>2</sub> O             |        | 0.83              | 1.62          | 0.90             | 1.22             | 0.95            | 0.88            | 1.05             | 0.80                  | 0.99            | 0.77             | 1.62           | 0.89                    | 1.22           | 1.05           | 1.13             |
| K <sub>2</sub> O              |        | 11.55             | 13.16         | 13_50            | 13.21            | 13.16           | 13.40           | 13.56            | 12.74                 | 13.72           | 13.43            | 13.41          | 13.49                   | 11.87          | 13.38          | 13.59            |
| P <sub>2</sub> O <sub>5</sub> |        | 0.14              | 0.14          | 0.09             | 0.09             | 0.08            | 0.30            | 0.07             | 0.10                  | 0.06            | 0.06             | 0.08           | 0.21                    | 0.36           | 0.11           | 0.08             |
| H <sub>2</sub> O              |        | 5,05              | 3.47          | 3.03             | 3.16             | 3.18            | 2.96            | 2.23             | 3.42                  | 1.86            | 2.23             | 2.61           | 2.83                    | 4.22           | 2.58           | 2.51             |
| CO2                           |        | 0.33              | 0.33          | 0.19             | 0.44             | 0.38            | 0.27            | 0.10             | 0.32                  | 0.16            | 0.12             | 0.24           | 0.26                    | 0.26           | 0.23           | 0.24             |
| Total                         | (wt.%) | 98,17             | 100.09        | 98.57            | 98.91            | 98.24           | 98.04           | 99.42            | 98.45                 | 98.63           | 97.80            | 99.43          | 97,99                   | 97.38          | 97.93          | 98.46            |
| F                             | (ppm)  | 1706              | 1495          | 1735             | 1671             | 1631            | 1597            | 1354             | 1302                  | 1478            | 1146             | 1369           | 1578                    | 1830           | 1271           | 1312             |
| Ba                            |        | 444               | 357           | 741              | 661              | 704             | 1941            | 692              | 965                   | 640             | 1215             | 773            | 1346                    | 2072           | 847            | 779              |
| Rb                            |        | 235               | 280           | 303              | 277              | 264             | 278             | 308              | 268                   | 322             | 301              | 286            | 285                     | 249            | 282            | 315              |
| Sr                            |        | 307               | 531           | 435              | 508              | 436             | 704             | 617              | 456                   | 675             | 559              | 481            | 795                     | 842            | 622            | 619              |
| РЬ                            |        | 134               | 62            | 96               | 136              | 19              | 69              | 39               | 20                    | 16              | 30               | 401            | 38                      | 385            | 41             | 11               |
| Th                            |        | 90                | 44            | 23               | 41               | 45              | 47              | 61               | 158                   | 41              | 76               | 40             | 18                      | 113            | 38             | 50               |
| U                             |        | 81                | 50            | 111              | 58               | 36              | 120             | 17               | b.d.                  | b.d.            | b.d.             | 25             | 169                     | 116            | 26             | 30               |
| Nb                            |        | 326               | 296           | 246              | 201              | 198             | 207             | 238              | 223                   | 237             | 212              | 190            | 228                     | 248            | 201            | 228              |
| La .                          |        | 1551              | 617           | 556              | 572              | 622             | 511             | 273              | 292                   | 199             | 273              | 275            | 305                     | 858            | 399            | 220              |
| Ce                            |        | 1626              | 546           | 590              | 576              | 643             | 539             | 265              | 240                   | 189             | 269              | 299            | 303                     | 907            | 382            | 158              |
| Nd                            |        | 366               | 119<br>85     | 126<br>132       | 139<br>148       | 137<br>117      | 115<br>183      | 43               | 52                    | 30              | 60               | 53             | 65                      | 162            | 70             | b.d.             |
| Y<br>7-                       |        | 125<br>1090       | 643           | 1788             | 146              | 988             | 2914            | 83<br>883        | 95<br>(77)            | 102             | 93               | 67             | 84                      | 119            | 78             | 60               |
| Zr<br>V                       |        | 1090              | 175           | 1700             | 143              | 132             |                 | 351              | 679<br>771            | 1009            | 1124             | 1266           | 2782                    | 1949           | 772            | 929              |
| Čr                            |        | 120               | b.d.          | 179<br>b.đ.      | b.d.             | 1.52<br>b.d.    | 181<br>b.d.     | b.d.             | 773<br>b.d.           | 147<br>b.d.     | 233              | 203<br>b.d.    | 225                     | 172            | 315            | 283              |
|                               |        |                   |               |                  |                  |                 |                 |                  |                       |                 | b.d.             | -              | b.d.                    | b.d.           | b.d.           | b.d.             |
| Ni<br>Co                      |        | b.đ.<br>4         | b.d.<br>4     | b.đ.<br>5        | b.d.<br>4        | b.d.<br>b.d.    | b.d.<br>b.d.    | b.d.<br>S        | b.d.<br>4             | b.d.<br>7       | b.đ.<br>b.d.     | b.đ.           | b.d.                    | b.d.           | b.đ.           | b.d.             |
| Cu Cu                         |        | 4<br>b.d.         | 5.đ.          | b.d.             | 4<br>b.d.        | b.d,<br>b.d,    | b.đ.            |                  | -                     | •               |                  | 4              | 4                       | b.d.           | b.d.           | b.d.             |
| Za                            |        | 371               | 185           | 172              | 285              | 299             | 279             | b.đ.<br>108      | b.d.<br>298           | b,đ.            | b.d.<br>156      | b.d.           | b.đ.                    | b.d.           | b.d.           | b.d.             |
| La<br>Hí                      |        | 13                | 105           | 24               | 205              | 299             | 38              | 11               | 298<br>4              | 97<br>12        |                  | 338            | 307                     | 472            | 342            | 239              |
| Sc                            |        | 15                | 5             | 8                | 7                | . 7             | 5               | 5                | <b>\$</b>             | 5               | 14<br>5          | 13             | 34                      | 26             | 6              | 8                |
| s                             |        | 12480             | 8498          | 13969            | 9502             | 8621            | 7186            | 1011             | 7968                  | 504             | 1406             | 6<br>7267      | 5                       | 8              | 6              | 5                |
|                               |        | 12700             |               | 13/0/            |                  |                 | /100            | 1011             | 7700                  |                 | 1400             | 7367           | 8747                    | 11011          | 5193           | <b>593</b> 7     |

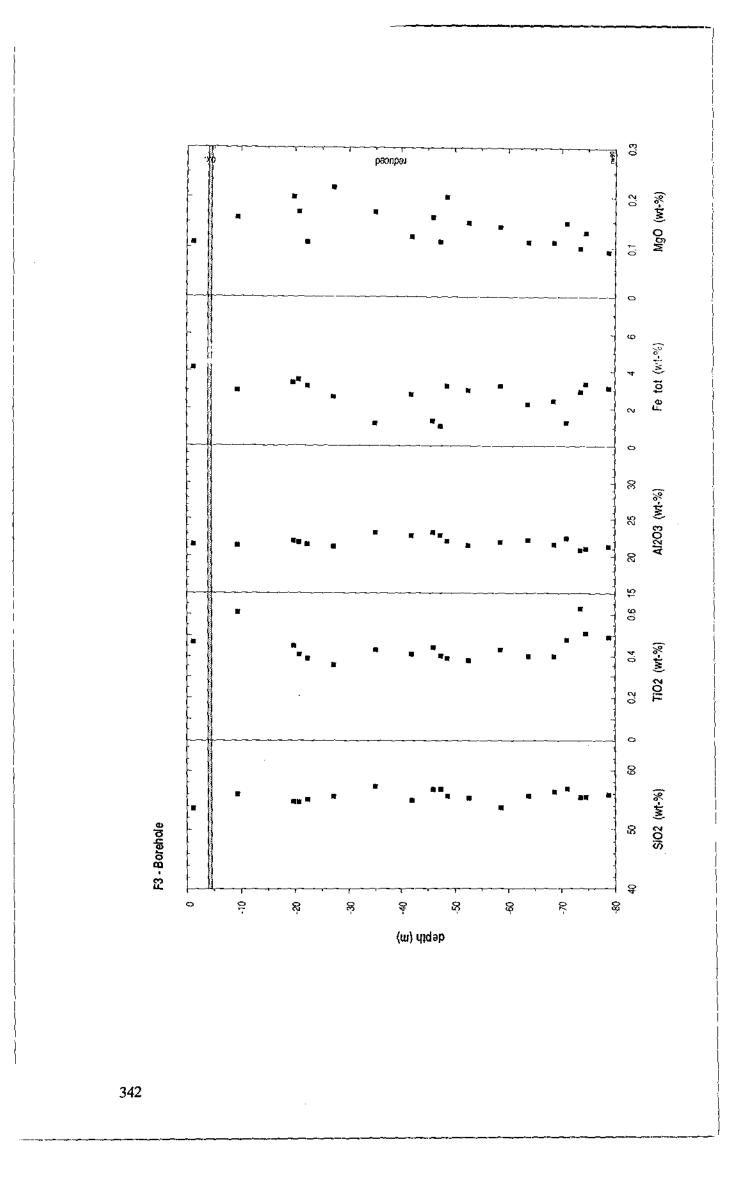
#### Borebole F3: Major and trace element analyses.

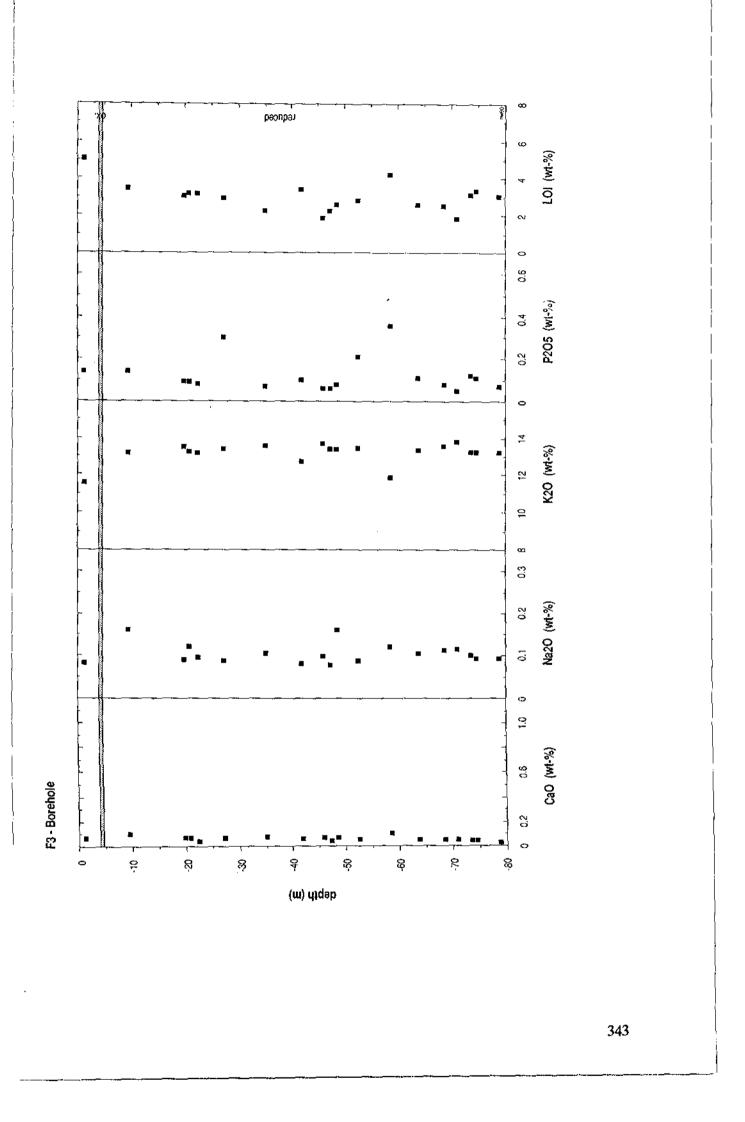
XRF-data; n.a. = not analysed, b.d.  $\approx$  below detection.

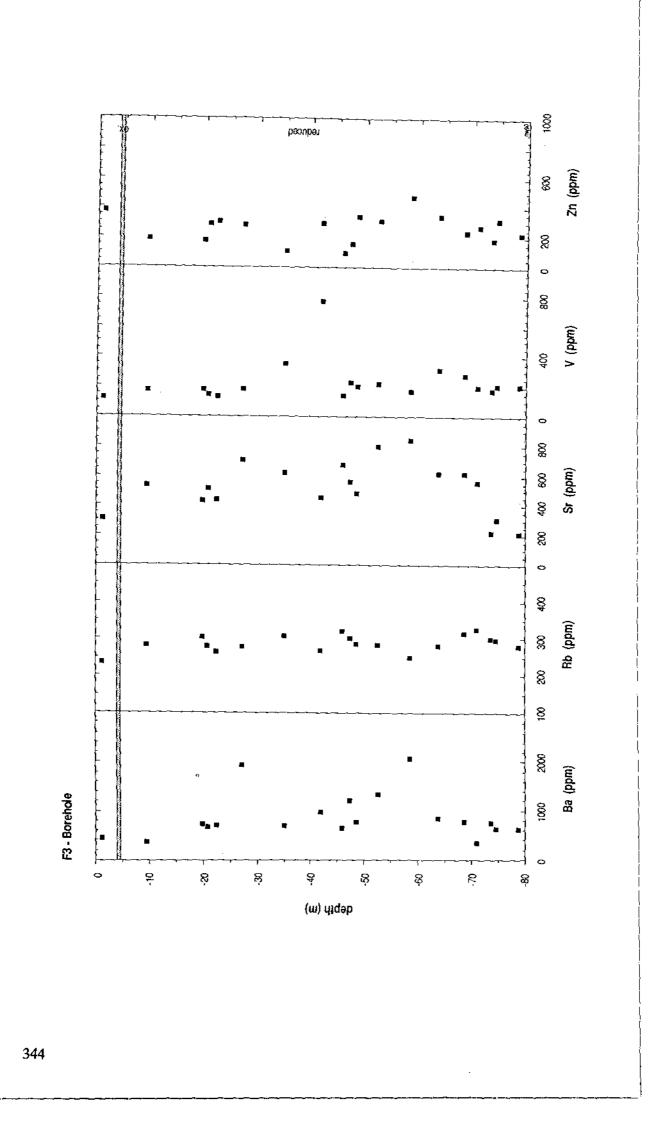
| Sample<br>Depth (m)            |           | 72-1A<br>71.07 | 74-1 <b>B</b><br>73.62 | 75-1A<br>74.66 | 79-1A<br>78.75 |
|--------------------------------|-----------|----------------|------------------------|----------------|----------------|
| Rock type                      | <b></b> . | PicPh          | PicPh                  | PicPh          | PlcPh          |
|                                |           | Red/f.         | Red.                   | Red.           | Red.           |
| SiO <sub>2</sub>               |           | 56.83          | 55.47                  | 55.41          | 55.87          |
| TīO <sub>2</sub>               |           | 0.48           | 0.63                   | 0.51           | 0.49           |
| Al <sub>2</sub> Õ <sub>3</sub> |           | 22.46          | 20.84                  | 21.10          | 21.35          |
| Fetot                          |           | 1.26           | 2.91                   | 3.31           | 3.09           |
| MnO                            |           | 0.00           | 0.00                   | 0.00           | 0.00           |
| MgO                            |           | 0.15           | 0.10                   | 0.13           | 0.09           |
| CaŎ                            |           | 0.05           | 0.04                   | 0.04           | 0.03           |
| Na <sub>2</sub> O              |           | 1.15           | 1.01                   | 0.93           | 0.92           |
| K₂Õ                            |           | 13.84          | 13.23                  | 13.22          | 13.24          |
| ₽ <sub>2</sub> O <sub>5</sub>  |           | 0.05           | 0.12                   | 0.11           | 0.07           |
| H <sub>2</sub> Ó               |           | 1.83           | 3.09                   | 3.34           | 3.05           |
| CÕ₂                            |           | 0.09           | 0.24                   | 0.27           | 0.23           |
| Total                          | (wt.%)    | 98.19          | 97.68                  | 98.37          | 98.43          |
|                                |           | -              |                        |                |                |
| F                              | (ppm)     | 1487           | 1280                   | 1332           | 1229           |
| Ba                             |           | 354            | 752                    | 630            | 627            |
| Rb                             |           | 327            | 302                    | 299            | 280            |
| Sr                             |           | 559            | 222                    | 307            | 214            |
| Pb                             |           | 15             | 60                     | 28             | 40             |
| Th                             |           | 55             | 103                    | 41             | 66             |
| U                              |           | 43             | 77                     | 64             | 17             |
| Nb                             |           | 247            | 250                    | 266            | 249            |
| La                             |           | 276            | 549                    | 354            | 220            |
| Ce                             |           | 271            | 561                    | 324            | 190            |
| Nd                             |           | 51             | 114                    | 59<br>87       | 37             |
| Y                              |           | 71             | 101                    | 87             | 49             |
| Zr                             |           | 1449           | 2011                   | 1650           | 1159           |
| V<br>C-                        |           | 205            | 180<br>b.d             | 2 <u>1</u> 2   | 211            |
| Cr                             |           | b.d.           | b.d.                   | b.d.           | b.d.           |
| Ni                             |           | b.d.           | b.d.                   | b.d.           | b.d.           |
| 60                             |           | 5              | b.d.                   | b.d.           | b.đ.           |
| Cu                             |           | b.đ.           | b.d.                   | b.đ.           | b.d.           |
| Zn                             |           | 274            | 189                    | 320            | 223            |
| Hf                             |           | 21             | 27                     | 22             | 11             |
| Sc                             |           | 6              | 6                      | 6              | 5              |
| s                              |           | 863            | 7988                   | 8904           | 7889           |

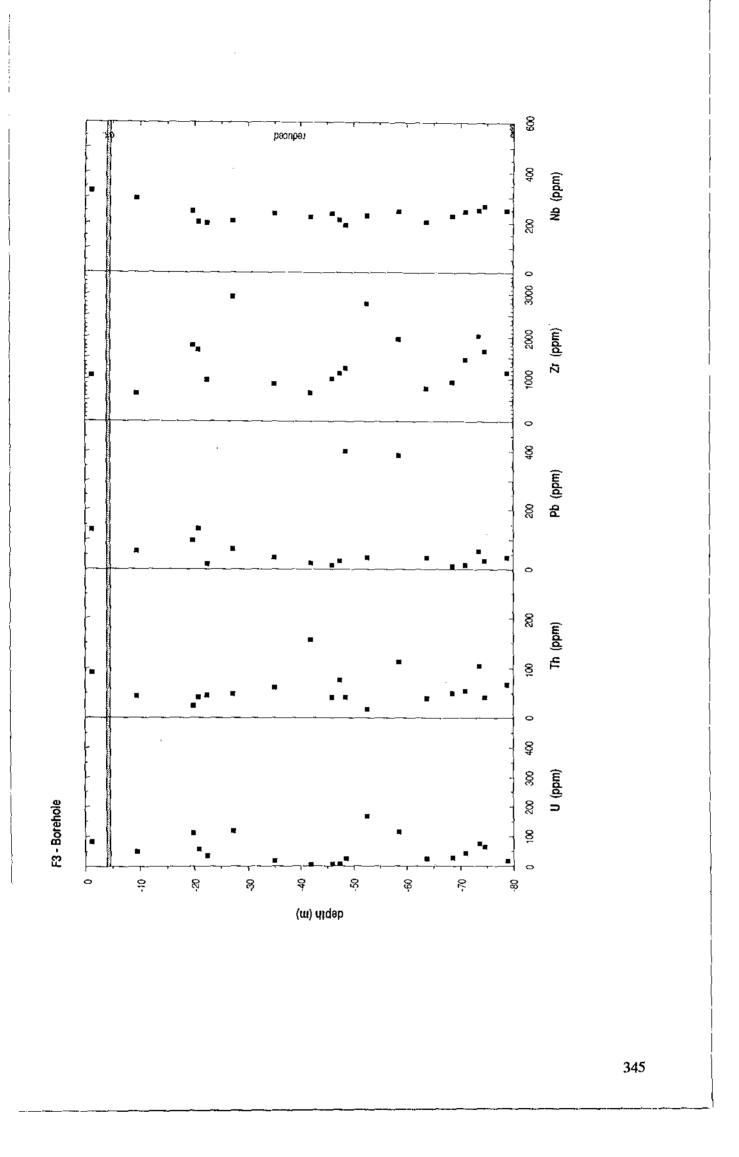
Borehole F3: Major and trace element analyses (contd.).

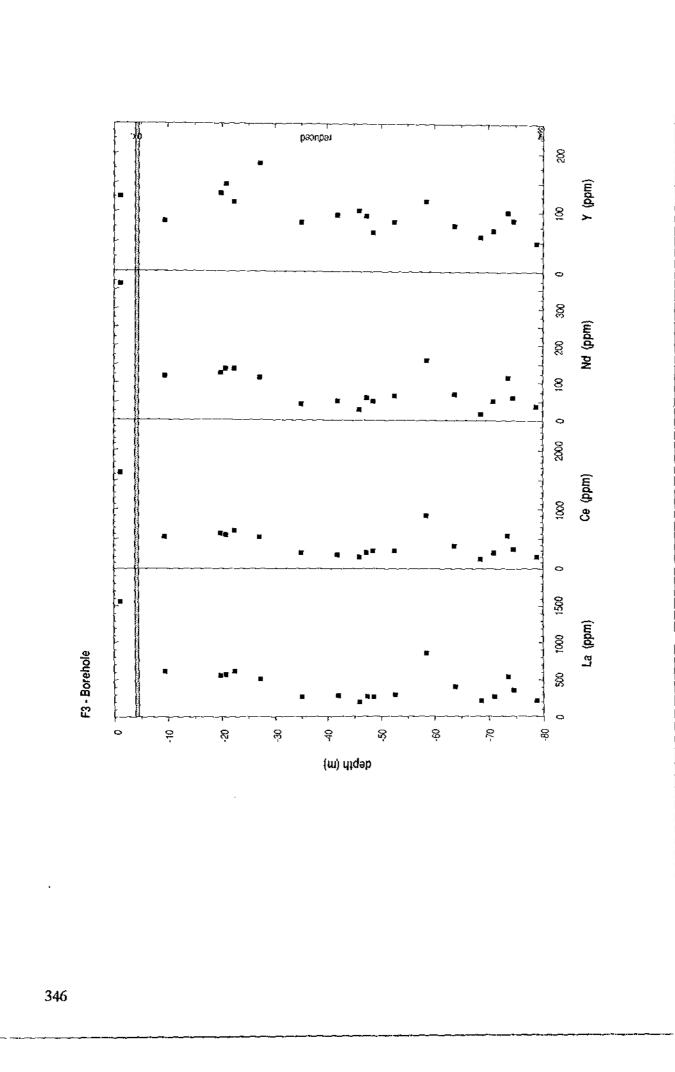
XRF-data; n.a. = not analysed, b.d. = below detection.











### **Borehole F4**

## Osamu Utsumi mine, ore body B

Mine coordinates:8-1UK11Altitude:1332 m above sea levelDepth of borehole:414.76 mInclination:55° to the horizontal planeDrilling equipment:Rotary coring system with water flushingCore diameter:0.0 – 100.22 m : 63.5 mm100.22 – 414.76 m : 47.6 mm

| Borehole F4: Major and trace element analyses. |
|------------------------------------------------|
|------------------------------------------------|

| Sample<br>Depth (m)            |        | 19-1A<br>18.61 | 22-1A<br>21.1 | 39-1A<br>38.75  | 91-1B<br>90.05 | 107-1A<br>106.44 | 123-1A<br>122.71 | 129-1A<br>128.48 | 210-A<br>209.59  | 210-AB<br>209.59   | 210-A2<br>209.59 | 210-A3<br>209_59 | 212-A1<br>212.7 | 212-A2<br>212.7 | 243-A1<br>243.3 | 243-A2<br>243.3 |
|--------------------------------|--------|----------------|---------------|-----------------|----------------|------------------|------------------|------------------|------------------|--------------------|------------------|------------------|-----------------|-----------------|-----------------|-----------------|
| Rock type                      |        | LPh<br>Ox/a.   | NeS<br>Ox/a.  | PicPh<br>Ox/a - | NeS<br>Red/b.  | NeS<br>Red/a, b. | NeS<br>Red/vm.   | LPh<br>Red/b, vm | LPh<br>Red/b, vm | LPh<br>. Red/b, vm | VBr<br>, Red/m . | LPh<br>Red/b, vi | VBr<br>n,Red/m, | VBr<br>Red/m.   | VBr<br>Red/m    | VBr<br>Red/m    |
| SiO <sub>2</sub>               |        | 53.04          | 53.45         | 54.33           | 52.60          | 54.16            | 55.18            | 52.48            | 54.44            | 53.66              | 52.4             | 52.61            | 55.06           | 54.47           | 55.08           | 49.23           |
| TiO <sub>2</sub>               |        | 0.65           | 0.70          | 0.99            | 0.56           | 0.50             | 0.44             | 0.41             | 0.45             | 0.52               | 0.48             | 0.33             | 0.38            | 0.52            | 0.51            | 0.35            |
| Al <sub>2</sub> Ō <sub>3</sub> |        | 25.22          | 24.88         | 23.75           | 22.49          | 23.07            | 20.11            | 18.64            | 20.85            | 20.63              | 21.91            | 20.63            | 22.08           | 21.18           | 21.82           | 17.83           |
|                                |        | 2.79           | 2.41          | 2.57            | 3.16           | 2.99             | 3.57             | 3.89             | 5.09             | 4.61               | 3.32             | 5.99             | 3.74            | 3.26            | 2.72            | 7.39            |
| Fe <sub>tot</sub><br>MnO       |        | 0,00           | 0.17          | 0.02            | 0.00           | 0.16             | 0.40             | 0.91             | 0.01             | 0.01               | 0.01             | 0.01             | 0.01            | 0.02            | 0.02            | 0.03            |
| MgO                            |        | 0.16           | 0.12          | 0.12            | 0.17           | 0.19             | 0.10             | 0.15             | 0.16             | 0.17               | 0,19             | 0.13             | 0.17            | 0.19            | 0.19            | 0.12            |
| CaO                            |        | 0.04           | 0.02          | 0.02            | 1.63           | 1.32             | 1.19             | 2.49             | 0.11             | 0.13               | 0.22             | 0.77             | 0.51            | 0.39            | 0.14            | 0.3             |
| Na <sub>2</sub> O              |        | 1.04           | 0.83          | 0.74            | 0.80           | 1.90             | 0.55             | 0.53             | 0.01             | 0.01               | 0.01             | 0.01             | 0.01            | 0.01            | 0.01            | 0.01            |
| K <sub>2</sub> O               |        | 11.64          | 11.96         | 12.48           | 12.77          | 9.46             | 13.27            | 12.24            | 13.12            | 12.55              | 12.12            | 12.48            | 12.96           | 12.55           | 12.9            | 11.24           |
| P2O5                           |        | 0.17           | 0.13          | 0.14            | 0.09           | 0.11             | 0.05             | 0.18             | 0.27             | 0.31               | 0.55             | 0.27             | 0.26            | 0.58            | 0.35            | 0.56            |
| H <sub>2</sub> O               |        | 3.79           | 3.54          | 2.92            | 3.90           | 4.07             | 2.53             | 3.68             | 4.77             | 5.1                | 5.05             | 6.3              | 4.59            | 4.39            | 3.98            | 7               |
| CO <sub>2</sub>                |        | 0.12           | 0.15          | 0.19            | 0.19           | 0.44             | 0.69             | 1.42             | n.a.             | п.а.               | n,a.             | n.a.             | n.a.            | n.a.            | <u>n.a.</u>     | n.a.            |
| Total                          | (wt.%) | 98.66          | 98-36         | 98.27           | 98.36          | 98.37            | 98.08            | 97.02            | 99.28            | 97.7               | 96.26            | 99.53            | 99.77           | 97.56           | 97.72           | 94.06           |
| F                              | (ppm)  | 1820           | 1699          | 1544            | 8101           | 5946             | 6989             | 11579            | п.გ.             | n.a.               | п.а.             | A.a.             | n.a.            | л.а.            | n.a.            | n.e.            |
| Ba                             |        | 679            | 815           | 1312            | 787            | 677              | 780              | 444              | 655              | 446                | 291              | 780              | 651             | 437             | 437             | 311             |
| Rb                             |        | 268            | 282           | 280             | 315            | 239              | 289              | 248              | 300              | 278                | 274              | 283              | 291             | 310             | 303             | 285             |
| Sr                             |        | 123            | 144           | 100             | 335            | 387              | 176              | 577              | 454              | 415                | 726              | 561              | 449             | 707             | 1482            | 1372            |
| Рб                             |        | 39             | 313           | 43              | 5              | 51               | 11               | 59               | 87               | 68                 | 363              | 59               | 63              | 186             | 62              | 170             |
| Th                             |        | 51             | 94            | 62              | 28             | 17               | 17               | 62               | 72               | 19                 | 121              | 94               | 97              | 244             | 54              | 84              |
| U                              |        | 107            | 118           | 101             | 43             | 864              | 78               | 184              | 1480             | 1509               | 2225             | 1714             | 899             | 4212            | 1771            | 5057            |
| Nb                             |        | 264            | 264           | 299             | 215            | 276              | 148              | 232              | 241              | 262                | 293              | 183              | 178             | 458             | 379             | 498             |
| La                             |        | 1836           | 1230          | 634             | 479            | 395              | 186              | 1641             | 715              | 876                | 1328             | 674              | 726             | 1422            | 280             | 514             |
| Ce                             |        | 1459           | 1658          | 659             | 538            | 396              | 189              | 2253             | 829              | 1030               | 1568             | 743              | 835             | 1785            | 376             | 631             |
| Nd                             |        | 448            | 266           | 142             | 108            | 70               | 35               | 441              | 212              | 285                | 439              | 185              | 208             | 488             | 104             | 170             |
| Y                              |        | 83             | 147           | 120             | 35             | 32               | 62               | 105              | 159              | 247                | 246              | 125              | 120             | 238             | 91              | 139             |
| Zr                             |        | 616            | 1072          | 1167            | 645            | 383              | 2082             | 4529             |                  | 10574              | 9715             | 2132             | 2779            | 7449            | 15242           | 19997           |
| V                              |        | 268            | 404           | 418             | 345            | 336              | 192              | 146              | 260              | 250                | 400              | 228              | 337             | 331             | 231             | 129             |
| Cr                             |        | b.d.           | b.d.          | b.d.            | b.d.           | b. <b>đ</b> .    | b.đ.             | 12               | 9                | 14                 | 18               | 13               | 11              | 16              | 8               | 21              |
| Ni                             |        | b.d.           | b.d.          | b.d.            | b.d.           | b.d.             | b.đ.             | bd.              | 98               | 235                | 595              | 303              | 50              | 158             | 34              | 117             |
| Co<br>Cu                       |        | 6              | 8             | 6               | 4              | 5                | 5                | 9                | 38               | 32                 | 570              | 33               | 15              | 27              | 29              | 23              |
| Cu<br>~                        |        | b.d.           | b.đ.          | b.đ.            | b.d.           | b.d.             | b.d.             | b.d.             | b.đ.             | b.d.               | b.d.             | b.d.             | b.d.            | b.d.            | b.d.            | b.d.            |
| Zn                             |        | 76             | 74            | 72              | 37             | <b>79</b>        | 256              | 68               | 1965             | 1850               | 2716             | 2261             | 1264            | 2699            | \$\$\$          | 2755            |
| Ga                             |        | n.a.           | n.a.          | n-a.            | п.а.           | п.а.             | n.a.             | n.a.             | 36               | 34                 | 45               | 33               | 42              | 43              | 43              | 34              |
| Hf                             |        | 5              | 10            | 9               | b.đ.           | b,d.             | 25               | 57               | 73               | 150                | 138              | 38               | 48              | 115             | 203             | 245             |
| Sc                             |        | 4              | 6             | 6               | 3              | b.d.             | 4                | 3                | n.a.             | n.a.               | n.a.             | п.а.             | п.а.            | n.a.            | <b>n.a</b> .    | n.a.            |
| s                              |        | 196            | 56            | b.d.            | 18134          | 5498             | 13441            | 22781            | 20611            | 21911              | 21658            | 27858            | 15870           | 15381           | 17203           | 34162           |

XRF-data; n.a. = not analysed, b.d. = below detection.

| Borehole F4: Major and trace element analyses (conto  | L). |
|-------------------------------------------------------|-----|
| DOIEDING 14. Major and flace of mont analyses (volice | ~   |

| Sample<br>Depth (m)                 |        | 243-A3<br>243.3 | 243-A4A<br>243-3 | 243-A4B<br>243.3 | 243-A5<br>243.5 | 243-A6<br>243.5 | 252-A1<br>252.7 | 252-A2<br>252.7 | 252-A3<br>252.7 | 252-A4<br>252.8 | 252-A5<br>252.8 | 252-A6<br>252.8 | 252-A7<br>252.8 | 265-1A-B<br>264,35 | 383-A<br>382.55 | 386-A<br>385-52 |
|-------------------------------------|--------|-----------------|------------------|------------------|-----------------|-----------------|-----------------|-----------------|-----------------|-----------------|-----------------|-----------------|-----------------|--------------------|-----------------|-----------------|
| Rock type                           |        | VBr<br>Red/m.   | VBr<br>Red/m.    | VBr<br>Red/m_    | NeS<br>Red/m.   | NeS<br>Red/m.   | NeS<br>Red/vm.  | NeS<br>Red/vna. | NeS<br>Red/vm.  | VBr<br>Red/m.   | VBr<br>Red/m.   | VBr<br>Red/m,   | VBr<br>Red/m,   | NeS<br>Red/m.      | VBr<br>Red/m.   | VBr<br>Red/m,   |
| SiO <sub>2</sub>                    |        | 52.31           | 54.94            | 56.99            | 59.3            | 60.02           | \$3.77          | 54.21           | 55.11           | 52.53           | 54.37           | 54.02           | 51.36           | 50.45              | 44,9            | 48.62           |
| TiO <sub>2</sub>                    |        | 0.48            | 0.47             | 0.34             | 0.2             | 0.14            | 0.81            | 0.76            | 0.81            | 0.56            | 0.53            | 0.75            | 0.55            | 0.49               | 0.35            | 2.86            |
| Al <sub>2</sub> Ô <sub>3</sub>      |        | 21.03           | 20.32            | 19.14            | 19.12           | 19.75           | 23.8            | 23.39           | 23.08           | 20.55           | 16.62           | 16.91           | 15.42           | 22.98              | 13.86           | 14.78           |
| Fe                                  |        | 3.52            | 2.46             | 2.19             | 1.75            | 1.57            | 3.19            | 3.05            | 2.42            | 2.35            | 5.22            | 4.02            | 3.94            | 4.32               | 17.24           | 13.63           |
| Fe <sub>tot</sub><br>MnO            |        | 0.02            | 0.03             | 0.03             | 0.03            | 0.02            | 0.01            | 0.01            | 0.01            | 0.02            | 0.02            | 0.03            | 0.04            | 0.07               | 0.02            | 0.01            |
| MgO                                 |        | 0.17            | 0.12             | 0.1              | 0.1             | 0.12            | 0.17            | 0.16            | 0.12            | 0.1             | 0.1             | 0.1             | 0.1             | 0.34               | 0.1             | 0.1             |
| CaO                                 |        | 0.28            | 0.22             | 0.22             | 0.22            | 0.26            | 0.63            | 1.13            | 0.4             | 0.2             | 0.08            | 0.11            | 0.12            | 0.60               | 0.23            | 0.26            |
| Na <sub>2</sub> O                   |        | 0.01            | 0.01             | 0.01             | 0.01            | 0.01            | 0.01            | 0.01            | 0.01            | 0.01            | 0.01            | 0.01            | 0.01            | 0.62               | 0.01            | 0.01            |
| K <sub>2</sub> O                    |        | 12.17           | 12.48            | 13.09            | 13.93           | 14.36           | 12.18           | 12.3            | 12.12           | 10.54           | 11.93           | 11.06           | 9.74            | 11.30              | 11.39           | 12              |
| $P_2O_5$                            |        | 0.6             | 0.49             | 0.56             | 0.36            | 0.25            | 0.24            | 0.21            | 0.43            | 1.06            | 0.29            | 0.39            | 0.43            | 0.32               | 0.16            | 0.09            |
| H_0                                 |        | 5.13            | 4.13             | 3.82             | 3.02            | 2.48            | 4.96            | 5.05            | 4.7             | 5.36            | 4.74            | 3.49            | 4.71            | 4.51               | 9.46            | 7,69            |
| H <sub>2</sub> O<br>CO <sub>2</sub> |        | n.a.            | n.a.             | n.a.             | n.a.            | n.a.            | n.a.            | n.a.            | п.а.            | n.a.            | ຄ.a             | п.а.            | n.a.            | n.a.               | n.a.            | <u>n.a.</u>     |
| Total                               | (wt.%) | 95.72           | 95.67            | 96.49            | 98.04           | 98.98           | 99.77           | 100.28          | 99.21           | 93.28           | 93.91           | 90.89           | 86.42           | 96.22              | 97,72           | 100.05          |
| F                                   | (ppm)  | n.a.            | ŋ.a.             | n.a.             | п.а.            | n.a.            | ก.ล.            | п.а.            | n.a.            | n.a.            | n.a.            | ñ.a.            | n.a.            | 3665               | n.a.            | n.a.            |
| Ba                                  | ····   | 446             | 374              | 504              | 314             | 302             | 478             | 511             | 595             | 369             | 252             | 91              | 0               | 1135               | 1001            | 1194            |
| Rb                                  |        | 333             | 332              | 328              | 311             | 312             | 257             | 261             | 259             | 208             | 233             | 224             | 191             | 277                | 239             | 262             |
| Sr                                  |        | 1623            | 1406             | 1595             | 1286            | 1013            | 1140            | 1088            | 2001            | 3750            | 730             | 880             | 741             | 355                | 330             | 201             |
| Pb                                  |        | 109             | 86               | 84               | 59              | 52              | 70              | 61              | 113             | 306             | 676             | 434             | 254             | 43                 | 37              | 54              |
| Th                                  |        | 114             | 98               | 115              | 68              | 45              | 41              | 38              | 134             | 390             | 131             | 170             | 157             | 214                | 374             | 236             |
| Ŭ                                   |        | 5588            | 4749             | 4708             | <b>218</b> 1    | 1266            | 135             | 89              | 238             | 858             | 716             | 977             | 1183            | 281                | 7               | 23              |
| Nb                                  |        | 484             | 483              | 453              | 345             | 303             | 216             | 193             | 308             | 526             | 554             | 778             | 852             | 258                | 112             | 1116            |
| La                                  |        | 484             | 376              | 412              | 245             | 168             | 154             | 134             | 343             | 989             | 183             | 262             | 256             | 1396               | 295             | 186             |
| Ce                                  |        | 565             | 478              | 509              | 314             | 295             | 223             | 194             | 427             | 1097            | 323             | 438             | 490             | 1809               | 367             | 244             |
| Nd                                  |        | 165             | 133              | 144              | 82              | 80              | 48              | 42              | 100             | 284             | 100             | 139             | 171             | 312                | 110             | 53              |
| Y                                   |        | 150             | 135              | 148              | 117             | 94              | 67              | 56              | 118             | 363             | 234             | 325             | 384             | 320                | 146             | 111             |
| Zr                                  |        | 17486           | 19297            | 19168            | 14268           | 13671           | 4429            | 3152            | 8649            | 24260           | 24853           | 32800           | 41857           | 4621               | 226             | 1781            |
| v                                   |        | 222             | 152              | 75               | 55              | 87              | 151             | 132             | 220             | 169             | 85              | 120             | 92              | 279                | 99              | 462             |
| Cr                                  |        | 14              | 14               | 15               | 11              | 10              | 6               | 6               | 8               | 16              | 14              | 15              | 16              | b.d.               | 16              | 18              |
| Ni                                  |        | 73              | 56               | 72               | 40              | 28              | 9               | 9               | 18              | 49              | 38              | 48              | 50              | b.d.               | 18              | 17              |
| Co                                  |        | 17              | 12               | 15               | 13              | 18              | 7               | 6               | 4               | 19              | 49              | 32              | 28              | 5                  | b.d.            | 9               |
| Cu                                  |        | 15              | 14               | 16               | b.d.            | b.d.            | b.d.            | b.d.            | b.d.            | 24              | Ь.d.            | 16              | 17              | b.d.               | b.d.            | b.d.            |
| Zn                                  |        | 627             | 998              | 751              | 479             | 378             | 391             | 475             | 175             | 64              | 1941            | 767             | 90              | 506                | 653             | 242             |
| Ga                                  |        | 42              | 34               | 24               | 30              | 40              | 43              | 40              | 41              | 31              | 23              | 21              | 18              |                    | 25              | 25              |
| Hf                                  |        | 232             | 260              | 254              | 189             | 182             | 70              | 54              | 128             | 385             | 337             | 478             | 653             | 63                 | 5               | 27              |
| Sc                                  |        | n.a.            | n.a.             | n.a.             | n.a.            | n.a.            | n.a.            | n.a.            | п.а.            | n.a.            | n.a.            | <b>д.а.</b>     | n.a.            | 5                  | ñ.a.            | n.a.            |
| s                                   |        | 14509           | 11787            | 12211            | 47983           | 46638           | 34625           | 41316           | 11145           | 11516           | 27360           | 20385           | 18307           | 21098              | 76425           | 54466           |

XRF-data; n.a. = not analysed, b.d. = below detection.

350

## Borehole F4: Major and trace element analyses (contd.).

| Sample<br>Depth (m)            |        | 394-A<br>394.51 | 413-1A-A<br>411.85 | 413-1A-B<br>412.15 | 413-1A-C<br>412.45 | 413-1A-D<br>412.75 | 413-1A-E<br>412.98 |
|--------------------------------|--------|-----------------|--------------------|--------------------|--------------------|--------------------|--------------------|
| Rock type                      |        | NeS             | NeS                | NeS                | NeS                | NeS                | NeS                |
| 20                             |        | Red/m.          | Red/f.             | Red/f.             | Red/f.             | Red/f.             | Red/f.             |
| SiO <sub>2</sub>               |        | 58.13           | 54.86              | 54.64              | 55.62              | 57.26              | 52.42              |
| TiO <sub>2</sub>               |        | 0.59            | 0.71               | 0.87               | 0.65               | 0.38               | 1.16               |
| Al <sub>2</sub> Õ <sub>3</sub> |        | 19.56           | 18.67              | 19.00              | 18,94              | 17,44              | 17.88              |
| Fetot                          |        | 3.73            | 4.35               | 4.21               | 4.11               | 4.22               | 6.78               |
| MnÖ                            |        | 0.01            | 1.12               | 0.99               | 0.42               | 0.11               | 1.25               |
| MgO                            |        | 0.11            | 0.15               | 0.14               | 0.17               | 0.09               | 0.11               |
| CảO                            |        | 0.49            | 0.27               | 0.21               | 0.42               | 0.49               | 0.15               |
| Na <sub>2</sub> O              |        | 0.01            | 0.68               | 0.67               | 0.57               | 0.63               | 0.50               |
| K <sub>2</sub> O               |        | 14.52           | 13.33              | 13.27              | 13.38              | 14.14              | 12.92              |
| P <sub>2</sub> O <sub>5</sub>  |        | 0.11            | 0.03               | 0.05               | 0.05               | 0.05               | 0.03               |
| H <sub>2</sub> O               |        | 3.17            | 2.04               | 2,21               | 2.92               | 2.62               | 2.79               |
| CO <sub>2</sub>                |        | n.a.            | 1,85               | 1.53               | 0,95               | 0.40               | 1.95               |
| Total                          | (wt.%) | 100.43          | 98.06              | 97.79              | 98.20              | 97.83              | 97.94              |
| <br>F                          | (      |                 | 2394               | 2174               | 2929               | 3320               | 2158               |
| г<br>Ba                        | (ppm)  | n.a.<br>445     | 670                | 685                | 619                | 596                |                    |
| Rb                             |        | 443<br>381      | 411                | 414                | 406                | 450                | 554<br>393         |
|                                |        |                 | 205                | 172                | 218                |                    |                    |
| Sr                             |        | \$15            | 203                | 172                |                    | 219                | 179                |
| Pb                             |        | 22              |                    |                    | 8                  | 13                 | 18                 |
| Th                             |        | 81              | 38                 | 38                 | 34                 | 44                 | 52                 |
| U                              |        | 110             | 56                 | 48                 | 38                 | 64                 | 65                 |
| Nb                             |        | 350             | 454                | 357                | 346                | 520                | 597                |
| La                             |        | 175             | 301                | 325                | 324                | 349                | 379                |
| Ce                             |        | 238             | 294                | 357                | 333                | 401                | 387                |
| Nd                             |        | 65              | 55                 | 73                 | 58                 | 72                 | 82                 |
| Y                              |        | 50              | 39                 | 36                 | 27                 | 32                 | 33                 |
| Zr                             |        | 1094            | 2432               | 1876               | 1223               | 1629               | 1515               |
| v                              |        | 157             | 98                 | 90                 | 81                 | 45                 | 111                |
| Cr                             |        | 6               | b.d.               | b.d.               | b.d.               | b.d.               | b.đ.               |
| Ni                             |        | 12              | b.d.               | b.d.               | b.d.               | b.đ.               | b.d.               |
| Co                             |        | 8               | 9                  | 8                  | 8                  | 5                  | 10                 |
| Cu                             |        | b.d.            | b.d.               | b.d.               | b.đ.               | b.đ.               | b.d.               |
| Zn                             |        | 1820            | 201                | 295                | 568                | 475                | 309                |
| Ga                             |        | 36              | <b>n.a</b> .       | n.a.               | п.а.               | n.a.               | n.a.               |
| Hſ                             |        | 20              | 31                 | 22                 | 10                 | 19                 | 19                 |
| Sc                             |        | n,a.            | 5                  | 5                  | 5                  | 4                  | 5                  |
|                                |        | 15258           | 9285               | 9523               | 12975              |                    | 15080              |

XRF-data; n.a.  $\approx$  not analysed, b.d. = below detection.

| Borehole F4: F4-353 Xenolith, major and trace elements. |  |
|---------------------------------------------------------|--|
|---------------------------------------------------------|--|

| Sample<br>Depth (m)            |        | Ns 1-11<br>353.40 | Ns 1-10<br>353.41 | Ns 1-9<br>353.42 | Ns 1-8<br>353.43 | Ns 1-7<br>353.44 | Ns 1-6<br>353.45 | Ns 1-5<br>353.46 | Ns 1-4<br>353.47 | Ns 1-3<br>353.48 | Ns 1-2<br>353.49 | Ns 1-1<br>353.50 | PH<br>353.52 |
|--------------------------------|--------|-------------------|-------------------|------------------|------------------|------------------|------------------|------------------|------------------|------------------|------------------|------------------|--------------|
| Rock type                      |        | NeS<br>Red.       | NeS<br>Red.       | NeS<br>Red.      | NeS<br>Red.      | NeS<br>Red.      | NeS<br>Red.      | NeS<br>Red.      | NeS<br>Red.      | NeS<br>Red.      | NeS<br>Red.      | NeS<br>Red.      | PhD<br>Red.  |
| SiO <sub>2</sub>               |        | \$\$.00           | 54.00             | 53 <i>.</i> 90   | 52.50            | 50.60            | 49.70            | 50.60            | 50.90            | 51.00            | 50.90            | 52.20            | 53.70        |
| Al <sub>2</sub> Ô <sub>3</sub> |        | 18.70             | 19.30             | 20.40            | 20.40            | 20.20            | 20.10            | 19.90            | 20.80            | 20.30            | 20.40            | 21.20            | 19,60        |
| TiÔ <sub>2</sub>               |        | 1.27              | 1.50              | 1.33             | 1.33             | 1.51             | 1.40             | 1.26             | 1.05             | 1.11             | 1.17             | 0.86             | 0.66         |
| Fe <sub>2</sub> Õ <sub>3</sub> |        | 4.60              | 4.45              | 3.89             | 4.82             | 6.30             | 6.38             | 6.28             | 5.39             | 5.61             | 5.58             | 4.76             | 5.07         |
| MnO                            |        | 0.98              | 0.96              | 0.82             | 0.87             | 1.38             | 1.52             | 1.70             | 1.39             | 1.51             | 1.40             | 1.13             | 0.73         |
| MgO                            |        | 0.18              | 0.20              | 0.22             | 0.25             | 0.29             | 0.28             | 0.28             | 0.29             | 0.28             | 0.29             | 0.25             | 0.21         |
| CaO                            |        | 0.03              | 0.04              | 0.04             | 0.06             | 0.11             | 0.11             | 0.13             | 0.11             | 0.12             | 0.12             | 0.14             | 0.17         |
| Na <sub>2</sub> O              |        | 0.17              | 0.08              | 0.10             | 0.07             | 0.11             | 0.12             | 0.08             | 0.11             | 0.10             | 0.11             | 0.14             | 0.12         |
| K2Ō                            |        | 14.10             | 13.80             | 13.90            | 13.10            | 12.80            | 12.60            | 12.90            | 12.80            | 13.10            | 12.90            | 13.50            | 13.70        |
| $P_2O_5$                       |        | 0.04              | 0.04              | 0.04             | 0.05             | 0.06             | 0.07             | 0.08             | 0.06             | 0.06             | 0.08             | 0.06             | 0.05         |
| LÕÍ                            |        | 3.77              | 3.85              | 3.77             | 4.77             | 5.39             | 5.70             | 5.31             | 5.08             | 5.16             | 4.77             | 4.31             | 4.16         |
| CO <sub>2</sub>                |        | n.a.              | <u>п</u> .а.      | 1.2.             | п.а.             | п.а.             | n.a.             | n.a.             | n.a.             | fi.a.            | <u>na.</u>       | n.a.             | n.a.         |
| Total                          | (wt.%) | 98.84             | 98.22             | 98.41            | 98.22            | 98.75            | 97.98            | 98.52            | 97.98            | 98.35            | 97.72            | 98.55            | 98.17        |
| F                              | (ppm)  | n.a.              | ŋ.ā.              | n.a.             | n.a.             | Ŋ.â.             | n.a.             | ñ.a.             | ŋ.a.             | П.8.             | <u>n.</u> a.     | Ľ.R.             | n.a.         |
| Ba                             | (pp)   | 1370              | 1360              | 1490             | 140              | 1520             | 1490             | 1630             | 1470             | 1480             | 1360             | 1200             | 671          |
| Rb                             |        | 307               | 305               | 303              | 298              | 278              | 284              | 294              | 279              | 292              | 279              | 293              | 328          |
| Sr                             |        | 306               | 274               | 280              | 338              | 422              | 443              | 606              | 1040             | 740              | 1210             | 957              | 584          |
| Pb                             |        | n.a.              | n.a.              | n.a.             | ñ.a.             | n.a.             | n.a.             | n.a.             | n.a.             | <b>n.a</b> .     | д.а.             | n.a.             | п.а.         |
| Th                             |        | 32                | 32                | 30               | 32               | 33               | 33               | 34               | 30               | 30               | 36               | 30               | 27           |
| Ũ                              |        | 24.3              | 27.4              | 20.3             | 18.6             | 19.8             | 16.5             | 16               | 13.6             | 13.4             | 15.2             | 13.5             | 24           |
| Nb                             |        | 285               | 322               | 272              | 299              | 392              | 341              | 306              | 264              | 277              | 288              | 232              | 272          |
| La                             |        | 201               | 195               | 162              | 182              | 226              | 278              | 382              | 275              | 273              | 349              | 265              | 211          |
| Če                             |        | 255               | 260               | 208              | 262              | 346              | 409              | 579              | 410              | 408              | 535              | 395              | 311          |
| Nd                             |        | 64                | 66                | 52               | 65               | 87               | 104              | 147              | 108              | 105              | 140              | 101              | 65           |
| Y                              |        | n.a.              | <b>n.a</b> .      | n.a.             | <b>n.a</b> .     | <u>n</u> .a.     | n,a.             | n.a.             | n. <b>a</b> .    | n.a.             | n.a.             | D.a.             | n.a.         |
| Źr                             |        | 644               | 915               | 889              | 931              | 941              | 726              | 627              | 568              | 564              | 737              | 665              | 1050         |
| v                              |        | 100               | 120               | 140              | 160              | 140              | 140              | 120              | 130              | 130              | 110              | 140              | 140          |
| v<br>Cr                        |        | 2.3               | 1.9               | 1.9              | 1.4              | 0.9              | 2.9              | 2.7              | 0.9              | 4.1              | 8                | 1.1              | 3            |
| Ni                             |        |                   | 1                 | b.đ.             | 2                | 3                | 3                | 2                | 3                | 2                | 4                | 3                | 3            |
| Co                             |        | b.d.              | b.d.              | 0.8              | b.d.             | 0.7              | b.đ.             | 1.3              | 0.8              | 0.6              | 1.8              | 0.8              | b.d.         |
| Cu Cu                          |        | 5                 | 5.5               | 3                | 5                | 5.5              | 4                | 3.5              | 5.5              | 3.5              | 5                | 5                | 5            |
| Zn                             |        | 240               | 130               | 130              | 200              | 300              | 320              | 340              | 210              | 260              | 200              | 210              | 280          |
| Hf                             |        | 11                | 17                | 16               | 17               | 15               | 13               | 11               | 11               | 10               | 13               | 12               | 17           |
| Sc                             |        | 0.53              | 0.66              | 0.6              | 0.73             | 1                | 0.92             | 1                | 0.82             | 0.83             | 1.03             | 0.84             | 1            |
| sc<br>S                        |        | n.a.              | n.a.              | n.8.             | ñ.a.             | n.a.             | <u>n</u> .a.     | n.a.             | n.a.             | <b>n.a</b> .     | n.a.             | ŋ.a.             | n.a.         |

----

ICP-data; n.a. = not analysed, b.d. = below detection.

33

Borehole F4: F4-353 Xenolith, major and trace elements (contd.).

| S |
|---|
| N |

|          |   |       |     |       |   | 1 | ~ ~ | <br>~ ~ |   |   | • • | ~ ~ ~ |          | - |
|----------|---|-------|-----|-------|---|---|-----|---------|---|---|-----|-------|----------|---|
| <u> </u> | _ | <br>_ | ~ ~ | <br>  | _ | _ | _   | <br>_   | _ | _ | _   |       | <u> </u> |   |
|          |   |       |     | <br>, | , |   |     | <br>    | ( |   |     |       |          |   |

| Sample<br>Depth (m)            |        | VB 2-1<br>353.53 | VB 2-2<br>353.54 | VB 2-3<br>353.55 | VB 2-4<br>353.56 | VB 2-5<br>353.57 | VB 2-6<br>353.58 |  |
|--------------------------------|--------|------------------|------------------|------------------|------------------|------------------|------------------|--|
| Rock type                      |        | VBr<br>Red.      | VBr<br>Red.      | VBr<br>Red.      | VBr<br>Red.      | VBr<br>Red.      | VBr<br>Red.      |  |
| SiOz                           |        | 55.80            | 55.80            | 56.20            | 55.60            | 58.00            | 59.00            |  |
| Al <sub>2</sub> O <sub>3</sub> |        | 19.80            | 19.60            | 18.70            | 16.00            | 15.40            | 15.80            |  |
| TiO <sub>2</sub>               |        | 0.36             | 0.33             | 0.42             | 0.49             | 0.47             | 0.49             |  |
| Fe <sub>2</sub> O <sub>3</sub> |        | 4.10             | 5.14             | 4.98             | 8.05             | 5.21             | 4.54             |  |
| MnO                            |        | 0.36             | 0.51             | 0.39             | 0.29             | 0.26             | 0.32             |  |
| MgO                            |        | 0.16             | 0.16             | 0.15             | 0.18             | 0.26             | 0.24             |  |
| CãO                            |        | 0.04             | 0.01             | 0.02             | 0.03             | 0.04             | 0.05             |  |
| Na <sub>2</sub> O              |        | 0.15             | 0.17             | 0.17             | 0.33             | 0.63             | 0.54             |  |
| K₂Ō                            |        | 14.10            | 13.80            | 13.90            | 13,70            | 13.50            | 13.80            |  |
| P <sub>2</sub> O <sub>5</sub>  |        | 0.05             | 0.04             | 0.05             | 0.05             | 0.05             | 0.05             |  |
| LŎÍ                            |        | 3.85             | 4,00             | 3.70             | 4.54             | 3.31             | 3.08             |  |
| CO <sub>2</sub>                |        | п.а.             | п.а.             | n.a.             | n.a.             | n,a.             | <b>n.a</b> .     |  |
| Total                          | (wt.%) | 98.77            | 99.56            | 98.68            | 99.26            | 97.13            | 97.91            |  |
| _                              |        |                  |                  |                  |                  |                  |                  |  |
| F                              | (ppm)  | п.а.             | n.a.             | n.a.             | n.a.             | n.a.             | n.a.             |  |
| Ba                             |        | 596              | 570              | 511              | 414              | 431              | 414              |  |
| Rb                             |        | 335              | 322              | 361              | 355              | 389              | 396              |  |
| Sr                             |        | 238              | 194              | 170              | 179              | 183              | 173              |  |
| Pb                             |        | n.a.             | n.a.             | n.a.             | n.a.             | n.a.             | n,a.             |  |
| Դհ                             |        | 34               | 34               | 33               | 54               | 140              | 130              |  |
| U                              |        | 25.1             | 20.6             | 15.7             | 23.2             | 44.8             | 42               |  |
| Nb                             |        | 220              | 195              | 136              | 234              | 339              | 280              |  |
| La                             |        | 233              | 218              | 253              | 255              | 254              | 277              |  |
| Ce                             |        | 310              | 287              | 312              | 328              | 357              | 366              |  |
| Nd                             |        | 73               | 76               | 77               | 75               | 93               | 84               |  |
| Y                              |        | n.a.             | na.              | n.a.             | n.a.             | n.a.             | n.a.             |  |
| Zr                             |        | 1170             | 1750             | 1060             | 7800             | 23700            | 18500            |  |
| v                              |        | 80               | 90               | 82               | 36               | 26               | 28               |  |
| Cr                             |        | 0.6              | 1.9              | 0.8              | 2                | 2.8              | 1.2              |  |
| Ni                             |        | 4                | 3                | 3                | 6                | 2                | 3                |  |
| Co                             |        | 0.6              | 1                | 1.3              | 2.2              | 1.3              | 0.9              |  |
| Cu                             |        | 4.5              | 3.5              | 3                | 4.5              | 3.5              | 3                |  |
| Zn                             |        | 110              | 100              | 160              | 160              | 140              | 130              |  |
| Hf                             |        | 21               | 30               | 17               | 120              | 430              | 330              |  |
| Sc                             |        | 0.65             | 0.68             | 0.62             | 0.52             | 0.75             | 0.74             |  |
| s                              |        | n.a.             | ŋ.a.             | п.а.             | п.а.             | n.a.             | Д. <b>а</b> .    |  |

ICP-data; n.a. = not analysed, b.d. = below detection.

| Borehole F4: F4-353 Xenolith, As, Mo and Cd analyses. |
|-------------------------------------------------------|
|-------------------------------------------------------|

.

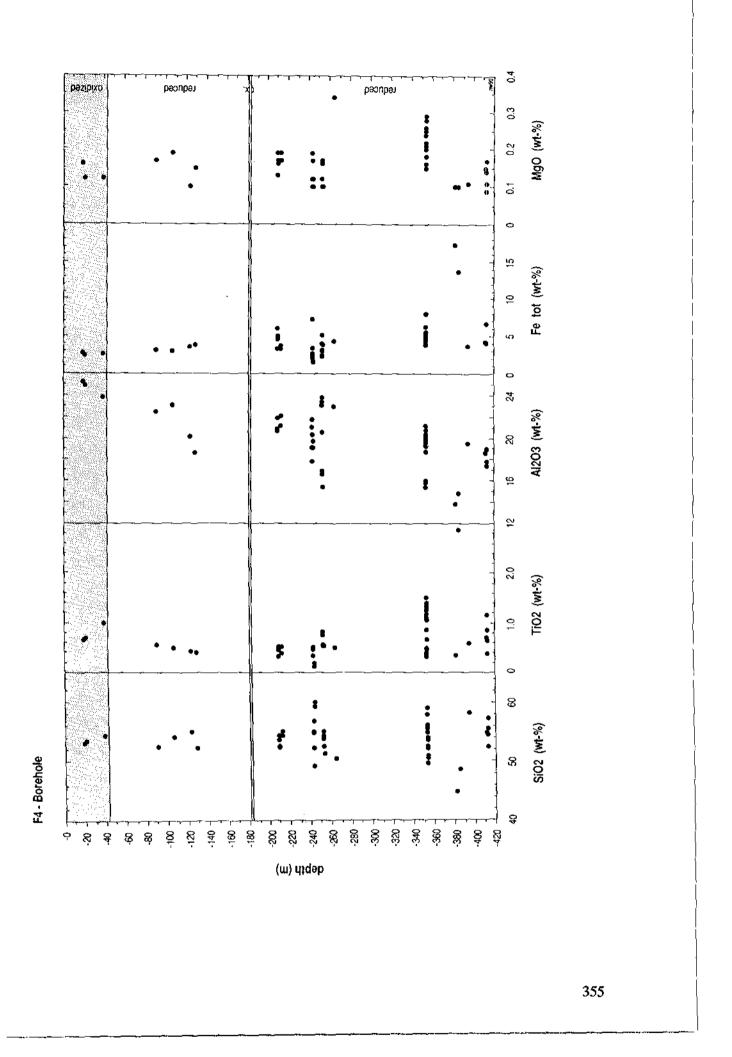
| Sample  | Depth<br>(m) | Rock type | As | Mo | Cđ     |
|---------|--------------|-----------|----|----|--------|
| Ns 1-11 | 353.40       | NeS       | 29 | 50 | <1     |
| Ns 1-10 | 353.41       | NeS       | 30 | 52 | <1     |
| Ns 1-9  | 353.42       | NeS       | 20 | 44 | <1     |
| Ns 1-8  | 353.43       | NeS       | 26 | 35 | 2      |
| Ns 1-7  | 353.44       | NeS       | 23 | 24 | <1     |
| Ns 1-6  | 353.45       | NeS       | 16 | 17 | 2      |
| Ns 1-5  | 353.46       | NeS       | 15 | 14 | 1      |
| Ns 1-4  | 353.47       | NeS       | 13 | 15 | î      |
| Ns 1-3  | 353.48       | NeS       | 13 | 20 | 1      |
| Ns 1-2  | 353.49       | NeS       | 14 | 11 | 2      |
| Ns 1-1  | 353.50       | NeS       | 13 | 13 | <1     |
| PhD     | 353.52       | PhD       | 32 | 23 | <1     |
| VB 2-1  | 353.53       | VBr       | 37 | 67 | <1     |
| VB 2-2  | 353.54       | VBr       | 41 | 61 | <1     |
| VB 2-3  | 353.55       | VBr       | 54 | 72 | 1      |
| VB 2-4  | 353.56       | VBr       | 85 | 84 | <1     |
| VB 2-5  | 353.57       | VBr       | 56 | 61 | 2      |
| VB 2-6  | 353.58       | VBr       | 60 | 53 | 2<br>2 |

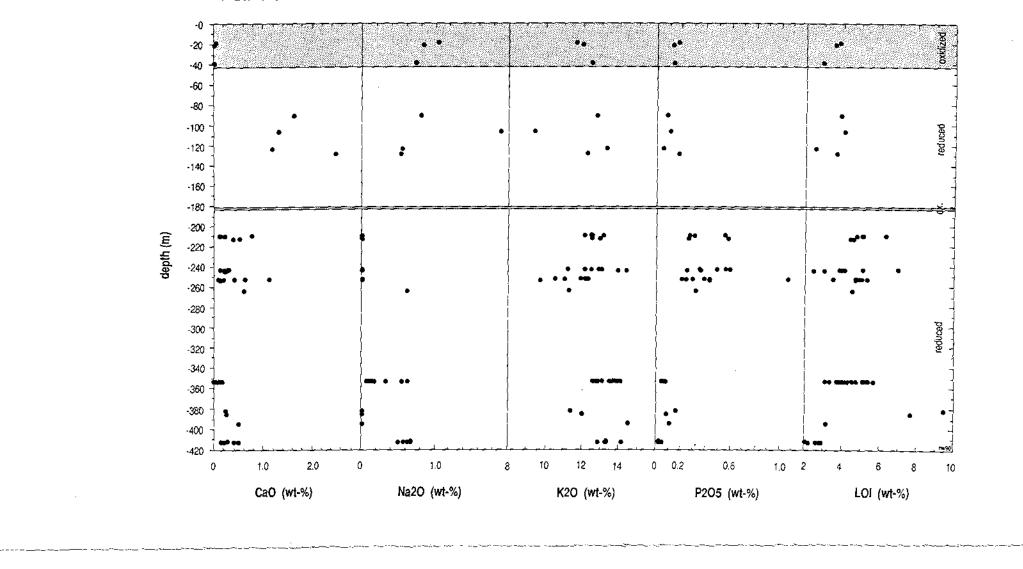
### Borehole F4: F4-413 Xenolith, trace elements.

| Sample<br>Depth (m) |       | 413-1A-A<br>411.72 | 413-1A-B<br>411.79 | 413-1A-C<br>411.86 | 413-1A-D<br>411.98 | 413-1A-E<br>412.10 | 413-1A-F<br>412.22 | 413-1A-G<br>412.34 | 413-1A-H<br>412.46 | 413-1A-1<br>412.58 | 413-1A-K<br>412.70 | 413-1A-L<br>412.82 | 413-1A-M<br>412.94 | 413-1A-N<br>413.00 | 413-1A-O<br>413.04 | 413-1A-P<br>413.11 |
|---------------------|-------|--------------------|--------------------|--------------------|--------------------|--------------------|--------------------|--------------------|--------------------|--------------------|--------------------|--------------------|--------------------|--------------------|--------------------|--------------------|
| Rock type           |       | NeS<br>Red.        | NeS<br>Red,        | NeS<br>Red.        | NeS<br>Red,        | NeS<br>Red.        |
| Ba                  | (ppm) | 887                | 844                | 1492               | n.a.               | 1848               | n.a.               | D.a.               | 2662               | 752                | 1105               | 564                | 764                | 664                | 142                | 433                |
| Rb                  |       | 333                | 328                | 347                | ñ.a.               | 315                | n.a.               | n.a.               | 326                | 356                | 329                | 318                | 404                | 292                | 308                | 282                |
| Sr                  |       | 225                | 208                | 225                | n.a.               | 210                | n.a.               | n.a.               | 210                | 256                | 304                | 274                | 288                | 178                | 234                | 139                |
| Pb                  |       | 38                 | 35                 | 26                 | n.a.               | 26                 | na.                | n.a.               | 35                 | 33                 | 142                | 38                 | 41                 | 79                 | 40                 | 45                 |
| Th                  |       | 23                 | 23                 | 22 ·               | n.a.               | 23                 | n.a.               | п.а.               | 23                 | 29                 | 24                 | 27                 | 31                 | 29                 | 25                 | 18                 |
| U                   |       | 33                 | 39                 | 32                 | n.a.               | 33                 | n.a.               | п.а.               | 47                 | 57                 | 32                 | 28                 | 64                 | 54                 | 42                 | .50                |
| Nb                  |       | 224                | 211                | 191                | n.a.               | 271                | <b>D.</b> a.       | n.a.               | 238                | 226                | 149                | 125                | 371                | 410                | 118                | 386                |
| La                  |       | 148                | 159                | 150                | 163                | 140                | 195                | 172                | 102                | 157                | 151                | 155                | 189                | 104                | 122                | 22                 |
| Ce                  |       | 273                | 630                | 242                | 352                | 236                | 324                | 251                | 180                | 256                | 250                | 258                | 325                | 241                | 226                | 136                |
| Nd                  |       | 66                 | 74                 | 60                 | 51                 | 62                 | 73                 | 61                 | 45                 | 67                 | 64                 | 67                 | 83                 | 56                 | 60                 | 16                 |
| Y                   |       | 21                 | 21                 | 18                 | <b>R.</b> a.       | 16                 | <b>D.</b> 3.       | n.a.               | 15                 | 32                 | 16                 | 17                 | 14                 | 11                 | 16                 | 5                  |
| Zr                  |       | 312                | 408                | 263                | n.a.               | 194                | n.a.               | ta.                | 142                | 346                | 99                 | 157                | 123                | 171                | 174                | 295                |
| v                   |       | 44                 | 65                 | 52                 | n.a.               | 69                 | <b>n.a</b> .       | 1.3.               | 82                 | 48                 | 59                 | 39                 | 29                 | 81                 | 93                 | 79                 |
| Cr                  |       | b,đ.               | 1                  | 1                  | n.a.               | b.d.               | B.a.               | n.a.               | 2                  | 1                  | 1                  | 3                  | 1                  | 5                  | 10                 | 9                  |
| Ni                  |       | 3                  | 3                  | 2                  | n.a.               | 1                  | <b>n.a</b> ,       | n.a.               | 4                  | 3                  | 2                  | 4                  | 1                  | 10                 | 55                 | 2                  |
| Co                  |       | 4                  | 11                 | 11                 | n.a.               | 11                 | п.а.               | n.a.               | 7                  | 5                  | 5                  | 7                  | 13                 | 10                 | 8                  | 6                  |
| Cu                  |       | 8                  | 7                  | 6                  | <b>#.a</b> .       |                    | n.a.               | <b>B.</b> a.       | 28                 | 12                 | 9                  | 108                | 13                 | 28                 | 167                | 17                 |
| Zn                  |       | 406                | 255                | 244                | n.a.               | 270                | n.a.               | <b>t.a</b> .       | 618                | 795                | 972                | 702                | 997                | 730                | 757                | 508                |
| Hf                  |       | б                  | 8                  | 4                  | ກ.ລ.               | 4                  | n.a.               | <b>n.a</b> .       | 3                  | 6                  | 3                  | 3                  | 3                  | 4                  | 4                  |                    |
| Ga                  |       | 38                 | 48                 | 57                 | п.а.               | 53                 | n,â.               | n.a.               | 83<br>7            | 45                 | 54                 | 34                 | 43                 | 42                 | 41                 | 42                 |
| Sc                  |       | 4                  | 10                 | 4                  | n.a.               | 3                  | n.a.               | n.a.               |                    | 2                  | 5                  | 1                  | 1                  | 3                  | I                  | •                  |
| s                   |       | n.a.               | f1.a.              | n,a.               | n.a.               | ą,a.               | n.a.               | п.a.               | <b>n.a</b> .       | n.a.               | n,a.               | д,а,<br>4          | n.a.<br>37         | n.s.               | D.a.               | 11.2.              |
| As                  |       | 12                 | 23                 | 39                 | n.a.               | 18                 | n.a.               | n.a.               | 88<br>22           | 26                 | 18                 | 4                  |                    | 42                 | 31                 | 16                 |
| Mo                  |       | 30                 | 47                 | 35                 | n.a.               | 33                 | ป.ส.               | n.a.               | 27                 | 40                 | 30<br>3            | 28                 | 20                 | 27<br>12           | 25<br>3            | 25                 |
| Cđ                  |       | 4                  | 2                  | 1                  | n.a.               | 1                  | fl.a.              | n.a.               | 1                  | 6                  | 3                  | <u>1</u>           | 3                  | 12                 | 3                  | <u> </u>           |

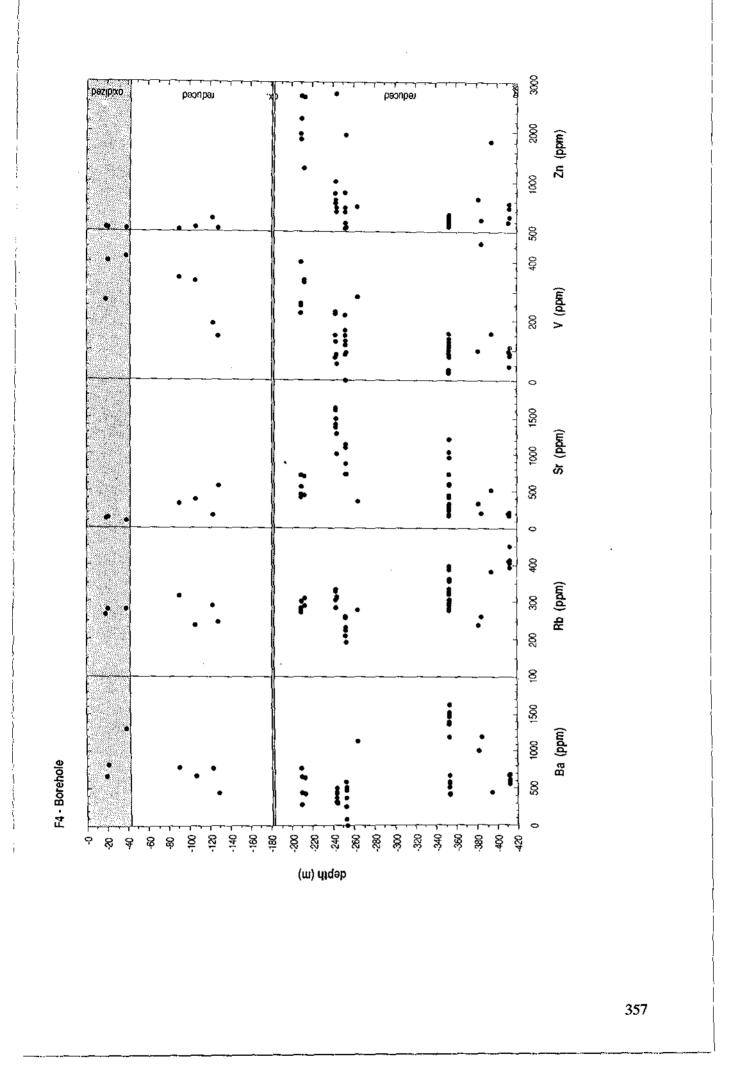
.

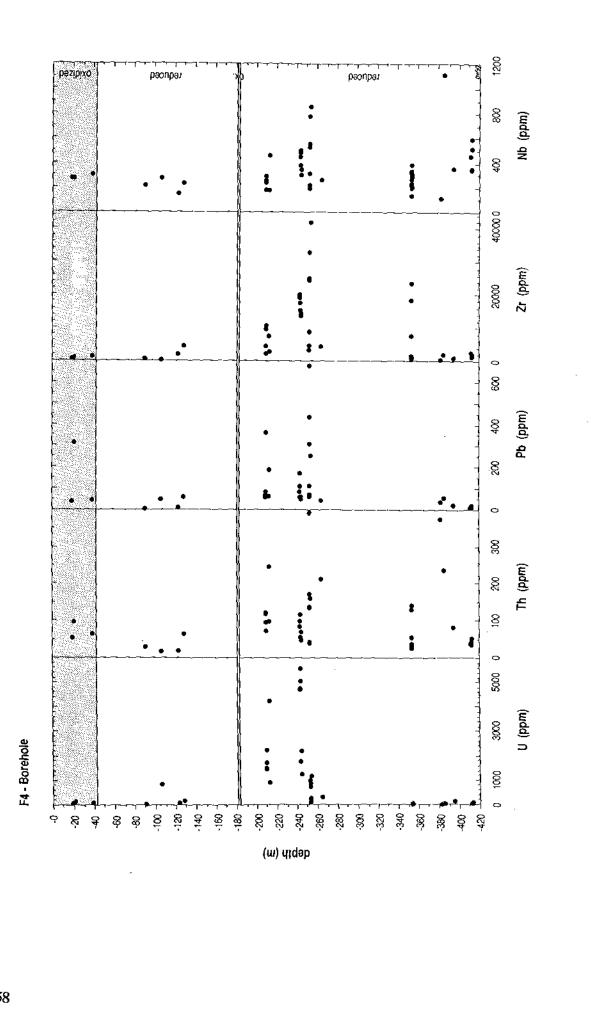
ICP-data; n.a. = not analysed, b.d. = below detection.

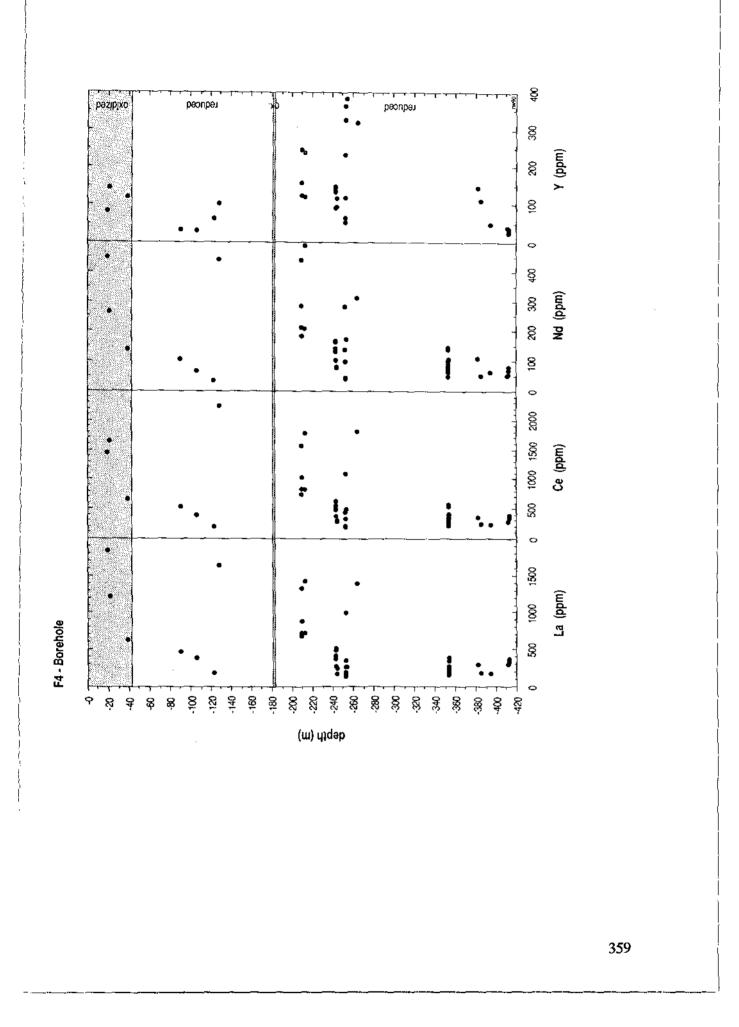




F4 - Borehole







.

# Appendix 5

## Mineralogy of borehole F4.

(Compiled by H.D. Schorscher, University of São Paulo).

## Contents

| Mineralogy of I | borehole F4                                                                       | 365 |
|-----------------|-----------------------------------------------------------------------------------|-----|
| APPENDICES      | 3:                                                                                |     |
| Appendix 5:1:   | PLATES 5:1-1 – 5:1-12                                                             | 387 |
| Appendix 5:2:   | Model for the evolution of the rock sequence<br>observed at the Osamu Utsumi mine | 401 |

| Sample<br>number | Depth in m    | Summarised rock description                                                                                                                                                                                             | Radiation<br>total cps above by |
|------------------|---------------|-------------------------------------------------------------------------------------------------------------------------------------------------------------------------------------------------------------------------|---------------------------------|
| 4-1A             | 3.30 - 3.44   | Oxid. breccia with mainly phonolite and minor nepheline syenite fragments. Fe-ox./hydroxides are irregularly distributed among rock fragments, being relatively more concentrated along grain boundaries and fractures. | 10                              |
| 14-1A            | 13.24 - 13.51 | Oxid, breccia with mainly phonolite and minor nepheline syenite fragments. Fe-ox./hydroxide distribution as above.                                                                                                      | 10                              |
| 19-1A            | 18.47 - 19.26 | Oxid. breccia with phonolite, pseudoleucite phonolite and nepheline syenite fragments. Fe-ox./hydroxide distribution as above.                                                                                          |                                 |
| 22-1A            | 20.82 - 21.33 | Oxid. porphyritic hypabyssal nepheline syenite. Fe-ox./hydroxide distribution as above.                                                                                                                                 |                                 |
| 24-1A            | 22.85 - 23.33 | Oxid. hypabyssal nepheline syenite; fractured. Fe-ox./hydroxide distribution as above.                                                                                                                                  | 10                              |
| <b>29-1A</b>     | 28.03 - 28.17 | Oxid. brecciated porphyritic phonolite with pseudoleucite. Fe-ox./hydroxide distribution as above.                                                                                                                      |                                 |
| 34-1A            | 33.05 - 33.35 | Oxid. porphyritic, xenolithic, phonolite with fine-grained, flow-oriented groundmass; fractured. Fe-ox./hydroxide distribution as above.                                                                                | 5                               |
| 39-1A            | 38.40 - 39.04 | Oxid. subvolcanic porphyritic phonolite with pseudoleucite. Fe-ox,/hydroxide distribution as above.                                                                                                                     |                                 |
| 54-1A            | 52.95 - 53.03 | Reduced porphyritic, xenolithic phonolite with pseudoleucite (nepheline syenite xenolith).                                                                                                                              | 5                               |
| 57-1A            | 56.46 - 56.61 | Reduced breccia with predominant phonolite and minor nepheline syenite fragments set in a pyrite- and fluorite-rich matrix. Fragments show variable degrees of pyritisation.                                            | s 35                            |
| 60-1A            | 59.77 - 60.00 | Reduced porphyritic phonolite with fine-grained flow-oriented groundmass; strong sericitisation.                                                                                                                        | 5                               |
| 68-1A            | 67.27 - 67.37 | Reduced porphyritic, xenolithic phonolite (phonolite and nepheline syenite xenoliths).                                                                                                                                  | 5                               |
| 76-1A            | 75.20 ~ 75.45 | Reduced breccia with phonolite and nepheline syenite fragments and massive violet fluorite mineralisation in breccia matrix and veins. Fragments show variable pyritisation.                                            | 65                              |
| 80-1A            | 79.50 - 79.82 | Reduced breccia (microbreccia); matrix predominates over fragments. These show variable pyritisation.                                                                                                                   | 85                              |
|                  |               |                                                                                                                                                                                                                         |                                 |
|                  |               |                                                                                                                                                                                                                         |                                 |

| Sample<br>number | Depth in m      | Summarised rock description                                                                                                                                                                                                                                                                       | Radiation<br>total cps above b |
|------------------|-----------------|---------------------------------------------------------------------------------------------------------------------------------------------------------------------------------------------------------------------------------------------------------------------------------------------------|--------------------------------|
| 86-1A            | 85.77 ~ 86.10   | Reduced breccia (phonolite and nepheline syenite fragments) with blue Mo-mineral (ilsemannite) in some fragments. Fragments show variable pyritisation.                                                                                                                                           | v 45                           |
| 91-1B            | 90.60 - 91.26   | Reduced nepheline syenite, fractured and brecciated, together with reduced breccia with nepheline syenite and phonolite fragments of variable pyritisation.                                                                                                                                       | f                              |
| 93-1A            | 92.92 - 93.04   | Reduced breccia (microbreccia) with predominantly phonolite fragments of variable pyritisation.                                                                                                                                                                                                   | 20                             |
| 105-1A           | 104.55 - 104.72 | Reduced hypabyssal nepheline syenite; fractured.                                                                                                                                                                                                                                                  | 15                             |
| 107-1A           | 106.00 - 106.88 | Reduced breccia with nepheline syenite and phonolite fragments of variable pyritisation.                                                                                                                                                                                                          |                                |
| 111-1 <b>A</b>   | 110.15 - 110.36 | Reduced breccia with phonolite fragments of variable pyritisation. Breccia matrix shows fracturing with pyrite and/or opaque ore-rich fillings.                                                                                                                                                   | 25                             |
| 123-1A           | 122.47 - 122.94 | Reduced breccia (fragments of various phonolites) zone in reduced porphyritic to non-porphyritic, fractured phonolite.                                                                                                                                                                            |                                |
| 1 <b>29-1A</b>   | 128.21 - 128.75 | Reduced, porphyritic (fine-grained groundmass) and fractured phonolite.                                                                                                                                                                                                                           |                                |
| 135-1A           | 134.40 - 134.59 | Reduced breccia (fragments mainly of phonolites) with fracture fillings and breccia matrix of massive violet Ca $F_2$ .                                                                                                                                                                           | 65                             |
| 1 <b>39-1A</b>   | 138.24 138.56   | Reduced, porphyritic (fine-grained groundmass) and fractured phonolite.                                                                                                                                                                                                                           | 15                             |
| 146-1 <b>A</b>   | 144.95 - 145.07 | Fractures in phonolite; fracture fillings of clays, pyrite and muscovite.                                                                                                                                                                                                                         |                                |
| 148-1 <b>A</b>   | 146.97 - 147.27 | Reduced breccia (phonolite fragments), locally with pyrite and violet Ca $F_2$ -rich matrix and fractures. One level suffered partial oxidation earlier than the main brecciation and Ca $F_2$ mineralisation.                                                                                    | 45                             |
| 155 <b>-1A</b>   | 154.06 154.32   | Reduced breccia with predominant phonolite and minor nepheline syenite fragments. Breccia matrix is partially of massive violet Ca F <sub>2</sub> .                                                                                                                                               | 25                             |
| 164-1A           | 163.30 - 163.39 | Reduced breccia (fragments of phonolites) of polygenetic origin: the originally magmatic breccia (fragments in a matrix of very fine-grained phonolite) suffered late- to postmagmatic fracturing with pyrite and kaolinite mineralisation.                                                       | 15                             |
| 175-1 <b>A</b>   | 174.21 - 174.36 | Reduced breccia (microbreccia) with phonolite and nepheline syenite fragments. Breccia is of magmatic origin (matrix of very fine-grained phonolite) and suffered late- to postmagmatic fracturing and mineralisation (pyrite, fluorite, zircon, semi-opaque rare metal minerals, clay minerals). | 25                             |

| Sample<br>number | Depth in m      | Summarised rock description                                                                                                                                                                                                                                                                                                                                                                                                                                                                                                                                                                                                                                                                                                                                                                                                                     | Radiation<br>total cps above t |
|------------------|-----------------|-------------------------------------------------------------------------------------------------------------------------------------------------------------------------------------------------------------------------------------------------------------------------------------------------------------------------------------------------------------------------------------------------------------------------------------------------------------------------------------------------------------------------------------------------------------------------------------------------------------------------------------------------------------------------------------------------------------------------------------------------------------------------------------------------------------------------------------------------|--------------------------------|
| 178-1A           | 176.90 - 177.12 | Reduced phonolite breccia with mineralised matrix. Zonally arranged mineralisation (from phonolite fragments to matrix): hydro-<br>thermalised phonolite (freshest rock with K-feldspar and minor sericite, kaolinite and pyrite); zone of argillic alteration<br>of phonolite (major sericite, kaolinite, increasing pyrite contents and minor zircon and semi-opaque rare metal minerals);<br>first discontinuous matrix zone of mainly clay minerals (sericite, kaolinite, minor pyrite, zircon and semi-opaque, rare mine-<br>rals; second continuous matrix zone of maximum U-mineralisation (major zircon, semi-opaque, rare minerals, opaque ore minerals:<br>pyrite and tentatively identified U-oxides); voids and pores of this zone are filled with kaolinite and colourless Ca F <sub>2</sub> , both replaced<br>by young sericite. | ·                              |
| 181-1A           | 180.66 - 180.76 | Reduced phonolite breccia with mineralised matrix (mainly opaque ore minerals, pyrite).                                                                                                                                                                                                                                                                                                                                                                                                                                                                                                                                                                                                                                                                                                                                                         | 20                             |
| 192-1A           | 191.18 - 191.35 | Reduced very fine-grained porphyritic phonolite breccia with opaque ore (mainly pyrite) and coarse sericite/muscovite minera-<br>lised matrix and coarse sericite/muscovite-filled fractures. The phonolite fragments are marginally affected by argillic alteration<br>(sericitisation, kaolinisation) outside the mineralised zones.                                                                                                                                                                                                                                                                                                                                                                                                                                                                                                          |                                |
| 201-1B           | 200.83 - 200.96 | Biotite-lamprophyre dyke with evidence of fracturing, autohydrothermal alteration and affected by intemperic decomposition.                                                                                                                                                                                                                                                                                                                                                                                                                                                                                                                                                                                                                                                                                                                     | 0 (=bg)                        |
| 216-1A           | 215.19 - 215.43 | Reduced porphyritic phonolite with coarse ( $\phi > 1.2$ cm) pseudoleucites in fine-grained groundmass. Incipient exidation is evidenced by limenitic alterations of minerals and along grain boundaries.                                                                                                                                                                                                                                                                                                                                                                                                                                                                                                                                                                                                                                       | 20                             |
| 223-1A           | 222.46 - 22.61  | Reduced fine-grained phonolite with ore mineral-filled micro fractures.                                                                                                                                                                                                                                                                                                                                                                                                                                                                                                                                                                                                                                                                                                                                                                         | 15                             |
| 229-1A           | 228.02 - 228.29 | Reduced breccia with ore mineral-rich microfractures and violet fluorite in voids and in the breccia matrix.                                                                                                                                                                                                                                                                                                                                                                                                                                                                                                                                                                                                                                                                                                                                    | 20                             |
| 230-1A           | 229.15 - 229.36 | Reduced porphyritic phonolite locally brecciated.                                                                                                                                                                                                                                                                                                                                                                                                                                                                                                                                                                                                                                                                                                                                                                                               |                                |
| 238-1A           | 237.00 - 237.16 | Reduced fine-grained porphyritic phonolite with microfractures and microbreccia portions.                                                                                                                                                                                                                                                                                                                                                                                                                                                                                                                                                                                                                                                                                                                                                       | 10                             |
| 245-1A           | 243.96 ~ 244.12 | Reduced phonolite breccia with anomalous radioactivity and rich in ore minerals. Limonite – spots of incipient oxidation around radioactive minerals.                                                                                                                                                                                                                                                                                                                                                                                                                                                                                                                                                                                                                                                                                           | 80                             |
| 246-1A           | 245.82 - 246.00 | Reduced typical (coarse-grained, isotropic) nepheline syenite. Selective complete sericite and kaolinite substitution of nepheline along with stronger pyritisation (if compared with K-feldspars) occurred.                                                                                                                                                                                                                                                                                                                                                                                                                                                                                                                                                                                                                                    |                                |
| 248-1A           | 247.40 ~ 247.60 | Reduced hypabyssal porphyritic nepheline syenite.                                                                                                                                                                                                                                                                                                                                                                                                                                                                                                                                                                                                                                                                                                                                                                                               | 0 (=bg)                        |
|                  |                 |                                                                                                                                                                                                                                                                                                                                                                                                                                                                                                                                                                                                                                                                                                                                                                                                                                                 |                                |

| Sample<br>number | Depth in m      | Summarised rock description                                                                                                                                                                                                                              | Radiation<br>total cps above |
|------------------|-----------------|----------------------------------------------------------------------------------------------------------------------------------------------------------------------------------------------------------------------------------------------------------|------------------------------|
| 250              |                 | Reduced subvolcanic porphyritic phonolite with fractures/fillings of fluorite and pyrite. Fluorite is rich in carbonate and fluid inclusions ( $\phi > 25 \mu$ ).                                                                                        |                              |
| 260-1B           | 259.69 - 259.84 | Reduced breccia, mainly phonolite with minor nepheline syenite fragments, locally with ore mineral-rich matrix. Fragments show va-<br>riable pyritisation.                                                                                               | 0 (=bg)                      |
| 262-1A           | 261.22 ~ 261.37 | Reduced phonolite with fracturing and breccia zone.                                                                                                                                                                                                      | 25                           |
| 263-1A           | 262.63 - 262.76 | Reduced porphyritic phonolite with fractures and breccia zone.                                                                                                                                                                                           |                              |
| 265-1A           | 263.97 - 264.70 | Reduced hypabyssal nepheline syenite with pegmatoid vein.                                                                                                                                                                                                |                              |
| 271-1A           | 270.36 ~ 270.58 | Reduced phonolite breccia (pseudoleucite phonolite and subvolcanic phonolite fragments) with violet fluorite in breccia matrix.                                                                                                                          | 45                           |
| 276-1A<br>276-1B | 274.87 - 275.10 | Biotite-lamprophyre dyke with xenoliths of hydrothermalised phonolites and nepheline syenites. Lamprophyres suffered auto-<br>hydrothermal alterations (distinct from the xenoliths).                                                                    |                              |
| 280-1A           | 279.87 - 279.96 | Reduced hypabyssal nepheline syenite, with fractures. Micropores of nepheline syenites are fluorite-bearing, being concentrically replaced by sericite.                                                                                                  | 5                            |
| 287-1A           | 286.49 - 286.73 | Reduced breccia (nepheline syenite and phonolite fragments) with ore mineral-rich matrix.                                                                                                                                                                | 10                           |
| 289-1A           | 288.13 - 288.28 | Reduced phonolite breccia with carbonates; fluorite mineralised matrix and fractures.                                                                                                                                                                    |                              |
| 290-1A           | 289-38 - 289.50 | Reduced phonolite breccia with mineralised matrix (violet fluorite, ore minerals ~ mainly pyrite).                                                                                                                                                       | 0 (=bg)                      |
| 296-1A           | 295.14 - 295.20 | Reduced phonolite and phonolite breccia with mineralised pores and matrix (fluorite, ore minerals – mainly pyrite), including pseudoleucite phonolite and phonolite with preserved chessboard-albite phenocrysts.                                        | 0 (=bg)                      |
| 301-1A           | 300.10 - 300.39 | Reduced breccia with phonolite and nepheline syenite fragments. Fragments show different grades and patterns of pre-breccia pyritisation. Matrix and fractures are mineralised with mainly clays, carbonates, fluorite and ore minerals – mainly pyrite. | 5                            |
| 314-1 <b>A</b>   | 313.06 ~ 313.20 | Reduced phonolite breccia with mineralised matrix and fractures (carbonates, clays, violet fluorite). In polished thin sections 314/1 and 314/2 the matrix predominates and only a few rock microfragments occur.                                        |                              |
| 315-1 <b>A</b>   | 314.39 - 314.53 | Reduced phonolite breccia with mineralised matrix (pyrite-rich).                                                                                                                                                                                         | 0 (=bg)                      |
| 320-1A           | 319.46 - 319.57 | Reduced porphyritic phonolite (no carbonate or mineralisation).                                                                                                                                                                                          | 0 (=bg)                      |

| Sample<br>number       | Depth in m              | Summarised rock description                                                                                                                                                                                                                                                     | Radiation<br>total cps above bg |
|------------------------|-------------------------|---------------------------------------------------------------------------------------------------------------------------------------------------------------------------------------------------------------------------------------------------------------------------------|---------------------------------|
| 328-1A                 | 327.47 - 327.65         | Reduced porphyritic and xenolithic phonolite with minor fractures.                                                                                                                                                                                                              | 5                               |
| 330-1A                 | 329.41 - 329.55         | Biotite-lamprophyre dyke; border zone affected by oxidic alteration from deep circulating weathering solutions along the hanging contact of the dykes.                                                                                                                          |                                 |
| 331-1A                 | 329.92 - 330.32         | Biotite-lamprophyre dyke; centre of the dyke is best preserved, rich in relatively coarse-grained accessory apatites.                                                                                                                                                           |                                 |
| 375-1B                 | 374.26 - 374.53         | Reduced porphyritic phonolite and breccia with ore mineral (mainly pyrite)-rich breccia matrix.                                                                                                                                                                                 | 10                              |
| 381-1A                 | 380.57 - 380.81         | Reduced xenolithic phonolite (nepheline symite xenolith).                                                                                                                                                                                                                       | 0 (=bg)                         |
| 382-1A                 | 381.72 - 381.88         | Reduced porphyritic and xenolithic phonolite with fluorite in rock pores.                                                                                                                                                                                                       | 5                               |
| 384-1A                 | 383.42 - 383.54         | Reduced porphyritic (pseudoleucites) and xenolithic (phonolites) fractured phonolite.                                                                                                                                                                                           | 0 (=bg)                         |
| 387-1A                 | 386.05 - 386.20         | Reduced subvolcanic phonolite and breccia with ore mineral (mainly pyritic)-rich matrix and blue secondary molybdenum mineral staining (ilsemannite?).                                                                                                                          | 0 (=bg)                         |
| 388-1A                 | 387 <i>5</i> 2 - 387.72 | Reduced porphyritic and xenolithic phonolite (nepheline syenite and phonolite xenoliths) and reduced nepheline syenite with hydrothermalised pegmatoid (zoned structure: colourless fluorite surrounded/enclosed by kaolinite, both being surrounded and replaced by sericite). |                                 |
| 391-1B                 | 390.65 - 390.76         | Reduced nepheline syenite breccia with ore mineral (mainly pyrite)-rich matrix. Fragment boundaries show styolite-type sutured structures caused by pressure dissolution.                                                                                                       | 15                              |
| 395-1A                 | 394.70 - 394.85         | Reduced nepheline syenite with minor fracturing and brecciation. Hydrothermal fracture-related zircon formation and zonal (centre to border) pseudomorphism of nepheline by: fluorite, kaolinite and sericite (replacing kaol, and Ca $F_2$ ).                                  | 20                              |
| <b>4</b> 04-1 <b>B</b> | 403.42 - 403.63         | Reduced nepheline syenite and phonolite breccia with ore mineral (pyrite)-rich matrix.                                                                                                                                                                                          | 10                              |
| 406-1A                 | 405.61 - 405.82         | Reduced, hypabyssal nepheline syenite with ore (pyrite)- and zircon-rich fractures.                                                                                                                                                                                             | 10                              |
| 407-1A                 | 405.93 - 406.23         | Reduced porphyritic phonolite (subvolcanic) with interstitial hydrothermal zircon.                                                                                                                                                                                              |                                 |

| Sample<br>number | Depth in m      | Summarised rock description                                                                                                                                                  | Radiation cps above bg |
|------------------|-----------------|------------------------------------------------------------------------------------------------------------------------------------------------------------------------------|------------------------|
| 409-1B           | 408.51 - 408.66 | Reduced phonolite with hypabyssal nepheline syenite xenolith. Contact zone is enriched in opaque ores (pyrite) and zircon.                                                   | 0 (=bg)                |
| 414-1A           | 413.56 - 413.78 | Reduced xenolithic phonolite slightly fractured with xenoliths of hypabyssal nepheline syenites. Contacts with xenoliths and fractures are enriched in opaque ores (pyrite). | 0 (=bg)                |

cps = counts per second bg = background

### TABLE 5-II

Breccia-related main hydrothermal mineral assemblages (based on macroscopic studies and radioactivity meaurements).

| Assemblage<br>minerals                                                                          | Type of assemblage                                                                                                                                                               | Radioactivity<br>(refer to PLATES in<br>Appendix 5:1)    |
|-------------------------------------------------------------------------------------------------|----------------------------------------------------------------------------------------------------------------------------------------------------------------------------------|----------------------------------------------------------|
| 1: pyrite                                                                                       | Monomineralic, microcrystalline masses<br>to coarse (millimetric) idiomorphic<br>crystals filling open spaces between<br>breccia fragments.                                      | None = bg                                                |
| 2: clay minerals<br>+ pyrite                                                                    | Cryptocrystalline clay masses containing<br>disseminated microcrystalline<br>pyrites. This assemblage is intergrada-<br>tional with assemblage 4 through<br>molybdenum contents. | None = bg<br>(Plates 5:1-1 and<br>5:1-9)                 |
| 3: fluorite<br>+ carbonate<br>+ pyrite<br>± clay minerals                                       | Microcrystalline components of the<br>matrix and coarser masses cementing<br>breccia fragments. Carbonates occur<br>always as inclusions in fluorite.                            | Minor positive<br>anomalies<br>(Plate 5:1-7)             |
| 4: pyrite + clay<br>minerals<br>+ molybdenum<br>minerals<br>(unidentified)                      | Microcrystalline pyrite-clay assemblages<br>with blue, secondary Mo-mineral staining.                                                                                            | Minor to medium<br>positive anomalies<br>(Plate 5:1-8)   |
| 5: pyrite<br>+ uranium<br>mineral<br>(unidentified)<br>+ sulphide<br>minerals<br>(unidentified) | Microcrystalline masses filling<br>open spaces between breccia<br>fragments.                                                                                                     | Maximum observed<br>positive anomalies<br>(Plate 5:1-10) |

| : Alkali feldspar                                                               | M – Major mineral (>10 vol.%)                                                |
|---------------------------------------------------------------------------------|------------------------------------------------------------------------------|
| 2, 17, 34 : Sericite/illite                                                     | m – Minor mineral $(1 - 10 \text{ vol.}\%)$                                  |
| 3, 18, 33 : Kaolinite                                                           | tr – Trace mineral (<1 vol.%)                                                |
| 4, 19, 41 : Unidentified clay minerals                                          | <ul> <li>Variable, minor or major mineral in fragments of breccia</li> </ul> |
| 5, 21, 31 : Secondary iron minerals (limonite-hematite)                         | <ul> <li>Suspected presence of mineral (normally trace mineral)</li> </ul>   |
| 6, 23, 36 : Pyrite                                                              | <ul> <li>Not observed</li> </ul>                                             |
| 7, 22, 32 : Unidentified opaque ore minerals                                    | Ph – Phonolite                                                               |
| 8, 20, 37 : Zircon                                                              | NeS – Nepheline syenite                                                      |
| 9, 26, 40 : Carbonates                                                          | Br – Breccia                                                                 |
| 10, 24, 38 : Semi-opaque unidentified minerals                                  | F - Fractures                                                                |
| 11, 25, 39 : Fluorite, 1-violet, 2-pleochroitic centres, 3-zoning, 4-colourless | Mx – Breccia matrix                                                          |
| clear, 5-abundant carbonate and fluid inclusions                                | FMx – Fracture in breccia matrix                                             |
| 12, 27, 42 : Uranium minerals                                                   |                                                                              |
| 13, 28, 43 : Molybdenum minerals                                                |                                                                              |
| 15 : Rock types: Ph-phonolite, NeS-nepheline syenite, Br-breccia                |                                                                              |
| 16,35 : Muscovite                                                               |                                                                              |

44 : Radioactivity of sample in total cps-bg

| Sample  | Thin<br>section | Rock mineralogy                              | Mineralogy of rock-pores and interstices  | Mineralogy of fractures-F, breccia matrix-Mx, fractures in breccia matrix-FMx | cps  |
|---------|-----------------|----------------------------------------------|-------------------------------------------|-------------------------------------------------------------------------------|------|
| по.<br> | no.             | 1 2 3 4 5 6 7 8 9 10 11 12 13                | 15 16 17 18 19 20 21 22 23 24 25 26 27 28 | 3 30 31 32 33 34 35 36 37 38 39 40 41 42 43                                   | 3 44 |
| 4-1A    | 01/10           | Mvv-M·trtr-tr-                               | Ph - tr M - m M tr - tr                   | F M m M m                                                                     | 10   |
| 14-1A   | 02/20<br>02/21  | Mvv · M - tr - m - · ·<br>Mvv · M - tr · · m | Ph - v v tr tr - tr                       | F v tr M m                                                                    | 10   |

| Sample    | Thin        | Roci | min | eralo | уgy   |         |    |          |     |    |         |    |     | Ma  | eral | ogy o    | of ro | ck-p | ores | and | inte | rstic        | c\$      |   |    |    |          | Mìn |         |    |       |    |    |    |    | ma | trix-N | łx, |   |      |      |      |
|-----------|-------------|------|-----|-------|-------|---------|----|----------|-----|----|---------|----|-----|-----|------|----------|-------|------|------|-----|------|--------------|----------|---|----|----|----------|-----|---------|----|-------|----|----|----|----|----|--------|-----|---|------|------|------|
|           | section     |      |     |       |       | _       | _  | _        |     |    |         |    |     |     |      |          |       |      |      |     |      |              |          |   |    |    |          |     | tures : |    |       |    |    |    |    |    |        |     |   |      |      |      |
| tto       | <b>n</b> o. | 1    | 2 3 | 4     | 5     |         | 7  | 8        |     | 10 | 11.<br> | 12 | 13  | 15  | 16   | 17       | 18    | 19   | 20   | 21  | 22   | 23           | 24 2     | 5 | 26 | 27 | 28       | 30  | 31      | 32 | 33    | 34 | 35 | 36 | 37 | 38 | 39     |     | 0 | 41 - | 12 . | 13 - |
| 19-1A     | 19-1A-B     | м    | / v | -     | М     | [ -     | tr | tr       | -   | m  | •       | -  | -   | Ph  | -    | v        | v     | •    | •    | tr  | tr   | •            | tr-      |   | •  | -  | -        | F   | М       | tr | v     | v  | -  |    | -  | -  | -      |     | • |      |      |      |
|           | 19-1A-C     | M    | / v | -     | М     | [ -     | m  | tr       | •   | m  | •       | •  | -   |     |      |          |       |      |      |     |      |              |          |   |    |    |          | F   | М       | tr | v     | v  | -  | -  | -  | -  | -      | -   | - | -    | -    |      |
|           | 19-1A-D     | М    | vv  | -     | т     | •       | m  | -        | •   | m  | -       | -  | -   | Ph  | -    | v        | v     | -    | •    | tr  | п    | -            | tr -     |   | •  | -  | -        | F   | М       | tr | •     | -  | -  | -  | •  | -  | •      |     | • | •    |      |      |
|           | 19-1A-E     | М    | v   | •     | 'n    | -       | m  | •        | -   | m  | -       | -  | •   | Ph  | -    | m        | М     | •    | •    | M   | tr   | •            |          |   | •  | -  | -        | F   | м       | •  | •     | •  | •  | •  | -  | -  | -      | •   | • | •    |      |      |
| <br>22-1A | 22-1A-B     | м    | M n |       | m     | -       | m  | tr       |     | m  | -       | -  | •   | Net | s -  | v        | v     | •    | -    | tr  | tr   | •            | <b>т</b> |   | •  | -  |          | F   | м       | v  | -     | -  | -  | -  |    | -  | -      | -   | - | -    |      |      |
| 22-211    | 22-1A-D     |      |     |       |       |         |    |          |     |    |         | -  | •   | Net | s •  | М        | М     | -    | -    | tr  | tr   | - :          | m -      |   | -  | •  | -        | F   | v       | m  | m     | М  | •  | •  | •  | •  | •      | -   | • | -    | -    |      |
| <br>24-1A | 03/02       | м    | M n | 1 tr  |       |         | tr |          | -   | tr |         | -  | • • | Ne  | S tr | м        | m     | m    | -    | tr  | tr   |              | tr•      |   | -  | -  | <u>.</u> | F   | м       |    | m.    | m  | -  |    | -  | -  |        |     | - |      |      |      |
| 24-111    | 03/03       | М    | Ma  | n -   | N     | 1.      | tr | tı       | -   | tr | -       | •  | -   | Net | s -  | v        | v     | -    | tr   | tr  | т    | •            | tr -     |   | •  | -  | -        | F   | v       | •  | М     | tr | m  | -  | -  | -  | -      | -   |   | -    | -    |      |
|           | 03/04       |      | Мп  |       |       |         |    |          |     |    |         | •  | -   | Ne: | s -  | М        | v     | -    | tr   | tr  | tr   | - i          | tr •     |   | -  | -  | •        | F   | М       | tr | v     | tr | -  | -  | -  | •  | •      | -   | - | -    | -    |      |
|           | 03/05 A     | М    | Ma  | n -   | Ν     | ſ-      | tr | tı       | · - | tr | -       | -  | -   | Ne  | 5.   | М        | v     | -    | -    | tr  | -    | -            | tr •     |   | -  | •  | •        | F   | М       | -  | m     | tr | -  | •  | •  |    |        | -   | - | -    | -    |      |
|           | 03/05 B     | М    | Мг  | n -   | N     | ſ.      | tr | tı       | •   | tr | -       | •  | -   | Nes | s -  | м        | v     | tr   | tr   | tr  | tr   | •            | tr -     |   | •  | -  | -        | F   | M       | tr | v<br> | tr | -  | -  | -  | -  | -      | -   | - | -    | •    |      |
| 29-1A     | <br>29-1A-A | м    | MN  | м     | л     | 1 -     | n  | 1 -      | -   | tr | -       | -  | •   | Ph  | -    | v        | v     |      | tr   | m   | m    | • 1          | tr -     |   | -  | -  | -        | F   | М       | -  | -     | -  | -  | -  | -  | -  | -      | -   | - | -    | -    |      |
|           | 29-1A-F     | м    | M 1 | м.    | 'n    | 1 -     | tz | •        | -   | tr | •       | -  | -   | Ph  | -    | m        | М     | •    | -    | tr  | m    | •            | tr -     |   | -  | -  | -        | F   | M       | tr | •     | -  | -  | -  | -  |    | -      | -   | - | -    | -    |      |
| 34-1A     | 04/11       | м    | M 1 | n -   | <br>ח | 1 -     | ŋ  | -<br>1 - | -   | tr | -       | -  | -   | Pħ  | -    | v        | v     | -    | •    | m   |      | • 1          | tr -     |   | •  | -  | -        | F   | м       | tr | m     | v  | -  | -  | -  | -  | -      | -   | - | -    | •    | :    |
| 39-1A     | 39-1A-C     | M    | MI  | м.    | . п   | <br>n - | π  | <u>t</u> |     | tr | _       | -  | -   | Ph  | -    | v        | v     | •    | tr   | m   | tr   | • 1          | tr -     |   | -  | -  | -        | F   | М       | m  | -     | -  | -  | -  | -  | -  | -      | -   | - | -    | -    | _    |
| <br>54-1A | 05/14       | м    | M   |       | n t   | г п     | t: | rt       | r - | tr | -       |    | -   | Ph  | •    | <u>т</u> | м     | m.   | -    | -   | tr . | in i         | tr -     |   | -  | •  | -        | F   | •       | tr | v     | tr |    | м  | •  |    | •      |     | - |      | -    |      |
| J 1 1 1   |             |      |     |       |       |         |    |          |     |    |         |    |     | Ne  | S -  | v        | v     | ш    | •    | -   | tr   | t <b>r</b> i | tr -     |   | •  | -  | -        | F   | •       | tr | m     | М  | •  | tr | -  | -  | -      | •   | • | •    | •    |      |

#### <sup>ω</sup> 74 TABLE 5-III (contd.).

1

| Sample | Thin    | Ro    | ck m | iner | ralog | £Y |   |    |    |      |      |               |       | 2     | Mine | ralo | gy of | [ roci | k-po | res a | and i | nter   | stice | s    |    |      |     |       |      |      |       |      |       |    |    | mai | trix-Mx,      |    |                |    |    | c   |
|--------|---------|-------|------|------|-------|----|---|----|----|------|------|---------------|-------|-------|------|------|-------|--------|------|-------|-------|--------|-------|------|----|------|-----|-------|------|------|-------|------|-------|----|----|-----|---------------|----|----------------|----|----|-----|
|        | section |       |      |      |       |    |   |    |    |      |      |               |       |       |      |      |       |        |      |       |       |        |       |      |    |      |     | fract | ures | in b | recci | a ma | atrix | FM | x  |     |               |    |                |    |    |     |
| no.    | no.     | 1     | 2    | 3    | 4     | 5  | 6 | 7  | 8  | 9    | 10   | 11            | 12 13 | 3 1   | 5    | 16   | 17    | 18     | 19   | 20    | 21 2  | 22 2   | 32    | 4 25 | 26 | 5 27 | 28  | 30    | 31   | 32   | 33    | 34   | 35    | 36 | 37 | 38  | 39            | 40 | 41             | 42 | 43 | 3 4 |
| 57-1A  | 06/16   | М     | m    | m    | m     | tr | М | tr | tr | tr   |      | m:1,<br>2,4,5 | s -   | 1     | Ph   | •    | tr    | v      | v    | - 1   | tr t  | r v    | t     | ťv   | v  | •    |     | F     | tr   | tr   | v     | tr   | -     | M  | -  | tr  | -             | -  | m              | -  | •  | 3   |
|        |         |       |      |      |       |    |   |    |    |      |      | -,.,          |       | 1     | NeS  | tr   | М     | v      | m ·  |       |       | t      | r -   | -    |    | -    | • _ | F     | -    | -    | tr    | М    | tr    | t۳ | -  | tr  |               |    | tr             | -  | -  |     |
|        |         |       |      |      |       |    |   |    |    |      |      |               |       |       |      |      |       |        |      |       |       |        |       |      |    |      |     | Мx    | tr   | tr   | tr    | tr   | -     | М  | tr | m   | m:1,          | m  | m              | s  |    |     |
|        |         |       |      |      |       |    |   |    |    |      |      |               |       |       |      |      |       |        |      |       |       |        |       |      |    |      |     |       |      |      |       |      |       |    |    |     | 2,4,5         |    |                |    |    |     |
| 60-1A  | 07/17   | M     | м    | m    | m     | tr | m | tr | -  | -    | tr   | •             |       | ]     | Ph   | -    | v     | М      | tr   | - 1   | tr -  | v      | -     | -    | -  | -    | -   | F     | •    | -    | m     | v    | -     | v  | -  | tr  | •             | •  | tr             | -  | -  | 5   |
| 68-1A  | 08/15   | M     | м    | м    | m     | tr | m | tr | tr | - 1  | tr - | -             |       | <br>I | Ph   |      | v     | v 1    |      | tr •  |       | <br>ti | ı tr  | · -  | _  |      |     | <br>F | tr   | tr   |       | ŧr   | -     | м  | -  | m   | -             | -  | tr             |    |    | 5   |
|        |         |       |      |      |       |    |   |    |    |      |      |               |       | 1     | VeS  | -    | М     | m 1    | tr · |       |       | ¢1     | -     | •    | -  | -    | -   | F     | tr   | tr   | tr    | m    | -     | М  | •  | m   | •             | -  | tr             | -  | -  |     |
| 76-1A  | 09/12   | <br>M | m    | м    | m     | tr | m | m  | tr | m    | m    | m             | s -   |       | °ь   | -    | m     | v i    |      | - t   | r t   | r v    |       |      | v  | -    |     | F     | tr   | m    | m     | щ    | -     | v  | -  | m   | •             | v  | m              |    | -  |     |
|        |         |       |      |      |       |    |   |    |    |      |      |               |       |       |      |      |       |        |      |       |       |        |       |      |    |      |     | Mx    | tr   | v    | v     | m    | -     | v  | tr | v   | v:1,          | v  | 'n             | s  | -  |     |
|        |         |       |      |      |       |    |   |    |    |      |      |               |       |       |      |      |       |        |      |       |       |        |       |      |    |      |     |       |      |      |       |      |       |    |    |     | 2,4,5         |    |                |    |    |     |
|        |         |       |      |      |       |    |   |    |    |      |      |               |       |       |      |      |       |        |      |       |       |        |       |      |    |      |     | FMx   |      |      |       |      |       |    |    |     |               |    | m              |    |    |     |
|        | 09/13   | М     | v    | Μ    | m     | tr | m | m  | tr | m    | m    | m             | s -   |       |      |      |       |        |      |       |       |        |       | m:4  |    | -    |     | F     |      |      | tr    |      |       |    |    | m   |               |    | tr             |    |    |     |
|        |         |       |      |      |       |    |   |    |    |      |      |               |       | I     | 'n.  | •    | m     |        | m -  | - 1   | £ []  | r v    | 'n    | •    | v  | -    | -   | F     |      |      | m     |      |       |    |    |     |               |    | m              |    |    |     |
|        |         |       |      |      |       |    |   |    |    |      |      |               |       |       |      |      |       |        |      |       |       |        |       |      |    |      |     | Мx    | tr   | m    | v     | v    | -     | v  | tr |     | m:1,<br>2,4,5 | v  | m              | s  | -  |     |
|        |         |       |      |      |       |    |   |    |    |      |      |               |       |       |      |      |       |        |      |       |       |        |       |      |    |      |     | FMx   | tr   | m    | m     | ٤r   |       | m  | s  |     | • •           | м  | t <del>.</del> | -  | _  |     |
|        |         |       |      |      |       |    |   |    |    |      | _    | _             |       |       |      |      |       |        |      |       |       |        | _     |      |    |      |     |       |      |      |       |      |       |    |    |     |               |    | <u> </u>       | _  | _  |     |
| 80-1A  | 10/01   | М     | m    | М    | m     | tr | v | 'n | tr | tr . | m    | tr            | s -   | F     | 'n.  | -    | m     | v 1    | n.   | t     | r tı  | r v    | 'n    | tr   | -  | •    |     | F     | ţr   | tr   | v     | 'n   | -     | m  | -  | m   | m             | tr | m              |    | -  | 83  |
|        |         |       |      |      |       |    |   |    |    |      |      |               |       |       |      |      |       |        |      |       |       |        |       |      |    |      |     | Mx    | tr   | m    | v     | v    | •     | v  | tr | m   | m:2,4         | m  | m              | s  | •  |     |

-----

\_\_\_\_

| Sample        | Thin    | Rock   | mi  | nera       | logy | -            |      |            |    |    |    |      |      |    | Min | eral     | ogy c | of <b>1</b> 0 | ck-p | ores | and   | inte       | rstio | as  |       |            |    |    |         |       | ~    |       |      |       |       |            | natri      | x-Mx,       |          |        |    |    | C |
|---------------|---------|--------|-----|------------|------|--------------|------|------------|----|----|----|------|------|----|-----|----------|-------|---------------|------|------|-------|------------|-------|-----|-------|------------|----|----|---------|-------|------|-------|------|-------|-------|------------|------------|-------------|----------|--------|----|----|---|
|               | section |        |     |            |      |              |      |            |    |    |    |      |      |    |     |          |       |               |      |      |       |            |       |     |       |            |    |    | frac    | tures | in b | recci | ia m | atrix | -FM   | í.         |            |             |          |        |    |    |   |
| no.           | no.     | 1 2    | 2   | 3 -        | 4 5  | 56           | 5    | 7          | 8  | 9  | 10 | 11   | 12   | 13 | 15  | 16       | 17    | 18            | 19   | 20   | 21    | 22         | 23    | 24  | 25    | 26         | 27 | 28 | 30      | 31    | 32   | 33    | 34   | 35    | 36    | 37 3       | 38 3       | 39<br>      | 40       | 41     | 42 | 43 | 4 |
|               | 11/0/   |        |     |            |      |              |      |            | *= | te |    | - ·  | •    | f+ | Рь  |          | m     | v             | 'n   | -    | tr    | m          | v     | m   | v:4   | m          | _  |    | F       | tr    | 'n   | v     | 'n   | •     | v     | - 1        | tr 1       | m           | v        | m      | 5  | -  |   |
| 86-1A         | 11/06   | M      |     |            | n    | .r 1         | ¥1 J |            |    | •1 |    |      | 3    | -1 | • • |          |       | -             |      |      |       | -          |       | -   |       |            |    |    | Mx      | tr    | m    | v     | m    | -     | М     | tr 1       | n v        | <i>.</i> .4 | m        | m      | s  | tr |   |
|               | 11/07   | М !    |     |            |      | 1 <b>1</b> 1 | 'n   | h <b>r</b> | -  | tr | m  | m    | s    | -  | NeS | 5.       | М     | m             | tr   | -    | tr    | -          | m     | m   | m:4   | tr         | -  | •  | F       | tr    | tr   | m     | v    | •     | v     | - v        | <i>,</i> 1 | n           | tr       | tr     | -  | -  |   |
|               | 11/07   | 141 1  | *1  | v 1        | ш    |              |      |            |    | •• |    |      | •    |    |     |          |       |               |      |      |       |            |       |     |       |            |    |    | Мx      | tr    | ħ    | m     | m    | ٠     | М     | tr r       | n ı        | n:4         | tr       | т      | \$ | -  |   |
|               | 11/08 A | M      | ,   | м          | m .  | tr v         | ,    | m          | -  | •  | m  | m:1  | ,4 s | tr | NeS | s -      | М     | v             | m    | -    | tr    | tr         | v     | v   | m:4   | -          | •  | -  | Мx      | tr    | т    | v     | m    | -     | Μ     | . r        | ז מ        | n:1         | -        | m      | s  | tr |   |
|               | 11/08 B | M      | ,   | v.         | m, i | tr v         | 7 1  | m          | tr | -  | m  | m:1  | ,4 s | tr | NeS | 5 -      | М     | v             | m    | -    | tr    | tr         | m     | v   | m:4   | •          | -  | •  | Мx      | tr    | m    | m     | т    | •     | М     | - v        | <i>,</i> 1 | n:1,4       | -        | m      | \$ | tr |   |
|               |         |        |     |            |      |              |      |            |    |    |    |      |      |    |     | ——       |       |               |      |      | <br>• |            |       |     |       | _ <u>.</u> |    | ,  | <br>F   |       |      | ~~~   |      |       | •     | <br>- 1    |            |             | • • •    | tr     |    |    | - |
| 91-1 <b>B</b> | 91-1B-B | M      | Ý   | M          | n    | tr v         | 7    | m          | tr | •  | m  | m:4  | •    | -  | Nes | s -<br>- |       |               |      |      |       |            |       |     |       |            |    | -  | _       |       | -    |       | _    |       |       | - 1<br>- V |            |             |          | tr     |    |    |   |
|               |         |        |     |            |      |              |      |            |    |    |    |      |      |    | Pn  | -        | m     | v             | 10   |      |       | ш          | 141   | 111 | ш.,   | -          | •  | -  | Mx      |       |      |       |      |       |       | tr 1       |            |             |          | tr     |    |    |   |
|               |         | • • •  |     |            |      |              |      |            |    |    | _  |      | _    |    | Nes | s -      | v     | м             | m    |      | tr    | m          | м     | m   | v:4   | -          |    | -  | F       | -     |      |       |      |       |       | • t        |            |             |          | m      |    |    |   |
|               | 91-1B-D | M<br>M |     |            |      |              |      |            |    |    |    |      |      |    |     | s -      |       |               |      |      |       |            |       |     |       | -          | -  | -  | F       |       |      |       |      |       |       | · t        |            | ,           | tr       | tr     | -  | -  |   |
|               | 91-1B-F | M<br>M |     |            |      |              |      |            |    |    |    |      |      |    |     | s -      |       |               |      |      |       |            |       |     |       | -          | -  | -  | F       | tr    | tr   | m     | tr   |       | v     | - t        | тν         | r:4         | tr       | tr     | -  | -  |   |
|               | 91-1B-G | 141    | IVI | v          | ш    |              | 11   | •1         | 14 |    | •1 |      | -    |    |     | s -      |       |               |      |      |       |            |       |     |       | -          | -  | -  | F       | tr    | -    | m     | m    | -     | v     | tr t       | ar v       | r:4         | •        | tr     | -  | •  |   |
|               |         |        |     |            |      |              |      |            |    |    |    |      |      |    |     |          | ·     |               |      |      |       |            |       |     |       |            |    |    |         |       |      |       |      |       | <br>M | - :        |            |             | <u> </u> | <br>•  |    |    | - |
| 93-1A         | 12/18   | М      | m   | М          | m    | tr           | m    | tr         | •  | tr | ŋ  | m:1, | 4 -  | -  |     |          |       |               |      |      |       |            |       |     | m:1,4 |            |    | -  |         | _     |      |       |      |       |       | - :<br>- t |            |             |          | -      |    |    |   |
|               |         |        |     |            |      |              |      |            |    |    |    |      |      |    | Ne  | S -      | M     | v             | m    | •    | ιr    | ξĽ         | m     | 12  | Ш;4   | 61         | •  | -  | г<br>Мх |       |      |       |      |       |       |            | -          |             |          | -<br>m |    |    |   |
|               |         |        |     |            |      |              |      |            |    |    |    |      |      |    | DL  |          | ••    | v             | -    | **   | **    | t <b>r</b> |       | t۳  | m:4   | tr         |    | -  | F       |       |      |       |      |       |       | - t        |            |             | -        |        | -  | _  |   |
|               | 12/19   | М      | Ŷ   | v          | m    | tr           | m    | tr         | tr | tr | 'n | m    | •    | -  | rn  | -        | v     | ¥             | 111  | ιI   |       | 14         | -41   |     |       | ••         |    |    | Mx      |       |      |       |      |       |       | tr п       |            |             | tr       | m      |    |    |   |
|               |         |        | _   | <b>-</b> - |      |              |      |            |    |    |    |      |      |    |     |          |       |               |      |      |       |            |       |     |       |            |    |    | ,MLX    | ur    | ur   | •<br> | •    |       | •<br> | <u>г</u> л | ц і<br>—   |             | ur       | ла<br> | •  | •  |   |
|               |         |        | -   |            |      |              |      |            |    |    |    | -    |      |    |     |          |       |               |      |      |       |            |       |     |       |            |    |    |         |       |      |       |      |       |       |            |            |             |          |        |    |    |   |
|               |         |        |     |            |      |              |      |            |    |    |    |      |      |    |     |          |       |               |      |      |       |            |       |     |       |            |    |    |         |       |      |       |      |       |       |            |            |             |          |        |    |    |   |
|               |         |        |     |            |      |              |      |            |    |    |    |      |      |    |     |          |       |               |      |      |       |            |       |     |       |            |    |    |         |       |      |       |      |       |       |            |            |             |          |        |    |    |   |
|               |         |        |     |            |      |              |      |            |    |    |    |      |      |    |     |          |       |               |      |      |       |            |       |     |       |            |    |    |         |       |      |       |      |       |       |            |            |             |          |        |    |    |   |
|               |         |        |     |            |      |              |      |            |    |    |    |      |      |    |     |          |       |               |      |      |       |            |       |     |       |            |    |    |         |       |      |       |      |       |       |            |            |             |          |        |    |    |   |
|               |         |        |     |            |      |              |      |            |    |    |    |      |      |    |     |          |       |               |      |      |       |            |       |     |       |            |    |    |         |       |      |       |      |       |       |            |            |             |          |        |    |    |   |

\_\_\_\_ \_\_\_. ..... ...... .....

| Sample  | Thin     | Ro | ck n | ine          | ralo | gy  |    |    |    |       |      |      |       |    |    | Mine | ralo | ogy o | f roc | k-pc | ores a | and i | nter | stice | 6      |      |              |    |       |            |    |    |    |    |    |      | natrix-M         | ς, |    |      |      |   |
|---------|----------|----|------|--------------|------|-----|----|----|----|-------|------|------|-------|----|----|------|------|-------|-------|------|--------|-------|------|-------|--------|------|--------------|----|-------|------------|----|----|----|----|----|------|------------------|----|----|------|------|---|
|         | section  |    | _    |              |      | _   | _  | _  |    |       |      |      |       |    |    |      |      |       |       |      |        |       |      |       |        |      |              |    | fract |            |    |    |    |    |    |      |                  |    |    |      |      |   |
| no.<br> | no.      | 1  | 2    | 3            | 4    | -5  | 6  |    | 8  | 9<br> | 10   | - 1  | 1<br> | 12 | 13 | 15   | 16   | 17    | 18    | 19   | 20 :   | 21 :  | 22 2 | 23 2  | 4 25   |      | 26 27        | 28 | 30    | 31         | 32 | 33 | 34 | 35 | 36 | 37   | 38 39            | 40 | 4  | 1 42 | 2 4: | 3 |
| 105-1A  | 13/19    | м  | М    | М            | m    | tr  | m  | tr | -  | m     | m    | ı tr | :1,4  | -  | -  | NeS  | tr   | м     | v     | m    | - 1    | tr 1  | ir t | r ti  | m:1,   | ,4 t | :r -         | •  | F     | ŝ <b>L</b> | tr | tr | tr | -  | М  | -    | t <del>r</del> - |    | -  | -    |      |   |
|         |          |    | _    |              |      |     |    |    |    |       |      |      | _     | _  |    | NeS  | •    | М     | m     | m    | • 1    | m -   | • 1  | tr ta | m:1.   | ,4 t | tr -         | •  |       |            |    |    |    | _  |    |      |                  |    |    |      |      |   |
| 107-1A  | 107-1A-A | м  | М    | v            | m    | tr  | m  | tr | 'n |       |      | -    | _     | -  | -  | NeS  | -    | м     | м     | m    | - :    | tr    | tr 1 | M     | r - 1  |      |              | •  | Mx    | tr         | tr | м  | m  | -  | v  | М    | m m:4            | -  | m  | -    |      |   |
|         |          |    |      |              |      |     |    |    |    |       |      |      |       |    |    |      |      |       |       |      |        |       |      |       |        |      |              |    | F     | tr         | tr | tr | tr | -  | m  | •    |                  | -  | Μ  | -    | -    |   |
|         |          |    |      |              |      |     |    |    |    |       |      |      |       |    |    |      |      |       |       |      |        |       |      |       |        |      |              |    | F     | tr         | tr | М  | m  | -  | tr | -    | mi -             | -  | m  | -    | -    |   |
|         | 107-1A-B | М  | М    | v            | m    | tr  | v  | tr | tr | •     | m    | •    |       | •  | -  | Ph   | •    | v     | М     | m    | - 1    | tr 1  | r l  | M ·   | -      | -    | • -          | -  | F     | tr         | tr | v  | v  | •  | tr | -    | t <b>r</b> -     | -  | m  | -    | -    |   |
|         |          |    |      |              |      |     |    |    |    |       |      |      |       |    |    | NeS  | -    | v     | v     | m    | - :    | tr    | tr v | 7 11  | 1 -    | -    |              | -  | F     | tr         | tr | v  | v  | -  | m  | •    | m -              | -  | m  | -    | -    |   |
|         | 107-1A-F | М  | М    | $\mathbf{v}$ | m    | tr  | m  | tr | tr | tı    | r tr | tr   | : 1,4 | -  | -  | Ph   | -    | m     | М     | tr   | tr 1   | tr 1  | ir l | Мл    | n m:1, | ,4 t | <b>r</b> -   | -  | F     | tr         | •  | М  | m  | -  | tr | •    |                  | -  | •  | -    | -    |   |
|         |          |    |      |              |      |     |    |    |    |       |      |      |       |    |    | Ph   | •    | tr    | m     | tr   | •      | tr i  | m l  | Mit   | t –    | -    |              | -  | Mx    | tr         | tr | v  | v  | -  | v  | -    | m M              | tr | т  | -    | -    |   |
|         |          |    |      |              |      |     |    |    |    |       |      |      |       |    |    | Ph   | -    | tr    | М     | m    | - 1    | m 1   | r t  | n N   | f M:1  | ,4 t | <b>:</b> r - | -  |       |            |    |    |    |    |    |      |                  |    |    |      |      |   |
|         | 107-1A-G | М  | v    | М            | m    | tr  | Ť. | tr | tr | ti    | r m  | tr   | :1,4  | -  | -  |      |      |       |       |      |        |       |      |       | : M:1  | ,4 t | r -          | -  | F     | tr         | tr | v  | М  | •  | m  | -    | <b>r</b> -       | tr | -  | •    |      |   |
|         |          |    |      |              |      |     |    |    |    |       |      |      |       |    |    | NeS  |      |       |       |      |        |       |      |       |        | -    |              | -  | Мx    | tr         | m  | v  | v  | •  | М  | - :  | m M              | m  | m  | •    | -    |   |
|         | 107-1A-I | М  | v    | Μ            | m    | tr  | Ť. | tr | tr | t     | r m  | tr   | :4    | -  | -  | Ph   | -    | v     | v     | m    | m i    | tr    | T V  | / Π   | 1.     | •    |              | •  | F     | tr         | m  | tr | tr | -  | М  | - :  | m -              | -  | tr | -    | •    |   |
|         |          |    |      |              |      |     |    |    |    |       |      |      |       |    |    |      |      |       |       |      |        |       |      |       |        |      |              |    | F     |            |    |    |    |    |    |      | mi -             | -  | 'n | •    | -    |   |
|         |          |    |      |              |      | . — |    |    |    |       |      |      |       |    |    |      |      |       |       |      |        | ,     |      |       |        |      |              |    | M     | tr         | tr |    | v  | -  | v  | tr : | m m:4            | tr | m  | -    | -    |   |
| 111-1A  | 14/20A   | М  | m    | v            | m    | tr  | v  | m  | -  | m     | m    | t    | г.1,4 | -  | •  |      |      |       |       |      |        |       |      |       | M:1    | 1    | м.           | -  | F     | tr         | •  | m  | м  | -  | tr | • 1  | м                | m  | tr | -    | -    |   |
|         |          |    |      |              |      |     |    |    |    |       |      |      |       |    |    | Ph   |      |       |       |      |        |       |      |       |        | -    | • -          | •  | F     | tr         | tr | m  | v  | -  | Μ  | - 1  | <b>r</b> -       | -  | tr | -    | •    |   |
|         |          |    |      |              |      |     |    |    |    |       |      |      |       |    |    | Ph   |      |       |       |      |        |       |      |       |        |      | • •          |    | F     | tr         | tr | Μ  | М  | •  | tr | - 1  | r M:1            | Μ  | tr | •    | -    |   |
|         |          |    |      |              |      |     |    |    |    |       |      |      |       |    |    | Ph   |      |       |       |      |        |       |      |       |        |      | м -          |    | Мx    |            |    |    |    |    |    |      | n m:1,4          | v  | m  | -    | -    |   |
|         | 14/20B   | Μ  | m    | v            | т    | tr  | v  | m  | -  | m     | tr   | ŧ    | r:4,5 | -  | -  | Ph   |      |       |       |      |        |       |      |       |        |      | • •          |    | F     |            |    |    |    |    |    |      | ir -             | -  | m  | -    | -    |   |
|         |          |    |      |              |      |     |    |    |    |       |      |      |       |    |    | Ph   | -    | tr    | м     | tr   | - :    | m     | ir 1 | ir N  | 1 •    | •    | • -          | •  | Mx    |            |    |    |    |    |    |      |                  |    |    | -    |      |   |
|         |          |    |      |              |      |     |    |    |    |       |      |      |       |    |    |      |      |       |       |      |        |       |      |       |        |      |              |    | Mx    | tr         | tr | (r | tr | -  | tr | - 1  | т m:4,5          | м  | tr | -    | -    |   |

\_\_\_\_\_

------

\_\_\_\_

| Sample     | Thin     | Ro | kπ | liner | ralog | SY. |   |    |   |    |    |             |     |      | Mi | пста | logy | ofro | xk-j  | ores | s and | l inte | rstic | es  |       |      |      |    |       |      | ~    |       |      |       |      |     | mati | nx-Mx,     |          |    |    |    | сţ |
|------------|----------|----|----|-------|-------|-----|---|----|---|----|----|-------------|-----|------|----|------|------|------|-------|------|-------|--------|-------|-----|-------|------|------|----|-------|------|------|-------|------|-------|------|-----|------|------------|----------|----|----|----|----|
|            | section  |    |    |       |       |     |   |    |   |    |    |             |     |      |    |      |      |      |       |      |       |        |       |     |       |      |      |    | fract | ures | in b | recci | ia m | atrix | -FM  | x   |      |            |          |    |    |    |    |
| ño.        | no.      | 1  | 2  | 3     | 4     | 5   | 6 | 7  | 8 | 9  | 10 | 11          | 12  | 2 13 | 15 | 10   | 5 17 | 18   | \$ 19 | 20   | 21    | 22     | 23    | 24  | 25    | 26   | 27 2 | 28 | 30    | 31   | 32   | 33    | 34   | 35    | 36   | 37  | 38   | 39         | 40       | 41 | 42 | 43 | 44 |
| 123-1A     | 123-1A-A | м  | м  | v     | m     | tr  | m | tr |   | m  | tr | tr          | -   | -    | Ph | -    | tr   | tr   | -     | -    |       | -      | tr    | -   | M:4   | tr - |      |    | F     | tr   | tr   | tr    | tr   | -     | tr   |     | m    | v:1,4      | tr       | -  |    | -  |    |
|            |          |    |    |       |       |     |   |    |   |    |    |             |     |      |    |      | Μ    |      |       |      |       |        |       |     |       | -    |      | -  | М     | tr   | tr   | m     | м    | •     | М    | -   | m    | -          | •        | m  | tr | -  |    |
|            | 123-1A-C | М  | m  | m     | tr    | tr  | m | tr | - | tr | tr | tr:4        | -   |      | Ph | •    | m    | m    | m     | -    | tr    | tr     | М     | m   | -     | М    |      | •  | F     | tr   | tr   | М     | М    | -     | М    | -   | m    | v:4        | m        | tr | -  | -  |    |
|            | 123-1A-D |    |    |       |       |     |   |    |   |    |    |             |     |      |    |      |      |      |       |      |       |        |       |     |       | М    |      | •  | F     | tr   | •    | tr    | М    | -     | tr   | -   | tr   | m:4        | m        | tr | -  | •  |    |
| 129-1A     | 129-1A-B | м  | m  | m     | tr    | tr  | m | tr | - | tr | tr | tr:4        | •   | -    | Pt |      | M    | Г M  | 1. tr | -    | tr    | tr     | м     | m i | m:4   | tr   |      | •  | F     | tr   | -    | м     | м    | -     | tr   | -   | •    | tr:4       | tr       | tr | -  | -  |    |
|            | 129-1A-C | М  | м  | m     | tr    | tr  | m | tr | - | tr | m  | tr:4        | •   | -    | Pt | ı -  | tı   | M    | ( m   | ı -  | tr    | tr     | tr    | М   | m:4   | tr   | • •  | -  |       |      |      |       |      |       |      |     |      |            |          |    |    |    |    |
|            | 129-1A-E | М  | m  | М     | tr    | tr  | m | tr | - | m  | m  | tr:1,       | 4 - | •    | Pł | - 1  | -    | -    | •     | -    | tr    | -      | tr    | tr  | M:1,4 | М    | • •  | -  | F     | tr   | tr   | М     | m    | •     | m    | -   | v    | -          | m        | tr | -  | -  |    |
| 135-1A     | 15/23A   | м  | v  | v     | m     | tr  | v | tr | - | m  | m  | m:1,<br>4,5 | , s |      | P  | 1 -  | 'n   | ı m  | ı tı  | •    | tr    | tr     | М     | ·   | •     | -    | •    | -  | F     | tr   | tr   | tr    | tr   | -     | m    | -   | v    | -<br>M:1,4 | <b>m</b> | -  | s  | -  | భ  |
|            |          |    |    |       |       |     |   |    |   |    |    | .,.         |     |      |    |      |      |      |       |      |       |        |       |     |       |      |      |    | F     | tr   | tr   | tr    | tr   | -     | М    | -   | m    | -          | tr       | tr | -  | -  |    |
|            |          |    |    |       |       |     |   |    |   |    |    |             |     |      |    |      |      |      |       |      |       |        |       |     |       |      |      |    | Мx    | tr   | tr   | m     | m    | -     | m.   | -   | m I  | M:1,4      | М        | tr | \$ | -  |    |
|            | 15/23B   | М  | v  | v     | m     | tr  | m | tr | - | m  | m  | m:1<br>4,5  | , s | -    | P  | 1 -  | п    | ı N  | 4.    | -    | tr    | tr     | m     | m   | -     | m    | - ·  | -  | F     | tr   | •    | m     | М    | -     | tr - | -   | m    | v:1,4      | m        | tr | •  | -  |    |
|            |          |    |    |       |       |     |   |    |   |    |    |             |     |      |    |      |      |      |       |      |       |        |       |     |       |      |      |    | Mx    | tr   | tr   | tr    | tr   | -     | m ·  |     | m ]  | M:1,       | М        | ŧr | s  | -  |    |
|            |          |    |    |       |       |     |   |    |   |    |    |             |     |      |    |      |      |      |       |      |       |        |       |     |       |      |      |    |       |      |      |       |      |       |      |     |      | 4,5        |          |    |    |    |    |
|            | 16/21    | м  | v  | v     | tr    | tr  | m | tr | - | m  | m  | tr:4        |     | -    | P  | h -  | . j  | á N  | ní t  | r -  | tr    | tr     | m     | v   | m:4   | м    | -    | -  | F     | tr   | tr   | tr    | tr   | -     | м.   | - 1 | tr - |            | tr       | tr | -  | -  | 15 |
|            |          |    |    |       |       |     |   |    |   |    |    |             |     |      |    |      |      |      |       |      |       |        |       |     |       |      |      |    | F     | tr   | tr   | tr    | tr   | -     | tr.  | - 1 | m -  | -          | М        | tr | -  | -  |    |
|            |          |    |    |       |       |     |   |    |   |    |    |             |     |      |    |      |      |      |       |      |       |        |       |     |       |      |      |    | F     | tr   | -    | v     | М    | -     | m.   | - 1 | v ·  | •          | v        | tr | -  | •  |    |
| <br>146-1A | UK-146 M | м  | tr | м     | tr    | tr  | m | tr |   | -  | tr |             |     |      |    |      |      |      |       |      |       | _      |       |     |       |      |      |    | F     | tr   | tr   | v     | m    | M     | v -  | • 1 | m -  |            |          | tr | -  | -  |    |
|            | UK-146 Z |    |    |       |       |     |   |    |   |    |    |             |     |      |    |      |      |      |       |      |       |        |       |     |       |      |      |    | F     | tr   | tr   | v     | m    | М     | v.   | . 1 | m -  |            | -        | tr | •  | -  |    |

\_\_\_\_\_

\_\_\_\_

| Sample     | Thin<br>section | Ro    | ck n   | oine | raio | gy |       |    |        |       |    |              |          |          | Mi  | ncrai | logy | of re | ck-p   | XO.FES | s and | inte   | rstic | 5    |                      |      |      | Mine<br>fract |        | -  |    |      | -       |             |               | atrix-      | Мх,   |       |              |    | C    |
|------------|-----------------|-------|--------|------|------|----|-------|----|--------|-------|----|--------------|----------|----------|-----|-------|------|-------|--------|--------|-------|--------|-------|------|----------------------|------|------|---------------|--------|----|----|------|---------|-------------|---------------|-------------|-------|-------|--------------|----|------|
| nd.        | л0.             | 1     | 2      | 3    | 4    | 5  | 6     | 7  | 8      | 9     | 10 | 11           |          | 12 13    | 15  | 16    | 5 17 | 7 18  | 19     | 20     | 21    | 22     | 23 :  | 24 2 | 25                   | 26 2 | 7 28 | 30            |        |    |    |      |         |             | _             | 8 39        |       | 40    | 41           | 42 | 43 4 |
| 148-1A     | 17/16A          | м     | М      | М    | m    | m  | m     | tr |        | tr    | v  | m:           | i,4 s    | ÷ -      | Ph  | -     | m    | ជា    | tr     | -      | v     | ۷      | m)    | VI 1 | ir:4                 | tr s | -    | F             | tr     | mì | tr | tr - | • 1     | mi ·        | • ¥           | v:1         | 4 t   | tr    | a s          | i  | - 4  |
|            |                 |       |        |      |      |    |       |    |        |       |    |              |          |          | Pb  | -     | tr   | m     | tr     | -      | •     | tr     | in 1  | M 1  | M:1                  | tr - | -    | Мx            | tr     | tr | М  | π    | - 3     | M           | - T           | - a         |       | •     | n s          | 5  | -    |
|            |                 |       |        |      |      |    |       |    |        |       |    |              |          |          |     |       |      |       |        |        |       |        |       |      |                      |      |      | Мх            | tr     | tr | М  | М    | • r     | a -         | <b>-</b> п    | n m:        | ,4 I  | tr    | m i          | 6  | •    |
|            | 17/16B          | М     | nt     | m    | tr   | t# | w     | tz | n      | tr    | tr | v;1          | ,4 :     | 5 -      | Ph  | -     | ir   | m     | tr     | •      | tr    | tr     | V 1   | n )  | M:1,4                | • S  | -    | Ms            | m      | ١r | v  | 713  | • ``    | V ł         | nt v          | v:1<br>3,4  |       | tr    | nt s         | 5  | -    |
|            |                 |       |        |      |      |    |       |    |        |       |    |              |          |          |     |       |      |       |        |        |       |        |       |      |                      |      |      | FMĸ           | •      | tr | -  | -    | - 1     | tr.         |               | M:<br>3,4   |       | -     | - 2          | 5  | •    |
|            |                 |       |        |      |      |    |       |    |        |       |    |              |          |          | 106 |       |      |       | **     |        | ***   |        |       |      |                      |      |      | 160           | ~      | ** |    | 15   |         |             | <b>m</b> 1    | - m:        |       | t#    | <del>.</del> |    |      |
|            | 17/16C          | М     | M      | 75   | ţ1   | ţŢ | দ্যা  | tr | tr     | ţ٢    | 11 | <i>m</i> :   | (,4 9    | 5 -      | _   |       |      |       |        |        |       |        |       |      | n:1,4<br>M:1.4       |      |      |               |        |    |    |      |         |             |               | n vi        |       |       | tr -         |    |      |
|            | 17/16D          | м     | м      | v.   | tr   | tr | m     | tr | tr     | ł٢    | m  | ttı."        | t,4 s    |          |     | -     |      | 141   | •1     |        | u     | u      | 123 1 | r r  | <b>*1</b> -1,4       | u -  | •    |               |        |    |    |      |         |             |               | <b></b>     |       |       |              |    |      |
| <br>155-1A | 18/17A          | м     | M      | v    | m    | tr | v     | tr | t1     | m     | m  | tr:-         | <br>\$ : | <br>\$ - |     |       |      |       |        |        | نىمە  |        |       |      |                      |      |      | Мх            | m      | tr | м  | м    | <br>- ' | v           | tr ?          | đan:        | .,4   | v     | n2 :         | s  | • 2  |
|            |                 |       |        |      |      |    |       |    |        |       |    |              |          |          |     |       |      |       |        |        |       |        |       |      |                      |      |      | FMa           | -      | -  | •  | М    | • 1     | tr          | • •           | •           |       | -     | •            | •  | -    |
|            | 18/178          | М     | ٧      | v    | ۲IJ  | tr | m     | tr | tr     | m     | m  | <b>tr:</b> 1 | (,4 :    | s -      | Pn  | •     | a    | М     | tr     | -      | t٢    | tr 🛛   | M     | n -  |                      | -    | •    |               |        |    |    |      |         |             |               | á m:        | ·     |       |              |    |      |
|            |                 |       |        |      |      |    |       |    |        |       |    |              |          |          | Ph  | -     | т    | М     | tr     | •      | tr    | tr :   | m I   |      | <b>vi:1</b> ,<br>I,S | ti - | -    | FMx           | ţţ     | tr | tr | a,   | - i     | M           | - τ           | a M:        | 4,1 : | ŧτ    | tr -         | -  | -    |
|            | 18/17C          | М     | ٧      | ۷    | m    | tr | m     | tr | រេ     | m     | D  | tr.)         | 1,4 :    | s •      | Ph  | -     | m    | તા    | tr     | •      | tr    | tr i   | m ?   | a n  | 4:1,4                | tr - | -    | Мx            | m      | tr | v  | v    |         | v           | m ?           | M v:1<br>34 |       | v     | m            | 5  | -    |
|            | 18/170          | м     | м      | v    | m    | t۳ | v     | tr | tr     | m     | v  |              |          | s -      |     |       |      |       |        |        |       |        |       |      |                      |      |      | Mix           | tr     | ť  | ν  | М    | - :     | <b>17</b> . | \$ <b>7</b> \ | , 10:<br>1  |       | m     | tr :         | s  | -    |
|            |                 |       |        |      |      |    |       |    |        |       |    | 3,4          |          |          |     |       |      |       |        |        |       |        |       |      |                      |      |      | 16.           | -      |    |    | ***  | _       | m           | te 1          | M           | 1     | v     | 713          | ç  |      |
|            |                 |       |        |      |      |    |       |    |        |       |    |              |          |          |     |       |      |       |        |        |       |        |       |      |                      |      |      | MX            | 'n     | w  | Ŷ  | -11  | •       | 321         |               | ·           |       | •     | 747          | 2  | •    |
|            | 19/22A          | <br>M | <br>tr |      |      |    | <br>m | tr | <br>tr | <br>- | tr |              |          |          | Ph  | <br>- | tr   | <br>m | <br>17 |        | tr    | <br>tr | м .   |      |                      |      |      | Mx            | <br>tr | tr | M  | tr.  | -       | M           | • 1           | <br>r -     |       | <br>- | tr           |    | - 1  |
| 107-111    | 17,000          |       | ••     |      |      |    |       | ., |        |       |    |              |          |          |     |       |      |       |        |        |       |        |       |      |                      |      |      | F             | tr     | tr | v  | tr   | -       | м           | - 1           | <b>T</b> -  |       | -     | -            | •  | -    |
|            | 19/22B          | М     | m      | v    | tr   | tr | m     | tr | tr     |       | ir | _            |          |          |     |       |      |       |        |        |       |        |       |      |                      |      |      | Мx            | ٢r     | tr | v  | m    |         | v           | tr ·          |             |       | -     | tr           | •  | -    |

والمركز المحافظ والمناجع والمتعين والمراجع المحاص والمتعادي والمتعار والمراجع والمراجع والمراجع والمراجع

| Sampie     | Thin<br>section | Ro    | k m | iner  | ralog | gy . |       |        |       |      |      |             |     |    | Mir | eral  | ogy ( | of ro | ck-p  | ores | and   | linte | rstic | cs   |        |    |    |    | Mir<br>frac |      |      |      |      |      |        |       | a ma | trix-M | ĺx,   |          |            |      | cł   |
|------------|-----------------|-------|-----|-------|-------|------|-------|--------|-------|------|------|-------------|-----|----|-----|-------|-------|-------|-------|------|-------|-------|-------|------|--------|----|----|----|-------------|------|------|------|------|------|--------|-------|------|--------|-------|----------|------------|------|------|
| no.        | no.             | 1     | 2   | 3     | 4     | 5    | 6     | 7      | 8     | 9    | 10   | 11          | 12  | 13 | 15  | 16    | 17    | 18    | 19    | 20   | 21    | 22    | 23    | 24   | 25     | 26 | 27 | 28 | 30          | 31   | . 32 | 2 33 | 34   | 35   | 36     | 37    | 38   | 39     | 40    | ) 4      | 14         | 2 4: | 3 44 |
| 175-1A     | 20/13A          | м     | v   | v     | m     | tr   | m     | tr     | tr    | -    | m    | tr:4        | s   | -  | Nes | 5 -   | v     | v     | tr    | -    | tr    | tr    | v     | tr   | v:4    | tr | -  | -  | Mx          | tr   | m    | v    | v    | -    | m      | tr    | v    | v:4    | fr    |          | <b>1</b> c | _    | 25   |
|            | 20/13 <b>B</b>  | М     | v   | v     | m     | tr   | m     | tr     | tr    | -    | m    | tr:4        | s   | -  |     |       |       |       |       |      |       |       |       |      |        |    |    |    |             |      |      |      |      |      |        |       |      | m:4    |       |          | 15         |      | 220  |
|            | 178-1A-A        | м     | m   | m     | tr    | tr   | m     | tr     | m     | tτ   | m    | m:4         | s   | -  | Ph  | •     | м     | m     | •     | tr   | -     | -     | м     | tr   | v:4    | tr | -  | -  | F           | -    | -    | tr   | м    | -    | tr     | -     |      | -      | •     | -        | -          |      |      |
|            |                 |       |     |       |       |      |       |        |       |      |      |             |     |    |     |       |       |       |       |      |       |       |       |      |        |    |    |    | Мx          | m    | tr   | v    | v    | -    | m      | М     | М    | m:4    | tr    | tı       | s          | -    |      |
|            | 178-1A-B        | М     | v   | v     | m     | m    | m     | tr     | m     | tr   | m    | m:4         | s   | -  |     |       |       |       |       |      |       |       |       |      |        |    |    |    | Mx          | v    | m    | v    | v    | -    | m      | М     | М    | m:4    | tr    | π        | t s        | -    |      |
|            | 178-1A-C        | М     | m   | m     | tr    | tr   | m     | tr     | v     | tr   | v    | m:4         | -   | -  | Ph  | -     | tr    | tr    | tr    | •    | tr    | tr    | M     | -    | v:4    | -  | -  | -  |             |      |      |      |      |      |        |       |      |        |       |          |            |      |      |
| 181-1A     | 21/14           | M     | v   | v     | tr    | tr   | m     | tr     | tr    | •    | m    | -           | •   | -  | Ph  | •     | М     | tr    | -     | tr   | -     | •     | m     | tr   | •      | -  | -  | -  | Mx          | 'n   | tr   | v    | v    | -    | v      | m     | m    | •      | -     | m        | -          | •    | 20   |
|            | 22/10           | <br>м | v   | v     | tr    | tr   |       | tr     | tr    | -    | m    | -           | -   | -  | Ph  | m     | М     | tr    | -     | -    | tr    | tr    | м     | m    | -      |    | -  | -  | FMx         |      | _    | tr   | м    | m    | tr     | _     | -    |        | _     |          |            |      | 5    |
|            |                 |       |     |       |       |      |       |        |       |      |      |             |     |    |     |       |       |       |       |      |       |       |       |      |        |    |    |    | Мx          |      |      |      |      |      |        |       |      |        | -     |          | -          |      | 3    |
| 201-B      | 23/12           | See   | tab | le: N | Mine  | rak  | ogy o | of bio | otite | -lam | proj | phyres      | :   |    | Sec | table | :: Mi | іпсг  | alogy | oft  | bioti | te-la | mpro  | ophy | TCS    |    |    |    | See t       | able | Mi   | nera | logy | of b | iotite | e-lar | mpro | ophyre | <br>s |          |            |      | bg   |
| <br>216-1A | 24/9A           | м     | м   | m     | tr    | tr   | m     | tr     | tr    |      | tτ   | -           |     |    | Ph  | -     | m     | tr    | tr    |      | т     | tr    | м     | m    | -      | •  | -  | -  | F           | tr   | •    | v    | м    |      | m      | _     |      |        |       |          |            |      |      |
|            | 24/9B           |       |     |       |       |      |       | tr     |       |      | tr   | •           | -   | -  | Ph  | •     | tr    | tr    | tr    | -    | m     | tr    | M     | m    | -      | -  | -  | -  | F           |      |      |      |      |      | M      |       |      |        | -     | -<br>tr  | -          |      | 20   |
| 223-1A     | 25/15           | M     | v   | m     | tr    | tr   | m     | tr     | tr    | tr   | tr   | m:1,4       | 4 - | -  | Ph  | -     | м     | tr    |       | tr   | tr    | tr    | m 1   | tr   | m:1,4  | tr | •  | -  | F           | tr   | tr   | tr   | м    | •    | м      | -     | tr   | m:1,4  | tr    | tr       | -          |      | 15   |
| 229-1A     | 26/6A           | м     | м   | m     | tr    | tr   | m     | tr     | tr    | tr   | m    | tr:1,4      | ۰.  | -  | Ph  | -     | М     | tr    | tr    | -    | tr    | tr    | Mi    | m    | tr:1,4 | •  | -  | -  | F           | m    | tr   | tr   | m    | •    | м      | -     | m    | tr:1,4 | tr    | tr       |            |      | 20   |
|            |                 |       |     |       |       |      |       |        |       |      |      |             |     |    |     |       |       |       |       |      |       |       |       |      |        |    |    |    |             |      |      |      |      |      |        |       |      | m:1,4  |       |          |            |      |      |
|            | 26/6B           | Μ     | М   | m     | tr    | tr   | m     | tr     | tr    | tr   | m    | m:1,<br>4,5 | -   | -  | Br  | -     | tr    | tr    | tr    | -    | •     | tr    | tr 1  | m    | M:1,5  | tr | -  | -  |             |      |      |      |      |      |        |       |      | m:1,4  |       |          |            |      |      |
|            |                 |       |     |       |       |      |       |        |       |      |      | .,          |     |    |     |       |       |       |       |      |       |       |       |      |        |    |    |    | FMx         | -    | tr   | tr   | m    | _    | 24     |       | -    | M:1,4  | 4-    | <b>4</b> |            |      |      |

| Sampie      | Thin           | Ro | ck n  | liner | alog | y  |       |    |          |       |       |       |     |    | Mi  | nerał | ogy      | of ro | ck-p | ores | and i        | nten  | stice            | 8            |   |     |      |       |                    |     |    |      |      |            | ង ភារ    | atrix-Mx, |    |             |       |     |
|-------------|----------------|----|-------|-------|------|----|-------|----|----------|-------|-------|-------|-----|----|-----|-------|----------|-------|------|------|--------------|-------|------------------|--------------|---|-----|------|-------|--------------------|-----|----|------|------|------------|----------|-----------|----|-------------|-------|-----|
|             | section<br>no. | 1  | ~     | 2     | 4    | 5  | 6     | 2  | ¢        | ö     | 10    | 1)    | 17  | 13 | 15  | 16    | 17       | 10    | 10   | 20   | <b>7</b> 1 / |       |                  | 4 25         |   |     | 7 70 | fract |                    |     |    |      |      |            |          | 8 39      | 40 | 41          | 42    |     |
| no.         | no.            |    |       |       |      |    |       | ;  | <u> </u> |       |       |       |     |    |     |       | <u> </u> |       |      |      | 21           |       | ~~~~             | 4 <i>L</i> S |   | 0 2 | 7 28 |       |                    |     |    |      |      | ~~~~       | اد /<br> |           | 40 | 41          | 42. 4 |     |
| 230-1A      | 230-1A-C       | м  | м     | м     | tr   | ţŗ | m     | ts | tr       | t٢    | ŧr    | m:4   | -   | -  | Ph  |       | m        | m     | tt   | м    | tr (         | r d   | M m              | 1 +          | - | -   | -    | F     | tr                 | -   | -  | M    | м.   | -          | tı       | : -       | -  | -           |       |     |
|             |                |    |       |       |      |    |       |    |          |       |       |       |     |    | Ph  | -     | М        | tr    | •    | tr   |              | ิภ    | т - <del>п</del> | v:1,4        | • | -   | •    |       |                    |     |    |      |      |            |          |           |    |             |       |     |
|             | 230-1A-D       | М  | ۷     | m     | tr   | tr | m     | tr | tr       | tr    | Ø     | tr:1, | ~   | •  | Pb  | -     | М        | TŤ.   | tr   | -    | tr 1         | r d   | v£t              | -            | - | -   | -    | Мx    | tr                 | tr  | М  | M    | - t  | n tr       | , ng     | n:1,      | tr | tr          |       |     |
|             |                |    |       |       |      |    |       |    |          |       |       | 4,5   |     |    |     |       |          |       |      |      |              |       |                  |              |   |     |      |       |                    |     |    |      |      |            |          | 4,5       |    |             |       |     |
| 238-1A      | 27/7A          | м  | м     | m     | tr   | tr | m     | tr | tr       | -     | tr    | -     | ••• | -  | Ph  | ur.   | м        | m     | tr   | -    | tr i         | τŅ    | vi u             | • -          | - | -   |      | F     | tr                 | -   | tr | М    | tr ø | n -        | tı       | • •       |    |             |       |     |
|             | 27/7B          | М  | м     | m     | tr   | tr | m     | tr | tτ       | -     | tr    | -     | -   | -  | Ph  | tr    | м        | #3    | ţ,   | •    | (r (         | z 13  | n m              | ı ~          | ٠ | -   | -    | F     | tr                 | •   | ۲3 | М    | n t  | <b>s</b> - | tr       | -         | •  | •           |       |     |
|             |                |    |       |       |      |    |       |    |          |       |       |       |     |    |     |       |          |       |      |      |              |       |                  |              |   |     |      | Мх    | tr                 | tr  | ¥  | М    | - N  | a tr       | m        | ı -       | -  | tr          | • •   |     |
|             | 27/7C          | М  | М     | v     | m    | tr | m     | tr | tr       | -     | m     | -     | •   | -  |     |       |          |       |      |      |              |       |                  |              |   |     |      | FMx   | tr                 | -   | -  | M    | m t  | г-         | tt       | -         | -  | •           | • •   |     |
|             |                |    |       |       |      |    |       |    |          |       |       |       |     |    |     |       |          |       |      |      |              |       |                  |              |   |     |      | Мх    | m                  | ţī. | M  | ¥    | - 13 | n tr       | m        | l ~       | ٠  | m           |       |     |
| 245-1A      | <br>28/8A      | М  | m     | m     | tr.  | tr | m     | tr | nt.      | -     | т.    |       | s   | -  | Ph  | -     | м        | m     | tr   | М    | π) t         | r N   | <i>i</i> m       |              | - | -   | -    | Mix   | tr                 | tr  | тì | М    | - 11 | n n        | m        | ı -       |    | nt          | s ,   |     |
|             |                |    |       |       |      |    |       |    |          |       |       |       |     |    |     |       |          |       |      |      |              |       |                  | •            |   |     |      | F     | ភា                 | t٢  | m  | m,   | • 1  | T -        | М        | ۲ -       | -  | \$ <b>7</b> | ş ·   |     |
|             | 28/8B          | М  | ۷     | v     | tr   | tr | m     | tr | m        | -     | 171   | •     | s   | 5  |     |       |          |       |      |      |              |       |                  |              |   |     |      | Мx    | tr                 | tr  | v  | ¥ ·  | - v  | m          | v        | •         | -  | m           | s 5   |     |
|             |                |    |       |       |      |    |       |    |          |       |       |       |     |    |     |       |          |       |      |      |              |       |                  |              |   |     |      | Мx    | M                  | tr  | m  | ni - | - 7  | nt tr      | ' т      |           | •  | m           | s -   |     |
| 246-1A      | 246-1A         | м  | м     | m     | tr   | tr | m     | tr | ţr       | •     | ŧr    | -     | •   | •  |     |       |          |       |      |      |              |       |                  |              |   |     |      | -     |                    |     |    | М    | - n  | n -        | tr       | · -       | -  | •           |       | ••• |
| 248-1A      | 29/11          | М  | m     | М     | tr   | tr | m     | tr | Ħ        | -     | tr    | tr:1, | 4.  | •  | Nes |       |          |       |      |      |              |       |                  | [ -          |   |     |      |       |                    |     |    | tr   | . N  | 4.         | М        | [ -       | -  | tr          |       |     |
| 250         |                | м  | <br>m | m     | tr   | tτ |       | tr | tr       | tr    |       | tr.   | •   |    | Ph  | -     | tr       | tr    | .r   | m    | - ti         | r M   | 4 tr             | M:4          | • |     |      | F     | tr                 | tr  | tr | M    | tr N | vi tr      | <br>tr   | • M:1,    | tr | tr          |       |     |
|             |                |    |       |       |      |    |       |    |          |       |       |       |     |    |     |       |          |       |      |      |              |       |                  |              |   |     |      |       |                    |     |    |      |      |            |          | 2,4,5     |    |             |       |     |
| <br>260-11B | 30/4A          | M  | tr    | m     | tr   | tr | <br>m | tr | tr       | <br>m | <br>m | tr:1  |     |    | Ph  | -     | tr       | м     | tr   | tr 1 | tr ti        | <br>m | . 151            | ······       | m |     |      | <br>F | <br>t <del>r</del> | ts  | M  | tr - | - t  | r -        | tr       |           | tr | <br>tr      | • •   |     |
| 200 20      |                |    |       |       |      |    |       |    | _        |       |       |       |     |    |     |       |          |       |      |      |              |       |                  |              |   |     |      |       | t <b>r</b>         | tr  | М  | tr   | . 1  | p -        | tr       | tri       | М  | tr          |       |     |
|             | 30/4B          | М  | м     | π     | tr   | tr | m     | វេ | tr       | m     | m     | tr:1, | 4 - | ٠  | NeS | -     | ŧr       | М     | tr   | - (  | tr ti        | . 101 | n n              | tr:1,4       | М | -   | -    | Mx    | <b>m</b>           | tr  | M  | tr   | - v  | tr.        | 101      | m:1       | М  | m           | • •   |     |

|      | _     |              |          |      |
|------|-------|--------------|----------|------|
| TADI | - E ( | - 116        | ( a a mt |      |
| TABL |       | <b>)-   </b> | ECOILI   | 1.1. |

| Sample     | Thin<br>section | Ro  |       |     |     |      |       |      |           |       |     |      |        |     |      |     |      |      |       | -    | -    | s and |        |     |     |       |    |    |    |     |      | ~    |      |       |       |          | , brea<br>-FM: |       | mat | rix-Mx, |    |    |    |    | c <u>j</u> |
|------------|-----------------|-----|-------|-----|-----|------|-------|------|-----------|-------|-----|------|--------|-----|------|-----|------|------|-------|------|------|-------|--------|-----|-----|-------|----|----|----|-----|------|------|------|-------|-------|----------|----------------|-------|-----|---------|----|----|----|----|------------|
| no         | no.             | 1   | 2     | 3   | 4   | 5    | 6     | 7    | 8         | ş ş   | )   | 10   | 11     | 12  | 2 13 | 15  | 16   | 17   | ' 18  | 19   | 20   | 21    | 22     | 23  | 24  | 25    | 26 | 27 | 28 | 30  | 3:   | 1 32 | 2 3  | 33 :  | 34    | 35       | 36             | 37    | 38  | 39      | 40 | 41 | 42 | 43 | 44         |
| 262-1A     | 31/18A          | м   | v     | v   | tr  | tr   | m     | tı   | : t:      | r r   | n   | m    | tr:1   | -   | -    |     |      |      |       |      |      |       |        |     |     |       |    |    |    | Мx  | m    | ı tr | · I  | m I   | m     |          | m              | m     | м   | m:1     | m  | tr | -  | •  | 25         |
|            |                 |     |       |     |     |      |       |      |           |       |     |      |        |     |      |     |      |      |       |      |      |       |        |     |     |       |    |    |    | Мx  | m    | ı tr |      | m 🛛   | М     | -        | m              | m     | М   | tr:1    | m  | tr | -  | -  |            |
|            | 31/18B          | М   | М     | т   | tr  | tr   | m     | tı   | t         | r r   | n   | tr   | tr:4   | -   | -    | Ph  | -    | m    | М     | tr   | •    | tr    | tr     | m   | tr  | -     | М  | -  | -  | F   | tr   | tr   | 1    | M     | m     | -        | tr             | •     | М   | tr:4    | М  | m  | -  | •  |            |
| 263-1A     | 263             | м   | tr    | m   | tr  | tr   | m     | tı   | r t       | r t   | r   | m    | tr:4   | -   | -    | Ph  | -    | -    | м     | -    | -    | -     | tr     | m   | tr  | m:4   | tr |    |    | F   | tr   | tr   |      | м     | tr    | •        | tr             | -     | ŧr  | -       |    | tr | •  | -  |            |
|            | 263-1A-B        | М   | m     | m   | tr  | tr   | m     | t t  | : t       | r 1   | n   | m    | -      | •   | •    | Ph  | -    | Μ    | M     | -    | •    | •     | -      | tr  | -   | -     | М  | -  | -  | F   |      |      | 1    | M     | tr    | -        | tr             | -     | tr  | -       | М  | -  | -  | -  |            |
|            |                 |     |       |     |     |      |       |      |           |       |     |      |        |     |      |     |      |      |       |      |      |       |        |     |     |       |    |    |    | F   | ŧr   |      | 1    | m     | •     | -        | tr             | -     | m   | -       | М  | •  | -  | -  |            |
| <br>265-1A | 263-1A-B1       | м   | м     | m   | tr  | tr   | <br>m | tı   | t t       | r -   |     | tr   | -      | -   |      | NeS | -    | м    | m     | tr   | tr   | tr    | tr     | m   | m   | -     | -  | -  | -  |     |      |      |      |       |       |          |                |       |     |         |    |    |    |    |            |
|            | 263-1A-B2       | М   | М     | М   | tr  | tr   | m     | tr   | t         | г -   | . 1 | m    | tr:1,4 | 4 - | -    | NeS | -    | -    | -     | -    | -    | -     | •      | •   | •   | M:1   | -  | -  | -  | F   | tr   | m    | 1    | M     | М     | -        | m              | -     | m   | -       | -  | tr | -  | -  |            |
| <br>271-1A | 32/3A           | м   | v     | v   | tr  | tr   |       | tı   | r t       | r     | tr  | m    | m:1,   | 4 s | •    | Ph  | •    | v    | tr    | -    | tr   | -     | tr     | m   | tr  | M:1,4 | -  |    | -  | F   |      | -    |      | tr :  | м     | <b>.</b> | tr             |       |     | m:4     | -  | -  |    |    | 4          |
|            |                 |     |       |     |     |      |       |      |           |       |     |      |        |     |      |     |      |      |       |      |      |       |        |     |     |       |    |    |    | F   | tr   | tr   | : 1  | tr '  | v     | -        | m              | -     | m   | v:1,    | tr | tr | -  | -  |            |
|            |                 |     |       |     |     |      |       |      |           |       |     |      |        |     |      |     |      |      |       |      |      |       |        |     |     |       |    |    |    |     |      |      |      |       |       |          |                |       |     | 4,5     |    |    |    |    |            |
|            |                 |     |       |     |     |      |       |      |           |       |     |      |        |     |      |     |      |      |       |      |      |       |        |     |     |       |    |    |    | Мx  | tr   | t m  | 1    | m     | М     | -        | ш              | tr    | m   | M:1-5   | tr | tr | 5  | -  |            |
|            | 32/3B           | м   | v     | v   | tr  | tı   | m     | i ti | r t       | r     | tr  | m    | m:1,   | 4 s | -    | Ph  | -    | v    | tr    | tr   | tr   | ŧr    | tr,    | m   | m   | M:1,4 | tτ | -  | -  | Мx  | tı   | t tr | . 1  | tr    | m     | tr       | tr             | tr    | m   | M:4,    | tr | tr | s  | -  |            |
|            |                 |     |       |     |     |      |       |      |           |       |     |      |        |     |      |     |      |      |       |      |      |       |        |     |     |       |    |    |    |     |      |      |      |       |       |          |                |       |     | 1,5     |    |    |    |    |            |
|            | 32/3C           | М   | М     | m   | tr  | tr   | m     | tı   | r t       | r     | tr  | tr   | tr:4   | \$  | -    | Ph  | •    | tr   | ŧr    | tr   | m    | m     | tr     | m   | М   | M:4,1 | tr | -  | •  |     |      |      |      |       |       |          |                |       |     |         |    |    |    |    |            |
| 276-1A     | 276-1A          | See | e tab | le: | Min | era  | ogy   | of b | -<br>ioti | te-la | amp | prop | hyre   | 5   |      | See | tabl | c: M | liner | alog | y of | bioti | ite-la | mpi | oph | yres  |    |    |    | See | tabl | e: M | line | eralo | ×gy   | of b     | iotite         | :-lar | npr | ophyres |    |    |    |    |            |
| <br>276-1B | 276-1B          | See | tab   | le: | Min | eral | logy  | of b | ioti      | te-la | amp | гор  | hyre   | 5   |      | See | tabl | e: M | liner | alog | y of | bioti | itc-la | mpi | oph | vres  |    |    |    | See | tabl | e: M | line | eralo | ogy - | of b     | iotite         | e-lar | npr | ophyres |    |    |    |    |            |

280-1A 33/5 M M m tr tr m tr m tr m:1,4 - . NeS tr M m . . . tr m - M:1,4 tr - . F tr tr v v tr m . tr m:4 tr m - . 5

NeS tr Mitr - Mi - tr mi - tr:1 - - -

| Sample | Thin           | Ro | k mi | nera | logy         |              |     |      |          |    |                |    |    | Mir | seral      | logy | of ro | xk-pa | ores : | and ir | ters | tices |               |    |     |    | Min | eraio    | gy o | f frac | ctures       | s-F, b         | receis       | a mat | trix-Mx,       |    |         |      |    |
|--------|----------------|----|------|------|--------------|--------------|-----|------|----------|----|----------------|----|----|-----|------------|------|-------|-------|--------|--------|------|-------|---------------|----|-----|----|-----|----------|------|--------|--------------|----------------|--------------|-------|----------------|----|---------|------|----|
| ng.    | section<br>no. | 1  | 2    | 3    | 4 :          | 5 6          | 7   | 8    | 9        | 10 | 11             | 12 | 13 | 15  | 16         | 5 17 | 18    | 19    | 20     | 21 Z   | 2 23 | 3 24  | 25            | 26 | 27  | 28 |     |          |      |        | а та<br>34 : |                | FMx<br>36 37 | 7 38  | 39             | 40 | 41      | 42 4 | 43 |
|        |                |    |      |      |              |              |     |      |          |    |                |    |    |     |            |      |       |       |        |        |      |       |               |    |     |    |     |          |      |        |              |                |              |       |                |    |         |      |    |
| 287-1A | 34/2           | М  | t).  | m    | tr t         | .r (         | n t | r tr | m        | m  | nı:1,<br>4,5   | •  | -  | Net | <b>5</b> - | М    | m     | tr    | •      | tr ta  | m    | tr    | v:4,5         | v  |     | •  | Мx  | m        | tr   | v      | m, ·         | - N            | đ tr         |       | M:1,<br>4,5    | М  | tr      |      | •  |
|        |                |    |      |      |              |              |     |      |          |    |                |    |    |     |            |      |       |       |        |        |      |       |               |    |     |    | Мх  | m        | ir   | v      | ν.           | - N            | aí tr        | М     | m:1,<br>4,5    | m  | tr      |      |    |
|        |                |    |      |      |              |              |     |      |          |    |                |    |    |     |            |      |       |       |        |        |      |       |               |    |     |    | F   | <i>m</i> | tr   | tr     | tr -         | - N            | <u>л</u> .   |       | M:4,5          | М  | tr      |      |    |
| 289-1A | 289-1A-A       | М  | м    | ញ    | t <u>r</u> 1 | 7 F          | n ( | r tr | М        | ш  | m:1,<br>2.4.5  |    | -  |     |            |      |       |       |        |        |      |       |               |    |     |    | Mx  | tr       | tr   | tr     | tr -         | - <u>a</u>     | a -          |       | M:1,<br>2,4,5  | М  | tr      |      |    |
|        | 200 1 4 D      |    |      |      | <b>.</b> .   |              |     |      |          |    |                |    |    |     |            |      |       |       |        |        |      |       |               |    |     |    | F   |          |      |        |              |                | r -          |       |                |    |         |      |    |
|        | 289-1A-B       | M  | n)   | m    | 11           | a r          | n t | r tr | , WI     | DJ | m:1,<br>2,4,5  |    | -  |     |            |      |       |       |        |        |      |       |               |    |     |    | Мх  | tr       | tr   | tr     |              | - <del>п</del> | 2 -          |       | M:1,           | М  | tr      |      |    |
|        |                |    |      |      |              |              |     |      |          |    | , <b>.</b>     |    |    |     |            |      |       |       |        |        |      |       |               |    |     |    | FMx | tr       | tr   | tr     |              | , tı           | r -          |       | 2,4,5<br>M:2,4 | M  | tr      |      |    |
| 290-1A | 290-1A         | М  | л    | m    | tr           | er r         | n t | r tr | 'n       | m  | m:1,<br>2,4,5  |    | -  |     |            |      |       |       |        |        |      |       | m:4           |    |     |    | Мx  | m        | tr   | m      | tr -         | N              | 1 tr         |       | M:1,<br>2,4,5  | m  | m       |      | -  |
|        |                |    |      |      |              |              |     |      |          |    |                |    |    | Ph  | -          | -    | -     | -     | - 1    | tr tr  | m    | ţŗ    | M:1,<br>4,5,2 | М  |     |    |     |          |      |        |              |                |              |       | .,.,-          |    |         |      |    |
| 296-1A | 35/1A          | м  | v    | m    | 17           | tr r         | n t | r tr | m        | ţ, | m:1,<br>2,4,5  |    | -  | Ph  | -          | tr   | tr    | tr    | - 1    | m tr   | v    | м     | M:1,<br>2,4,5 | м  | • • |    | Mx  | tr       | tr   | tr     | М -          | v              | •            |       | m:1,<br>2,4,5  | n) | tr -    |      |    |
|        | 35/1B          | М  | m    | цл   | n)           | t <b>r</b> r | n t | r tr | <i>m</i> | m  | m:1,<br>2,4,5  |    |    | Ph  |            |      |       |       |        |        |      |       |               |    |     |    | Мx  | tr       | tr   | Ω1.    | tr -         | v              | tr           | m     | m:1,<br>2,4,5  | М  | м.      |      |    |
| 300-1A | 36/24          | М  | v    | v    | tr           | 17 7         | n 1 | r ti | : nì     | m  | m:1,<br>2,4,5  |    |    | Ph  | -          | -    | m     | m ·   | - (    | ir tr  | £1   | •     | •             | M  |     |    | Mx  | m        | tr   | tr     | tr -         | v              | tr           |       | <b>M</b> :1,   | M  | <br>m · | ·    | -  |
|        |                |    |      |      |              |              |     |      |          |    | 4, <b>4</b> ,4 | ,  |    | NeS | 5 -        | -    | -     |       | - 1    | n -    | tr   | m     | M:1,4         | M  |     |    |     |          |      |        |              |                |              |       | 2,4,5          |    |         |      |    |
|        |                |    |      |      |              |              |     |      |          |    |                |    |    |     |            |      |       |       |        |        |      |       |               |    |     |    |     |          |      |        |              |                |              |       |                |    |         |      | ,  |

TABLE 5-III (contd.).


| Sample   | Thin<br>section | Roo |     |      |      | -     |     |       |      |      |            |     |               |     |    |     |       |        |     |      | -   |      |        |       | stices |      |      |    |    |    | Min<br>fract |       |     |     |      |      |      |       | a ma   | atrix-Mx      | ,      |     |     |    | cj   |
|----------|-----------------|-----|-----|------|------|-------|-----|-------|------|------|------------|-----|---------------|-----|----|-----|-------|--------|-----|------|-----|------|--------|-------|--------|------|------|----|----|----|--------------|-------|-----|-----|------|------|------|-------|--------|---------------|--------|-----|-----|----|------|
| no.      | no.             | 1   | 2   | 3    | 4    | 5     | 6   | 7     | 8    | 9    | 10         | 0   | 11            | 12  | 13 | 15  | 1     | 61     | 7   | 18 1 | 9   | 20 3 | 21 2   | 2 2   | 3 24   | 25   |      | 26 | 27 | 28 | 30           | 31    | 32  | 33  | 34   | 35   | 5 3( | 5 37  | 38     | 39            | 40     | ) 4 | 1 4 | 24 | 3 44 |
| 300-1A   | 36/25           | М   | m   | m    | tr   | tr    | tr  | tr    | tı   | v    | n          |     | n:1,<br>2,4,5 | -   | -  |     |       |        |     |      |     |      |        |       |        |      |      |    |    |    | Мx           | tr    | tr  | m   | ŧr   |      | m    | tr    | 'n     | m:1           | M      | m   | e - | -  |      |
| (contd.) | 26/26           | М   | m   | m    | m    | tr    | m   | ŧr    | tr   | m    | . <b>r</b> |     |               | -   | -  |     |       |        |     |      |     |      |        |       |        |      |      |    |    |    | Mx           | tr    | tr  | 'n  | tr   | -    | т    | tr    | m      | 2,4,5<br>-    | м      | М   | ۲ - | -  |      |
| 314-1A   | 314/1           | m   | tr  | tr   | tr   | tr    | tr  | tr    | tı   | M    | [п         | . 1 | <b>1:1-</b>   | 5 - | -  |     |       |        |     |      |     |      |        |       |        |      |      |    |    |    | Мx           | tr    | tr  | tr  | -    | _    | tr   | tr    | m      | M:1-5         | м      | tr  | _   | _  |      |
|          | 314/2           | m   | tr  | m    | tr   | tr    | tr  | tr    | tr   | Ν    | []         | A N | <b>1</b> :1-  | 5 - | •  |     |       |        |     |      |     |      |        |       |        |      |      |    |    |    |              |       |     |     |      |      |      |       |        | M:1-5         |        |     |     |    |      |
|          | 314-A/1         | м   | tr  | m    | tr   | tr    | m   | tr    | tr   | v    | ľ          | n r | n:1-:         | 5.  | •  |     |       |        |     |      |     |      |        |       |        |      |      |    |    |    |              |       |     |     |      |      |      |       |        | M:1-5         |        |     |     |    |      |
|          | 314-A/2         | М   | tr  | m    | tr   | tr    | tr  | tr    | tr   | m    | ſ          | n r | n:1-:         | 5 - | -  | Ph  | •     | -      | 1   | m ·  |     | • 1  | tr •   | •     | tr     | М    | :1,4 | m  | •  | -  |              |       |     |     |      |      |      |       |        | M:1-5         |        |     |     |    |      |
| 315-1A   | 37/9            | М   | m   | М    | m    | tr    | v   | tr    | tr   | t    | r n        |     | n:1,<br>2,4,5 |     | -  |     |       |        |     | _    |     |      |        |       |        |      |      |    |    |    | Мx           | m     | tr  | v   | tr   | -    | v    | -     | m      | m:1,<br>2,4,5 | tr     | m   |     | -  | bg   |
| 320-1A   | 38/22           | м   | м   | m    | tr   | tr    | m   | tr    | tr   | -    | tı         | - 1 |               | -   | -  | Ph  | •     | N      | A I | Mi   | n   | tr   | tr t   | r t   | r tr   |      |      |    |    | •  | F            | tr    | tr  | m   | М    |      | tr   | -     | tr     |               | •      | -   |     | -  | bg   |
| 328-1A   | 39/28           | м   | м   | m    | tr   | tr    | m   | tr    |      | đ    |            | 1   | -             | -   | •  | Ph  |       |        |     |      |     |      |        |       |        |      |      |    |    |    | F            | tr    | tr  | М   | m    | -    | m    | -     | m      | •             | m      | 'n  | •   | -  | 5    |
| 330-1A   |                 | See | tab | e: N | Aine | erale | ogy | of bi | otit | :-ia | mpr        | oph | утез          |     |    | See | e tab | ole: I | Min | eral | ogy | of b | iotite | :-lan | ртор   | hyre | s    |    |    |    | See ta       | able: | Mir | era | logy | of b | ioti | te-ia | mpr    | ophyres       |        |     |     |    |      |
| 331-1A   |                 | See | tab | e: N | Aine | erale | ogy | of bi | otit | e-la | mpr        | opt | yres          |     |    | See | e tat | ole: ] | Min | eral | gy  | of b | iotite | :-lan | prop   | hyre | s    |    |    |    | See ta       | ble:  | Min | ега | logy | of b | ioti | te-la | mpr    | ophyres       |        |     |     |    |      |
| 375-1B   | 40/44           | м   | м   | m    | tr   | tr    | m   | tr    | tr   | t    | r -        | t   | r:4,5         | -   | -  | Pħ  |       |        |     |      |     |      |        |       |        |      |      |    |    |    | F            |       |     |     |      |      |      |       | tr     |               | •      |     |     |    | 10   |
|          | 40/45           |     |     |      |      |       |     |       |      |      |            |     |               |     |    | Ph  |       |        |     |      |     |      |        |       |        |      | :4.5 |    |    |    | F<br>Mx      |       |     |     |      |      |      |       | -<br>m | M:4,5         | m<br>- |     |     |    |      |

| Sample | Thin           | Ro     | ck m   | ine:   | ralo     | Ø        |        |          |          |       |          |               |       |      | Min        | eral   | ogy o   | of ro    | ck-po   | res     | and | inte:   | rstic  | cs          |          |        |        |    | Mi      | nerai    | ogy      | of fr  | actur  | es-F | , bre        | ccia    | gjat    | trix-Mx     | •  |         |       |       |   |
|--------|----------------|--------|--------|--------|----------|----------|--------|----------|----------|-------|----------|---------------|-------|------|------------|--------|---------|----------|---------|---------|-----|---------|--------|-------------|----------|--------|--------|----|---------|----------|----------|--------|--------|------|--------------|---------|---------|-------------|----|---------|-------|-------|---|
|        | section        |        |        | _      |          | _        |        | _        |          | _     |          |               |       |      |            |        |         |          |         |         |     |         |        |             |          |        |        |    |         | tute     |          |        |        |      |              |         |         |             |    |         |       |       |   |
| RO.    | <u>80</u> .    | 1      | 2      | 3      | 4        |          | 6      | 7        | 8        | 9<br> | 10       | 11            | 12    | 2 13 | 15         | 16     | 17      | 18       | 19      | 20      | 21  | 22      | 23     | 24 2        | 5        | 26     | 27     | 28 | 30      | 3;       | 1 3      | 2 33   | 34     | 35   | 36           | 37      | 38      | 39          | 40 | 41      | 1 42  | 43    | 3 |
| 381-1A | 41/33          | м      | м      | u)     | tr       | ¢r.      | m      | ts       | tr       | -     | tr       | tr            | •     | •    | NeS        | -      | -       | -        | -       | tr      | -   | -       | tt2    | tr N        | L:4      |        |        |    |         |          |          |        |        |      |              |         |         |             |    |         |       |       |   |
| 382-1A | 42/36          | м      | м      | m      | tr       | tr       | nt     | tr       | tr       | -     | m        | m:4           | -     |      | Ph         |        | м       | tr       | -       | -       | •   | -       | m      | - N         | E:4      |        |        |    |         |          |          |        |        |      |              |         |         | v:4         | -  | -       | -     | -     |   |
| 384-1A | 43/34<br>43/35 | M<br>M | M<br>M | т<br>m | tr<br>tr | tr<br>tr | m<br>m | tr<br>tr | tr<br>tr | -     | nn<br>mì | m:4<br>m:4    |       | -    | Ph<br>Ph   | •<br>• | M<br>tr | tr<br>tr | -<br>tr | -<br>tr | tr  | -<br>tr | m<br>M | trv:<br>trN | 4<br>[:4 | -<br>- | -<br>- | -  | F<br>F  | tr<br>tr | tr<br>tr | m<br>• | M<br>- | •    | v<br>tr      | m<br>tr | tr<br>m | v:4<br>M:4  | •  | tr<br>- | -     | -     |   |
| 387-1A | 44/23          | M      | м      | m      | r        | tr       | m      | tr       | tr       |       | 'n       |               | <br>• | 5    | Ph         |        | м       | 705      |         |         |     |         |        |             |          |        |        |    | Mx      |          |          |        |        |      | м            | tr      | tri     |             |    | tr      |       | <br>5 |   |
| 388-1A | 45/39<br>45/40 |        |        |        |          |          |        |          |          |       |          |               |       |      | Ph<br>NeS  |        |         |          | •       | -       | -   | - :     | n ·    |             |          | •      | -      | -  |         |          |          |        |        |      | tr           | tr      | -       | -           |    | -       | -     | •     |   |
| 391-1B | 46/27          | м      | м      | m      | tr       | tr       | ţr     | tī       | tr       | •     | tr       |               |       |      | NeS        |        |         |          |         |         |     |         |        |             |          |        |        |    | Mx<br>F |          |          |        |        |      |              |         |         | <br>-<br>-  |    |         | <br>- |       | ; |
| 395-1A | 47/30<br>47/31 |        |        |        |          |          |        |          |          |       |          |               |       |      | NeS<br>NeS |        |         |          |         |         |     |         |        |             |          |        |        |    | F       | 11       | źr       | v      | v      | -    | tr           | -       | •       | -           | -  | tr      | *     | •     | 2 |
|        | 47/32          | М      | М      | m      | tr       | tz       | 'n     | tr       | tr       | tr    | tr       | tr: 1,<br>4,5 | •     | \$   |            |        |         |          |         |         |     |         |        | 4           | 5        |        |        |    |         |          |          |        |        |      |              |         |         | v:1,4       |    |         |       |       |   |
|        |                |        |        |        |          |          |        |          |          |       |          |               |       |      | NeS        | -      | м       | m        | tr      | -       | tr  |         | - 1    | ur M<br>4   |          | tr     | -      | -  | Mx      | tr       | tr       | m      | M      | m    | 7 <b>1</b> 1 | - ,     |         | m:1,<br>4,5 | tr | tr      | -     | 5     | _ |
| 404-1B | 48/37          |        |        |        |          |          |        |          |          |       |          |               |       |      |            |        |         |          |         |         |     |         |        |             |          |        |        |    |         |          |          |        |        |      |              |         |         |             |    | tr      | -     | •     | 1 |
|        | 48/38          | М      | m      | m      | tr       | tr       | Ŵ      | tr       | ţŢ       | ţr    | Ŋ        | m:4,          | 5 -   | •    |            |        |         |          |         |         |     |         |        | tr M<br>m M |          |        |        |    | Мх      | n;       | fr       | М      | TĽ     | -    | M            | r J     | м.      | -           | •  | tr      | -     | -     |   |

and a second second

| TAR | LE 5-III | (contd | 1 |
|-----|----------|--------|---|
|     |          |        |   |

| Sample         | Thin<br>section         | R | ock : | nin | eral | ogy |     |   |    |    |   |          |    |    |      | Mi       | nera | logy | of n | ock-j | ore | s and   | linte | erstic | es |    |    |    |    | Min<br>fract |    |    |    |    |      |    |    | mai | trix-M | ĺx, |    |      |      | сp   |
|----------------|-------------------------|---|-------|-----|------|-----|-----|---|----|----|---|----------|----|----|------|----------|------|------|------|-------|-----|---------|-------|--------|----|----|----|----|----|--------------|----|----|----|----|------|----|----|-----|--------|-----|----|------|------|------|
| 10.            | no.                     | 1 | 2     | 3   | 4    | 5   | (   | 5 | 7  | 8  | 9 | 10       | 11 | 12 | 2 13 | 15       | 16   | 5 17 | 18   | 19    | 20  | 21      | 22    | 23     | 24 | 25 | 26 | 27 | 28 | 30           | 31 | 32 | 33 | 34 | - 35 | 36 | 37 | 38  | 39     | 40  | 4  | 1 42 | 2 43 | 3 44 |
| 406-1A         | 49/41                   | М | í M   | m   | i ti | r t | r I | m | tr | tr | - |          |    | •  | -    | Ne       |      |      |      |       |     |         |       |        |    |    |    |    |    | F            |    |    |    |    | -    |    |    |     |        | -   | tr | -    | -    | 10   |
|                | 49/42<br>49/43          |   |       |     |      |     |     |   |    |    |   | tr<br>tr |    |    | •    | NT.      |      | м    | tr   | 'n    | -   | tr      | tr    | m      | tr | •  | -  | -  |    | F            | tr | tr | -  | -  | -    | М  | m  | tr  | -      | -   | •  | -    | •    |      |
| 40 <b>7-1A</b> | 407/1A                  | М | M     | m   | tı   | r t | г 1 | m | tr | tr | - | tr       | -  | -  | •    | Ph       | -    | v    | -    | •     | М   | -       | -     | -      | -  | -  | •  | -  | -  |              |    |    |    |    |      |    |    |     |        |     |    |      |      |      |
| 409/1B         | 50/29                   | М | i v   | m   | t t  | r t | r 1 | m | tr | tr | - | tr       | -  | -  | -    |          |      |      |      |       |     | -       |       |        |    |    |    | -  |    |              |    |    |    |    |      |    |    |     |        | -   |    |      |      | bg   |
| 414-1 <b>A</b> | 51/46<br>51/47          |   |       |     |      |     |     |   |    |    |   | tr<br>tr |    |    | -    | Ph<br>Ph |      |      |      |       |     | -<br>tr |       |        |    |    |    | •  | -  | F            | m  | tr | v  | m  | •    | v  | tr | tr  | •      | -   | tr | -    | -    | bg   |
|                | 51/47<br>51/48<br>51/49 | M |       | m   | i ti | r 1 | r   | m | tr | tr | • | ţŗ       | -  | -  | -    | Ne       |      |      |      |       |     |         |       |        |    |    |    | -  |    | F<br>F       |    |    |    |    | -    |    |    |     |        |     |    | -    |      |      |



# Appendix 5:1

## PLATES 5:1-1 - 5:1-12.




PLATE 5:1-1. Clast- and clast-matrix-supported hydrothermalised breccia with redox front. Note the well-developed breccia structures in the reduced (grey-coloured) portions of the sample and their obliteration in the oxidised, Fe-oxide/hydroxide (HFO)-stained (yellow-brown coloured) parts. Compare with PLATE 5:1-2. Specimen: B-breccia ore body (mine exposure).

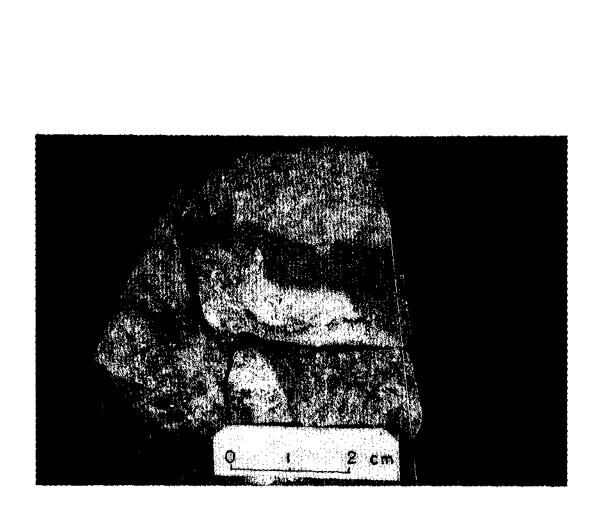



PLATE 5:1-2. Oxidised, porphyritic and slightly fractured subvolcanic phonolite with breccia-like features due to the irregular distribution of HFO-staining. Compare with PLATE 5:1-1. Specimen: borehole F1 (9-1WC11); sample 47.



PLATE 5:1-3. Very coarse breccia of the matrix to clast-matrix-supported type, reduced in the outcrop parts with well-preserved structures (greyish-blue colouration). Oxidation masks the breccia structures (brown-coloured outcrop parts) and changes the reduced greyish-blue colours of the pyrite and Mo-mineraliastions to brown, due to pervasive HFO precipitation/pigmentation.

Specimen: B-breccia ore body (mine exposure).






PLATE 5:1-5. Sample of hydrothermalised, reduced, heterolithologic clast-supported breccia, with violet fluorite in the matrix. About 3/4 nat. size. Specimen: borehole F4 (8-1UK11); sample 202.






PLATE 5:1-7. Reduced microbreccia with angular fragments and set in a hydrothermal dark violet (almost black) fluorite matrix (mineralisation). The sample is also high in radioactivity; see Table 5-I. About 3x nat. size.






PLATE 5:1-9. Reduced clast-matrix-supported breccia with matrix rich in white (kaolinite) clays and poor in pyrite; minor micropores and fragments show variable colours and grades of pre-breccia pyritisation and of blue Mo-staining. About nat. size. Specimen: borehole F4 (8-1UK11); sample 252-1A.




PLATE 5:1-10. Reduced clast-supported breccia with high grade hydrothermal U-mineralisation marked by circles (90 and 100 cps above background). The breccia and U-mineralisation were transected and disrupted by post-mineralisation and post-breccia fracturing, U-mineralisation is associated with sulphides (black colouration in circle represents 100 cps, grey with whitish sulphate alterations 90 cps). Polished thin sections; about 3/4 nat. size.

Specimen: borehole F4 (8-1UK11); sample 243-1A.





PLATE 5:1-11. Reduced breccia with post-breccia fractures mineralised with secondary hydrothermal sulphides (mainly pyrite and coated pyrite, the coatings originally identified as possible galena, but not confirmed). About 3x nat. size. Specimen: borehole F4 (8-1UK11); sample 394-1A.



# Appendix 5:2

# Model for the evolution of the rock sequence observed at the Osamu Utsumi mine.

### Appendix 5:2 Model for the evolution of the rock sequence observed at the Osamu Utsumi mine.

<u>Stage 1</u> (Fig. 5:2-1) involves the main alkaline phonolite and nepheline symite magmatism (1.1), progressing to the postmagmatic (pegmatitic-) pneumatolytic (1.2) and hydrothermal (1.3) sub-stages.

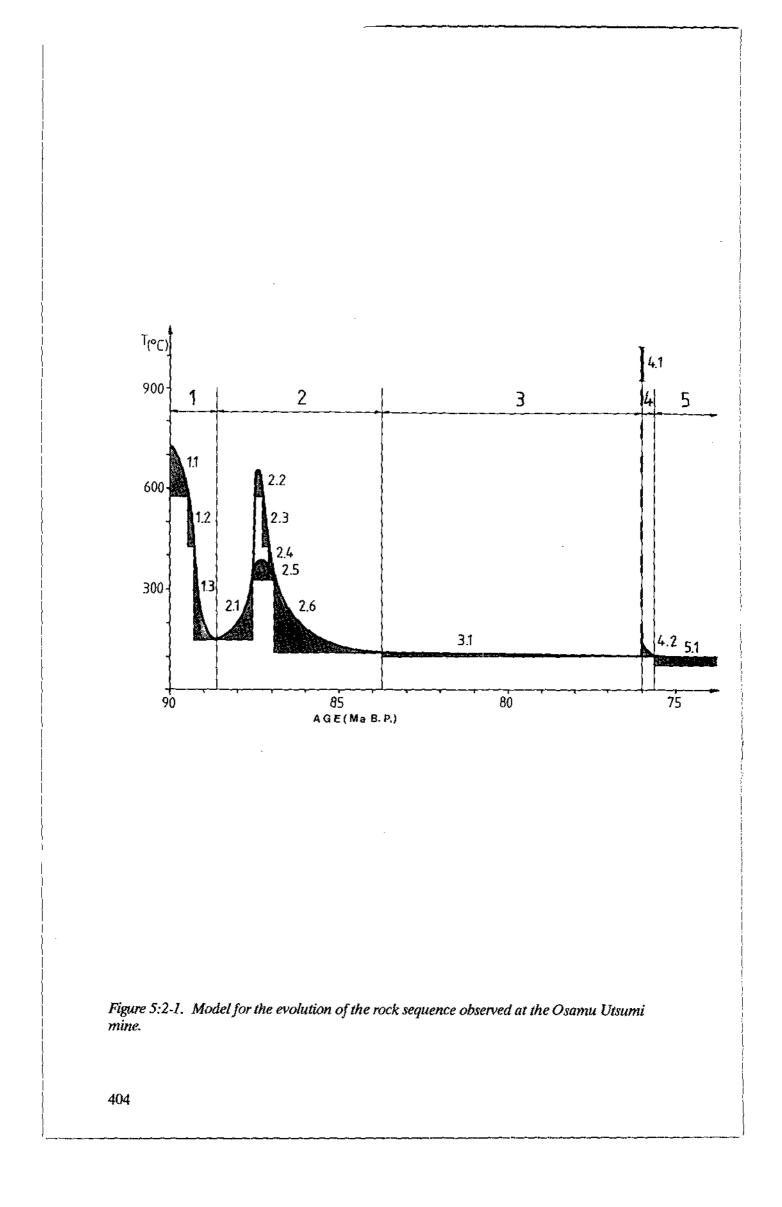
The magmatic mineral association of sub-stage 1.1 may be considered essentially the same as in the regional rocks (Table 5-III: Ph, NeS; minerals of columns: 1, 2, 3, 4, 5, 6), as supported by the presence of pseudomorphs and relicts in the hydrothermalised host rocks and fragments of the breccias in the mine (Table 5-III: Ph-A, NeS-A; equivalent minerals).

Mineral associations of sub-stage 1.2 were most probably similar to those observed in the regional rocks (Table 5-III; Ph, NeS; minerals of columns: 7, 8, 9), with or without additional agpaitic rare metals silicates instead of giannettite, but were not preserved in the studied rocks of the mine.

Mineral associations of sub-stage 1.3 must also be inferred from the regional rocks (Table 5-III: Ph, NeS; minerals of columns: 9, 10). However, it is important to note that this sub-stage included the partial dissolution of rare metal silicates, as evidenced by giannettite in some of the regional rocks, and that it generally caused only incipient, incomplete alteration.

<u>Stage 2</u> includes the breccia-forming and mineralising tectono-magmatic and hydrothermal processes. A pre-breccia, pre- to early syntectonic hydrothermal sub-stage (2.1) can be distinguished, as well as the main breccia formation and Zr-U-mineralising tectono-magmatic and hydrothermal sub-stages (2.2; 2.3; 2.4; 2.5) and a post-breccia (late- to post-tectonic) hydrothermal sub-stage (2.6).

Sub-stage 2.1 developed during increasing hydrothermal activity and an intensification of tectonic fracturing. This resulted in formation of the "potassic rock" by processes that were continuous throughout the sub-stage, for instance the general pyritisation of the rocks, and other discontinuous processes which succeeded each other in temperature and time. The latter included the sometimes total dissolution of the pneumatolytic rare metal silicates, followed at higher temperatures by the precipitation



of hydrothermal zircons and, independently, the advanced kaolinisation of the rocks. This in turn was followed by illitisation/sericitisation and the structural readjustment and alkali exchange reactions of the primary high-temperature K-Na feldspars.

Sub-stages 2.2 – 2.5 of the main breccia-forming magmato-tectonic and hydrothermal activities included, during sub-stage 2.2, the explosive (magmato-phreatic) eruption of minor amounts of highly fluidised pseudoleucite (plc.)-phonolite magma (2.2) that produced rare high-temperature breccias, in cases grading to xenolithic plc.-phonolites. The magmatic mineral associations of these rocks (2.2) were, as far as can be deduced from pseudomorphs and relicts, similar to those of the country rocks in the mine (Table 5-III; Ph-A, NeS-A). However, textures are distinct, generally exhibiting an extremely fine to cryptocrystalline flow-oriented matrix with only rare and not very coarse plc.-phenocrysts.

Sub-stages 2.3 and 2.4 of postmagmatic pneumatolytic and hydrothermal alteration of high-temperature breccias and phonolites could not be documented in the studied rocks; their possible existence was inferred.

Sub-stage 2.5 represents the hydrothermal alteration of the main breccia and Zr-U-mineralising processes. These acted syntectonically and almost exclusively in the matrix of the breccias. Mineral associations vary considerably (Table 5-III: mineralogy of breccia matrix), indicating the heterogeneous composition of the hydrothermal/mineralising fluids. However, in the samples of higher radioactivity, pyrite and other unidentified opaque ore minerals, highly metamictic zircons and other unidentified semi-opaque minerals, hydrothermal clay minerals and, not infrequently, Mo-minerals, violet fluorite and associated yellowish-brown coloured carbonates are always found.

Sub-stage 2.6 includes mainly pyrite, hydrothermal clay minerals, violet fluorite and associated yellowish-brown carbonate, which occur in post-breccia fractures. They may be partly, or totally identical to the mineral assemblages that occur as the latest fillings of voids (porosities and interstices) in the breccia matrices and rock fragments, and were therefore attributed to the final part of sub-stage 2.5.

Stage 3, sub-stage 3.1 is in fact a continuation of sub-stage 2.6. It was assumed to represent a possible post-breccia and pre-biotite lamprophyre period of minor fracturing and weak hydrothermalism that developed under steady-state slow cooling conditions on a regional scale. The main indications are post-breccia fractures with pyrite and coated pyrites, sometimes associated with clay minerals (mainly kaolinite). In addition, true post-breccia fractures filled with colourless carbonate could also be observed.

Stage 4 includes renewed tectonic activity, fracturing, and the intrusion and hydrothermal alteration of the biotite lamprophyres. These rocks, which originated from very deep-seated, upper mantle-derived mafic-ultramafic magmas, cut through the breccias and hydrothermally altered country rocks of the mine. They had no influence on either the regional thermal/cooling history or on a local scale, as indicated by the presence microxenoliths of hydrothermally altered country rocks of the mine (Ph and NeS) found in the lamprophyres. The highly fluidised mafic-ultramafic magmas had high eruption temperatures as indicated for sub-stage 4.1. The magmatic mineral associations of the rocks and the mineralogy of the xenoliths are described in Table 5-III. Postmagmatic hydrothermal processes considered as sub-stage 4.2 affected mainly the lamprophyres, resulting in zeolitisation and carbonatisation. These hydrothermal processes may also have a minor influence adjacent to the dykes, e.g. along fractures containing hydrothermally altered Ph, NeS and breccia wall rocks.

Stage 5 refers to the period from post-lamprophyre to the present thermal/cooling history of the Poços de Caldas alkaline complex. It includes the onset of supergene (weathering and erosion) processes and, at least locally, the continuation (including surface manifestation) of hydrothermal processes up to the present time as documented, for instance, by active thermal springs. Additionally, the study of the regional heat flux in the surrounding parts of the Precambrian Shield gave mean values of about 40(mw/m<sup>2</sup>sec.), as compared to about 60 as mean and 80-82 as maximum values within the internal parts of the complex (Castro de Araújo, 1977). This would further support the possibility that generalised hydrothermal conditions still exist in the sub-surface of the complex. The hydrothermal processes of sub-stage 5.1 could not be defined in this study. Furthermore, values for the regional/local cooling rates and the approximate onset time of supergene (weathering) processes are not known.


#### Bibliography

Castro de Araújo, R.L., 1977. Pesquisa de fluxo térmico na chaminé alcalina de Poços de Caldas. *Dissertação (inéd.)*, Inst. Astron. Geofís. (IAG), USP, São Paulo.

Kawashita, K., Mahiques, M.M. de and Ulbrich, H., 1984. Idades Rb/Sr de nefelina sienitos do anel norte do maciço alcalino de Poços de Caldas, MG-SP. -23° Cong. Bras. Geol., Resumos e Breves Comunicações, 244-245 (Ed. Soc. Bras. Geol.), Rio de Janeiro.

Miranda Filho, M.C. de, 1983. Síntese do modelo geológico-estrutural da Mina de Caldas (modelação e projeto de lavra, parte I), 44 p, NUCLEBRÁS, Poços de Caldas.

Ulbrich, H.H.G.J., 1984. A petrografia, a estrutura e o quimismo de nefelina sienitos do Maciço Alcalino de Poços de Caldas, MG-SP. *Tese de Livre Docência (inéd.)*, 2 vols., Inst. Geociências, USP, São Paulo.




# Appendix 6

Mineralogy and geochemistry of redox front I (RFI).

### Contents

|        |                                                    | page |
|--------|----------------------------------------------------|------|
| 1.     | Introduction                                       | 413  |
| 2.     | Field observations and sampling                    | 413  |
| 3.     | Macroscopic descriptions and sample preparation    | 415  |
| 3.1.   | Macroscopic descriptions                           | 415  |
| 3.2.   | Sample preparation                                 | 419  |
| 4.     | Mineralogy and petrography                         | 419  |
| 4.1.   | Non-mineralised rocks                              | 419  |
| 4.2.   | Mineralised rocks                                  | 422  |
| 4.3.   | X-ray diffraction (XRD) studies                    | 426  |
| 5.     | Rock physical parameters                           | 428  |
| 6.     | Geochemistry                                       | 429  |
| 6.1.   | Sample preparation and analysis                    | 429  |
| 6.2.   | Geochemistry of sample set I (large-sized samples) | 433  |
| 6.3.   | Geochemistry of sample set II (main XRF samples)   | 434  |
| 6.3.1. | RFI phonolites: magmatic composition and           |      |
|        | hydrothermally altered potassic rock               | 435  |
| 6.3.2. | RFI oxidised and reduced phonolites                | 444  |
| 6.3.3. | RFI redox front processes                          | 446  |
| 7.     | Summary                                            | 460  |
| 8.     | References                                         | 462  |
|        | APPENDICES:                                        |      |
|        | Appendix 6:1: PLATES 6:1-1 – 6:1-9                 | 465  |
|        | Appendix 6:2: Rock chemical data for RFI           | 477  |
|        | * *                                                |      |



### Appendix 6 Mineralogy and geochemistry of redox front I (RFI).

#### H.D. SCHORSCHER

Universidade de São Paulo, Instituto de Geociências-DMP, C.P. 20 899, 014 98 São Paulo (Brazil).

### 1. Introduction

Redox front I (RFI) was sampled from the Osamu Utsumi uranium mine (open pit, coordinates 8.2BJ.61). Two sample sets were prepared for distribution; one set for measurements of natural Pu and Tc, and the other for radiochemistry and global geochemistry.

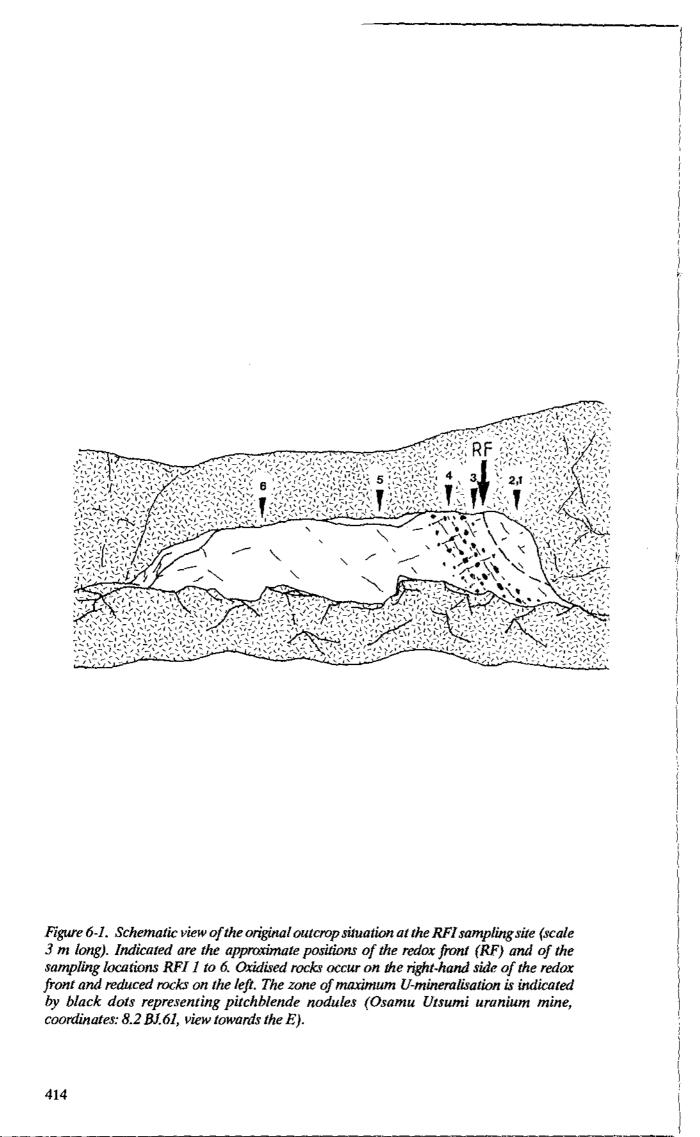
Mineralogical, petrographic and geochemical studies were carried out at the University of Bern using routine XRF major and trace element analysis, together with the determination of rock physical parameters.

### 2. Field observations and sampling

RFI constitutes a complete profile across oxidised phonolite, the redox front sensu strictu and the reduced phonolite. On the reduced side, about 10 cm away from the redox front, a zone of secondary nodular U-mineralisation begins. This zone is about 30 cm wide and grades away from the front, accompanied by the disappearance of U-nodules into the reduced country phonolite.

The phonolite is an extremely fine-grained, almost aphanitic rock containing only subordinate coarser components (phenocrysts and microxenoliths). The oxidised phonolite is a light yellow/brown colour and the reduced phonolite is light to medium grey in colour.

The total width of the exposed profile was about 3 metres. Sampling was conducted systematically through the oxidised portion, the redox front, and included about 50 cm of the adjacent reduced phonolite, which contained the zone of secondary U-mineralisation. Following this, two sampling intervals of about 35 and 100 cm were selected within the reduced country phonolite further away from the redox front. Figure 6-1 gives a schematic view of the original outcrop situation and of the approximate spacial



and structural relationships of the collected samples. The individual samples were medium-sized, weighing between 8 and 15 kg each.

### 3. Macroscopic descriptions and sample preparation

#### 3.1. Macroscopic descriptions

Detailed sample descriptions have been carried out and the various textural features illustrated in Plates 6:1-1 to 6:1-6 (Appendix 6:1); summarised sample descriptions and radioactivity measurements are contained in Table 6-I. Briefly, the RFI rocks suffered hydrothermal and supergenic alteration, following the early magmatic genetic stage; the supergene alteration occurred under reducing conditions or reducing conditions followed by oxidising conditions. The reduced RFI rocks furthest from the redox front (Fig. 6-1, samples RFI-5 and -6; Plates 6:1-5 and 6:1-6) have best preserved the primary magmatic and subsequent hydrothermal properties.

The main host rock is a very fine-grained, almost aphanitic phonolite of light to medium grey colour. It is normally only weakly porphyritic and microxenolithic (Plate 6:1-5), although in sample RFI-6 (Plate 6:1-6) there occurs one larger nepheline symite xenolith. Phenocrysts consist of pseudoleucite, alkali feldspar and (pseudomorphosed) nepheline; microxenoliths of nepheline symite and phonolite fragments also occur.

Hydrothermal effects include mainly the porous leaching of pseudoleucite phenocrysts, (micro-)xenoliths of nepheline syenites (Plate 6:1-6) and coarser-grained phonolites, and the disseminated pyritisation of the rocks and fracture planes.

The supergenic processes led to the development of the redox fronts which are locally associated with secondary U-mineralisations occurring on the reduced sides, and generally associated with the precipitation of hydrous ferric oxides (HFO) on the oxidised sides of the fronts.

The RFI redox front is easily recognisable due to the sharply developed colour contrast between the HFO-bearing oxidised and pyrite-bearing reduced rocks (Plates 6:1-1 and 6:1-2). The secondary supergenic U-mineralisation concentrates in the reduced rocks (Plates 6:1-3 and 6:1-4), forming a zone of variable width (20 - 30 cm) extending almost parallel to the redox front.

The mineralised zone, however, starts only some 5 to 10 cm ahead of the HFO precipitation front located inside the pyrite domain (Plate 6:1-3). The U-mineralisation consists of black coloured aggregates of cryptocrystalline oxides occurring either as

| 1       RFI-1       Oxidised, light-yellow/brown in colour, very fine-grained microporphyritic and microxenolithic phonolite. The sample extends from about 30 cm in the host rock to the redox front. It shows a homogeneous and oscillatory zoned hydrous ferric oxide (mainly limonite) distribution, and contains bleached, whitish coloured residual nodules resulting from pitchblende dissolution.       30       6:1-1;         2       RFI-2       Rock composed mainly of oxidised and minor reduced phonolite, including the redox front. The sample extends from about (10 cm before RF); 6:1-2       30       6:1-1;         2       RFI-2       Rock composed mainly of oxidised and minor reduced phonolite, including the redox front. The sample extends from about (10 cm before RF); 6:1-2       30       6:1-2;         3       RFI-3       Rock composed mainly of reduced phonolite, including the redox front to about 10 cm into the reduced phonolite differs, being light-grey in colour, characterised by finely disseminated pyrite and is free of HFO minerals.       50       6:1-3         3       RFI-3       Rock composed mainly of reduced phonolite, minor oxidised phonolite, including the redox front. The reduced phonolite (Zone of 10 cm near RF); is characterised by a 10 cm zone immediately adjacent to the 95       50       6:1-3         3       RFI-3       Rock composed mainly of reduced phonolite, minor oxidised phonolite is free of nodular U-mineralisation. This       50       6:1-3 | Current<br>no. | Sample code | Sample description                                                                                                                                                                                                                                                                                                 | Radioactivity<br>cps above bg                                     | Refer to PLATES<br>in Appendix 6:1 |
|--------------------------------------------------------------------------------------------------------------------------------------------------------------------------------------------------------------------------------------------------------------------------------------------------------------------------------------------------------------------------------------------------------------------------------------------------------------------------------------------------------------------------------------------------------------------------------------------------------------------------------------------------------------------------------------------------------------------------------------------------------------------------------------------------------------------------------------------------------------------------------------------------------------------------------------------------------------------------------------------------------------------------------------------------------------------------------------------------------------------------------------------------------------------------------------------------------------------------------------------------------------------------------------------------------------------------------------------------------------------------------------------------------------------------------------------------------------------------------------------------------------------------------------------------|----------------|-------------|--------------------------------------------------------------------------------------------------------------------------------------------------------------------------------------------------------------------------------------------------------------------------------------------------------------------|-------------------------------------------------------------------|------------------------------------|
| including the redox front. The sample extends from about<br>25 cm before the redox front to about 10 cm into the reduced<br>phonolite, and represents the physical continuation of sample<br>RFI-1. Only the reduced phonolite differs, being hight-grey<br>in colour, characterised by finely disseminated pyrite<br>and is free of HFO minerals.(10 cm before RF);<br>50<br>(Reduced side close to RF);<br>503RFI-3Rock composed mainly of reduced phonolite, minor oxidised<br>phonolite, including the redox front. The reduced phonolite<br>                                                                                                                                                                                                                                                                                                                                                                                                                                                                                                                                                                                                                                                                                                                                                                                                                                                                                                                                                                                                | 1              | RFI-1       | microporphyritic and microxenolithic phonolite. The<br>sample extends from about 30 cm in the host rock to the<br>redox front. It shows a homogeneous and oscillatory zoned<br>hydrous ferric oxide (mainly limonite) distribution, and<br>contains bleached, whitish coloured residual nodules resulting          | 30                                                                |                                    |
| phonolite, including the redox front. The reduced phonolite (Zone of 10 cm near RF);<br>is characterised by a 10 cm zone immediately adjacent to the 95                                                                                                                                                                                                                                                                                                                                                                                                                                                                                                                                                                                                                                                                                                                                                                                                                                                                                                                                                                                                                                                                                                                                                                                                                                                                                                                                                                                          | 2              | RFI-2       | including the redox front. The sample extends from about<br>25 cm before the redox front to about 10 cm into the reduced<br>phonolite, and represents the physical continuation of sample<br>RFI-1. Only the reduced phonolite differs, being light-grey<br>in colour, characterised by finely disseminated pyrite | (10 cm before RF);<br>50<br>(Zone rich in HFO close to RF);<br>50 | •                                  |
| zone soon gives way to the appearance of pitchblende nodules zone);<br>and eventually to the zone of maximum mineralisation.                                                                                                                                                                                                                                                                                                                                                                                                                                                                                                                                                                                                                                                                                                                                                                                                                                                                                                                                                                                                                                                                                                                                                                                                                                                                                                                                                                                                                     | 3              | RFI-3       | phonolite, including the redox front. The reduced phonolite<br>is characterised by a 10 cm zone immediately adjacent to the<br>redox front which is free of nodular U-mineralisation. This<br>zone soon gives way to the appearance of pitchblende nodules                                                         | (Zone of 10 cm near RF);<br>95<br>(Transition to U-mineralised    | 6:1-3                              |

| Current<br>no. | Sample code | Sample description                                                                                                                                                                                                                                                                                                                                                                                                                                                                                                                                                                                                                                                                                            | Radioactivity<br>cps above bg           | Refer to PLATES<br>in Appendix 6:1 |
|----------------|-------------|---------------------------------------------------------------------------------------------------------------------------------------------------------------------------------------------------------------------------------------------------------------------------------------------------------------------------------------------------------------------------------------------------------------------------------------------------------------------------------------------------------------------------------------------------------------------------------------------------------------------------------------------------------------------------------------------------------------|-----------------------------------------|------------------------------------|
| 4              | RFI-4       | Reduced phonolite selected from zone of maximum secondary<br>(redox front-related) U-mineralisation. Pitchblende nodules<br>of various dimensions, forms and internal textures are always<br>controlled by fracture systems. The pitchblende nodules are<br>commonly richer in pyrite than the enclosing reduced phonolite.<br>The reduced rock portions consists of a very fine-grained<br>microporphyritic and -xenolithic phonolite similar to that<br>described above. The sample represents the profile portion<br>which grades away from the redox front, accompanied by the<br>disappearance of pitchblende nodules, into the normal (macro-<br>scopically non-mineralised) reduced country phonolite. | 120<br>(Zone of max. U-mineralisation); | 6:1-4                              |
| 5              | RFI-5       | Reduced country phonolite (macroscopically non-mineralised),<br>collected about 35 cm from sample RFI-4 within a homogeneous<br>sequence of rock composition.                                                                                                                                                                                                                                                                                                                                                                                                                                                                                                                                                 | 15<br>(Reduced country phonolite);      | 6:1-5                              |
| 6              | RFI-6       | Reduced country phonolite (macroscopically non-mineralised)<br>containing a major xenolith of reduced nepheline syenite. The<br>sample was collected about 1 m from sample RFI-5 in a<br>sequence of macroscopically homogeneous phonolites.                                                                                                                                                                                                                                                                                                                                                                                                                                                                  | 15<br>(Reduced country phonolite);      | 6:1-6                              |

nodular concretions of rounded, elliptical or, more rarely, irregular forms of pitchblende (of submillimetric to centimetric dimensions and sometimes showing zoning structures; Plates 6:1-3 and 6:1-4), or as very fine, normally submillimetric coatings on fracture surfaces (Plate 6:1-3). The secondary U-mineralisations are always enriched in pyrite compared to the host (reduced) rocks.

Genetically and structurally it is significant that the formation and preferential development of both types of secondary U-mineralisation are controlled by fractures/fracture systems (Plates 6:1-3 and 6:1-4).

Within the 5 - 10 cm zone of reduced rocks closest to the HFO front, the progressive and normally complete dissolution of the U-mineralisation still occurs under the continuing presence of pyrite. In the oxidised rocks, secondary U-oxide mineralisation is absent, except for rare cases of preserved relicts that survived (in association with pyrite) in reducing micro-environments entirely included by the oxidised rocks. The total dissolution of secondary U-mineralisation results in bleached, white-coloured, pyrite-free rock portions that precisely demarcate the original extent of the mineralisation (Plates 6:1-1 and 6:1-2). It is important to note that the precipitation of HFO minerals (from the pyrite oxidation) was not coeval with U-oxide dissolution. It seems that the higher pyrite contents of the U-nodules (this report; Appendix 1, Fig. 1-13) and their dissolution, leading to a low pH acidic environment, favoured the fairly complete removal of the originally indigenous nodule (Blanchard, 1968).

In the oxidised rocks, similar magmatic and hydrothermal features were developed as described for the reduced phonolites. However, these were modified and less well preserved, due particularly to the oxidic-supergenic overprinting. The latter resulted in higher rock porosities and permeabilities due to general pyrite dissolution that was only partially compensated for by the overall HFO precipitation. These tend to be distributed homogeneously to inhomogeneously throughout the rocks. In the RFI oxidised rocks the HFO distribution is irregular, with some rock portions showing homogeneously dispersed HFO and others showing millimetrically fine rhythmic zoning (Plates 6:1-1 and 6:1-2). The origin of the rhythmic zoning is not known but may be related to seasonal oscillations of the water table and/or to climatic changes. Former secondary U-oxide mineralisations can be recognised by matching areas of bleached rock (Plates 6:1-1 and 6:1-2). However, the distribution of radioactivity, as shown by scintillometry, is irregular in the oxidised rocks. Higher radioactivity occurs in the rock portions richer in HFO, indicating the fixation of (mainly) U to the Fe-oxyhydroxides, probably by co-precipitation.

### 3.2. Sample preparation

Detailed macroscopic studies determined the samples selected for the mineralogical and geochemical studies. A total of 10 thin sections, 5 polished sections and 7 polished thin sections were prepared for light-optical, petrographic and ore microscopy. Selective powder samples for complementary mineralogical XRD studies were extracted from the bulk rocks, together with other features of interest such as secondary nodular U-mineralisations and their dissolution-bleached equivalents.

For geochemical studies two representative sample sets were selected; large-sized samples (decimetric) of the major zones distinguishing the RFI front, and smaller, more densely sampled sets (centimetric) to better define the small-scale variations. Finally, a set of samples for determining rock physical parameters was selected. Table 6-II presents sample details and the nature of the performed studies.

## 4. Mineralogy and petrography

## 4.1. Non-mineralised rocks

The main phonolites of the RFI profile are quite homogeneous, extremely fine-grained (almost aphanitic) and contain only subordinate amounts of microphenocrysts and microxenoliths. The mean grain-size of the phonolite was estimated from the major constituents, i.e. sanidine laths and prisms, and ranges from 0.02 - 0.04 mm. These have survived hydrothermal and supergene processes without any major textural alteration. The other major silicate minerals comprise sericite/illite (white micas) and kaolinite and are products of hydrothermal replacement. Semi-translucent minerals include Ti-oxides (rutile) in the reduced rocks and HFO minerals (mainly limonite) and Ti-oxides in the oxidised rocks. Opaque minerals consist mainly of cube-shaped pyrite microcrystals that occur exclusively in the reduced rocks; the pyrites are free of inclusions and are freshly preserved. Due to the extremely fine grain-size of the RFI rocks, volumetric estimates are problematic. However, the best possible approximations are given in Table 6-III, which considered the original magmatic, hydrothermal and supergene minerals.

Textural evidence shows that the main RFI phonolites are of very shallow subvolcanic to extrusive origin. The low zircon contents indicate that these phonolites were not affected by higher grade hydrothermal U-Zr-REE mineralisation.

| Number of       |            | le splits prepared according                                                                         | <u>Geochemis</u>     | try: analytical set  | ts and nos.       |                          | Other studies        |                                    | Refer to PLAT   |
|-----------------|------------|------------------------------------------------------------------------------------------------------|----------------------|----------------------|-------------------|--------------------------|----------------------|------------------------------------|-----------------|
| original sample | No.        | Petrography                                                                                          | I-various<br>methods | <u>II-Uni</u><br>XRF | v. Bern<br>Cd-AAS | Rock physical parameters | X-ray<br>diffraction | Optical mineralogy,<br>petrography | in Appendix 6:1 |
| RFI-1           | 1A         | Oxidised rock: 25-15 cm<br>from redox front<br>(2 identical splits)                                  | 03                   | -<br>RFI-1A          | 03<br>2           | RFI-1A                   | I-A<br>I.3           | + .                                |                 |
|                 | 1 <b>B</b> | Oxidised rock: 15-5 cm<br>from redox front with<br>bleached nodules                                  | -                    | RFI-1B               | 1, 31)            | RFI-1B                   | I-B<br>I.1<br>I.2    | +                                  | -               |
|                 | 1C         | Oxidised rock: 5 cm<br>adjacent to redox front                                                       | -                    | RFI-1C               | -                 | RFI-1C                   | -                    | +                                  | ~               |
|                 | 1 <b>D</b> | Reduced rock: $\leq 3 \text{ cm}$<br>adjacent to redox front                                         | -                    | ~                    | -                 | -                        | -                    | +                                  | -               |
| RFI-2           | 2A         | Oxidised rock: 25-10 cm<br>from redox front, with<br>bleached nodules                                | -                    | -                    | 1, 31)            | -                        | -                    | +                                  | -               |
|                 | 2B         | Oxidised rock: 10 cm<br>adjacent to redox front                                                      | 04                   | -                    | 04<br>-           | -                        | -                    | +                                  | 6:1-1,<br>6:1-2 |
|                 | <b>2</b> C | Reduced rock: $0 - \sim 10$ cm adjacent to redox front, non-mineralised                              | -                    | -                    | 4                 | -                        | II<br>I.4            | ÷                                  | 6:1-1,<br>6:1-2 |
| RFI-3           | 3A         | Oxidised rock: $-3 \text{ cm}$<br>adjacent to redox front                                            | -                    | -                    | -                 | -                        | -                    | +                                  | 6:1-3           |
|                 | 3B         | Reduced rock: non-minerali-<br>sed zone of ~10 cm<br>adjacent to redox front<br>(2 identical splits) | 05<br>-              | _<br>RFI-3           | 05<br>5           | RFI-3                    | 1.5<br>-             | +<br>+                             | 6:1-3<br>6:1-3  |

#### TABLE 6-II Sample details and studies performed.

| Nowhen of                 | Sampl | le splits prepared according                                                                     | Geochemis            | try: analytical sets   | and nos.       | (                        | Other studies        |                                |                                 |
|---------------------------|-------|--------------------------------------------------------------------------------------------------|----------------------|------------------------|----------------|--------------------------|----------------------|--------------------------------|---------------------------------|
| Number of original sample | No.   | rographic zones<br>Petrography                                                                   | I-various<br>methods | <u>II-Univ.</u><br>XRF | Bern<br>Cd-AAS | Rock physical parameters | X-ray<br>diffraction | Optical mineralogy petrography | Refer to PLATES in Appendix 6:1 |
| RFI-3<br>(contd.)         | 3C    | Reduced rock: 0-≤5 cm<br>of mineralised zone with<br>abundant U-macronodules                     | -                    | _                      | -              | -                        | III                  | +                              | 6:1-3                           |
| RFI-4                     | 4A-1  | Reduced rock: mineralised zone with U-micronodules                                               | -                    | RFI-4A-1               | -              | -                        | -                    | +                              | -                               |
|                           | 4A-2  | Reduced rock: mineralised zone without U-nodules                                                 | -                    | RFI-4A-2               | -              | -                        | -                    | +                              | -                               |
|                           | 4B    | Reduced rock: max. minera-<br>lised zone with abundant<br>U-macronodules<br>(2 identical splits) | 06<br>-              | -<br>RFI-4B            | 06<br>6, 7     | _<br>RFI-4B              | I.6<br>I.7           | +<br>+                         | 6:1-4<br>6:1-4                  |
|                           | 4C    | Reduced rock: transition to non-mineralised phonolite                                            | -                    | -                      | -              | -                        | -                    | +                              | -                               |
| RFI-5                     | 5A    | Reduced phonolite, non-<br>mineralised                                                           | -                    | RFI-5A                 | -              | RFI-5A                   | -                    | +                              | 6:1-5                           |
|                           | 5B    | Reduced phonolite, weakly<br>mineralised<br>(2 identical splits)                                 | 07<br>-              | -<br>RFI-5B            | 07<br>-        | –<br>RFI-5B              | -                    | +<br>+                         | -                               |
| RFI-6                     | 6A    | Reduced phonolite, non-<br>mineralised                                                           | -                    | -                      | -              | -                        | -                    | +                              | 6:1-6                           |
|                           | 6B    | Reduced nepheline syenite xenolith                                                               | -                    | RFI-6B                 | -              | RFI-6B                   | -                    | +                              | 6:1-6                           |

.

TABLE 6-II (contd.).\_

\_\_\_\_\_

<sup>1)</sup>Mixed samples of RFI-1B and RFI-2A.

## 4.2. Mineralised rocks

The phonolites of the mineralised zone (Plates 6:1-3 and 6:1-4) are identical in composition with the non-mineralised rocks (Table 6-III), except for the pitchblende nodules and their bleached equivalents in the case of oxidised, formerly mineralised phonolites (Plates 6:1-1 and 6:1-2). The pitchblende nodules consist of cryptocrystalline U-oxides precipitated along grain boundaries and in (micro-)pores and interstices of the rock. These precipitations form intergranular films and aggregates, causing partial to total pore fillings. The U-oxides are accompanied by the precipitation of a second generation of pyrites, but only in the inside of the nodules. Both processes effectively diminish the microporosity of the reduced rocks. The second generation pyrites are frequently coarser-grained than the earlier varieties and may even include them. Both pyrite generations are freshly preserved and show no differences in colour or reflectivity. The substitution of rock-forming minerals by pitchblende and/or second generation pyrites could not be verified microscopically. Doubtless there exists a growth process of the nodules. This can be described, based on mineralogical-textural grounds, as originating from some point source and subsequently being followed by centrifugal spreading and growth controlled by fracture planes and grain boundaries, and the infiltration and the filling of micropores with U-oxides and pyrites. Regular (concentric) and irregular zoned U-nodules are products of variable densities/concentrations of U-oxide precipitation (Plates 6:1-3 and 6:1-4). The reasons for the variable patterns of the U-oxide precipitation within isotropic igneous rocks are unknown and difficult to explain by purely inorganic processes.

In general, the pitchblende nodules can be considered to consist of cryptocrystalline U-oxides (see item 4.3, XRD studies), with crystallites dominating below the limit of microscopic resolution (magnification of about 1200 x). Aggregated masses of U-oxides are optically isotropic. The U-oxides are precipitated together with a second pyrite generation mainly available in natural open spaces (grain boundaries, rock pores, interstices) of the reduced rocks without any microscopically recognisable substitution of the rock-forming minerals. The sizes of the nodules range from microscopic (and even submicroscopic) dimensions, as a lower limit, to a maximum of a few centimetres. The nodular forms suggest either inorganic growth processes, e.g. ovoidal concretions or biogenic processes. The microtextures and mineral parageneses are interpreted as favouring the biogenic hypothesis. The nodules of the active redox fronts can be termed first generation nodules and are distinct in nature and origin from the massive secondary U-nodules described elsewhere. (Appendix 1).

During the advancement of the redox front, the pitchblende nodules of the mineralised rocks suffered dissolution still under reducing conditions, due to the continued stability of pyrite. This resulted in pitchblende-free zones directly adjacent to the redox fronts on the reduced side. The widths of these zones can vary from millimetres (or even submillimetres) to centimetres, as in the case of RFI. For comparison, an example of millimetre dimensions from another redox front is shown in Plate 6:1-7. These zones are also pyrite-bearing but normally distinctly white-coloured (due to the dissolution of black U-oxides) when compared to the adjacent mineralised (grey) and oxidised (yellowish-brown) rocks. Their compositions proved to be similar to those of the adjacent reduced rocks free of U-oxides, and they should not be confused with the clay mineral (e.g. kaolinite)-enriched zones. Plates 6:1-8 and 6:1-9 show pitchblende dissolution using detailed cathodoluminescence images.

Further advancement of the redox front finally leads to the complete oxidation and transformation of the formerly U-mineralised reduced rocks into oxidised varieties. Macroscopically, oxidation refers only to the precipitation of HFO minerals (mainly limonite) that give the oxidised rocks their typical yellowish-brown colouration (Plates 6:1-1, 6:1-2, 6:1-3 and 6:1-7). This oxidation process is already seen in the U-oxide-free rocks as a function of the availability of low pH solutions resulting from the oxidation of pyrite, which forms a variety of ferrous and ferric sulphates. In the presence of low sulphate concentrations all the oxidised Fe-pyrite is reprecipitated in situ as indigenous limonite, ideally without any pseudomorphism of the former pyrite microcrystals. At higher sulphate concentrations, mobilisation, oxidation and limited transport takes place, and reprecipitation as limonite occurs only after adequate dilution and hydrolysis. Limonite can be precipitated as new forms, independently of the former pyrite distribution, as homogeneous or inhomogeneous pigmentations. This generally affected the oxidised rocks, explaining their higher porosity resulting from pyrite dissolution, which was only incompletely compensated for by the reprecipitation of the HFO minerals (limonite). At highest original pyrite contents which have consequently resulted in the highest sulphate concentrations, all of the former Fe-pyrite is removed. Reprecipitation takes place elsewhere after sufficient transport has occurred to permit adequate dilution and hydrolysis. This is the case with the bleached nodules remaining from the final dissolution of the former pitchblende nodules (Plates 6:1-1 and 6:1-2), which contained a very high content of original pyrite. The bleached nodules achieve the highest porosity through these processes since pyrite dissolution is not compensated for by HFO mineral precipitation. Microscopically, the bleached nodules contain all the rock-forming minerals comprising the enclosing oxidised rocks, and are characterised by

# TABLE 6-III

| Minerals           | Vol.%<br>Mean grain-size in mm<br>Origin | Observations                                                   |
|--------------------|------------------------------------------|----------------------------------------------------------------|
|                    |                                          |                                                                |
| Alkali feldspar    | 1-2                                      | Former microperthitic orthoclases                              |
| phenocrysts        | 0.1 > 5                                  | showing alkali exchange and indicating                         |
|                    | magmatic                                 | structural readjustment. Fluid inclusions                      |
|                    |                                          | and weak kaolinisation are also present.                       |
|                    |                                          | Pyrite and HFO mineral inclusions occur                        |
|                    |                                          | in both the reduced and oxidised rocks.                        |
| Pseudoleucite      | tr. – 1                                  | Pseudomorphs composed of alkali feldspars,                     |
| phenocrysts        | 0.5 - > 20                               | sericite/illite, kaolinite, pyrite and                         |
|                    | magmatic                                 | containing HFO minerals.                                       |
| Nepheline          | (tr 1)                                   | Replaced kaolinite, sericite/illite,                           |
| phenocrysts        | (0.1 - 3)                                | pyrite and containing HFO minerals.                            |
|                    | magmatic                                 |                                                                |
| Acgirine-augite    | (0 - tr.)                                | Replaced by cryptocrystalline aggregates of                    |
| phenocrysts        | (0.1 – 2)                                | TiO2 minerals, kaolinite, unidentified clay                    |
|                    | magmatic                                 | minerals (? smectites), pyrite and containing<br>HFO minerals. |
| Nepheline of the   | (~10)                                    | Replaced by kaolinite, sericite/illite, pyrite                 |
| groundmass         | (~0.02)                                  | and containing HFO minerals.                                   |
|                    | magmatic                                 |                                                                |
| Sanidine laths and | 55 65                                    | The main magmatic minerals show evidence of                    |
| prisms of the      | 0.02 - 0.04                              | alkali exchange and structural readjustment.                   |
| groundmass         | magmatic                                 | Some kaolinisation also occurs.                                |
| Aegirine-augite of | (1-3)                                    | Replaced by cryptocrystalline aggregates of                    |
| the groundmass     | (0.01 - 0.03)                            | TiO2 minerals, kaolinite, unidentified clay                    |
|                    | magmatic                                 | minerals (? smectites), pyrite and containing                  |
|                    |                                          | HFO minerals.                                                  |
| Pyrite             | 3-6                                      | Idiomorphic microcrystals finely disseminated                  |
|                    | 0.01 - 0.04                              | only in reduced rocks.                                         |
|                    | hydrothermal                             |                                                                |
|                    |                                          |                                                                |
| 474                |                                          |                                                                |

Modal compositions of RFI non-mineralised reduced and oxidised phonolites (numbers in brackets refer to totally replaced minerals).

| Minerals                                       | Vol.%<br>Mean grain-size in mm<br>Origin             | Observations                                                                                                                                                                              |
|------------------------------------------------|------------------------------------------------------|-------------------------------------------------------------------------------------------------------------------------------------------------------------------------------------------|
| Kaolinite                                      | 10 – 15<br><0.01<br>hydrothermal (and<br>supergene)  | Replacement minerals of nepheline, alkali<br>feldspars, acgirine-augite.                                                                                                                  |
| Unidentified clay<br>minerals<br>(? smectites) | tr. – 1<br>< 0.01<br>hydrothermal<br>(and supergene) | Replacement minerals of aegirine-augite.                                                                                                                                                  |
| TiO <sub>2</sub> minerals<br>(? rutile)        | tr. – 1<br><0.04<br>hydrothermal                     | Replacement mineral of groundmass aegirine-<br>augites, present as cryptocrystalline<br>aggregates.                                                                                       |
| Sericite/illite                                | 5 – 10<br>< 0.02<br>hydrothermal                     | Replacement minerals of mainly nepheline/<br>kaolinite from nepheline.                                                                                                                    |
| Zircon                                         | tr.<br>0.01 – 0.04<br>hydrothermal                   | Hydrothermal mineral sometimes altered to baddeleyite.                                                                                                                                    |
| HFO minerals<br>(limonite)                     | ~5<br><0.01<br>supergene                             | Clouded or rhythmically zoned distributions<br>of cryptogranular aggregates forming<br>pigmentations and impregnations. Only occurs<br>in the oxidised rocks.                             |
| Microxenoliths                                 | 1 – 3<br>0.5 – > 50<br>magmatic                      | Composed of angular fragments of phonolites<br>and nepheline symites of leucocratic to<br>hololeucocratic composition included/<br>surrounded by a weakly flow-oriented RFI<br>phonolite. |

the same textures, except for the HFO minerals. The observations of pyrite dissolution and HFO mineral reprecipitation in the RFI rocks are in very good agreement with the descriptions and genetic interpretations of Blanchard (1968) which formed the basis for the discussion above.

## 4.3. X-ray diffraction (XRD) studies

Initial X-ray work was carried out at Paulo Abib Engenharia S.A., São Paulo, and completed using the equipment at the University of São Paulo (USP). Semiquantitative XRD analyses using LiF as an internal standard were run at the University of Bern by N. Waber. The XRD results of selected samples from RFI are shown in Table 6-IV. Textured preparations refer to powder preparations with planar orientation. Most samples were run in three laboratories, and with both planar and non-oriented powder preparations. The equipment at USP could only be used at 2  $\theta$  angles  $\geq 5^{\circ}$ ; therefore, smectite peaks could not be observed in these runs. In addition, for some samples, the analysed alkali feldspar peak (d ~ 3.25 Å) was more intensive than the chosen full scale deflection (of 1,000 cps). These peaks could not be measured and are therefore indicated in the table as not measurable (n.m.).

As the differences between duplicate runs (and runs made in different laboratories) were larger than the microscopically observed mineralogical variability, numerical (semi-)quantitative interpretations were avoided. The LiF (d ~2.01 Å) peak intensity (Table 6-IV) refers to an admixture (internal LiF standard) in the weight proportion 10:1 (10 samples, 1 LiF) and can serve as an estimate for the analytical conditions of these runs.

Some general conclusions from the X-ray results include the greater presence of smectites in the RFI samples than expected from the microscopic work (probably in the range of 3 - 6 vol.%). The latter indicated the presence of unidentified clay minerals (probably smectites) in trace amounts of 1 vol.% aggregated into pseudomorphs after aegirine-augites. The measured smectites are probably present as cryptocrystalline (submicroscopic) finely disseminated individual grains.

The illite/sericite (d  $\sim 10$  Å) peak is always significantly weaker than the kaolinite (d  $\sim 7$  Å) peak, supporting the relatively higher abundance of the latter mineral (Table 6-II). Complementing, and to some extent modifying, the microscopic results, one observes the highest kaolinite/illite peak intensity relationships and also the absolutely lowest illite peak intensities in the pitchblende nodules and bleached nodules. This

| ~ I                          |                                        | 7 1                         | ah Deconstine                                                        | Minerals: Peak heights (in mm) > background |                                      |                                  |                                          |                       |                           |                                                                                                             |
|------------------------------|----------------------------------------|-----------------------------|----------------------------------------------------------------------|---------------------------------------------|--------------------------------------|----------------------------------|------------------------------------------|-----------------------|---------------------------|-------------------------------------------------------------------------------------------------------------|
| Sample<br>no.<br>(split no.) | Run<br>no.                             | Lab.                        | Preparation                                                          | Smectite<br>d~15 Å                          | Illite<br>d~10 Å                     | Kaolinite<br>d~7 Å               | Alk. feldspar<br>d~3.25 Å                | Uraninite<br>d~3.10 Å | LiF<br>d~2.01 Å           | Sample petrography                                                                                          |
| RFI-I<br>(1A)                | I-A<br>I-A<br>1.3<br>I.3               | PA<br>USP<br>Be<br>Be       | textured<br>idem<br>idem<br>non-oriented                             | 11<br>-<br>-<br>                            | 12<br>9<br>10<br>8                   | 37<br>17<br>19<br>12             | n.m.<br>135<br>n.m.<br>140               |                       | -<br>-<br>48<br>38        | Oxidised bulk rock powders.                                                                                 |
| RFI-I<br>(1B)                | I-B<br>I-B<br>I-1<br>I.1<br>I.2<br>I.2 | PA<br>USP<br>Be<br>Be<br>Be | textured<br>idem<br>idem<br>non-oriented<br>textured<br>non-oriented | 13<br>-<br>7(?)<br>10(?)<br>10(?)<br>3(?)   | 11<br>8<br>3(?)<br>-<br>3(?)<br>2(?) | 44<br>22<br>16<br>10<br>22<br>17 | n.m.<br>210<br>190<br>110<br>n.m.<br>135 |                       | -<br>32<br>27<br>41<br>34 | Bleached nodule,<br>selectively extracted<br>powders.                                                       |
| <b>RFI-II</b><br>(2C)        | II<br>II<br>I.4<br>I.4                 | PA<br>USP<br>Be<br>Be       | textured<br>idem<br>idem<br>non-oriented                             | 9<br>_5(?)                                  | 15<br>14<br>4(?)<br>8                | 28<br>24<br>15<br>13             | n.m.<br>137<br>194<br>108                | -<br>-<br>-           | -<br>41<br>34             | Reduced bulk rock (powder) adjacent to redox front.                                                         |
| RFI-III<br>(3B)              | I.5<br>I.5                             | Be<br>Be                    | textured<br>non-oriented                                             | -4(?)                                       | 10(?)<br>10                          | 21<br>15                         | 176<br>128                               | -                     | 45<br>41                  | Reduced bulk rock (powder)<br>from centre of non-mineralised<br>zone adjacent to the redox front            |
| RFI-III<br>(3C)              | III<br>III                             | PA<br>USP                   | textured<br>idem                                                     | 3(?)                                        | _2(?)                                | 8(?)<br>10                       | 47<br>55                                 | 85<br>45              |                           | Pitchblende nodule of<br>mineralised zone,<br>selectively extracted.                                        |
| RFI-IV<br>(4B)               | I.6<br>I.7<br>I.7                      | Be<br>Be<br>Be              | textured<br>textured<br>non-oriented                                 | 3(?)<br>2(?)<br>3(?)                        | -<br>-<br>3(?)                       | 12<br>14<br>12                   | 88<br>160<br>125                         | 70<br>-<br>-          | 29<br>38<br>36            | Pitchblende nodule;<br>Reduced bulk rock (powder)<br>of mineralised zone adjacent to<br>pitchblende nodule. |

#### TABLE 6-IV X-ray diffraction data of selected RFI samples.

n.m. = not measurable

= not observed \_

- (?)
- Abbreviations: Lab = Laboratories PA = Paulo Abib Eng. S.A. USP = University of São Paulo Be = University of Bern

- = uncertain peak identification

indicates that the U-oxide precipitation and dissolution, i.e. the pitchblende nodule formation and later destruction (with release of low pH sulphate concentrations), exercised some preferential attack on the mica mineral.

Alkali feldspars are the most abundant minerals of the RFI rocks and consist texturally of typical sanidine laths and prisms often of very fine grain-size (Table 6-III). Chemically, however, they are very pure K-feldspars (see section 6). These characteristics, together with the XRD patterns, indicate that crystal chemical exchange reactions affected the primary magmatic sanidines, substituting Na<sup>+</sup> for hydrothermal K<sup>+</sup> along with structural modification. These reactions produced the presently observed very pure K-feldspars of intermediate structural state and triclinicity (between high and low temperature). Similar processes were reproduced experimentally and confirmed using stable isotope studies by O'Neil and Taylor (1967) under P-T conditions that permit extrapolation/comparison with the "potassic rock" hydrothermal processes of Poços de Caldas (Waber *et al.*, this report).

The main U-minerals of the pitchblende nodules are cryptocrystalline U-oxides similar to those described by Barrington and Kerr (1961; referenced in the ASTM-index under No. 13-225) and others described by Swanson and Fuyat (1953). A comparison of the main X-ray peaks is shown in Table 6-V. The uraninite of the RFI pitchblende nodules, however, furnished broad X-ray lines indicating low crystallinity, probably allied with partial oxidation of the UO<sub>2</sub> to UO<sub>3</sub> (Table 6-V, column PH/HHW).

## 5. Rock physical parameters

Rock physical properties of RFI selected minor samples (see also section 6) and of the regional phonolites and nepheline syenites (Schorscher and Shea, this report series; Rep. 1) were determined by N. Waber (Univ. Bern). Results are shown comparatively in Table 6-VI. The measurements confirm the microscopic observations regarding the higher porosity of the oxidised RFI rocks when compared with the reduced non-mineralised rocks (Table 6-VI, sample no.: RFI-1A, B, C and RFI-5A, -6B; means 1 and 3).

Sample nos. RFI-4B and -3 are of reduced phonolites from (respectively) the zone of maximum U-mineralisation and the zone free of U-mineralisation due to dissolution adjacent to the redox front. They further support the results of the XRD studies which indicated that the supergene reducing processes of formation and subsequent dissolution

| а                                          |      | b                                          |      | RFI pitchblende |             |        |  |
|--------------------------------------------|------|--------------------------------------------|------|-----------------|-------------|--------|--|
| d(Å)                                       | Int. | d(Å)                                       | Int. | d(Å)            | Int.        | PH/HHW |  |
| 3.090                                      | 10   | 3.16                                       | 10   | 3.12            | 10          | 8.5    |  |
| 2.686                                      | 5    | 2.74                                       | 5    | 2,70            | 5           | 2.9    |  |
| 1.900                                      | 5    | 1.93                                       | 5    | 1.91            | 5           | 2.9    |  |
| 1.62                                       | 4    | 1.65                                       | 5    | 1.63            | 5           | 3.5    |  |
| 7 additional peaks<br>down to $d = 1.04$ Å |      | 5 additional peaks<br>down to $d = 1.05$ Å |      | Interval        | not studied |        |  |

PH/HHW = Peak height to half height width ratio

of the pitchblende mineralisations occurred with partial silicate mineral replacement, causing a moderate elevation of the porosities (not observed microscopically).

Comparison of the RFI rocks with the regional rocks (Table 6-VI), for example in terms of their mean values (means 4 and 5), reveal strong differences in their global rock densities and porosities, even though they have identical grain densities. This indicates that the hydrothermal (reducing) potassic rock-forming and supergene (reducing and oxidising) processes compensated for the incurred porosity formation by precipitation of denser mineral phases such as pyrites in the reduced rocks and HFO minerals in the oxidised rocks. A graphic representation of the variation of the rock physical parameters of the RFI samples is shown on the scale profile of the redox front illustrated in Figure 6-2.

# 6. Geochemistry

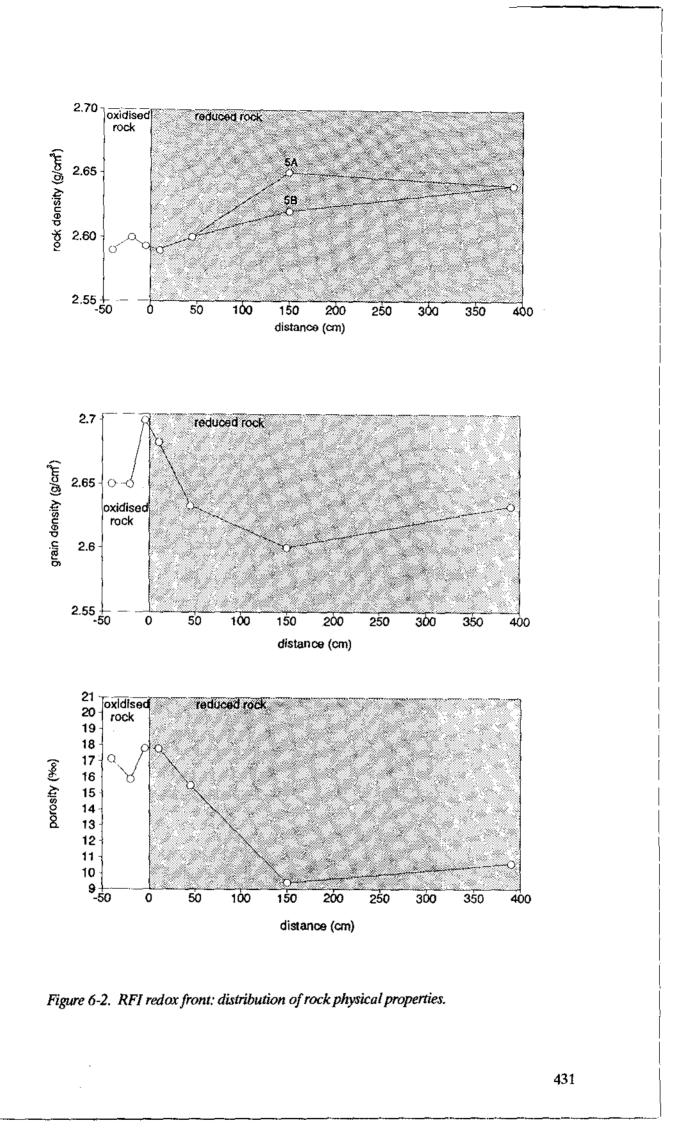
## 6.1. Sample preparation and analysis

Two main representative sample sets were prepared for geochemical studies: one from large-sized homogeneous parts of the original samples and one from selected minor

# TABLE 6-VI

Rock physical properties of selected RFI samples and regional alkaline rocks of the Poços de Caldas complex.

| Sample<br>no    | Density<br>(Hg), global | Grain (solids)<br>density | Porosity | Rock types                                           |
|-----------------|-------------------------|---------------------------|----------|------------------------------------------------------|
| RFI-1A          | 2.17                    | 2.62                      | 17,1     | RFI oxidised phonolite,<br>~20 cm from redox front;  |
| RFI-1B          | 2.20                    | 2.62                      | 15.9     | RFI oxidised phonolite,                              |
|                 |                         |                           |          | 15 to 5 cm from redox front;                         |
| RFI-1C          | 2.18                    | 2.65                      | 17.8     | RFI oxidised phonolite,                              |
|                 |                         |                           |          | 5 to 0 cm from redox front,                          |
|                 |                         |                           |          | rich in HFO minerals;                                |
| RFI-3           | 2.17                    | 2,64                      | 17,8     | RFI reduced phonolite,                               |
|                 |                         |                           |          | 0 to 10 cm from redox front,                         |
|                 | 2 20                    | 2.61                      | 15.5     | zone without U-nodules;                              |
| RFI-4B          | 2,20                    | 2.61                      | 15.5     | RFI reduced phonolite<br>(without U-nodules) of zone |
|                 |                         |                           |          | of max. U-mineralisation;                            |
| RFI-5A          | 2.35                    | 2.59                      | 9,4      | RFI reduced phonolite,                               |
| LX4 1-94-1      | 20,000                  |                           | 2.7      | ~ 1 m from redox front                               |
|                 |                         |                           |          | (variety 1);                                         |
| RFI-5B          | 2.26                    | _                         | _        | RFI reduced phonolite,                               |
|                 |                         |                           |          | ~1 m from redox front                                |
|                 |                         |                           |          | (variety 2);                                         |
| RFI-6B          | 2.33                    | 2.61                      | 10,6     | RFI reduced nepheline syenite                        |
|                 |                         |                           |          | xenolith, ~2 m from redox front;                     |
|                 |                         |                           |          | 11011,                                               |
| PDC-PH-02B      | 2.62                    | 2.66                      | 1,6      | Regional nepheline sycnite                           |
|                 |                         |                           |          | – hypabyssal;                                        |
| PDC-I1-04       | 2.57                    | 2.62                      | 1,8      | Regional phonolite                                   |
|                 | a 50                    | 0.41                      | 0.6      | - subvolcanic;                                       |
| PDC-PH-05       | 2.59                    | 2.61                      | 0.6      | Regional phonolite – volcanic                        |
| PDC-I1-06       | 2,50                    | 2.59                      | 3.5      | Regional nepheline syenite<br>~ plutonic;            |
|                 | 2.49                    |                           | _        | ~ protonic;<br>Regional nepheline syenite            |
| PDC-I1-07       | 2,49                    | -                         | -        | – plutonic;                                          |
| PDC-PH-08       | 2.59                    |                           | _        | Regional phonolite                                   |
| 1 170-1 11-00   | 2.37                    | -                         | _        | - volcanic;                                          |
| PDC-I1-01       | 2,55                    |                           | -        | Regional nepheline syenite                           |
| <i>DC-11-01</i> | 2,00                    |                           |          | – hypabyssal;                                        |
| -               | - 44                    | ~ ~~                      | 1000     |                                                      |
| means 1         | 2.18                    | 2.63                      | 16,93    | RFI oxidised rocks;                                  |
| means 2         | 2,19                    | 2.63                      | 16.65    | RFI reduced, mineralised and<br>related rocks;       |
| •               | 2.21                    | 2.60                      | 10.00    | RFI reduced non-mineralised                          |
| means 3         | 2,31                    | 2,60                      | 10.00    | rocks;                                               |
|                 | 2.23                    | 2.62                      | 14.87    | RFI rocks, all;                                      |
| means 4         |                         | 2.62                      | 1.88     | Regional rocks, all.                                 |
| means 5         | 2.56                    |                           | 1.00     |                                                      |



portions cut out of the original samples (based on specific mineralogical, petrographic and metallogenetic characteristics). From these, as an additional detail, specific powder samples were removed by drilling for complementary geochemical (and mineralogical) analysis. Details of the different sample sets and the analytical work performed are presented in Tables 6-I and 6-II, and the chemical data are listed in Appendix 6:2.

Geochemical sample set I (Table 6-II) comprises five large-sized representative samples (750 – 1350 g) from the main mineralogical-petrographic zones of RFI. Major and trace element studies (by routine XRF analysis; University of Bern), determination of Fe<sup>3+</sup>tot, Fe<sup>2+</sup>, S and Lost On Ignition (LOI) using classic methods, analysis of Mo by Atomic Absorption (AAS); work performed at Paulo Abib Engenharia S.A., São Paulo), and determination of Cd by AAS (work done by R. Mader, University of Bern) were carried out on the samples. Figures 6-4, 6-6 and 6-13 show the distribution of Fe<sup>3+</sup>, S, LOI and Mo across the redox front. The geochemistry of Cd will be discussed later together with complementary data. Analytical problems arose during the determination of Fe<sup>2+</sup>, probably due to the presence of uranium. Thus, even the reduced rocks with abundant pyrite showed below-detection-level amounts of FeO (<0.2 wt.%; Appendix 6:2; Table 6:2-I).

Geochemical sample set II (Table 6-II) comprises 10 samples selected from the original specimens in an attempt to further subdivide the main zones of the redox front, and also to consider the internal compositional and textural variations of the original samples. To accomplish this, the original sample RFI-1 was subsampled (1A, 1B, 1C) from the redox front (Table 6-II), progressing into greater HFO mineral contents as indicated by the more intensive yellowish-brown colouration.

The original sample RFI-4 was also subsampled (4A-1, 4A-2, 4B) to show different degrees of U-mineralisation. Sample RFI-4 represents the zone of maximum U-mineralisation and the subsamples prepared represent reduced types a) containing pitchblende micronodules (4A-1), b) devoid of macroscopically recognisable pitchblende nodules (4A-2), and c) of maximum U-content with abundant pitchblende macronodules (4B). Subsampling of RFI-5 resulted in sample 5A (non-mineralised) and 5B (contains pitchblende micronodules).

Sample RFI-6 was subdivided according to its lithological composition into sample 6A (reduced non-mineralised phonolite country rock) and 6B (reduced nepheline synite xenolith). However, only 6B was analysed. The analytical results are presented in Appendix 6:2 (Table 6:2-II).

The mean geochemical variation of the respective elements in the regional (hydrothermally altered non-potassic) rocks, the borehole F1 reduced rocks and the

borehole F1 oxidised rocks were considered. Only in the case of Hf had comparative values for borehole F4 rocks to be used – i.e. oxidised phonolites and nepheline syenites (sample nos. 19-1A, 22-1A, 39-1A) and reduced nepheline syenite xenolith (sample nos. 413-1A-A; -1A-B; 1A-C; 1A-D; 1A-E), respectively, since borehole F1 rocks were not analysed for this element.

Concerning samples RFI-1A, -3B, -4B, -5B, and the S,  $Fe_2O_{3kob}$  and LOI analysed by both laboratories (Paulo Abib Engenharia S.A., São Paulo and the University of Bern), one can see quite a good agreement of results, bearing in mind the different methods used and that the two sample sets were not homogenised splits, but simply from adjacent parts of the same original samples (Figs. 6-2, 6-6 and 6-4; Appendix 6:2, Tables 6:2-I and 6:2-II). This is particularly important in the case of sample RFI-4B, where the split analysed by the Paulo Abib laboratory was free of pitchblende nodules (analysis no. 06, Appendix 6:2; Table 6:2-I), in contrast to the split analysed by the University of Bern (analysis RFI-4B, Appendix 6:2, Table 6:2-II) which represented the maximum U-mineralisation, i.e. particularly rich in pitchblende macronodules (Appendix 6:1, Plate 6:1-4). This fact explains, for instance, the almost proportional differences in the Fe<sub>tot</sub> and S results by a factor of 2.

## 6.2. Geochemistry of sample set I (large-sized samples)

Figures 6-6 and 6-4 show the stepwise and proportional decrease of S and Fe<sub>tot</sub> from the reduced rocks (analysis no. 07; sample RFI-5B) towards the redox front (on its reduced side), corresponding, most probably, to the formation and partial removal in solution of Fe-sulphates from pyrite (even though dissolution of pyrite could not be positively confirmed microscopically). The mobilisation and release into solution of Mo (Fig. 6-13) is anomalous, apparently occurring as a continuous (one-stage) process in the near-vicinity of the redox front on the reduced side. This further supports the existence of specific Mo-minerals (probably sulphides) in the reduced rocks rather than its presence as a minor constituent (up to  $\leq 1.500$  ppm) in pyrite. However, it must be mentioned that molybdenite (MoS<sub>2</sub>) has not been observed in the RFI rocks (either due to cryptocrystallinity or to its non-existence) and that the less likely jordisite (amorphous MoS<sub>2</sub>) may in fact have been overlooked. In the field, one very frequently observes the presence of a blue Mo-mineral, most probably ilsemannite (Mo-hydrous oxide), in the presence of pyrite, i.e. only in the reduced rocks exposed to weathering. Ilsemannite is, according to Ramdohr (1975), most readily formed from the weathering of jordisite by

rapid oxidation (even in mineral collections). At the Osamu Utsumi mine the formation of the blue Mo-mineral was observed on drillcores of reduced rocks within time spans of only a few days. Jordisite is considered here as the more probable Mo-mineral phase in the reduced RFI rocks, even if the formation of the blue Mo-mineral in the studied rocks was not observed. With respect to jordisite being a paragenetic mineral forming part of the hydrothermal U-Zr-REE-mineralisation at the mine, there are some reservations. For example, jordisite is a very low temperature mineral (Ramdohr, 1975). From the oxidised side of a zone located outside the direct influence of the redox front, Mo-values may again reach up to half of the original content of the reduced rocks, and may have been fixed mineralogically by coprecipitation onto HFO-minerals of low crystallinity (mainly limonite).

## 6.3. Geochemistry of sample set II (main XRF samples)

The main major and trace element (XRF-) data-sets of the RFI redox front (Appendix 6:2; Table 6:2-II) are compared globally with other equivalent oxidised and reduced potassic rocks of the Osamu Utsumi mine, and with the regional rocks (unaffected by the potassic rock hydrothermal alteration) and related Zr-REE-U-mineralisation (Waber *et al.*, this report). In addition, the specific geochemical processes related with the development of the redox front are also discussed.

The XRF analytical data for RFI were recalculated to obtain mean values for the oxidised and reduced non-mineralised rocks ( $U \le 210$  ppm) and for the reduced mineralised rocks (U > 210 ppm). These are compared and related to one U-mineralised oxidised rock from the RFI front (U = 861 ppm, sample RFI-3), and to the mean values for borehole F1 oxidised and reduced rocks and the regional rocks (Appendix 6:2; Table 6:2-III). The non-mineralised reduced rocks were considered first, to try and reconstruct the character of the magmatic and superimposed hydrothermal geochemistries of the RFI rocks. It should therefore be remembered that these were initially classified mineralogically and petrographically as very fine-grained hololeucocratic volcanic phonolites containing subordinated phenocrysts of alkali feldspar, pseudoleucite, nepheline and aegirine-augite, and (micro-)xenoliths of phonolites and nepheline syenites, i.e. unsaturated alkaline rocks (section 4).

6.3.1. RFI phonolites: magmatic composition and hydrothermally altered potassic rock

#### Major elements

When comparing the major elements (and corresponding mean values) of the non-mineralised RFI rocks with the equivalent mean values for the reduced borehole F1 rocks (Appendix 6:2; Tables 6:2-II and 6:2-III), the similarities in TiO<sub>2</sub>, Al<sub>2</sub>O<sub>3</sub> and LOI contents, and the overall low and very low contents of Mn, Mg, Ca and P (-oxides), are easily observed. Differences include higher SiO<sub>2</sub> and K<sub>2</sub>O contents in the RFI rocks and the higher Fe<sub>2</sub>O<sub>3tot</sub> and Na<sub>2</sub>O contents of the borehole F1 rocks; Na<sub>2</sub>O, in particular, is almost entirely absent in the RFI rocks. These differences are similar when compared to the equivalent borehole F4 rocks and to the redox fronts II, III and IV sampled and analysed by Waber *et al.* (this report; section 9).

In comparison with the regional rocks (Appendix 6:2; Table 6:2-III) it becomes evident that all the above observed differences (of the RFI and borehole F1 reduced rocks) not only continue to exist, but reach maximum values. Additionally, the regional rocks also show minor but significant MnO and MgO contents and much lower LOI. If the RFI reduced non-mineralised rocks are plotted together with the regional rocks in a total alkali-silica (TAS) diagram (Le Maître, 1984) and compared with the borehole F1 rocks (Waber et al., this report), all rocks are observed to lie in the phonolite (unsaturated) field. The RFI rocks, however, plot near the divide with the field of more (silica) saturated rocks (alkali trachytes and trachytes), in contrast to the regional rocks which plot in the opposite, more unsaturated part of the phonolite field. The borehole F1 rocks cover the main part of the phonolite field and the calculated means of the reduced non-mineralised varieties lie at the centre. Bearing in mind the reconstructed magmatic mineralogy of the RFI rocks (see section 4; Table 6-III) and the chemistry of the mineralogically similar regional rocks (particularly of the regional phonolites), it becomes evident that the original RFI rocks were certainly more leucocratic (Fe-Mg mineral poor) and their chemical composition is mainly a product of the "potassic rock" hydrothermal alteration. This imposed on the original rocks the progressive and ultimate total loss of Na2O, the equally complete loss of CaO, MnO and MgO, and the partial loss of Fe<sub>2</sub>O<sub>3tot</sub> (while the preserved Fe was almost completely reduced to the divalent state and reprecipitated mainly as pyrite). The Na<sub>2</sub>O loss was not entirely compensated by the addition of K<sub>2</sub>O; there also occurred moderate to substantial enrichments of SiO<sub>2</sub> and Al<sub>2</sub>O<sub>3</sub>, whereupon nephelines underwent partial alteration to illite/sericite and kaolinite (causing SiO<sub>2</sub> and K gains, but total-alkali losses at ~ constant Al<sub>2</sub>O<sub>3</sub>) and the main

magmatic sanidines suffered alkali exchange reactions (Na by K), structural readjustments, and incipient kaolinisation (which caused increases in K and Al<sub>2</sub>O<sub>3</sub> and important Na and minor SiO<sub>2</sub> loss). The almost total loss of CaO, MgO and MnO, and the partial loss of Fe<sub>2</sub>O<sub>3tot</sub>, are explained by the argillation of magmatic Fe-Mg minerals, mainly of aegirine-augites, through the formation of pseudomorphs comprising mixtures of clay minerals (kaolinite, smectite), pyrite and Nb-Fe-rutile (with consequent losses in variable proportions of Na, Ca, Mg, Fe, Mn, Si). Possibly, there also occurred the dissolution of minor magmatic plagioclase feldspar and of the minor anorthite components of ternary magmatic (alkali-) feldspars.

TiO<sub>2</sub> is present in the RFI and borehole F1 rocks in similar amounts, somewhat lower, however, than in the regional rocks. Magmatic Ti occurs in these rocks in rare oxidic ore minerals, but mainly as a minor element in the clinopyroxenes. (Giannettite is a pneumatolytic Ti-bearing mineral of the regional rocks, hydrothermally unstable, but less frequent in phonolites.) These have been generally referred to as aegirine-augites, but even the groundmass clinopyroxenes of the volcanic phonolites show compositional zoning. This is particularly well developed in the case of the coarser phenocrysts and nepheline syenite regional rocks (Schorscher and Shea, this report series; Rep. 1), ranging from sodi-augitic centres to almost pure aegirine rims. Ulbrich (1983) and Ulbrich *et al.* (1984) reported microprobe analyses of the clinopyroxenes of various nepheline syenites from Poços de Caldas with TiO<sub>2</sub> contents ranging from 0.5 wt.% in the centres to 5 wt.% at the aegirine borders. Due to its geochemical immobility, Ti reprecipitates (hydrothermally) in situ as TiO<sub>2</sub>- (rutile-) minerals, pseudomorphing the clinopyroxenes.

#### Minor and trace elements

To discuss the original magmatic and superimposed hydrothermal trace element geochemistry of the RFI non-mineralised, reduced phonolites is more problematic, even if the equivalent borehole F1 rocks are also included for comparison (Appendix 6:2; Tables 6:2-II and 6:2-III). For instance, the trace element geochemistry of the borehole F1 rocks (Waber *et al.*, this report) showed that macro- and microscopically they are very similar, and that in the core profile more or less contiguous rocks showed abrupt differences in their trace element contents, in some cases by factors of 2 to >10. This has a major influence, for instance, upon mean values, even in the case where quite a high number of analysed samples are petrographically similar. In the case of RFI, and similarly with the RFII, III and IV redox fronts, the numbers of analysed samples are

relatively low and the interval between the individual samples comparatively high. The occurrence and influence of individual samples of anomalous geochemistry in these types of populations is evidently possible and marked. Therefore, to avoid misinterpretation, the nature/origin of these geochemical anomalies in the redox front samples, i.e. whether primary-magmatic, hydrothermal or redox front-related supergenic, must initially be well characterised.

For RFI samples, RFI-3, RFI-4A-2, RFI-5A and RFI-6B (Appendix 6:2; Table 6:2-II) were considered to represent the mean composition of the reduced non-mineralised (U <210 ppm) RFI rocks (Appendix 6:2; Table 6:2-III). However, even though microscopically the first three (phonolite) samples can be considered as similar, the fourth sample, a nepheline syenite xenolith, was also included, even though of different chemistry. Only in the case of Ba were two mean values calculated for both RFI (reduced non-mineralised) and regional rocks: one comprising all the rocks (nepheline syenites and phonolites), the other only the phonolites.

The RFI reduced non-mineralised rocks are compared to the equivalent borehole F1 rocks and to the regional rocks in order to establish their possible primary magmatic and hydrothermal trace element geochemical characteristics (Appendix 6:2; Table 6:2-III).

### Elements Ba, Rb, Th, U, V and Zn

These elements are systematically enriched in the reduced, non-mineralised RFI and borehole F1 rocks, when compared with the regional rocks. In the case of Ba, two mean values are given for RFI and regional rocks (Appendix 6:2; Table 6:2-III). The initial (higher) means include in both cases all the rocks (phonolites and nepheline syenites) and the second only the extremely fine-grained, volcanic phonolites. This was necessary because, in the case of the regional rocks, there exists a very characteristic, strong fractionation of Ba between the fine-grained phonolites (means: 50 ppm) and the coarse-grained nepheline syenites of hypabyssal to subvolcanic and plutonic origin (means: 387 ppm). Similarly, in the case of the RFI rocks, the nepheline syenite (Appendix 6:2; Table 6:2-II; sample RFI-6B) has a much higher Ba content than the means of the associated volcanic phonolites. Therefore in this case, the means of the RFI volcanic phonolite are considered more representative and should be compared with the equivalent means of the regional phonolites for the appropriate estimation of the Ba-enrichment factor. For the RFI and regional phonolites this is  $\sim 7$ .

Such evident fractionation was only observed in the case of Ba. Furthermore, the petrographic variability of borehole F1 shows that it includes predominantly subvolcanic

to hypabyssal rock types, and only minor well-defined plutonic and shallow volcanic rock types. Therefore, the mean values for all the rocks, rather than the partial means from minor lithological subgroups, were used for the other comparisons, including Ba from the borehole F1 and regional rocks. Its enrichment factor in this case is lower (~2.5). One mineralogical reason for the enrichment of Ba in the hydrothermally altered rocks could be the inclusion of a complementary celsian component during the alkali exchange reactions of the feldspars. This interpretation is supported by Ulbrich (1983) and Ulbrich *et al.* (1984) who have described the erratic presence of low Ba contents, similar to those of CaO ( $\leq 0.36$  wt.%), in the alkali feldspars of nepheline syenites from Poços de Caldas. In addition, barite is known in hydrothermally altered rocks from the Osamu Utsumi mine, and its existence as a minor finely-dispersed mineral in these rocks could not be totally excluded.

The enrichment of Rb by a factor of 1.7 in RFI and 1.9 in the borehole F1 rocks corresponds quite well to the  $K_2O$  enrichment factors (1.7 and 1.6 respectively). This process, too, is mineralogically related to the hydrothermal alkali exchange reactions of the feldspars and, to a lesser extent, to the hydrothermal sericite/illite formation in the pseudomorphs resulting from nepheline.

Thorium has higher mean values in the RFI and borehole F1 rocks than in the regional varieties. The borehole F1 mean value, moreover, lies within the range of data published from various global alkaline intrusive complexes (Roger and Adams, 1978). However, based on the few analysed regional rocks in the Poços de Caldas complex it is difficult to decide whether the Th means of borehole F1 really represent a weak hydrothermal enrichment, or whether the Th mean value of the regional rocks represents unusually Th-poor rocks. The RFI rocks are quite clearly Th-enriched with respect to the borehole F1 rocks by a factor of 2, and to the regional rocks by a factor of 6. The attempt to correlate Th with another trace element for the four individual RFI samples yielded at best a reasonably good positive linear correlation with Zr. If the borehole F1 and regional rock mean values are included, they lie quite close to each other, but are still totally isolated from the correlation line.

This tends to indicate that the Th-contents of the borehole F1 rocks probably represent low or unmodified magmatic values, while those of the RFI reduced non-mineralised rocks are of hydrothermal origin. Specific Th-minerals were not observed. Microprobe analysis of hydrothermal zircons from the borehole F1 rocks indicated the presence of Th in zircons from the potassic rocks of the mine (Waber *et al.*, this report, Appendix 3). Giannettite, however, is the main Zr-bearing mineral in the regional rocks.

Uranium is enriched in both RFI and borehole F1 rocks in relation to the regional rocks, where the U-content was consistently below the XRF detection limit (<5 ppm); the respective mean values for the RFI and borehole F1 reduced non-mineralised rocks are 146 and 32 ppm U. No systematic variation and/or correlation of U with other elements could be observed from the RFI means. Therefore, the higher U-enrichment of the RFI rocks compared to the borehole F1 rocks is considered to be due to complex processes related to superimposed hydrothermal and reducing redox front mechanisms. The borehole F1 means are considered to represent the mean U-content of the reducing hydrothermal potassic rock-forming process, and not the associated higher grade U-mineralisation. Higher grade, truly hydrothermal (deep- seated) U-mineralisations were only analysed recently in samples from borehole F4. These were found to consist of minor U-oxides associated mainly with zircon, baddeleyite and pyrite (Waber et al., this report; Appendix 1). Analyses show mostly a positive U-Zr correlation, even though there were some variable correlation factors in each of the studied examples. This may indicate the inhomogeneity of the hydrothermal U-mineralising fluids that acted in restricted locations at the Osamu Utsumi site during the more general hydrothermal alteration which gave rise to the potassic rocks.

Specific U-minerals were not identified in the studied RFI and borehole F1 rocks, although it is believed that finely dispersed rare U-oxides may be present. Vanadium shows a mean value of about 70 ppm in the regional rocks, where it is bound to the aegirine-augites. The mean V values of the RFI and borehole F1 reduced, non-mineralised rocks (about 3 times that of the regional rocks) are practically identical with one another. Thus, V has not only an early magmatic origin, but can also be related to the hydrothermal potassic rock-forming process, independent of the grade of U-mineralisation. Specific V-bearing minerals were not identified in the RFI or borehole F1 rocks although they may be present in minor or trace amounts in the sericites/illites.

Zinc shows a somewhat similar behaviour to V; it already occurs in quite high amounts in the regional rocks (means of 168 ppm), bound to the silicate minerals (mainly pyroxenes). In the course of the hydrothermal alteration it becomes enriched, attaining practically identical mean values (about 220 ppm) in the RFI and borehole F1 rocks. Here it is present as fine sphalerite; no relationship with the U-mineralisation was observed.

#### Elements Sr, Pb, Nb, Zr, Ga and Hf

Strontium occurs in the regional rocks in concentrations typical for worldwide nepheline syenites (1,000 - 3,000 ppm; Goldschmidt (1954)), with a mean content of 1,913 ppm. Much lower contents and mean values are found in the hydrothermally altered (non-mineralised) RFI (626 ppm) and borehole F1 rocks (181 ppm), being reduced respectively by factors of  $\sim 3$  and > 10. Similarly, lower Sr mean values (than those of the regional rocks) are found in the borehole F4 reduced (non-mineralised) rocks and in the RFII, III and IV reduced non-mineralised rocks. The hydrothermal Zr  $\sim$  U- REE mineralised rocks of borehole F4 may achieve higher Sr contents than the regional rocks, thus showing that an Sr-enrichment occurred during the high-temperature hydrothermal mineralising processes. However, the Sr enrichment factors vary strongly, not only between different occurrences but also within individual mineralised zones.

The redox front-related U-mineralisations show no relationships with Sr. It is known that the typical alkaline (magmatic) minerals of feldspathoidal (alkaline) rocks such as nepheline, leucite, orthoclase and sanidine may contain quite high amounts of Sr (Goldschmidt, op. cit.). Ulbrich (op. cit.) and Ulbrich *et al.* (op. cit.) confirmed SrO contents of up to  $\geq 1$  wt.% in nepheline syenite alkali feldspars from Poços de Caldas. Sr contents are lower in the case of equivalent hydrothermal minerals, for instance in low-temperature K-feldspars or in mica minerals resulting from the replacement of feldspathoids. This may explain the observed reduction of Sr in the studied RFI and borehole F1 rocks as being due to the associated processes of low-temperature (hydrothermal) alkali exchange reactions of the feldspars and the replacement of feldspathoids. The differences between RFI and borehole F1 rocks (and the other reduced non-mineralised rocks) are thought to reflect primary magmatic variations.

Lead occurs in very low concentrations near, or even below, detection level (<6 ppm), in both the regional (non-altered) and borehole F1 reduced (non-mineralised) rocks; higher contents (mean value = 47 ppm Pb) were found in the RFI rocks. These may be related to the magmatic and hydrothermal variations, but also, at least in part, to the higher U-contents of the studied RFI rocks. No Pb or Pb-bearing minerals were found in the discussed rocks. The occurrence of galena associated with the hydrothermal U-mineralisation has been mentioned in Urânio do Brasil internal reports, but has not been confirmed in this study of the high-grade hydrothermal U-mineralisation.

Niobium occurs in the regional rocks in normal concentrations (mean: 249 ppm) for alkaline rocks of these types, and also shows similar concentrations in the borehole F1

(226 ppm) and RFI rocks (277 ppm). In the regional rocks, Nb is thought to substitute mainly for Ti in the magmatic clinopyroxenes and probably in giannettite as well. In the hydrothermally altered rocks (borehole F1 and RFI) it is known to occur in the TiO<sub>2</sub>-(rutile-)minerals that form complex pseudomorphs after clinopyroxenes (Waber *et al.*, this report; section 5). In the borehole F1 rocks an almost perfect correlation of Ti and Nb can be observed (Waber *et al.*, op. cit.).

Zirconium and hafnium will be discussed together. The former shows similar mean concentrations (of 965 and 929 ppm respectively) in the regional and borehole F1 rocks, reduced by about half in the RFI rocks (means = 445 ppm). Hafnium was only analysed in the regional and RFI rocks, showing practically identical concentrations of 12 and 11 ppm. Hafnium is well known to substitute for Zr in Zr-minerals, but the main Zr-mineral species in the studied rocks are very different, consisting of giannettite in the regional rocks and zircon in the borehole F1 and RFI rocks. This, and the fact that hydrothermal zircons are normally richer in Hf than their magmatic equivalents, may explain the differences in the Zr/Hf ratios of the regional rocks (~80) and the RFI rocks showed consistently the presence of 1.0 - 1.5 wt.% of HfO<sub>2</sub>. The low total Zr contents in the RFI rocks, when compared with more than double the amount of Zr in the borehole F1 and regional rocks, are considered to be relicts of the primary magmatic geochemical character of the RFI phonolites.

Gallium was analysed only in the RFI and borehole F1 rocks, where it occurs in mean concentrations of 37 and 22 ppm in the reduced non-mineralised varieties. These are in fact low concentrations for nepheline-alkali feldspar rocks (Goldschmidt, op. cit.). As Ga analyses of the regional rocks of Poços de Caldas were not performed (and are unknown from the literature), the low contents of this element in the hydrothermally altered rocks (that tend to be richer in Al than the regional rocks and should therefore be also richer in Ga) are considered indicative either of the existence of alkaline magmas anomalously low in Ga at Poços de Caldas, or of a specific type of hydrothermal reducing alteration that enriched Al but leached Ga from the non-mineralised RFI and borehole F1 rocks.

# Some rare-earth (REE) and related elements: La, Ce, Nd, Y, Sc

Routine XRF analyses do not yield very precise results for the REEs. These data should therefore be treated as semiquantitative and should only be used for the relative comparison of mean values.

In the regional, borehole F1 and RFI rock groups, the REE (mean) contents follow the natural sequence of abundance: Ce followed closely by La and, to a lesser extent by Nd. In addition, the total abundances of these elements in the regional and borehole F1 reduced non-mineralised rocks are quite similar (most probably lying within the limits of analytical uncertainties). In contrast, the RFI (reduced non-mineralised) rocks show individual and mean values significantly lower than those above (Appendix 6:2, Table 6:2-III); La and Ce are reduced by at least 5 to 6 times and Nd by more than 10 times.

The light REEs, La, Ce and Nd are expected to be fixed in the regional rocks in the clinopyroxenes, alkali feldspars and Zr-minerals (mainly giannettite). In the reduced borehole F1 rocks they are associated with the hydrothermal zircons (mainly Ce); however, in the hydrothermally exchanged alkali feldspars La, Ce and Nd are, if present at all, below the microprobe detection level (estimated  $\leq$  500 ppm).

The correlation of La, Ce and Nd with Zr is evident for the three compared groups, particularly if the analytical uncertainties are kept in mind. If the geochemical immobility of REEs is also considered, it may be concluded that the RFI phonolites were, in terms of their magmatic origin, strongly depleted in REEs (La, Ce and Nd), as they were in Zr. The hydrothermal reducing potassic rock alteration heat, judging from the comparison of regional and borehole F1 rocks, shows that only a very minor effect on these elements occurred, if at all.

Yttrium is similar to the REEs in showing the same concentrations in the regional and borehole F1 rocks, but is about 2 times less in the reduced non-mineralised RFI rocks. Yttrium should also be present in the regional rocks, mainly in the clinopyroxenes, and possibly in giannettite (and other rare metal silicates). In the borehole F1 rocks Y is most frequently found in crystallo-chemically significant amounts in zircons and zirconbaddeleyite intergrowths (Waber *et al.*, this report, section 5). This, however, would imply higher Zr-contents in the RFI rocks (where in fact they are diminished) or, alternatively, higher Y-contents in the RFI zircons. As such indications are however lacking, it is thought that the higher Y-contents of the RFI reduced rocks may somehow be related to their higher U-content. It is known that various hydrothermal U-mineralisations formed by alkali metasomatism are also associated with Y and heavy REE enrichment (for instance: Porto da Silveira, 1986; Porto da Silveira *et al.*, 1989).

Scandium was only analysed in the regional rocks and borehole F1 rocks. In the former, the mean values are below the XRF detection limit (<1 ppm), and in the borehole F1 reduced, non-mineralised rocks a value of 2 ppm was obtained. These very low values are within the expected limits for nepheline syenites (Goldschmidt, op. cit.).

# Elements Cr, Ni, Co, Cu, F and S

Cr, Ni, Co and Cu occur in the three rock groups in very low amounts, near or even below the XRF detection limit (Appendix 6:2; Table 6:2-III). Even Co, which in various hydrothermal U-occurrences is one of the typical elements, occurs in higher amounts at the Osamu Utsumi mine in only one (of the studied) hydrothermally mineralised intersections of borehole F4. In the RFI rocks all of these elements show very low total concentrations, which precludes any further interpretation.

Fluorine was analysed only in the regional and borehole F1 rocks with similar results (within the limits of analytical uncertainty). In the borehole F1 reduced non-mineralised rocks, F is most commonly present as rare fluorspar and may also still be a minor constituent in the hydrothermal white micas (sericite/illite). Fluorspar is also known from late pegmatitic to autohydrothermal veins of the regional rocks. Besides, F may be present in minor amounts in aegirine and giannettite and other rare metal silicates of the woehlerite group.

Sulphur as the sulphide ion is one of the important elements of the hydrothermal potassic rock (reducing) processes at the Osamu Utsumi site. It is typically high in the reduced RFI and borehole F1 rocks, where it is bound to the sulphidic ore minerals pyrite, sphalerite, (?)jordisite, (?)greenockite and others. The regional rocks are poor in S, where it should be present in cancrinite, sodalite and nosean.

#### Conclusions

In conclusion, the RFI non-mineralised reduced phonolites must be considered as being derived from the original magmatic rocks that were typically low in Zr and La, Ce and Nd. Otherwise the trace element compositions for these types of unsaturated hololeucocratic nepheline- and pseudoleucite-bearing rocks are normal. The hydrothermal reducing potassic rock alteration led to the enrichment of Ba, Rb, V, Zn and S, independent of the grade of U-mineralisation. The enrichment of Th, Pb, Y, Zr and U occurred as both a direct and indirect consequence of the associated (hydrothermal) mineralising processes. In the case of U, some redox front-related supergenic-reducing enrichment also probably occurred. Strontium was lost in the course of hydrothermal alteration and Nb and Hf maintained concentration levels similar to those of the regional igneous rocks. The Zr/Hf ratio is however less in the RFI rocks due to their lower total Zr content and to their particularly Hf-rich hydrothermal zircons. Scandium, Cr, Ni, Co and Cu occur in very low total concentrations in both the regional magmatic and the hydrothermally altered RFI and borehole F1 rocks; this is considered

normal. Gallium and F were not analysed in the regional magmatic and the RFI rocks. The former shows concentrations lower than normal for magmatic nepheline-alkali feldspar rocks in the hydrothermally altered rocks, and the latter shows similar concentrations when compared to the borehole F1 and regional rocks.

#### 6.3.2. RFI oxidised and reduced phonolites

The non-mineralised reduced RFI and borehole F1 rocks are compared here with the equivalent oxidised RFI and borehole F1 rocks. Comparisons are based on the mean values obtained for a total of 16 analysed individual samples (Appendix 6:2; Table 6:2-III) including the RFI rocks from samples RFI-1A and RFI-1B and the borehole F1 rocks.

Comparison of the major elements shows only minor systematic variations that include increasing Al<sub>2</sub>O<sub>3</sub> (and possibly TiO<sub>2</sub> and K<sub>2</sub>O contents) in the oxidised rocks; SiO<sub>2</sub> diminishes very slightly and LOI more characteristically. Calcium, if present in the reduced rock, is almost totally eliminated. Among the other elements, Fe<sub>2</sub>O<sub>3tot</sub> shows insignificant variation and MnO, MgO and P<sub>2</sub>O<sub>3</sub> maintain very low concentration levels. This is also the case for Na<sub>2</sub>O in the RFI rocks. The apparent enrichment of Na<sub>2</sub>O in the borehole F1 oxidised rocks is erroneous; the higher contents are due to the preservation of less altered perthitic K-feldspars in some of the oxidised rocks (Waber *et al.*, this report; Appendix 4).

These major element variations between reduced and oxidised RFI (and borehole F1) rocks may be largely explained by incipient oxidising lateritic weathering processes producing further kaolinisation ( $Al_2O_3$ -increase,  $SiO_2$ -decrease), pyrite oxidation (LOI reduction), HFO mineral precipitation (irregular Fe<sub>2</sub>O<sub>3tot</sub> redistribution), possible carbonate and fluorite dissolution (CaO decrease), and rock-solid volume reduction and residual enrichment of K<sub>2</sub>O (in weathering-resistant white micas) and TiO<sub>2</sub> (in rutile/hydrorutile minerals).

In comparison, the trace element variations show systematic but minor enrichments of Rb, partial depletion of Sr, strong depletion of Zn and S, and significant enrichment of Ga in the oxidised rocks. The REEs, La, Ce and Nd, were inert/immobile during the oxidising supergenic process. Ba and Nb show non-systematic variations and V is immobile, or only very slightly enriched, in the borehole F1 rocks, but strongly enriched in the RFI oxidised rocks.

Cr, Ni, Co, Cu and Sc (analysed only in the borehole F1 rocks) maintain very low total concentrations and F, analysed only in the borehole F1 rocks, is significantly diminished in the oxidised rocks.

Pb, Th, U, Y, Zr and Hf in the RFI rocks behaved differently from those in the borehole F1 rocks due to the higher grade of U-mineralisation of the former. Upon oxidation, a drastic reduction of Zr in the RFI rocks, and a consequent reduction of Hf, Y and Th, were also observed; similarly a decrease of U and Pb occurs.

In the borehole F1 rocks Zr and Y were generally immobile, and Pb, Th and U show higher concentrations in the oxidised than in the reduced rocks. However, the total concentrations of Pb, Th and U are within the range of these elements present in the oxidised RFI rocks.

The observed trace element variations further support the major element results, i.e. Rb enrichment is sympathetic with  $K_2O$ , Sr depletion with CaO; Zn and S indicate the dissolution/oxidation of sphalerite and of all the other sulphide minerals. The enrichment of Ga is, as that of  $Al_2O_3$ , typical for lateritic weathering. This is confirmed by the immobility (within the restrictions of analytical uncertainties) of the REEs and also Ba and Nb, and by the enrichment of V.

Cr, Ni, Co, Cu and Sc are known to become enriched during lateritic weathering; however, their low availability during the incipient stages of the process may have resulted in their chemical uniformity. The decrease of F in the oxidised borehole F1 rocks is confirmed by the mineralogy, which points to the total dissolution of fluorite during oxidation of the rock.

Pb, Th, U, Y, Zr and Hf behave differently in the RFI and borehole F1 rocks. In the former, their behaviour corresponds to weathering dissolution with partial laterite reprecipitation of a hydrothermal low-grade radioactive mineralisation. This has also resulted in the partial dissolution of  $ZrO_2 - HfO_2$ -rich, Th- and Y-bearing hydrothermal zircons, and in the partial dissolution of (probably) U-oxide minerals and of (radiogenic) Pb. In the case of the borehole F1 rocks, Zr and Y remained inert and Pb, Th and U enrichment occurred from the considerably lower "protore" levels of the reduced rocks, to what may be considered the initial stages of their concentration, to form a lateritic geochemical anomaly in the oxidised rocks.

# 6.3.3. RFI redox front processes

#### Major and trace elements (XRF data)

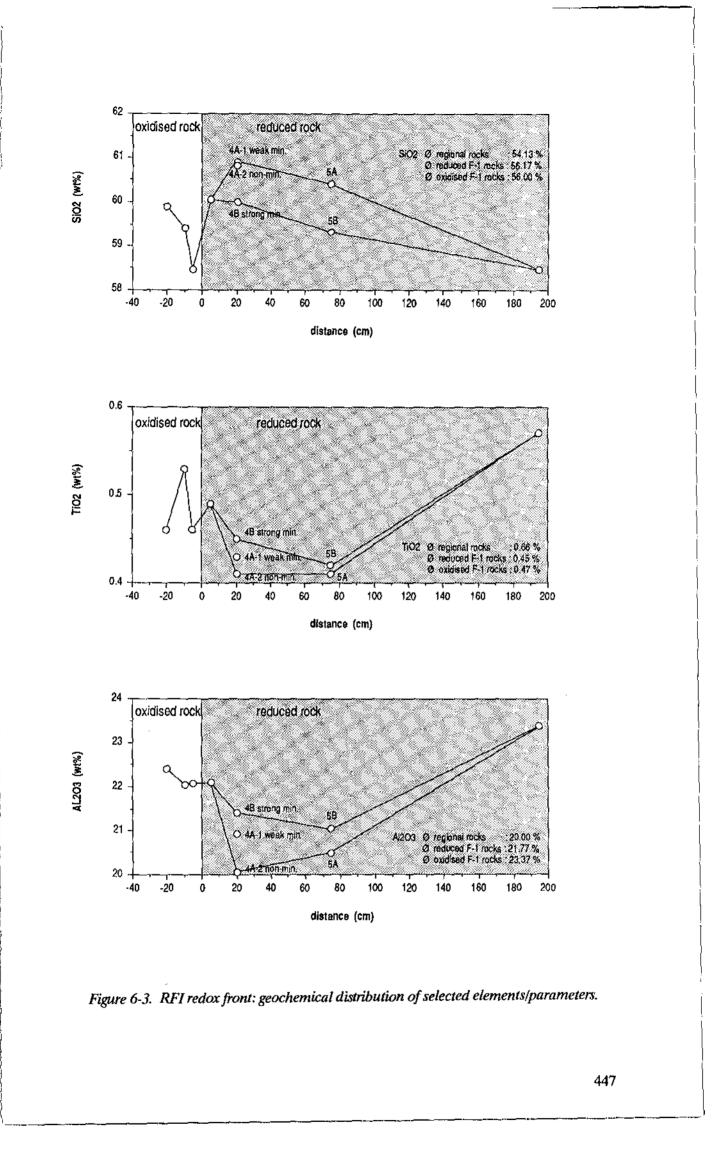
The geochemical character of the RFI redox front is shown in Figures 6-3 to 6-13, and will be briefly discussed in comparison with the RFI non-mineralised, reduced and oxidised rocks mean values.

Four U-mineralised samples were included with the analysed RFI rocks. One (RFI-1C) typifies an oxidised U-mineralised zone directly adjacent to the redox front (of about 5 cm width). The others are from reduced samples RFI-4 and RFI-5; of these samples RFI-4A-1 and RFI-4B represent the zone of maximum U-mineralisation and samples with weak U-mineralisation respectively. Mineralisation is in the form of pitchblende micro- and macronodules. RFI-5B also represents a weakly mineralised sample with pitchblende micronodules, but its relationship to the redox front is not known and is therefore considered anomalous.

The oxidised U-mineralised zone (sample RFI-1C) shows, among the major elements (relative to the mean values of the respective RFI oxidised and non-mineralised rocks), a slight decrease in SiO<sub>2</sub> and an increase in Fe<sub>2</sub>O<sub>3tot</sub> and LOI values. Of the trace elements, Zn, Co, Ni, La, Ce, Nd, Pb and, particularly strongly, U and S tend to be concentrated in the mineralised zone. Of the remainder, Y was slightly depleted and V enriched (but less than the means of the oxidised rocks) and the other elements remained within or very near to their mean values. Specific mineral phases that may be related to the observed geochemical anomalies could not be detected, except for HFO minerals (mainly limonite). These are known to coprecipitate available metals, e.g. REEs and U in lateritic deposits, but they do not explain the high S content. It is thought that possibly jarosite or similar Fe<sup>3+</sup>-sulphates may also have formed, accounting for the S and trace element abundances (Bambauer *et al.*, 1988, 1989).

Of the redox fronts sampled and analysed by Waber *et al.* (this report), only RFII (in volcanic breccia) showed a comparable oxidised Fe - U - S enrichment, directly adjacent to the redox front. This and sample set I, without an oxidised U-mineralised zone (Figures 6-4 and 6-6), seem to indicate that the development of such a zone is either not a general feature of the redox fronts, or is restricted to very narrow zones (note that sample RFI-2B of sample set I is a few cm more distant from the redox front than sample RFI-1C of set II).

The reduced, non-mineralised zone directly adjacent to the redox front on the reduced side (sample RFI-3B) shows only weak geochemical variations when compared to the reduced non-mineralised rock. Al<sub>2</sub>O<sub>3</sub>, TiO<sub>2</sub>, Ga, V and Pb are enriched and Zr, Y, Th,



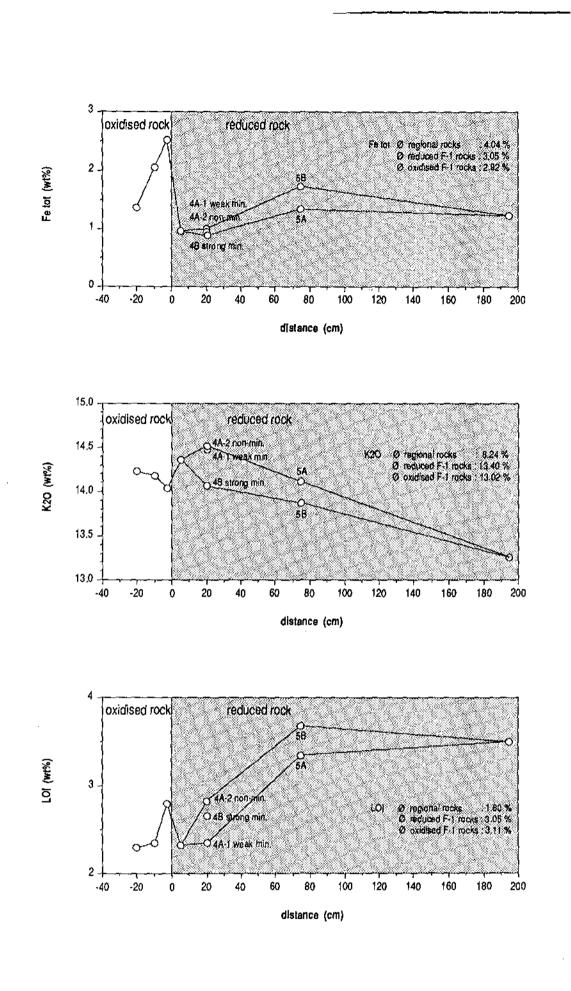
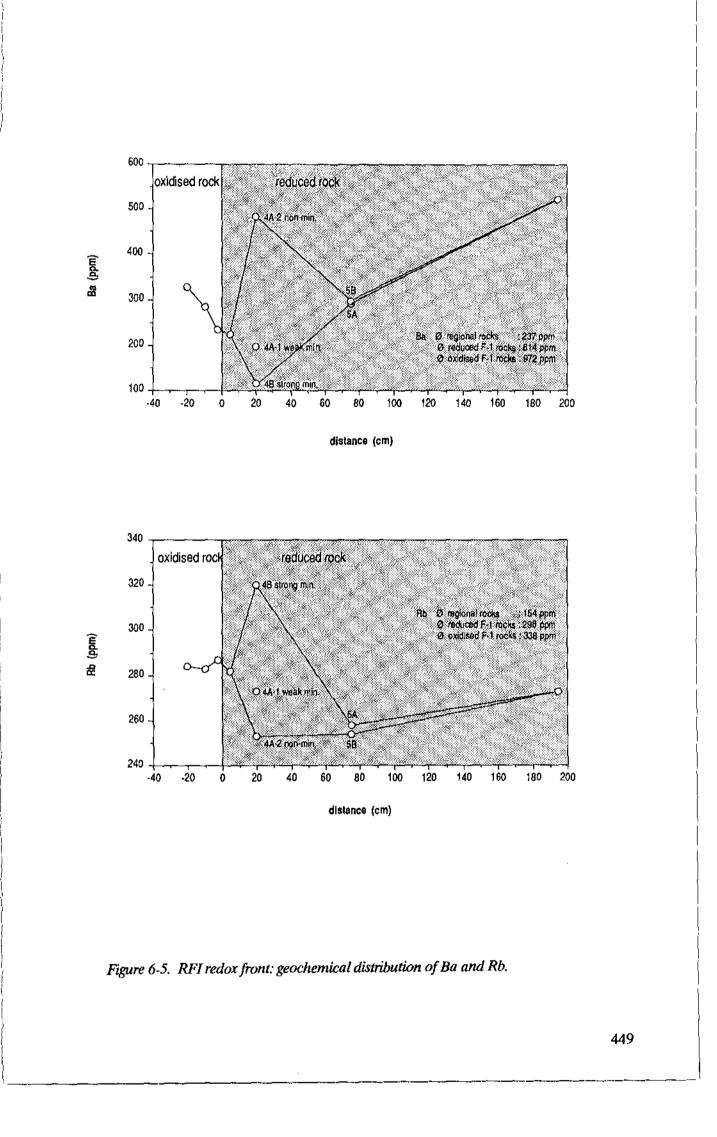


Figure 6-4. RFI redox front: geochemical distribution of Fe<sub>2</sub>O<sub>3(101)</sub>, K<sub>2</sub>O and LOI.



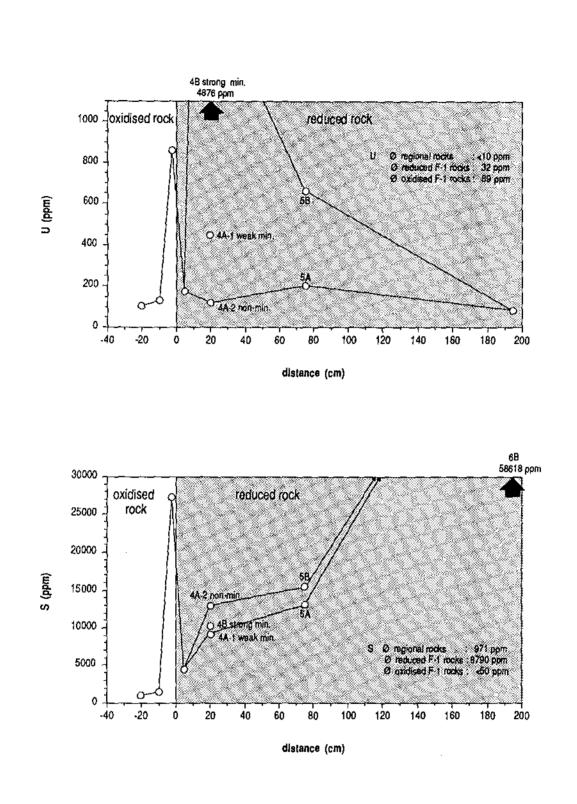
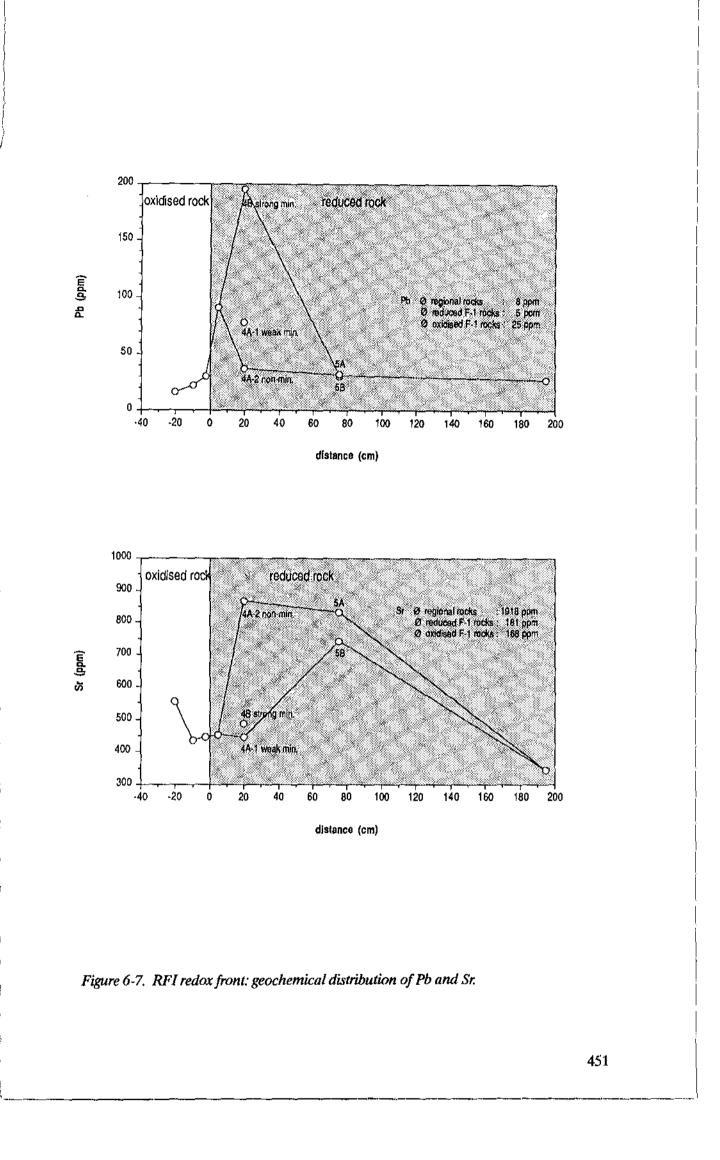


Figure 6-6. RFI redox front: geochemical distribution of U and S.



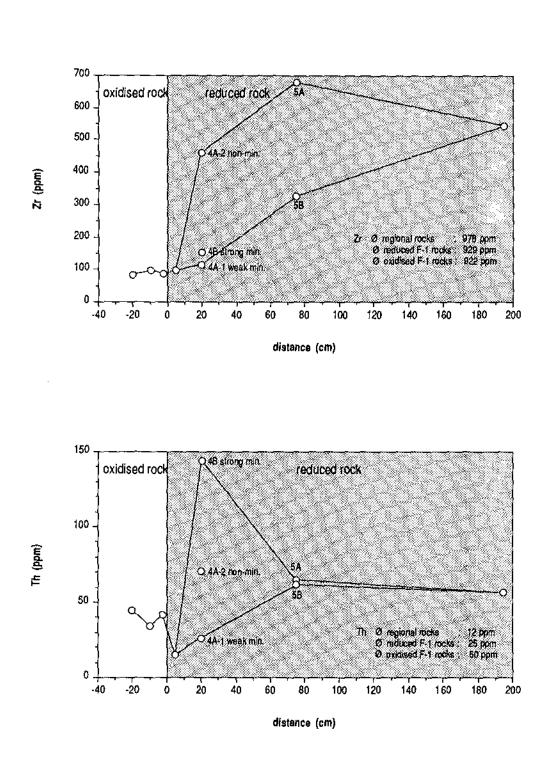
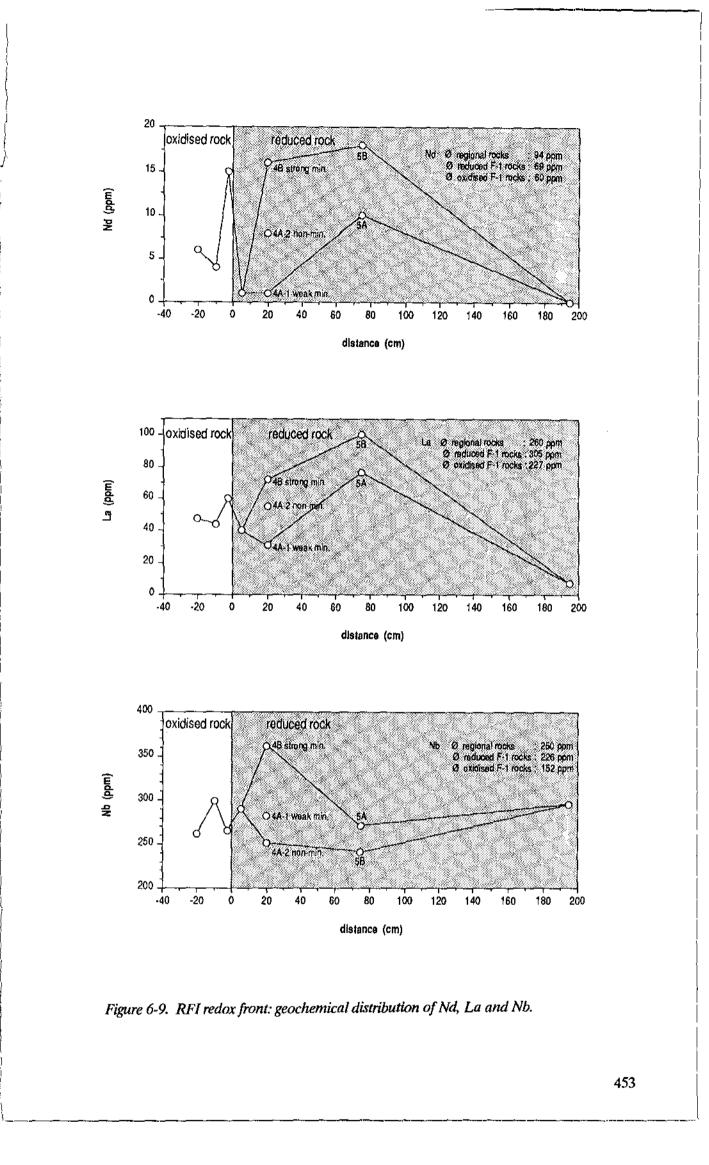


Figure 6-8. RFI redox front: geochemical distribution of Zr and Th.



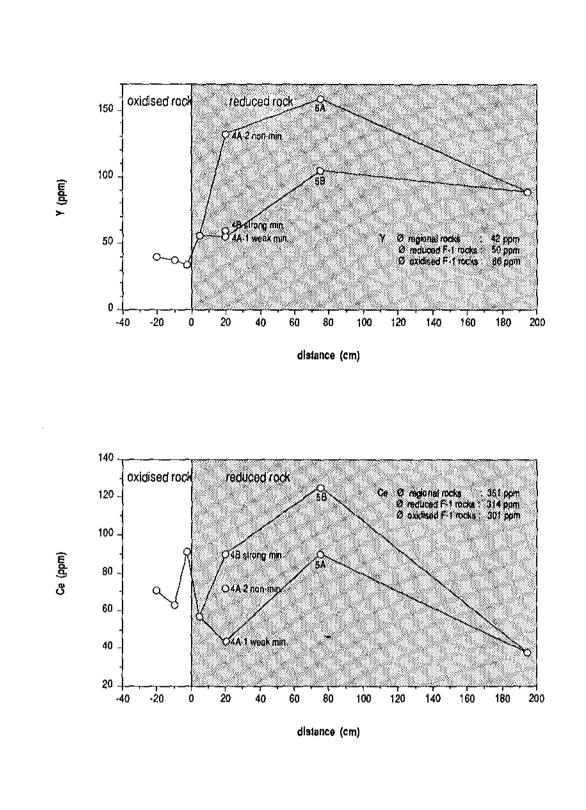


Figure 6-10. RFI redox front: geochemical distribution of Y and Ce.

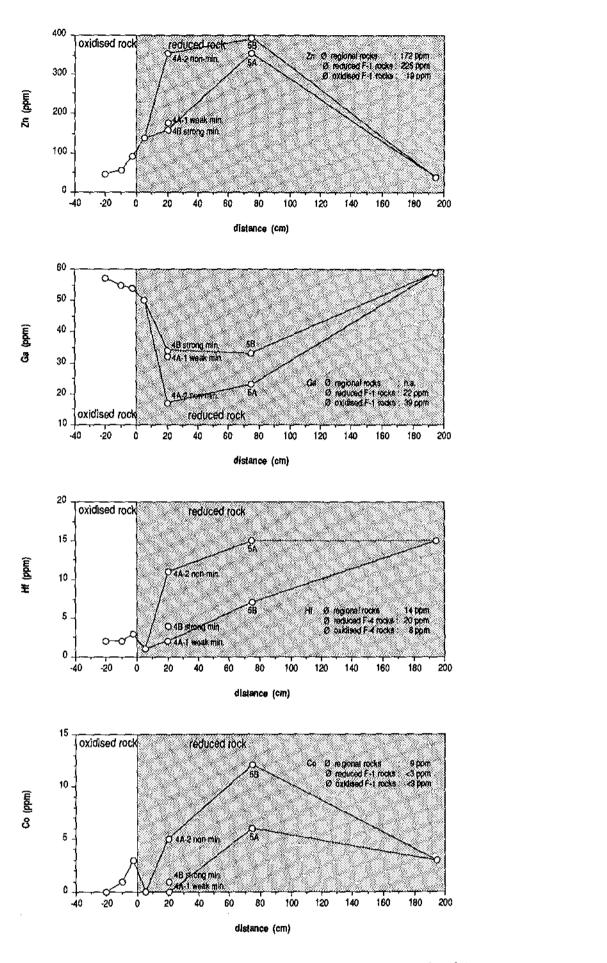


Figure 6-11. RFI redox front: geochemical distribution of Zn, Ga, Hf and Co.

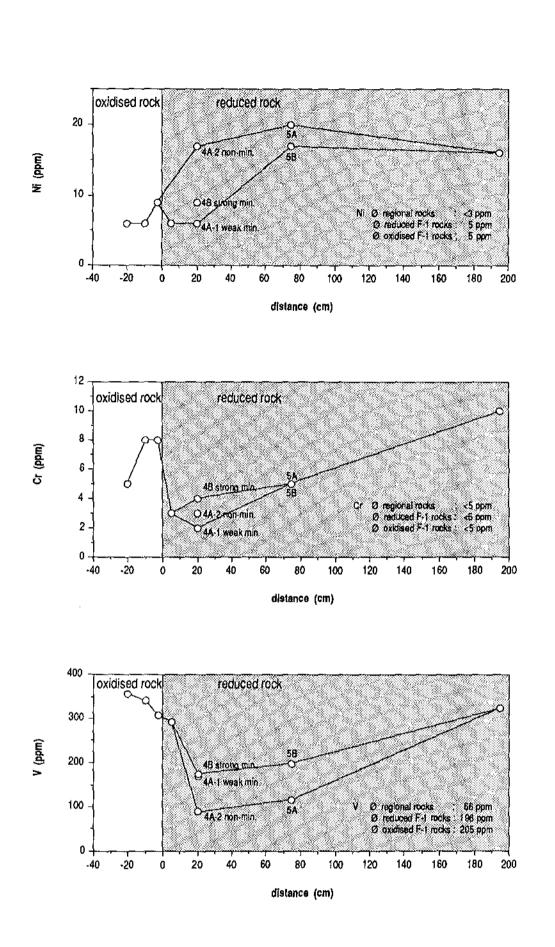
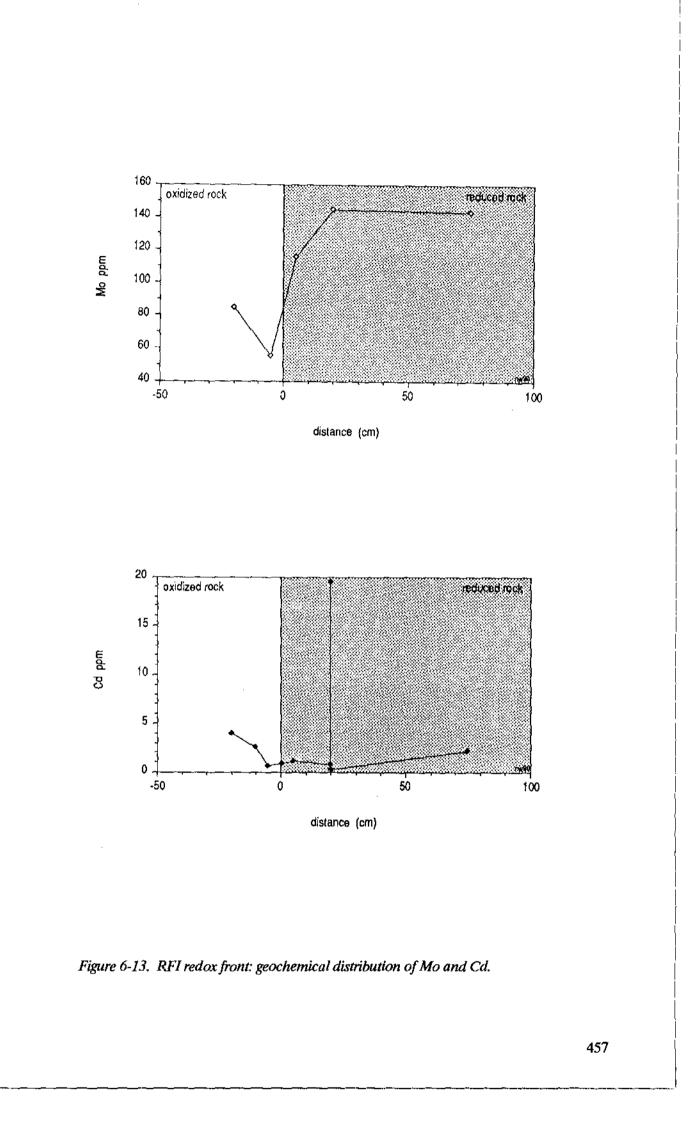


Figure 6-12. RFI redox front: geochemical distribution of Ni, Cr and V.



Hf, Zn, S and LOI are depleted; this is believed to be mainly due to redox front-related processes and not just the effect of natural rock compositional variations. However, sample RFI-3B is one of those included in the means of the RFI non-mineralised reduced rocks. The more mobile elements of the hydrothermal stage and of the redox front-related superimposed U-mineralisation were depleted, and the more immobile elements, including (?radiogenic) Pb, are enriched. The apparent mobility of Zr, Hf and, particularly, of Th and Y is surprising.

From the zone of maximum U-mineralisation, three subsamples representing different U-grades were analysed, including non-mineralised, weakly mineralised and strongly mineralised types (sample numbers RFI-4A-2; -4A-1 and -4B). They are considered together with samples RFI-5A and -5B of the non-mineralised and weakly mineralised reducing phonolites. It can be seen from the geochemical profiles that, of all the major and trace elements considered, only U precisely characterises the redox front-related U-mineralisation. Even Pb and Th are typically enriched in the highest grade U-mineralised rocks of RFI. In the low-grade (weak) U-mineralisations (samples RFI-4A-1 and -5B) both elements show insignificant variations, being either enriched or depleted in relation to the means of non-mineralised reducing rocks. Zr, Hf, Y and the analysed REEs show non-systematic variations with respect to the grade of the U-mineralisation related to the redox front, and most probably reflect just the rock compositional variations of magmatic and/or superimposed hydrothermal origin. However, this almost pure U-enrichment of the redox front mineralisation is characteristically very different from any of the hydrothermal (high-temperature) U-mineralisations. It characterises the redox front RFI, supported also by main and trace element geochemistry, as a low-temperature, geologically young (subrecent to recent) roll-front mineralisation.

#### The geochemistry of Cd

The presence of the CdS greenockite in massive pitchblende nodules from the Urânio do Brasil collections in Poços de Caldas has already been noted. Unfortunately these massive pitchblende nodules were only found during the early stages of mining at Osamu Utsumi, and details of their location are only qualitative. However, it is known that they were collected from the open pit in the oxidised rocks, at a few metres to a few tens of metres above the main redox front, overlying reduced rocks in areas of the higher grade U-mineralisations. The nature and possible genetic relationships between these massive "fossil" nodules and those of the (subrecent to recent) active redox fronts observed in the mine (1st generation nodules) were judged to be of considerable interest to the project. As a result, the selective Cd mineralogy and geochemistry of the nodules were investigated.

Two series of analyses were carried out at the University of Bern. The first sample series included the main RFI oxidised and reduced bulk rock samples (Table 6-II; analyses 03; 04; 05; 06 and 07) and one sample consisting of the massive pitchblende zone of a large nodule (no. Ku-6, Waber *et al.*, this report; Appendix 1). This sample series confirmed the extremely high Cd content of the massive pitchblende nodule (approx. 0.1% Cd), although it was not selective enough to reveal any systematic variations of Cd along the RFI profile. Consequently a second, more selective sample set was prepared from the RFI samples by drilling minor sample portions of:

- oxidised bulk rock (with HFO minerals) adjacent to a bleached nodule resulting from pitchblende – pyrite dissolution;
- bleached nodules from pitchblende pyrite dissolution (without HFO minerals) from oxidised rock;
- reduced bulk rock directly adjacent to, and about 5 cm from, the redox front (in the middle of the non-mineralised reduced zone);
- pitchblende macronodule from the zone of maximum U-mineralisation, and
- reduced bulk rock directly adjacent to the abovementioned macronodule, but without U-nodules and approx. 50 cm from the mineralised zone.

The results of the Cd analysis are shown in Table 6:2-IV (Appendix 6:2) and Figure 6-13. The figure shows the very good agreement of the two sample sets. Geochemically it is important to note that:

- bleached pitchblende nodules and enclosing typical oxidised rocks have identical Cd contents (pairs of analysis: 2-03 and 1-3);
- reduced non- or only weakly U-mineralised bulk rocks have low Cd contents, even if they are from the zone of maximum U-mineralisation and directly adjacent to pitchblende nodules;
- Cd is strongly and very selectively concentrated inside the pitchblende (macro-) nodules of RFI;

 directly adjacent to the redox front no specific Cd geochemical processes could be noted.

The enrichment/precipitation of Cd at the redox front is certainly related to the observed dissolution of sphalerite during the formation of the oxidised rocks. Its precipitation within the first generation pitchblende nodules, together with second generation pyrite and cryptocrystalline U-oxides, is very similar to the observations made in the case of the "fossil" massive pitchblende nodules. In the latter case, S-isotopes indicated a biochemical origin for the second generation pyrites (Waber *et al.*, this report; Appendix 1).

From the mineralogical-textural and geochemical evidence, it is believed that the related active redox front formation of (first generation) pitchblende nodules containing paragenetic second generation pyrite and Cd enrichments was facilitated by bio-geochemical processes, probably through the action of sulphate-reducing bacteria. Specific Cd minerals could not be identified. However, from analogy with the massive pitchblende nodules, it is believed that the Cd mineral in this case is also greenockite (CdS), present in such fine-grained and low total abundances that its detection using microscopic and XRD techniques is precluded.

According to the author, the observed precipitation of U-oxides, of Cd and related second generation pyrite exclusively within the microenvironments of the related redox front pitchblende nodules, and involving bacterial/bio-geochemical processes, is apparently an as yet unobserved geochemical association.

It is known from literature (Bambauer *et al.*, 1988, 1989) that Cd enters the oxidised Fe mineral jarosite under low-temperature weathering conditions. For the RFI sample (RFI-1C), which showed high U-contents and the possible presence of jarosite, unfortunately no Cd analyses exist. However, in the oxidised samples (RFI-1A, RFI-1B) the Cd-contents are higher than in the non-mineralised reduced rocks and it is positively correlated with the Fe<sub>2</sub>O<sub>3tot</sub> contents. In these cases this may indicate the coprecipitation of Cd with HFO minerals (mainly limonite).

#### 7. Summary

Fundamental to all interpretations is the ability to distinguish the primary magmatic and later superimposed reducing hydrothermal processes from the final supergenic processes which resulted in bedrock oxidation and in the formation of the redox fronts. The primary magmatic composition of the RFI rocks consisted of extremely fine-grained, almost aphanitic, weakly porphyritic (mainly orthoclase, nepheline and pseudoleucite phenocrysts) and (micro-)xenolithic (phonolite and nepheline syenite fragments) hololeucocratic volcanic phonolites. Geochemically they are silicaunsaturated peralkaline rocks, particularly rich in K<sub>2</sub>O and Zr, La, Ce and Nd when compared to the regional magmatic rocks. Primary magmatic differences between the RFI phonolite samples could not be detected.

Post-magmatic, pneumatolytic and auto-hydrothermal processes (earlier than the potassic rock hydrothermal alteration) could not be identified. If present, such processes are normally quite weak in rapidly cooled volcanic rocks.

The potassic rock reducing hydrothermal alteration, associated with weak (hydrothermal) U- (Th) – Zr (Hf) – Y mineralisation, is responsible for the main present-day characteristics of the RFI rocks. Globally, one can consider the governing mineralogical processes as K-feldspathisation (through exchange reactions), sericitisation/illitisation associated with argillation (major kaolinisation and minor smectite formation) and pyritisation. Chemically, the main processes involved alkali exchange reactions resulting in K enrichment, SiO<sub>2</sub>, Al<sub>2</sub>O<sub>3</sub> and Rb enrichments and Sr losses. Physical parameters such as porosity increased, together with a lower global density and higher grain (solids) density. The penecontemporaneous but irregular mineralisation (of U, Th, Zr, Hf, Y and others) is considered to be the main factor explaining the localised heterogeneous geochemical (and mineralogical) trace element (and minor mineral) variations observed between the non- or weakly redox front-affected RFI rocks.

The redox front processes, in fact, appear to have had only a very restricted mineralogical and geochemical influence. In the reduced rocks these processes resulted in a zone of more important U-mineralisation with certain analogies to the 'roll-front type' that consists of nodular pitchblende. The U-nodules contain 2 pyrite generations, an unidentified Cd mineral (probably CdS-greenockite) and the rock-forming minerals. Most probably they formed in association with bio-geochemical activity involving sulphate-reducing bacteria. Such microbial activity is discussed in more detail in West *et al.* (this report series; Rep. 10). Geochemically the related redox front U-mineralisations are mainly characterised by the U-enrichment itself, minor 'Th and (?radiogenic) Pb enrichment, and very selective Cd enrichment (only in the U nodules).

The oxidic redox front-related processes are restricted to a very proximal zone; in the case of RFI within a zone of less than 5 cm directly adjacent to the redox front. Geochemical processes consist essentially of an (oxidic) enrichment of Fe, U and

(sulphate) S. Mineralogically, the formation of HFO minerals (mainly limonite) could be observed and the formation of Fe(III)-sulphates (possibly of the jarosite type) inferred. The oxidised Fe species are considered the most important phases for explaining the other systematic trace element variations observed in the direct vicinity of the redox front.

A few more centimetres distant, the influence of the redox front disappears and the 'normal' oxidised rocks show only minor mineralogical and geochemical alterations typical of incipient lateritic weathering, i.e. the formation of a second kaolinite generation correlated with Al and Ga enrichment and U-loss.


### 8. References

- Bambauer, H.U., Gebhard, G., Holzapfel, Th. and Krause, Chr., 1988. Schadstoff-Immobilisierung in Stabilisaten aus Braunkohlenaschen und REA-Produkten. Fortschr. Miner., 66, 2, 281-290.
- Bambauer, H.U., Steffes-Tun, W. and Krause, Chr., 1989. Immobilization of thallium in a pyrite ash dump by jarosite formation. Inter. Conf. on Applied Mineralogy (GAC-MAC-ICAM-CAM), GAC-MAC Ann. Meet., Program with Abstracts, Vol. 14, p. A 118, Montreal.
- Barrington, J. and Kerr, P.F., 1961. Uranium mineralisation at the Midnite Mine, Spokane, Washington. Econ. Geol., 56, 241-258.
- Blanchard, R., 1968. Interpretation of leached outcrops. Nevada Bureau of Mines, Bull.,
  66 (chapt. 7), Nevada Bureau of Mines & Geology, Univ. of Nevada, Reno,
  Nevada, 196 pp.

Goldschmidt, V.M., 1954. Geochemistry. Clarendon Press, Oxford, 730 pp.

- Le Maître, R.W., 1984. A proposal by USGS-Subcommission on the systematics of igneous rocks for a chemical classification of volcanic rocks based on the total alkali silica (TAS) diagram. *Austral. J. Earth Sci.*, 31, 243-255.
- O'Neil, J.R. and Taylor, H.P. Jr., 1967. The oxygen isotope and cation exchange chemistry of feldspars. *Amer. Miner.*, 52, 1414-1437.
- Porto da Silveira, C.L., 1986. Geoquímica da mineralização metassomática urano-sódica de Espinharas (PB). *PhD-thesis* (unpubl.), Dept. of Chemistry, PUC-RJ (Pontifícia Universidade Católica do Rio de Janeiro), 287 pp.

- Porto da Silveira, C.L., Schorscher, H.D. and Miekeley, N., 1989. The geochemistry of albitization and related U-mineralization, Espinharas, Pb, Brazil. 13th Inter. Geochem. Explor. Symp., Abstracts, 101-102, co-publ. SBGq-CPRM/DNPM, Rio de Janeiro.
- Ramdohr, P., 1975. Die Erzmineralien und ihre Verwachsungen. 4th ed., Akademie-Verlag, Berlin, 1277 pp.
- Rogers, J.J.W. and Adams, J.A.S., 1978. Thorium (part E). In: K.H Wedepohl (Editor), Handbook of Geochemistry, Vol. II-5, Springer, Berlin, Heidelberg, New York.
- Swanson, H.E. and Fuyat, R.K., 1953. Standard X-ray diffraction powder patterns, VII: NBS Circular 539, p. 33 (cit. in: Barrington and Kerr, 1961).
- Ulbrich, M.N.C., 1983. Aspectos mineralógicos e petrológicos de nefelina sienitos do maciço alcalino de Poços de Caldas, MG-SP, *PhD-thesis* (unpubl.), University of São Paulo, 369 pp.
- Ulbrich, M.N.C., Gomes, C.B. de and Ulbrich, H.H.G.J., 1984. Nefelina sienitos do maciço alcalino de Poços de Caldas MG-SP: caracterização mineralógica e petrológica. 33° Cong. Bras. Geol., anais, 4.362–4.376 (Vol. IX), Rio de Janeiro.



# Appendix 6:1

PLATES 6:1-1 - 6:1-9.




PLATE 6:1-1. Composed sample RFI-2 of oxidised phonolite, yellow-brown in colour (lower major portion of the sample), separated from the reduced phonolite of white-grey colour (uppermost part of the sample) by the sharp redox front. The white nodules in the oxidised rock resulted from the dissolution of former pitchblende nodules by the progressive redox front. Note nodule alignment (in partial preservation) along the lowermost part of the sample delimiting a cleaved fracture face.

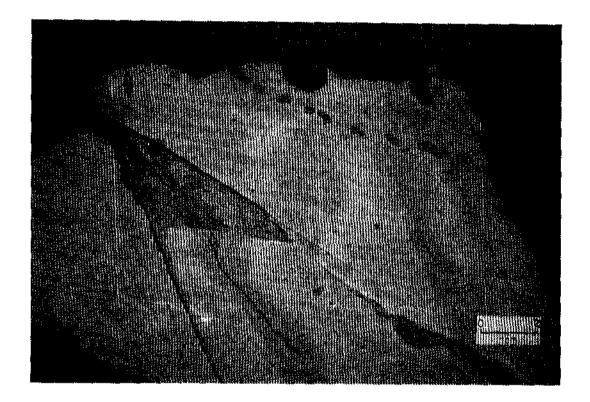


PLATE 6:1-2. Detail of the redox front and oxidised phonolite from sample RFI-2 (PLATE 6:1-1). Note "oscillatory zoning" of HFO (hydrous ferric oxides – mainly limonite) distributions, and that the oxidation may be incomplete even in residual zones of the oxidised phonolite clearly left behind by the passage of the redox front (e.g. in the right-hand lower portion of the sample that shows greyish colours unaffected by brown HFO staining). Note also that the dissolution of the pyrite-enriched pitchblende nodules occurred without the precipitation of "indigenous" HFO, thus resulting in white, particularly HFO-poor nodules/rock portions.




PLATE 6:1-3. Composed sample RFI-3 comprising minor portions of oxidised phonolite and redox front (in the extreme lowermost left-hand part of the sample), reduced phonolite of whitish-grey colouration without pitchblende nodules, forming an approximately 10 cm wide zone directly preceding the redox front (major, central part of the sample) and reduced phonolite with pitchblende nodules (black) of zone of maximum (redox front-related) U-mineralisation (right-hand topmost part of the sample, delimitated approximately by the dashed markings). Note the fine-grained (micro-)xenolithic nature of the phonolite and the fracture related/controlled formation of the pitchblende nodules. At the top edge of the sample a delimiting (horizontal) fracture controls both visible nodules. However, in addition, the right-hand nodule shows more clearly the influence of a second fracture system that intersects the horizontal fracture system obliquely at a steep angle (running parallel to the right-hand delimitation of the sample).




PLATE 6:1-4. Sample RFI-4 of reduced phonolite from the zone of maximum (redox front- related) U-mineralisation. The view is from a highly mineralised natural fracture plane containing five major pitchblende nodules that crosscut the mineralised zone in the reduced phonolite. Note the different densities of the pitchblende impregnation in the nodules (shown by the colour variations from totally black decreasing to medium grey), the forms of the circular, irregular and composed nodules, and the internal textures of homogeneous nodules (right-hand middle and top of sample) and inhomogeneous nodules. The latter show regular concentric zoning (left-hand middle and top of the sample) or irregular zoning (composed nodule touched by the upper left-hand corner of the scale). It should, however, be noted that the 3-dimensional forms of the nodules are normally flat-lenticular and only very rarely thick-lenticular to subspherical. Maximum cross sections always occur on the faces of the fracture planes.

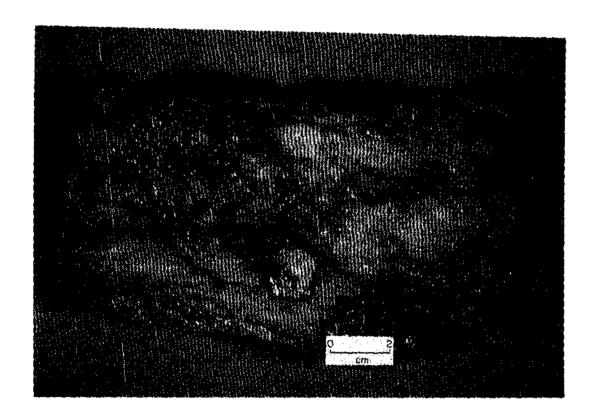


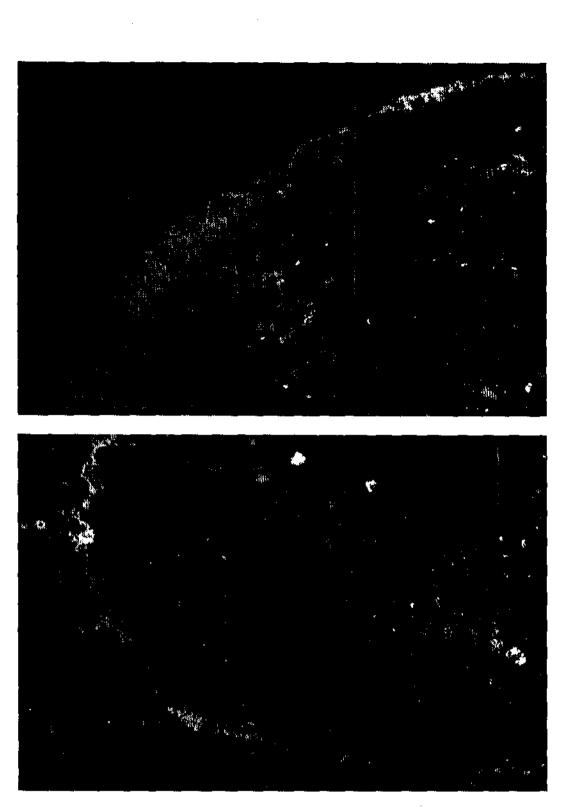
PLATE 6:1-5. Reduced phonolite (sample RFI-5) about 35 cm away from the zone of maximum U-mineralisation (cf. Fig. 6-1). Note the very fine-grained rock groundmass, the content of microxenoliths, and the microporosities.

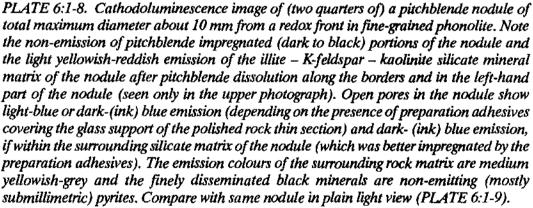


PLATE 6:1-6. Reduced composite rock sample (RFI-6) collected about 1 m away from sample RFI-5 (cf. Fig. 6-1). The sample comprises a larger sized reduced nepheline syenite xenolith (right-hand side) of medium to coarse grain-size and lighter colours, enclosed by a very fine-grained reduced phonolite (left-hand side). The phonolite shows medium grey colours with dark grey veining (due to absorbed moisture during preparation) and a microporosity and flow orientation subparallel to the contact with the nepheline syenite xenolith. The phonolite and nepheline syenite portions were separately prepared and studied (about 4/5 of nat. size; see rectangular thin section mark across phonolite/nepheline syenite contact).



PLATE 6:1-7. Redox front in a fine-grained phonolite (sample U - 7G; near open pit coordinates: 8.1 KK; about 1.6 x nat. size), showing the development of a narrow zone (of millimetric width) free from U-mineralisation, but pyrite-bearing (white coloured), crossing the centre of the hand specimen. The zone separates the reduced and U-mineralised portion of the sample (medium grey colouration and containing dark grey rounded irregular shaped, not very well defined pitchblende nodules of low U-oxide grade; right-hand side of the photograph) from the oxidised part (yellow-brown colouration after hydrolysis and HFO mineral (mainly limonite)-precipitation; left-hand side). The white zone is not a kaolinite/clay mineral layer, but simply a reduced and bleached rock zone identical in composition with the adjacent areas which are characterised by total U-oxide dissolution associated, probably, with incipient sulphide mineral (including pyrite)-dissolution. Note the sharp dissolution boundary of dark grey pitchblende nodules towards the white zone.





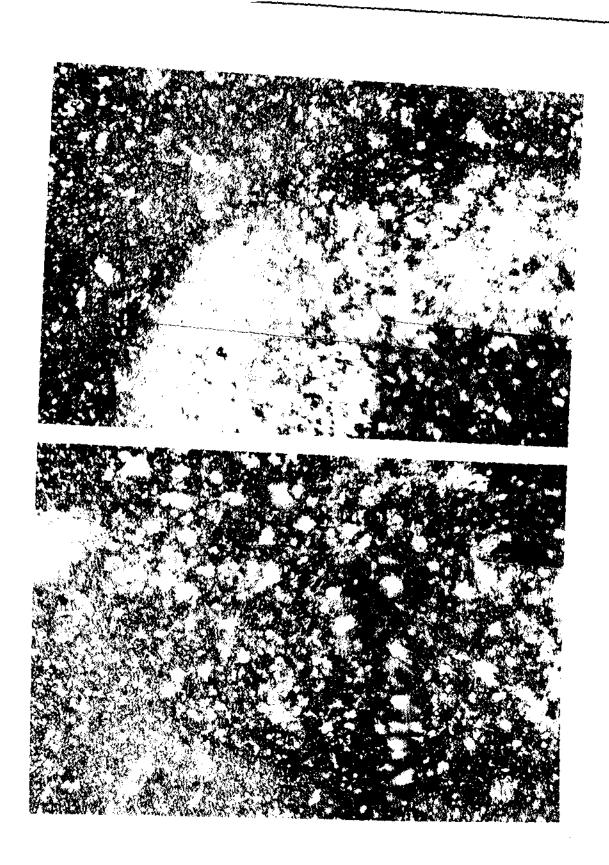



PLATE 6:1-9. Plain light, equal magnification view of the same pitchblende nodule shown in PLATE 6:1-8. Note the variable density distribution and the type of pitchblende impregnation within the nodule (black-opaque with maximum density and very dark brown-semitranslucent with less dense cryptocrystalline pigmentations). The leached uranium barren parts of the nodule are the bright, light yellow translucent portions. The surrounding rock mass is fine-grained and contains abundant opaque (black coloured) pyrite microcrystals.



## Appendix 6:2

## Rock chemical data for RFI.

477

4./ /

## Appendix 6:2 Rock chemical data for RFI.

### TABLE 6;2-I

Chemical data for sample set I (Table 6-II) comprising large-sized samples.

|                           |             | Ar                                                |                    |       |                   |                   |                                                               |
|---------------------------|-------------|---------------------------------------------------|--------------------|-------|-------------------|-------------------|---------------------------------------------------------------|
| 0                         |             | Classic                                           | (wt.%)             |       | AAS               | (ppm)             | Dec. e. h                                                     |
| Sample no.<br>(Anal. no.) | <u>s</u> 1) | Fe <sub>2</sub> O <sub>3</sub> tot <sup>1</sup> ) | FeO <sup>1</sup> ) | LOI1) | Mo <sup>1</sup> ) | Cd <sup>2</sup> ) | Petrography                                                   |
| RFI-1A<br>(03)            | 0.13        | 1.63                                              | <0.2               | 2.87  | 85                | 4.0               | Oxidised rock 25-15 cm from redox front                       |
| RFI-2B<br>(04)            | 0.09        | 1.10                                              | <0.2               | 1.88  | 55                | 0.658             | Oxidised rock 10-0 cm from redox front                        |
| RFI-3B<br>(05)            | 0.55        | 0.48                                              | <0.2               | 2.29  | 115               | 1.1               | Reduced rock 0-10 cm<br>from redox front;<br>pyrite-bearing   |
| RFI-4B<br>(06)            | 0.55        | 0.46                                              | <0.2               | 2.01  | 145               | 0.788             | Reduced rock of max.<br>U-mineralisation;<br>pyrite-bearing   |
| RFI-5B<br>(07)            | 1.09        | 1.05                                              | <0.2               | 3.38  | 143               | 2.2               | Reduced rock ~70-90<br>cm from redox front;<br>pyrite-bearing |

Analysis carried out by:

Paulo Abib Engenharia S.A., São Paulo;
 University of Bern.

LOI was determined at 900°C.

FeO analysis was not successful (as shown by the results indicating below detection limit values obtained for the reduced pyrite-bearing rocks, probably due to the presence of greater amounts of oxidised uranium).

Cd values represent the results from triplicate analysis.

| Elements<br>(wt.%)             | RFI-1A<br>ox. Ph. | RFI-1B<br>ox. Ph. | RFI-1C<br>ox. Ph. | RFI-3<br>red. Ph. | RFI-4A-1<br>red. Ph. | RFI-4A-2<br>red. Ph. | RFI-4B<br>red. Ph. | RFI-5A<br>red. Ph. | RFI-5B<br>red. Ph. | RFI-6B<br>red. NeS-x |
|--------------------------------|-------------------|-------------------|-------------------|-------------------|----------------------|----------------------|--------------------|--------------------|--------------------|----------------------|
| c:0                            | 59.9              | 59.42             | 58.45             | 60.06             | 60.9                 | 60.83                | 60                 | 60.42              | 59.31              | 58.45                |
| SiO <sub>2</sub>               |                   | 0.53              | 0.46              | 0,49              | 0.45                 | 0.41                 | 0.43               | 0.41               | 0.42               | 0.57                 |
| TiO <sub>2</sub>               | 0.46              |                   | 22.07             | 22.11             | 20.93                | 20.04                |                    | 20.48              |                    |                      |
| Al203                          | 22.41             | 22.05             |                   |                   |                      |                      | 21.42              |                    | 21.05              | 23.39                |
| Fe <sub>2</sub> O <sub>3</sub> | 1.37              | 2.06              | 2.52              | 0.97              | 1                    | 0.93                 | 0.9<br>0.01        | 1.35               | 1.74               | 1.24                 |
| MDO                            | 0.01              | 0.01              | 0.01              | 0.01              | 0.01                 | 0.01                 | 0.01               | 0.01               | 0.01               | 0.01                 |
| MgO                            | 0.14              | 0.1               | 0.1               | 0.1               | 0.1                  | 0.1                  | 0.1                | 0.1                | 0.1                | 0.1                  |
| CaO                            | 0.03              | 0.01              | 0.01              | 0.01              | 0.01                 | 0.01                 | 0.01               | 0.01               | 0.01               | 0.01                 |
| Na <sub>2</sub> O              | 0.01              | 0.01              | 0.01              | 0.01              | 0.01                 | 0.01                 | 0.01               | 0.01               | 0.01               | 0.01                 |
| K₂Õ                            | 14.23             | 14.18             | 14.04             | 14.36             | 14.48                | 14.51                | 14.06              | 14.11              | 13.87              | 13.26                |
| P2O3                           | 0.1               | 0.09              | 0.09              | 0.09              | 0.08                 | 0.14                 | 0.09               | 0.14               | 0.13               | 0.07                 |
| H <sub>2</sub> O               | 2.29              | 2.35              | 2.8               | 2.32              | 2.35                 | 2.82                 | 2.65               | 3.35               | 3.68               | 3.5                  |
| Total wt.%                     | 100.95            | 100.81            | 100.56            | 100.53            | 100.32               | 99.81                | 99.68              | 100.39             | 100.33             | 100.61               |
| Ba (ppm)                       | 327               | 285               | 235               | 225               | 198                  | 483                  | 114                | 292                | 293                | 523                  |
| Rb                             | 284               | 283               | 287               | 282               | 273                  | 253                  | 320                | 258                | 254                | 273                  |
| Sr                             | 554               | 436               | 448               | 454               | 445                  | 869                  | 488                | 834                | 743                | 345                  |
| Po                             | 16                | 22                | 30                | 91                | 78                   | 37                   | 195                | 32                 | 31                 | 27                   |
| Th                             | 45                | 34                | 42                | 15                | 26                   | 71                   | 144                | 65                 | 62                 | 57                   |
| Ű                              | 106               | 130               | 861               | 175               | 448                  | 121                  | 4876               | 204                | 660                | 84                   |
| Nb                             | 262               | 299               | 266               | 290               | 282                  | 251                  | 361                | 270                | 241                | 295                  |
| La                             | 47                | 44                | 60                | 40                | 31                   | 55                   | 72                 | 76                 | 100                | 7                    |
| Če                             | 71                | 63                | 91                | 57                | 44                   | 72                   | 90                 | 90                 | 125                | 38                   |
| Nd                             | 6                 | 4                 | 15                | 1                 | 1                    | 8                    | 16                 | 10                 | 18                 | 0                    |
| Y                              | 40                | 37                | 34                | 56                | 55                   | 132                  | 59                 | 159                | 105                | 89                   |
| Źr                             | 82                | 97                | 86                | 99                | 114                  | 459                  | 153                | 678                | 326                | 545                  |
| v                              | 357               | 342               | 307               | 293               | 170                  | 91                   | 175                | 115                | 197                | 322                  |
| Cr                             | 5                 | 8                 | 8                 | 3                 | 2                    | 3                    | 4                  | 5                  | 5                  | 10                   |
| Ni                             | 6                 | 6                 | ğ                 | 5                 | õ                    | 17                   | 9                  | 20                 | 17                 | 16                   |
| Co                             | ŏ                 | ĩ                 | 3                 | õ                 | ů                    | 5                    | í                  | 6                  | 12                 | 3                    |
| Cu                             | ŏ                 | ò                 | õ                 | ŏ                 | õ                    | õ                    | ó                  | ă                  | 0                  | 9                    |
| Zn                             | 46                | 56                | 93                | 139               | 177                  | 353                  | 158                | 354                | 392                |                      |
|                                | 57                | 55                | 54                | 50                | 32                   | 17                   | 34                 |                    |                    | 38                   |
| Ga<br>Hf                       | 2                 | 2                 | 3                 | 1                 | 2                    | 11                   | 34<br>4            | 23<br>15           | 33                 | 59                   |
| ni<br>S                        | 1039              | 1534              | 27354             | 4536              | 9196                 | 12956                | 10359              | 13162              | 15532              | 15<br>58618          |

Analysis carried out by the University of Bern.

red. Ph. – reduced phonolite ox. Ph. – oxidised phonolite \_\_\_\_\_\_NeS.v\_\_\_\_\_reduced.versheline.svenite.xenolitb\_\_\_\_

|                                                                                                                    |               | Redox from      | nt-1 rocks     | Borehok      | <b>D</b> . 1           |              |                         |
|--------------------------------------------------------------------------------------------------------------------|---------------|-----------------|----------------|--------------|------------------------|--------------|-------------------------|
| Oxides                                                                                                             | Oxidised (3)  |                 | Reduc          | ed (7)       | Oxidised (16)          | Reduced (29) | Regional<br>rocks (10   |
| (wt.%)                                                                                                             | U<210 ppm(2)  | U = 861  ppm(1) | U<210 ppm(4)   | U>210 ppm(3) | U<310 ppm              | U<210 ppm    | U<5 pp                  |
| SiO <sub>2</sub><br>TiO <sub>2</sub><br>Al <sub>2</sub> O <sub>3</sub><br>Fe <sub>2</sub> O <sub>3tot</sub><br>MnO | 59.66         | 58.45           | 59.94          | 60.07        | 56.00                  | 56.17        | 52.86                   |
| TiO                                                                                                                | 0.50          | 0.46            | 0.47           | 0.43         | 0.47                   | 0.45         | 0.64                    |
| Al <sub>2</sub> Õ <sub>3</sub>                                                                                     | 22.23         | 22.07           | 21.51          | 21.13        | 23.37                  | 21.77        | 19.53                   |
| Fe2O3tot                                                                                                           | 1.72          | 2.52            | 1.12           | 1.21         | 2.92                   | 3.05         | 3.96<br>0.24            |
| MnO                                                                                                                | 0.01          | 0.01            | 0.01           | 0.01         | < 0.01                 | 0.08         | 0.24                    |
| MgO                                                                                                                | 0.12          | 0.10            | 0.10           | 0.10         | 0.05                   | 0.07         | 0.28                    |
| MgO<br>CaO                                                                                                         | 0.02          | 0.01            | 0.01           | 0.01         | 0.01                   | 0.14         | 1.70                    |
| Na <sub>2</sub> O                                                                                                  | 0.01          | 0.01            | 0.01           | 0.01         | 0.68                   | 0.38         | 7.49                    |
| K-Ő                                                                                                                | 14.21         | 14.04           | 14.06          | 14.14        | 13.02                  | 13.40        | 8.16                    |
| Proe                                                                                                               | 0.10          | 0.09            | 0.11           | 0.10         | 0.05                   | 0.05         | 0.08                    |
| Na2O<br>K2O<br>P2O5<br>LOI                                                                                         | 0.10<br>2.32  | 2.80            | 3.00           | 0.10<br>2.89 | 3.11                   | 3.54         | 0.08<br>1.75            |
| Total wt.%                                                                                                         | 100.88        | 100.56          | 100.34         | 100.11       | 99.68                  | 99.10        | 96.68                   |
| Ba (ppm)                                                                                                           | 306           | 236             | 3811)3342)     | 202          | 972                    | 614          | 2521)502)               |
| Rb                                                                                                                 | 284           | 287             | 267            | 282<br>559   | 338<br>168<br>25<br>60 | 298          | 154<br>1.913            |
| Sr                                                                                                                 | 495           | 448             | 626            | 559          | 168                    | 181          | 1.913                   |
| Sr<br>Pb                                                                                                           | 19            | 30              | 47             | 101          | 25                     | <6           | 6                       |
| Th                                                                                                                 | 40            | 42              | 52             | 77           | 60                     | 25<br>32     | 9                       |
| U                                                                                                                  | 118           | 861             | 146            | 1.995        | 89                     | 32           | ~5                      |
| Nb                                                                                                                 | 281           | 266             | 277            | 295          | 152                    | 226          | 249                     |
| La                                                                                                                 | 46            | 60              | 45             | 68           | 227                    | 226<br>305   | 263                     |
| Ce                                                                                                                 | 67            | 91              | 64             | 86           | 301                    | 314          | 350                     |
| Ce<br>Nd<br>Y<br>Zr<br>V                                                                                           | 5<br>39       | 15<br>34        | 5              | 12           | 60                     | 69           | 249<br>263<br>350<br>92 |
| Ŷ                                                                                                                  | 39            | 34              | 109            | 73           | 66                     | 50           | 41                      |
| -<br>7s                                                                                                            | 90            | 86<br>307       | 445            | 198          | 922<br>205             | 929          | 965                     |
| v                                                                                                                  | 350           | 307             | 205            | 181          | 205                    | 196          | 67                      |
| Ċr                                                                                                                 | 7             | 8               | <6             | <6           | <6                     | <6           | <6                      |
| Cr<br>Ni                                                                                                           | 6             | 8<br>9          | <6<br>15       | 11           | <6<br>5                | <6<br>5      | <3                      |
| Cò                                                                                                                 | <8            | <8              | <8             | <8           | <8                     | <8           | 9                       |
| Č.                                                                                                                 | <3            | <3<br>93<br>54  | <3             | <3           | 4                      | <3           | <3                      |
| Źn                                                                                                                 | <3<br>51      | 93              | 121            | 242          | 19                     | 225          | 168                     |
| Ga                                                                                                                 | 56            | 54              | 121<br>37      | 33           | 39                     | 225<br>22    | n.a.                    |
| Hr                                                                                                                 | 2             | 3               | 11             | 4            | n.a.                   | т.а.         | 12                      |
| Sc                                                                                                                 | п.а.          | п.а.            | n.a.           | ŋ.a.         | 4                      | n.a.<br>2    | <1                      |
| Co<br>Cu<br>Zn<br>Ga<br>Hf<br>Sc<br>F<br>S                                                                         |               | n.a             | D.a.           | n.a.         | 1.158                  | 1.638        | 1.757                   |
| ŝ                                                                                                                  | п.а.<br>1.287 | n.a.<br>27.354  | n.a.<br>22.318 | 11.696       | <50                    | 8.790        | 928                     |

### TABLE 6:2-III

#### TABLE 6:2-III (contd.).

482

#### Borehole F1 oxidised means include samples:

1-1B; 10-1A; 14-1A; 16-1A; 20-1B; 26-1A; 31-1A; 33-1A; 34-1B; 43-1A; 1-1C; 20-1A; 23-1A; 47-1A; 55-1A; 59-1B.
Excluding sample 1-1C the following trace element means were determined:
Zr = 7.847 ppm; V = 1.352 ppm; Y = 206 ppm;
20-1A: Ce = 1.606 ppm;
23-1A: La = 1.498 ppm; Ce = 1.276 ppm; Nd = 288 ppm;
47-1A: Ce = 2.331 ppm.

#### Borehole F1 reduced means include samples:

39-1A; 74-1A; 75-1B; 77-1A; 81-1A; 85-1A; 90-1B; 101-1A; 106-1A; 111-1A; 112-1A; 119-1A; 121-1A; 126-1A; 68-1A top; 68-1A mid; 68-1A bot; 69-1B; 71-1A; 75-1B; 77-1B; 78-1A; 109-1B; 112-1AD; 113-1B; 117-1A; 126-1A; 126-1B. Excluding 74-1A the following trace element means were determined:


La = 6.843 ppm; Ce = 6.272 ppm; Nd = 1.854 ppm; Y = 461 ppm.

- 1) = means of all the rocks;
- 2) = number of analysed phonolites;
- n.a.  $\Rightarrow$  not analysed;
- (a) = number of analysed rocks.

### TABLE 6:2-IV

| Sample    | Analysis    |            |                                                                                                  |
|-----------|-------------|------------|--------------------------------------------------------------------------------------------------|
| no.       | <b>л</b> о, | Cd         | Petrography of analysed sample fraction                                                          |
|           |             |            |                                                                                                  |
| RFI-1A    | 03          | 4.0 ppm    | Oxidised bulk phonolite; ~25-15 cm                                                               |
|           |             |            | from the redox front                                                                             |
| RFI-2B    | 04          | 658 ppb    | Oxidised bulk phonolite; ~ 10 cm                                                                 |
|           |             |            | adjacent to the redox front                                                                      |
| RFI-3B    | 05          | 1.1 ppm    | Reduced bulk phonolite, non-mineralised zone                                                     |
|           |             |            | $\sim$ 10 cm wide, adjacent to the redox front                                                   |
| RFI-4B    | 06          | 788 ppb    | Reduced bulk phonolite (without pitchblende                                                      |
|           |             |            | nodules) from zone of max. U-mineralisation                                                      |
| RFI-5B    | 07          | 2.2 ppm    | Reduced bulk phonolite weakly U-mineralised                                                      |
| K. 1 32   | 07          | 200 ppm    | (with pitchblende micronodules)                                                                  |
| RFI-1B/2A | 1           | 4.1 ppm    | Bicached nodules from samples RFI-1/2                                                            |
| N17-10/2A | 1           | ња ррш     | (mixed sample)                                                                                   |
| RFI-1A    | 2           | 2.6 ppm    | Bleached nodule from sample RFI-1A                                                               |
| KFI-IA    | 2           | 2.0 pp41   | Breached forme from sample KIT-IA                                                                |
| RFI-1B/2A | 3           | 3.0 ppm    | Oxidised bulk phonolite (mixed material adjacent                                                 |
|           |             |            | to bleached nodules; sample RFI-1/2)                                                             |
| RFI-2C    | 4           | 844 ppb    | Reduced bulk phonolite; $\sim 0.5$ cm from the                                                   |
|           |             |            | redox front                                                                                      |
| RFI-3B    | 5           | 1.0 ppm    | Reduced bulk phonolite; $\sim 5$ cm from the                                                     |
|           |             |            | redox front (middle of non-mineralised zone)                                                     |
| RFI-4B    | 6           | 19.5 ppm   | Pitchblende nodule from sample RFI-4B                                                            |
|           |             |            |                                                                                                  |
| RFI-4B    | 7           | 307 ppb    | Reduced bulk phonolite directly adjacent to<br>pitchblende nodule RFI-4B                         |
|           |             |            |                                                                                                  |
| KU-6      | KU-6        | ≥1.000 ppm | Massive pitchblende nodule ("fossil" nodule)<br>containing microscopic CdS greenockite; from the |
|           |             |            | Urânio do Brasil collection (semiquantitative                                                    |
|           |             |            | analysis)                                                                                        |

.

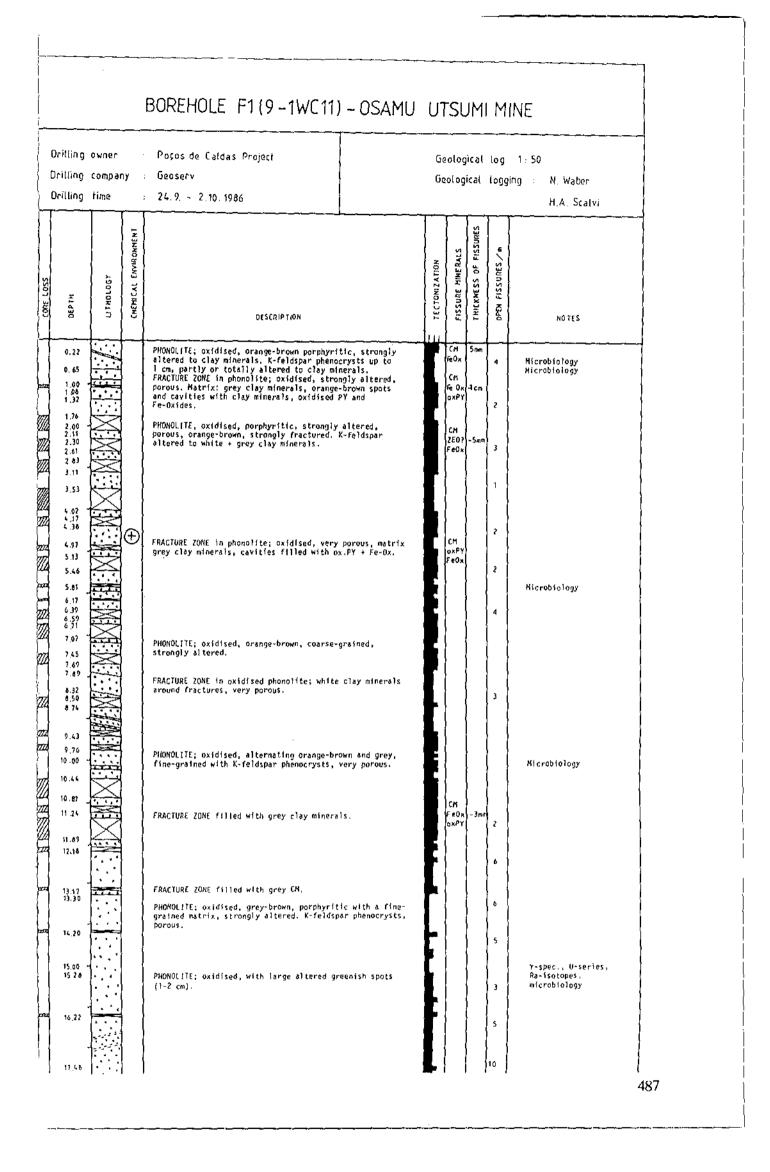


# Appendix 7

Detailed geological logs of boreholes F1, F3 and F4.

х . .

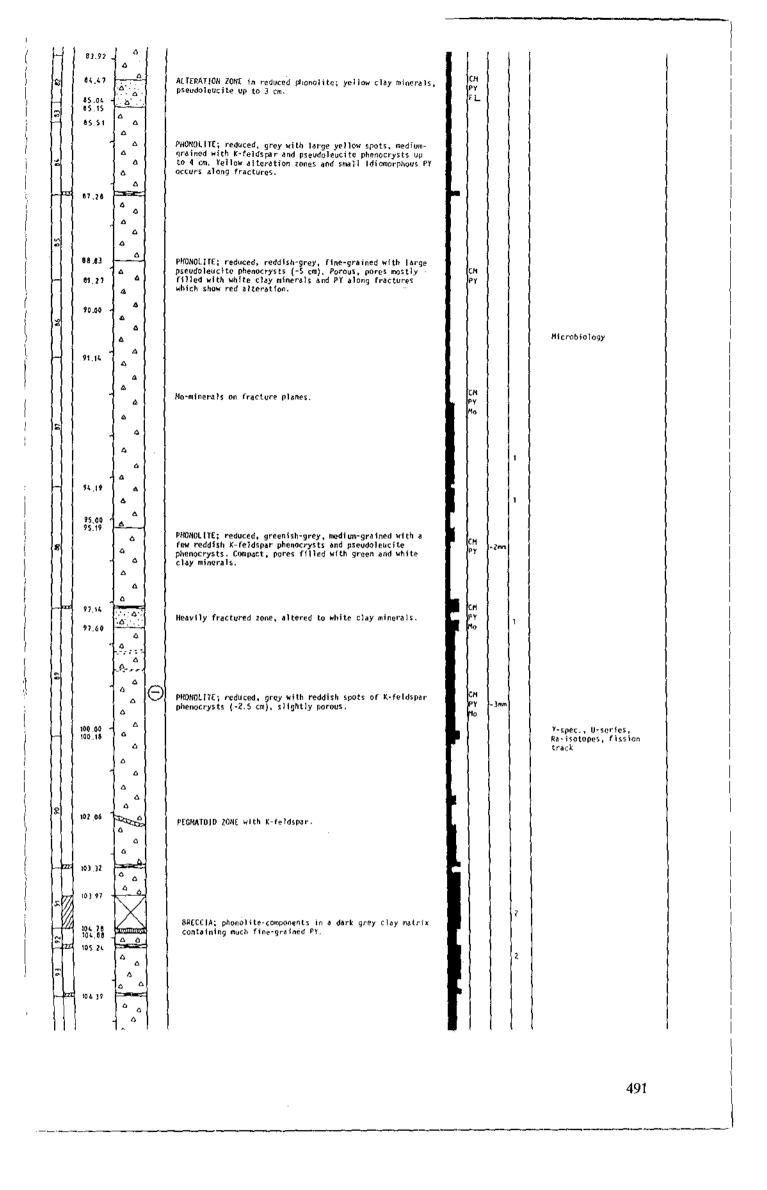
· [




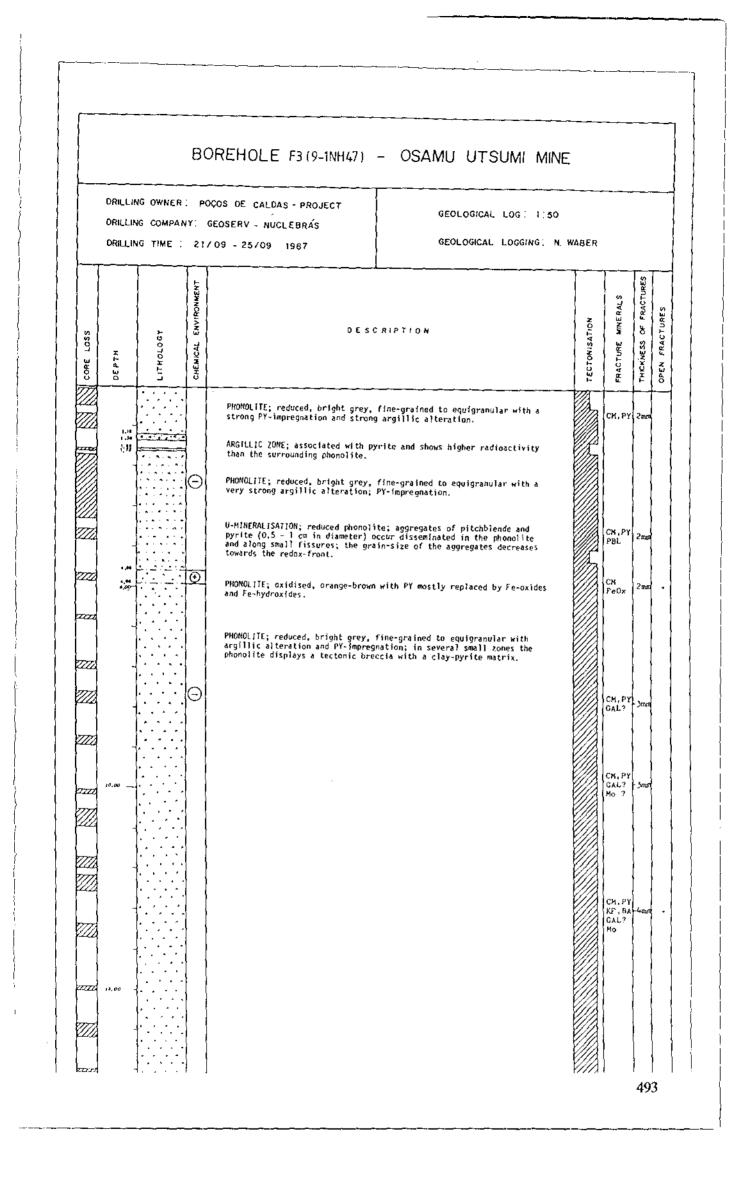
| []                       | (7.∝b                   |                     | { }        |                                                                                                                                                                                                   | r  | ł             | ł    |     |                                                                                    |
|--------------------------|-------------------------|---------------------|------------|---------------------------------------------------------------------------------------------------------------------------------------------------------------------------------------------------|----|---------------|------|-----|------------------------------------------------------------------------------------|
| 26                       | 18.71                   |                     |            |                                                                                                                                                                                                   |    | {             |      | 5   |                                                                                    |
| 121                      | 19 31                   |                     |            |                                                                                                                                                                                                   |    | }             |      |     |                                                                                    |
|                          | 50 00 ·                 |                     |            |                                                                                                                                                                                                   |    |               |      | 4   | Microbiology                                                                       |
|                          | 20 55                   | $\mathbb{R}$        |            |                                                                                                                                                                                                   | ł  |               |      | 4   |                                                                                    |
|                          | 21.63                   |                     |            |                                                                                                                                                                                                   |    |               | }    | 5   |                                                                                    |
|                          | 27.32                   |                     |            | PHONOLITE; exidised, porphyritic alternating porous and compact zones. Porous parts grey-brown, compact-parts                                                                                     | ţ. | СМ            |      |     |                                                                                    |
|                          |                         |                     |            | orange-brown in colour.                                                                                                                                                                           |    | FeOx          |      | 6   |                                                                                    |
| $\left\{ \right\}$       | 23.55                   |                     |            |                                                                                                                                                                                                   |    |               |      | 7   |                                                                                    |
| 7                        |                         |                     |            |                                                                                                                                                                                                   |    |               |      | 4   |                                                                                    |
| 2                        | 24.68<br>25.00<br>25.37 |                     |            |                                                                                                                                                                                                   |    |               |      |     | Y-spec., V-series,<br>Ra-isotopes,<br>microbiology                                 |
|                          |                         | · J . J             |            |                                                                                                                                                                                                   |    |               |      | 3   | microbiology                                                                       |
| -                        | 26,71                   |                     |            |                                                                                                                                                                                                   | -  |               |      | 3   |                                                                                    |
|                          |                         |                     |            | PHONOLITE: oxidised, grey-brown, fine-grained with                                                                                                                                                |    | CH            |      | 3   |                                                                                    |
| $\left  \right $         | 20.04                   |                     |            | PHONOLITE; oxidised, grey-brown, fine-grained with<br>X-feldspar phenocrysts (~1.5 cm), pseudoleucite<br>phenocrysts (~2 cm). Porous with steeply dipping<br>fractures exhibiting leaching zones. |    | Fe0x.<br>oxPY | -200 |     |                                                                                    |
| 8                        |                         |                     |            |                                                                                                                                                                                                   |    |               |      | 6   |                                                                                    |
|                          | 29,34                   |                     |            |                                                                                                                                                                                                   |    |               |      | 3   |                                                                                    |
|                          | 30,00 ·                 |                     |            |                                                                                                                                                                                                   | Γ  |               |      | 2   | Microbiology                                                                       |
|                          |                         |                     | $\oplus$   |                                                                                                                                                                                                   | F  |               |      | }   |                                                                                    |
|                          | 31.47<br>31,73          | $\overline{\nabla}$ |            |                                                                                                                                                                                                   |    |               |      |     |                                                                                    |
|                          | 32.38                   |                     |            | PHOHOLITE; oxidised, strongly fractured.                                                                                                                                                          |    |               | -3AM | 3 . | 7-spec., V-series,                                                                 |
| 3                        | 33,34                   |                     |            |                                                                                                                                                                                                   |    |               |      | 2   | Ra-isotòpes, micro<br>biology, fission<br>track, permeabilit<br>porosity, diffusiv |
| -##<br>5                 | 33 . 21                 |                     |            | PHONOLITE; reduced, bright groy, fine-grained with<br>X-feldspar, phenocrysts. Yery porous with a sharp<br>contact with the exidised phonolite.                                                   |    | ļ             |      |     | bornsielt alligie                                                                  |
| 1                        | 34.52<br>35.00 ·        |                     |            | PHONOLITE; reduced, cataclastic zone with much PY<br>enrichment along fractures,                                                                                                                  |    | CM<br>PY      |      | 2   |                                                                                    |
| 3                        | 35.85                   |                     | Θ          | PHONOLITE reduced, fine-grained, strongly fractured, bright grey, porous, strongly altered.                                                                                                       |    | CM<br>PY      | - 3m | 1   |                                                                                    |
| 2                        |                         |                     |            |                                                                                                                                                                                                   |    |               |      | ,   |                                                                                    |
|                          | 37.21                   |                     |            |                                                                                                                                                                                                   |    |               |      |     |                                                                                    |
|                          |                         | <u> </u>            |            | ARGILLIC ZONE in reduced phonolite, greyish white.<br>ARGILLIC ZONE in reduced phonolite, greyish white.                                                                                          |    |               |      | 2   |                                                                                    |
| -                        | 38.57                   | Δ<br>Δ              |            | nanana na nana na nanana kuana nana 3 2 2 1 m nanan                                                                                                                                               | F  |               |      |     |                                                                                    |
| 51                       |                         |                     |            |                                                                                                                                                                                                   | ľ  | {<br>}        |      | 1   |                                                                                    |
| 3                        | 40.00                   |                     | $ \Theta $ |                                                                                                                                                                                                   | L  | ]             |      |     |                                                                                    |
| ן <del>יין</del> -ן<br>ג | 40.39<br>88             |                     | ]          |                                                                                                                                                                                                   | 1  | }             | 1    |     |                                                                                    |

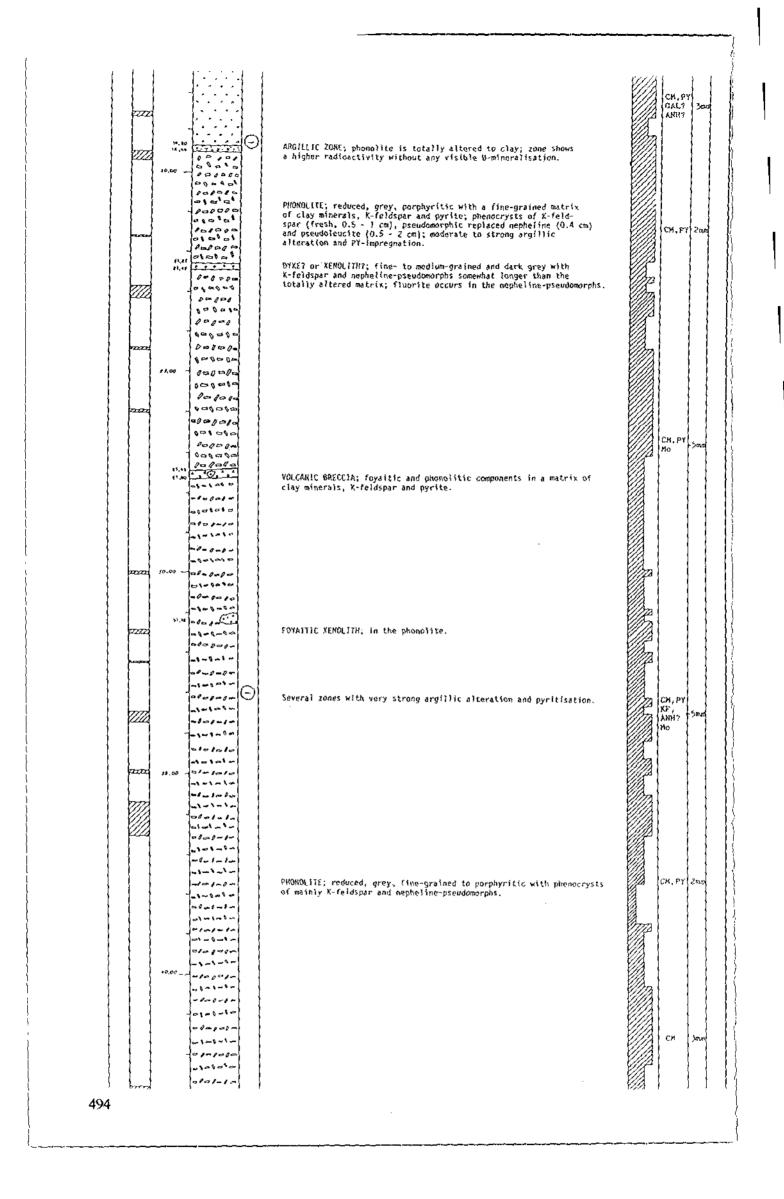
|                         |                                                                                                                                                                                                                              | _ |                    |       |   |                                                                                                                     |
|-------------------------|------------------------------------------------------------------------------------------------------------------------------------------------------------------------------------------------------------------------------|---|--------------------|-------|---|---------------------------------------------------------------------------------------------------------------------|
|                         |                                                                                                                                                                                                                              | ſ | 1                  | } .   |   | 1                                                                                                                   |
|                         | PHONOLITE; reduced, grey, fine-grained with K-feldspar,<br>phenocrysts and pseudoleucite phenocrysts. Two open<br>fractures with PY + U-phase plus two U-mineralised<br>spots; border to oxidised phonolite characterised by |   | CM<br>PY<br>U      | - 3mr |   | Y-spec., U-series,                                                                                                  |
| 43.06                   | a S am thick white clay layer.<br>PHONOLITE; oxidised, fine-grained with K-feldspar<br>phenocrysts, pseudoleucite phenocrysts, strongly<br>altered. First 5 cm is bright orange-brown, changing<br>into dark orange-brown.   |   | CH<br>Feûx<br>oxpy |       |   | Ra-isotopes, micro-<br>biology, fission<br>track, permeability,<br>porosity, diffusivity<br>Permeability, porosity, |
|                         | PHONOLITE, oxidised, porphyritic medium-grained,<br>K-feldspar phenocrysts totally altered. Leaching<br>zones along fractures; pores filled with Fe-Ox,<br>ox PY and clay minerals.                                          |   |                    |       | 3 | diffusivity                                                                                                         |
| 45.00                   |                                                                                                                                                                                                                              | 1 |                    |       | s |                                                                                                                     |
| 45.02<br>45.47<br>46.72 |                                                                                                                                                                                                                              |   |                    |       | , |                                                                                                                     |
|                         | PHONOLITE; oxidised, porous, orange-brown.                                                                                                                                                                                   |   |                    |       | 3 |                                                                                                                     |
|                         | PHONOLITE; oxidised, compact, orange-brown.                                                                                                                                                                                  | ŀ |                    |       | 2 |                                                                                                                     |
| 49.29                   | PHONOLITE; oxidised, porous, orange-brown.                                                                                                                                                                                   |   |                    |       | , |                                                                                                                     |
| 50.63                   |                                                                                                                                                                                                                              |   |                    |       |   | Hicrobiology                                                                                                        |
|                         |                                                                                                                                                                                                                              |   |                    |       | 2 |                                                                                                                     |
| 57.02                   |                                                                                                                                                                                                                              |   |                    |       |   |                                                                                                                     |
| 52,62                   |                                                                                                                                                                                                                              |   |                    |       |   |                                                                                                                     |
|                         |                                                                                                                                                                                                                              |   |                    |       |   |                                                                                                                     |
| 54.91<br>55.00          | PHONOLITE; oxidised, medium-grained and compact<br>with K-feldspar phenocrysts (-1.5 cm). Fe-Ox along<br>grain boundaries.                                                                                                   |   | CH<br>FeOx<br>oxPY | -4mm; | 1 |                                                                                                                     |
| 55.87                   | 3. e oogidet teg.                                                                                                                                                                                                            |   |                    |       | 9 |                                                                                                                     |
| 57.26                   | PHONOLITE; oxidised with K-feldspar and pseudoleucite phenocrysts, orange-brown.                                                                                                                                             | ł |                    |       | 5 |                                                                                                                     |
| 58.59                   |                                                                                                                                                                                                                              |   |                    |       | 4 | Permeability, porosity,<br>diffusivity<br>microbiology                                                              |
|                         |                                                                                                                                                                                                                              |   |                    |       | 3 |                                                                                                                     |
| 59.91<br>60.00          | Leached, bright zone along steeply dipping fractures.                                                                                                                                                                        |   |                    |       | 6 |                                                                                                                     |
| 61.26                   |                                                                                                                                                                                                                              |   |                    |       | 5 |                                                                                                                     |
|                         |                                                                                                                                                                                                                              |   |                    |       |   |                                                                                                                     |
|                         |                                                                                                                                                                                                                              |   |                    |       |   |                                                                                                                     |

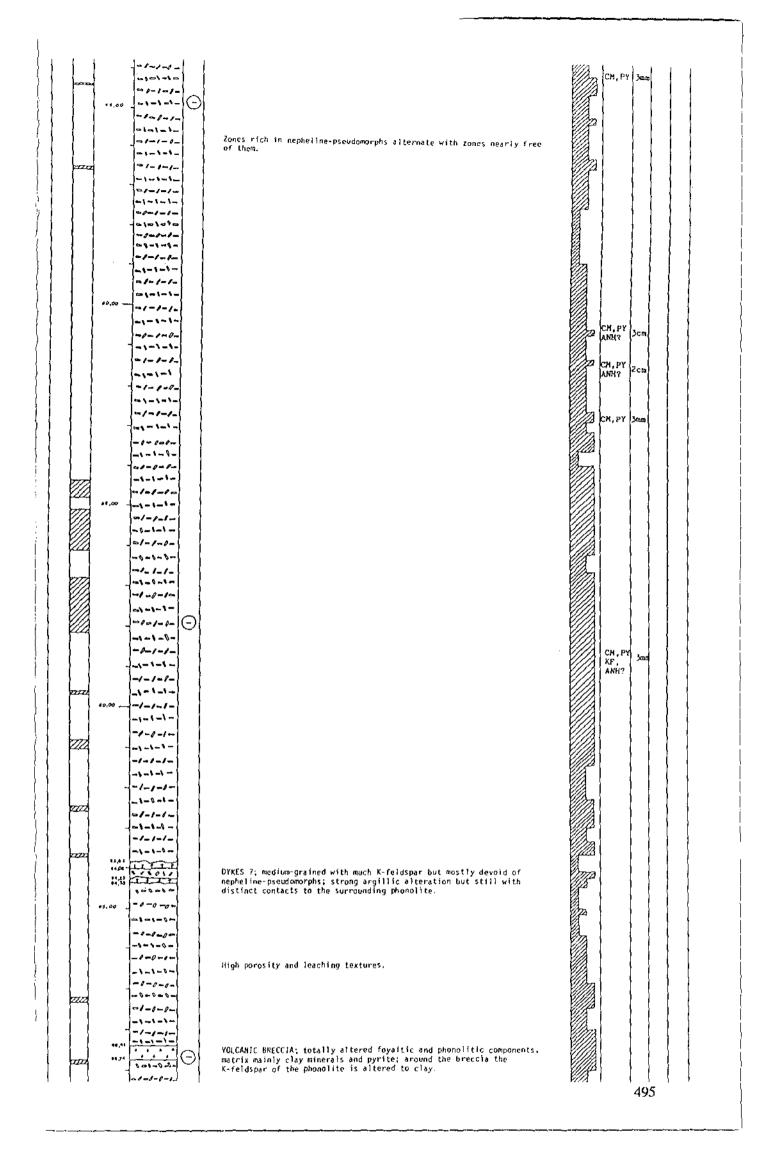
| 65      | 61,97 -                   | .<br> .<br> .    |   | PY + Fe-Ox spots; Fe-Ox around K-feldspar phenocrysts.                                                                                                     | Į |                      |                  | ,      |                                                                                             |
|---------|---------------------------|------------------|---|------------------------------------------------------------------------------------------------------------------------------------------------------------|---|----------------------|------------------|--------|---------------------------------------------------------------------------------------------|
| 1 1     | 63.34                     |                  |   |                                                                                                                                                            |   |                      |                  | 6      |                                                                                             |
| 6       | 64.65<br>65.00 ~          |                  | Ð | PHONOLITE; oxidised orange-brown, medium-grained with<br>K-feldspar and pseudoleucite phenocrysts. Porous, altered,<br>and fractured.                      |   | CM<br>FeOx<br>PXPY   | <br> -<br>  10mr | •<br>• |                                                                                             |
| 69      | 66.02<br>66.07            | · · ·            |   | PKOMOLIYE; reduced, grey, compact, fine-grained, with                                                                                                      | Į |                      |                  | 7      | Y-spet., U-serios,<br>Ra-isotopes, fission<br>track, permeability,<br>porosity, diffusivity |
| 43      | 86.15                     | 0                |   | pseudoleucite phenocrysts. Sharp contact with oxidised<br>phonolite, no visible U-mineralisation.                                                          |   | CM<br>PY             | ~2mm             |        | porosicy, arriusivity                                                                       |
| 5       | 67,38<br>68.07 -          | ۵ ۵<br>۵         | Θ |                                                                                                                                                            | ſ |                      |                  |        |                                                                                             |
|         | 69.89<br>69.27            |                  | Ð | PHONOLITE; oxidised, sharp contact between top and bottom<br>(orange-grey spotted). Fe-Ox enter the reduced part along<br>grain boundaries and fractures.  |   |                      |                  |        | Y-track, fission track                                                                      |
|         | 69.43<br>67.73<br>70.00 - | ۵<br>۵.۵.۵<br>۵. |   | ARGILLIC ZONE in reduced phonolite, consisting mostly of<br>white to greenish-white clay minerals along fractures<br>which also contain PY.                |   |                      |                  |        |                                                                                             |
| { { } } | 70.76<br>71.34            | ۵<br>٥           | Θ | PHONDLITE; reduced, fine-grained equigranular with<br>relatively fresh feidspar; few pores filled with PV and                                              | Į | CH                   |                  |        |                                                                                             |
| 1 1 1   | 31,89<br>72,16            | <u>:4'/6'</u>    |   | clay minerals.<br>ARGILLIC ZONE in reduced phonolite.                                                                                                      | ł | PY                   |                  |        |                                                                                             |
|         | 33 72                     | *                |   | PHONDLITE; reduced, fine-grained equigranular with altered<br>to green CM partly porous. Fluorite in small crystals,<br>intergranular and along fractures. |   | см<br>Рү<br>Г ш      |                  |        | Permeability, parosity,<br>d(ffusivity                                                      |
|         | 74.17<br>74.30            | •                |   |                                                                                                                                                            |   |                      |                  |        | Hicrobiology                                                                                |
| 111     | 75.60<br>75.68            | ۵<br>۵           |   | PHONOLITE; reduced, fine-grained with reddish K-feldspar<br>phenocrysts. Becoming more and more porous; pseudoleucite<br>phenocrysts partly leached out.   |   | F 1                  |                  |        |                                                                                             |
| 36      | 76,62                     | ۵<br>۵           |   |                                                                                                                                                            |   |                      |                  |        |                                                                                             |
| 1       | 77.91<br>78.90            | <u>ر ر</u>       |   | :                                                                                                                                                          |   | C.H.                 |                  |        | )                                                                                           |
|         | 78.35                     | <u>~</u><br>۵    |   | NETASOMATIC ALTERATION ZONE along strongly fractured zones<br>containing red K-feldspar and grey clay minerals.                                            | Į | CM<br>KF<br>FL<br>PY | - 3mm            |        |                                                                                             |
|         | 60.00<br>80.27            | ۵<br>۵<br>۵      |   | PHOMOLITE; reduced, grey with reddish spots, fine-grained<br>with X-feldspar and pseudoleucite phenocrysts (-2 cm);<br>porous.                             |   | CM<br>PY             |                  |        |                                                                                             |
| 5       | 80.92                     | ۵<br>۵<br>۵      |   | Strongly fractured zone with marginal reddish alteration features.                                                                                         |   | CM<br>PY             |                  | 2      | 7-spec., U-series,<br>Ra-fsotopes, fission<br>track                                         |
| 8       | 81,85 <u>.</u>            | 4<br>4<br>4      |   |                                                                                                                                                            |   | F                    |                  |        |                                                                                             |
| 1       | 82.73                     |                  |   |                                                                                                                                                            |   |                      |                  |        | ·<br>·<br>·                                                                                 |
| ЦТ      | 83.92                     | ٥                | } |                                                                                                                                                            | ļ | }                    |                  |        |                                                                                             |
| 49(     | 0                         |                  |   |                                                                                                                                                            |   |                      |                  |        | ;<br>;<br>;<br>;                                                                            |

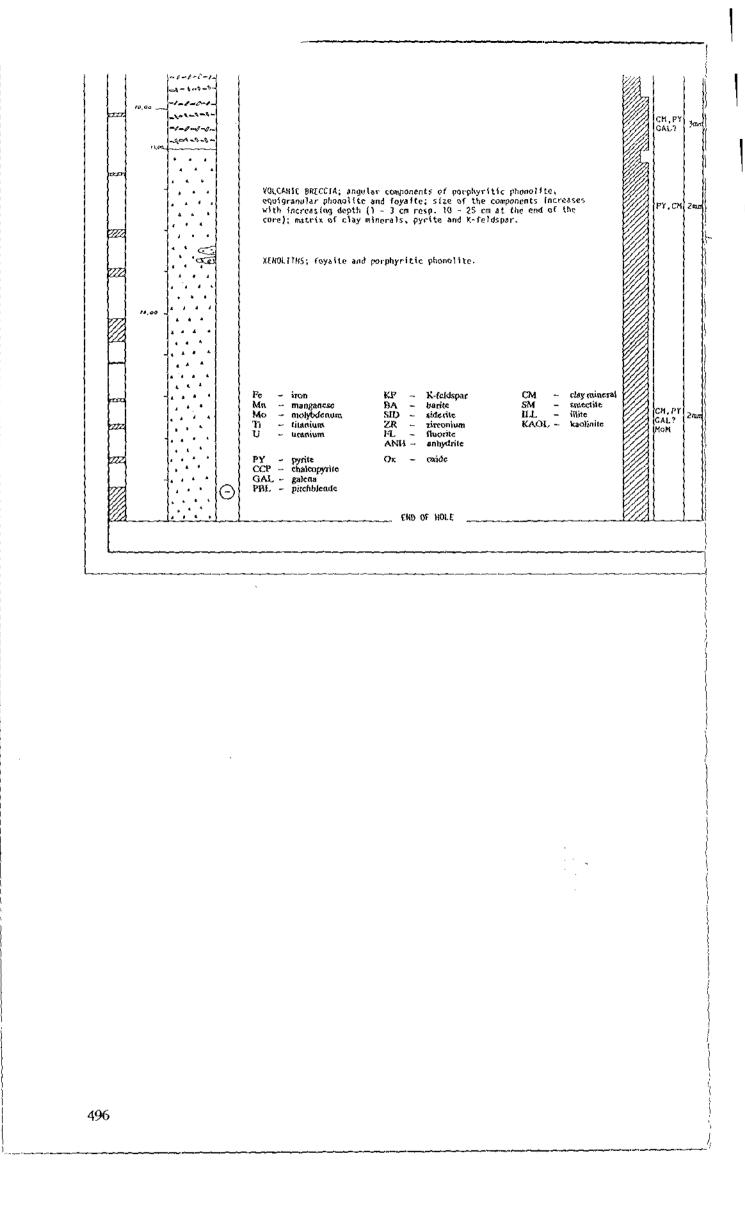




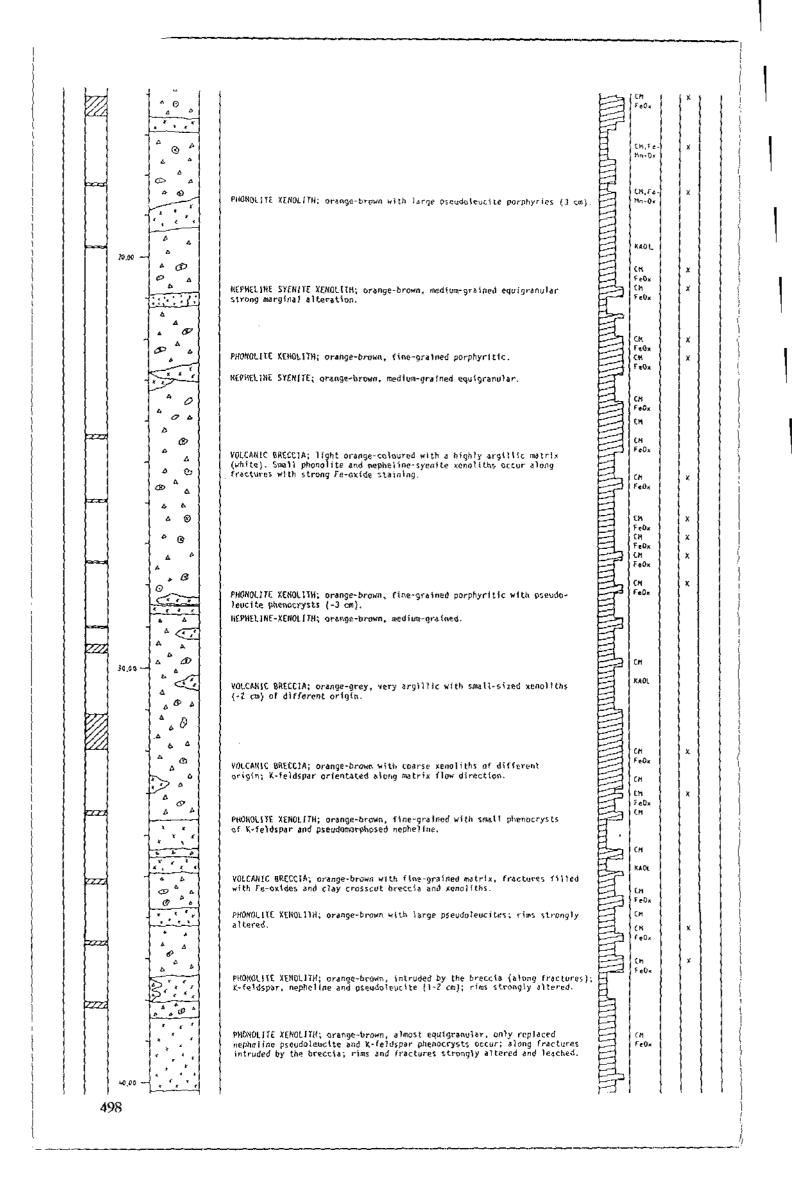


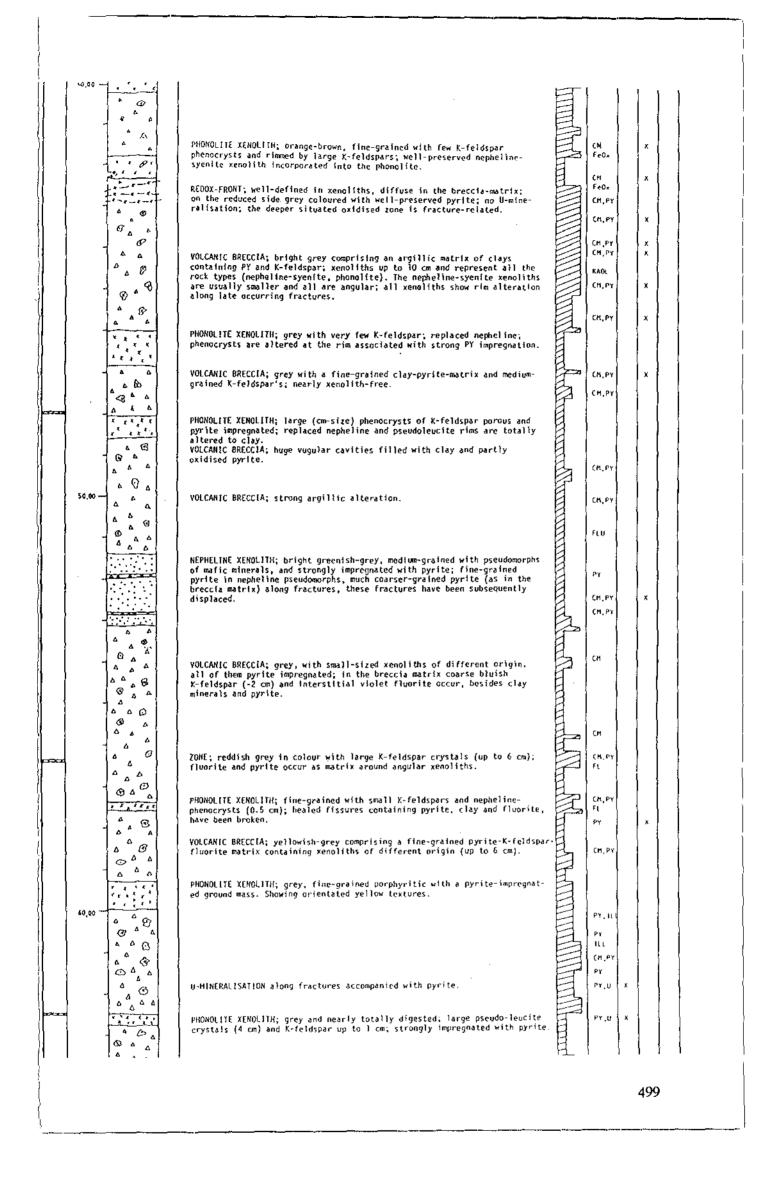




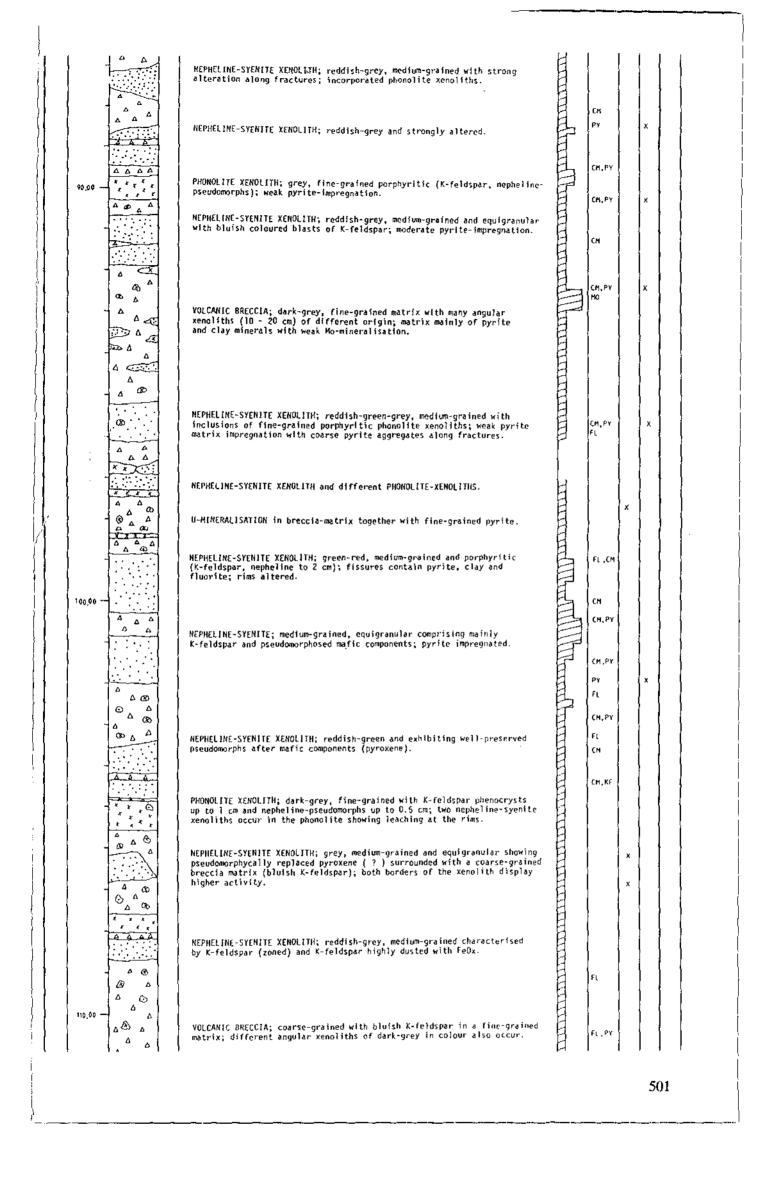


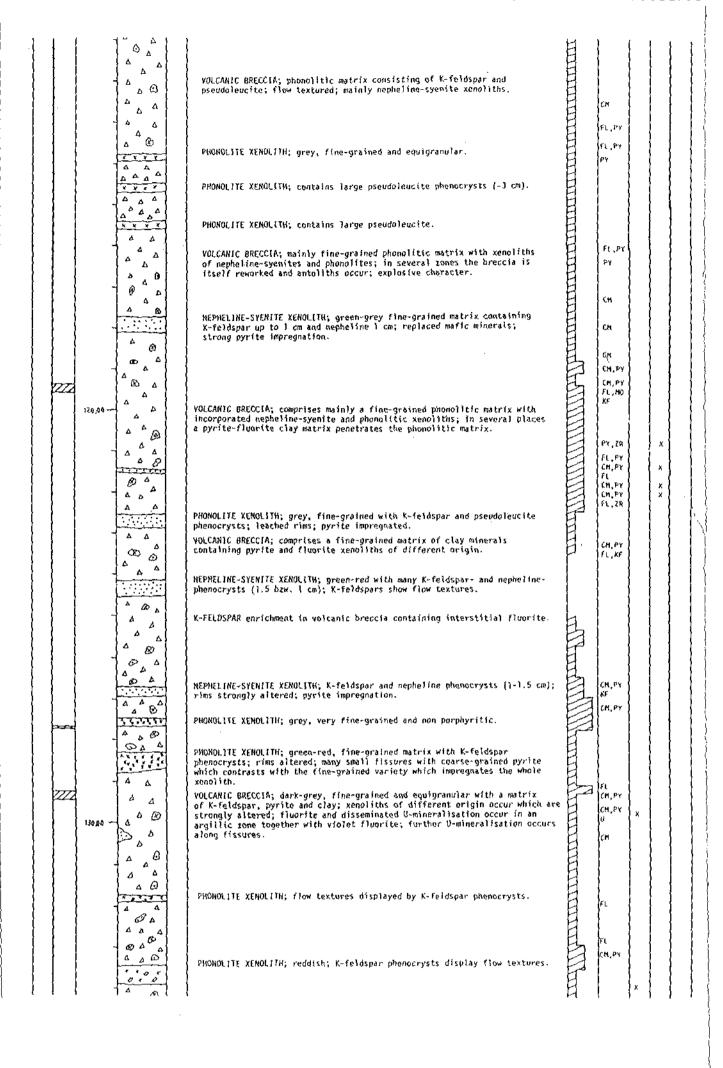
| <del></del> |         | B         | ORI                                                                                      | EHOLE F4 (8-1UK11)                                                           | -OSAMU UTSUMI MINE                                                                                                   |                                  |                                    |                  |               |
|-------------|---------|-----------|------------------------------------------------------------------------------------------|------------------------------------------------------------------------------|----------------------------------------------------------------------------------------------------------------------|----------------------------------|------------------------------------|------------------|---------------|
| 08          | RILLING | G COMPAN  | r : G                                                                                    | OS DE CALDAS-PROJECT<br>EOSERV-NUCLEBRAS<br>5/11 1987                        | GEOLOGICAL LOG : 1:50<br>GEOLOGICAL LOGGING : N.WABE                                                                 | 'P                               |                                    |                  |               |
| CORE LOSS   | DEPTH   | LITHOLOGY | CHEMICAL ENVIRONMENT                                                                     | DESCRIF                                                                      | ΥΤΙΟΝ                                                                                                                | TECTONISATION                    | FRACTURE MINERALS                  | U-MINERALIZATION | OPEN FRACTUES |
|             |         |           |                                                                                          | oxides/hydroxides and in certain a<br>xenoliths all strongly altered.        | ne-grained matrix of clay minerals Fe-<br>cones Mn-oxides: Texturally different                                      |                                  | CH                                 |                  |               |
|             |         |           |                                                                                          | with Fe-oxides/hydroxides, pornus;                                           | strong argillic alteration and staining<br>Incorporated nepheline-sympite<br>tes into the xenoliths along fractures. | Hon I                            | CM<br>CH,Fe-<br>Mn-Ox              |                  |               |
| Z           |         |           | PHONOLITE XENOLITH; orange-brown,<br>nepheline pseudomorphs up to 5 mm;<br>Fe-Nn-oxides. | K-feldspar phenocrysts up to 1 cm,<br>cavities filled with clay minerals and |                                                                                                                      | CM,<br>Fe-Ox                     |                                    |                  |               |
|             |         |           |                                                                                          |                                                                              |                                                                                                                      | Fe-Mn-<br>Ox                     |                                    | x                |               |
|             |         |           | Fe-oxides/hydroxides. Texturally d<br>and phonolite composition; xenolit                 | ion rims developed around xenoliths,                                         |                                                                                                                      | CM<br>FeOx<br>CM<br>FeOx<br>FeOx |                                    | x                |               |
|             |         |           |                                                                                          |                                                                              |                                                                                                                      |                                  | CH<br>FeOx<br>CM<br>FeOx           |                  | x             |
|             | x,¢c —  |           |                                                                                          | NEPHELINE-SYENITE XENOLITH; orange<br>alteration and staining with Fe-ox     | ebrown, equigranular strong argillic<br>tides/hydroxides.                                                            |                                  | CM<br>FeQx<br>8A<br>CM,Fe-         |                  | x             |
|             |         |           |                                                                                          | PHONOLITE XENOLITH; orange-brown,<br>nepheline and pseudoleucite as phe      |                                                                                                                      |                                  | Hn-0x<br>CM,Fe-<br>Mn-0x<br>CM,Fe- |                  | x             |
|             |         |           |                                                                                          | VOLCANIC BRECCIA; accumulation of<br>in the argillic matrix.                 | non-orientated K-feldspar (up to 2 cm)                                                                               | The                              | Ma-Ox<br>CM,Fe-<br>Ma-Ox<br>CM     |                  | ×             |
|             |         |           |                                                                                          | VOLCANIC BREECIA; corroded in cav                                            | ities with chalcedony infillings.                                                                                    |                                  | CM<br>FeOx<br>CM,Fe-<br>Nn-Ox      |                  | x             |
| -           |         |           |                                                                                          | PHONOLITE XENOLITH; orange-brown<br>spar and some pseudomorphosed nep        | with large pseudoleucite (-2 cm), K-feld-<br>helines as phenocrysts.                                                 |                                  | CM<br>Fe0x                         |                  |               |

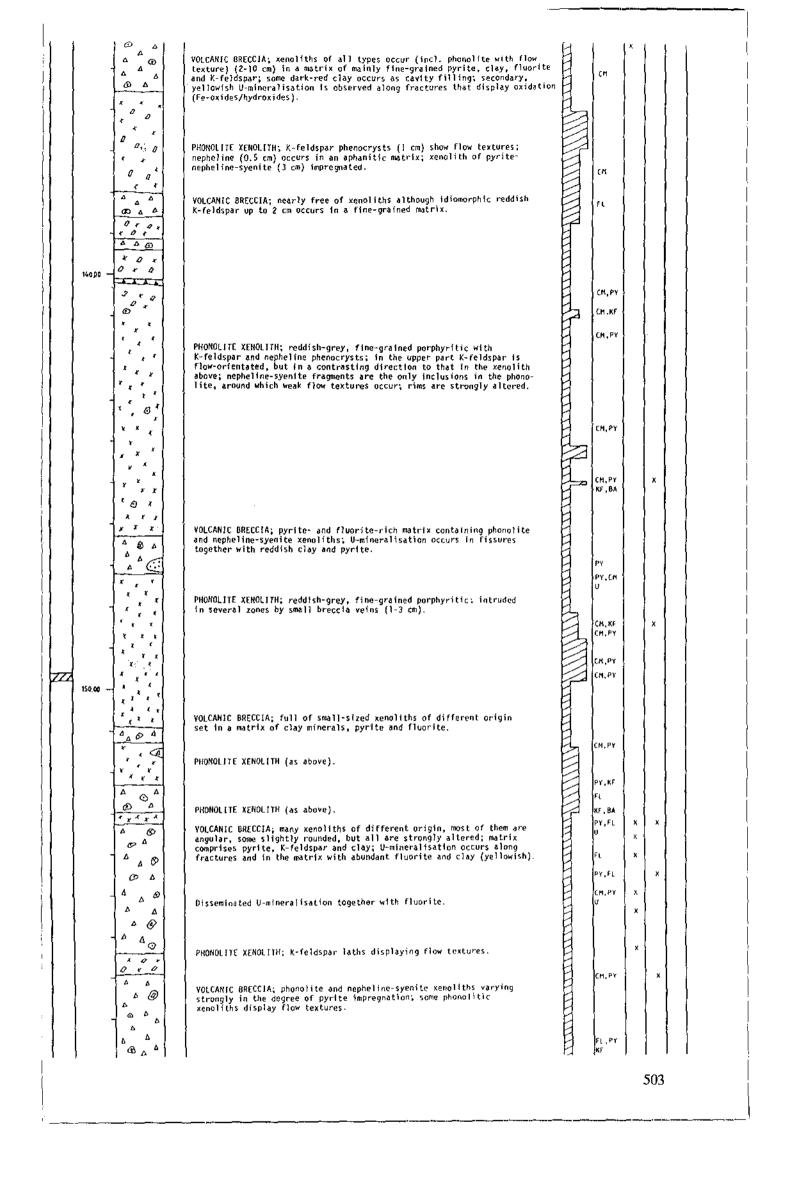


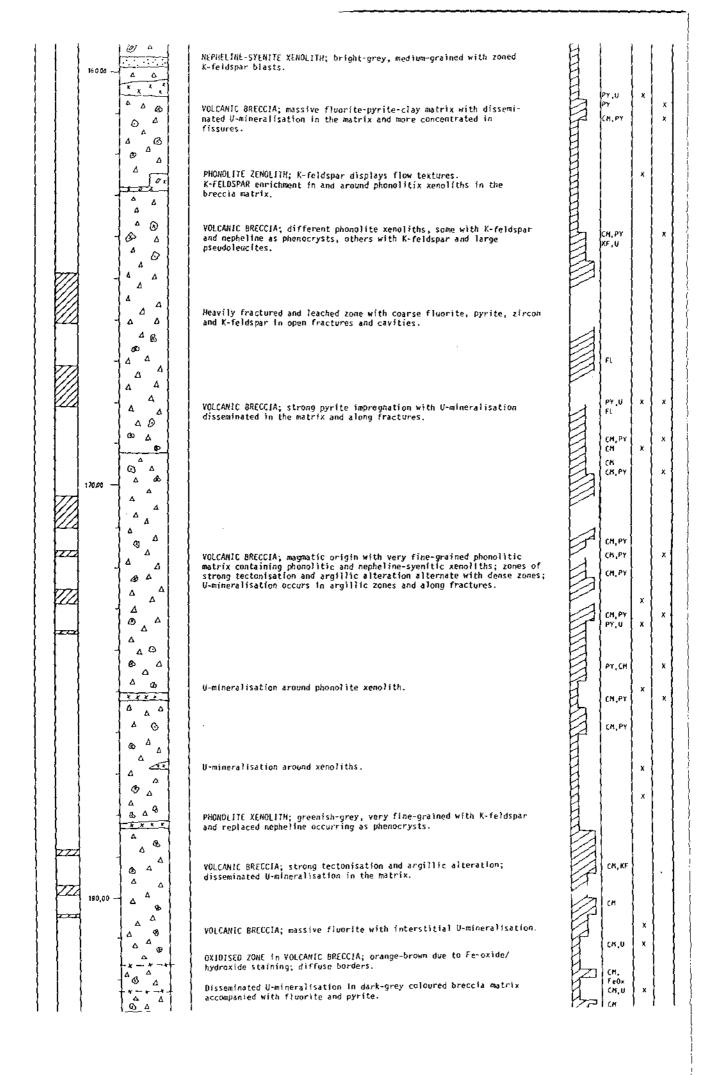


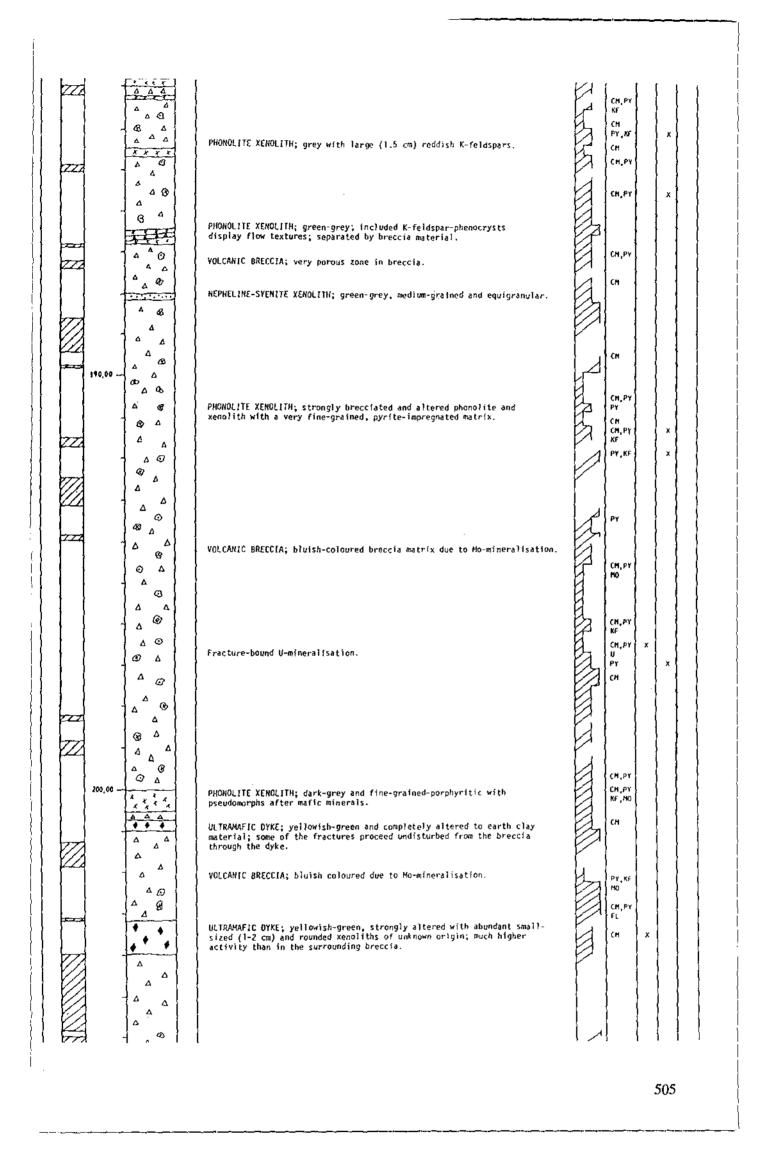
|                                                                                                                                                                                                                                                                                                                                                                                                                                                                                                                                                                                                                                                                                                                                                                                                                                                                                                                                                                                                                                                                                                                                                                                                                                                                                                                                                                                                                                                                                                                                                                                                                                                                                                                                                                                                                                                                                                                                                                                                                                                                                                                                                                                                                                                                                                                                                                   | OXIDIZED ZONE IN VOLCANIC BRECCIA; orange-brown and fracture related;<br>secondary U-mineralisation (grey-yellaw), occurs along fissures penetraling<br>into the reduced breccia.                                                                                                    |          | CM<br>FeQu<br>CM<br>CM     | ×        |          |
|-------------------------------------------------------------------------------------------------------------------------------------------------------------------------------------------------------------------------------------------------------------------------------------------------------------------------------------------------------------------------------------------------------------------------------------------------------------------------------------------------------------------------------------------------------------------------------------------------------------------------------------------------------------------------------------------------------------------------------------------------------------------------------------------------------------------------------------------------------------------------------------------------------------------------------------------------------------------------------------------------------------------------------------------------------------------------------------------------------------------------------------------------------------------------------------------------------------------------------------------------------------------------------------------------------------------------------------------------------------------------------------------------------------------------------------------------------------------------------------------------------------------------------------------------------------------------------------------------------------------------------------------------------------------------------------------------------------------------------------------------------------------------------------------------------------------------------------------------------------------------------------------------------------------------------------------------------------------------------------------------------------------------------------------------------------------------------------------------------------------------------------------------------------------------------------------------------------------------------------------------------------------------------------------------------------------------------------------------------------------|--------------------------------------------------------------------------------------------------------------------------------------------------------------------------------------------------------------------------------------------------------------------------------------|----------|----------------------------|----------|----------|
|                                                                                                                                                                                                                                                                                                                                                                                                                                                                                                                                                                                                                                                                                                                                                                                                                                                                                                                                                                                                                                                                                                                                                                                                                                                                                                                                                                                                                                                                                                                                                                                                                                                                                                                                                                                                                                                                                                                                                                                                                                                                                                                                                                                                                                                                                                                                                                   | PHONOLITE XEMOLITH; fine-grained with small phenocrysts; secondary<br>U-mineralisation (yellow-green coloured gel) occurs along fractures.                                                                                                                                           | TUDIT    | PY                         |          | }        |
|                                                                                                                                                                                                                                                                                                                                                                                                                                                                                                                                                                                                                                                                                                                                                                                                                                                                                                                                                                                                                                                                                                                                                                                                                                                                                                                                                                                                                                                                                                                                                                                                                                                                                                                                                                                                                                                                                                                                                                                                                                                                                                                                                                                                                                                                                                                                                                   | PHONOLITE XENOLITH; grey with large pseudoleucite (3 cm) and K-feldspar<br>{1 cm); strongly altered.                                                                                                                                                                                 |          |                            | } ×<br>} |          |
|                                                                                                                                                                                                                                                                                                                                                                                                                                                                                                                                                                                                                                                                                                                                                                                                                                                                                                                                                                                                                                                                                                                                                                                                                                                                                                                                                                                                                                                                                                                                                                                                                                                                                                                                                                                                                                                                                                                                                                                                                                                                                                                                                                                                                                                                                                                                                                   | VOLCANIC BRECCIA; bluish-grey, very fine-grained matrix of clay minerals and pyrite; xenoliths almost completely digested.                                                                                                                                                           |          | PY.ILL<br>CH               |          | *        |
| M.00 -<br>M.00 -<br>M.0 | OXIDISED ZONE IN VOLCANIC BRECCIA; fracture related, grange-brown Fe-oxide                                                                                                                                                                                                           | Inni     | PY, ILL<br>PY<br>CK, PY    |          |          |
|                                                                                                                                                                                                                                                                                                                                                                                                                                                                                                                                                                                                                                                                                                                                                                                                                                                                                                                                                                                                                                                                                                                                                                                                                                                                                                                                                                                                                                                                                                                                                                                                                                                                                                                                                                                                                                                                                                                                                                                                                                                                                                                                                                                                                                                                                                                                                                   | staining penetrating into reduced rock along fissures.                                                                                                                                                                                                                               |          | CM<br>FeOx<br>CH<br>Ch,Py  |          | ×        |
|                                                                                                                                                                                                                                                                                                                                                                                                                                                                                                                                                                                                                                                                                                                                                                                                                                                                                                                                                                                                                                                                                                                                                                                                                                                                                                                                                                                                                                                                                                                                                                                                                                                                                                                                                                                                                                                                                                                                                                                                                                                                                                                                                                                                                                                                                                                                                                   | PRONOLITE XEMOLITH; bright grey, medium-grained and equigranular; stronger pyrite impregnation than in the surrounding breacia matrix.                                                                                                                                               | hall     | CH, PY                     |          |          |
|                                                                                                                                                                                                                                                                                                                                                                                                                                                                                                                                                                                                                                                                                                                                                                                                                                                                                                                                                                                                                                                                                                                                                                                                                                                                                                                                                                                                                                                                                                                                                                                                                                                                                                                                                                                                                                                                                                                                                                                                                                                                                                                                                                                                                                                                                                                                                                   | VOLCANIC BRECCIA; strong fluorite impregnation with accumulations occurring<br>around xenoliths.<br>U-mimeralisation (black) in fractures; the fractures display a zonal filling<br>with fluorite in the centre grading to pyrite, U-mimerals and clay mimerals<br>towards the rims. |          | CH, PY<br>FL, HO<br>CH, FL |          |          |
|                                                                                                                                                                                                                                                                                                                                                                                                                                                                                                                                                                                                                                                                                                                                                                                                                                                                                                                                                                                                                                                                                                                                                                                                                                                                                                                                                                                                                                                                                                                                                                                                                                                                                                                                                                                                                                                                                                                                                                                                                                                                                                                                                                                                                                                                                                                                                                   |                                                                                                                                                                                                                                                                                      | JIII I   | FL ,PX                     | ×        |          |
|                                                                                                                                                                                                                                                                                                                                                                                                                                                                                                                                                                                                                                                                                                                                                                                                                                                                                                                                                                                                                                                                                                                                                                                                                                                                                                                                                                                                                                                                                                                                                                                                                                                                                                                                                                                                                                                                                                                                                                                                                                                                                                                                                                                                                                                                                                                                                                   | VOLCANIC BRECCIA; occurs massive, violet fluorite mineralisation in breccia-<br>watrix; U-mineralisation occurs along fractures and as disseminations in<br>breccia-matrix; xenoliths of different origin display variable pyrite<br>impregnation.                                   | hund     | FL<br>PY,FL<br>PY,FL<br>U  | X        | ×        |
|                                                                                                                                                                                                                                                                                                                                                                                                                                                                                                                                                                                                                                                                                                                                                                                                                                                                                                                                                                                                                                                                                                                                                                                                                                                                                                                                                                                                                                                                                                                                                                                                                                                                                                                                                                                                                                                                                                                                                                                                                                                                                                                                                                                                                                                                                                                                                                   | NEPHELINE XENOLITH; reddish-grey comprising, mainly K-feldspar and<br>pseudomorphosed mafic components; contains weak pyrite impregnation<br>surrounded with zones of pyrite, fluorite and U-minerals.                                                                               | human    | FL,U                       | x        |          |
|                                                                                                                                                                                                                                                                                                                                                                                                                                                                                                                                                                                                                                                                                                                                                                                                                                                                                                                                                                                                                                                                                                                                                                                                                                                                                                                                                                                                                                                                                                                                                                                                                                                                                                                                                                                                                                                                                                                                                                                                                                                                                                                                                                                                                                                                                                                                                                   | NEPHELINE KENOLITH; grey, medium-grained with a strong pyrite impregnation.                                                                                                                                                                                                          | -Alimant | CM, PY                     |          | } _      |
| 40.40 Q A                                                                                                                                                                                                                                                                                                                                                                                                                                                                                                                                                                                                                                                                                                                                                                                                                                                                                                                                                                                                                                                                                                                                                                                                                                                                                                                                                                                                                                                                                                                                                                                                                                                                                                                                                                                                                                                                                                                                                                                                                                                                                                                                                                                                                                                                                                                                                         | PHONOLITE KENGLITH; reddish-grey fine-grained-porphyritic with a weak<br>pyrile (mpregnation.                                                                                                                                                                                        |          |                            |          |          |
|                                                                                                                                                                                                                                                                                                                                                                                                                                                                                                                                                                                                                                                                                                                                                                                                                                                                                                                                                                                                                                                                                                                                                                                                                                                                                                                                                                                                                                                                                                                                                                                                                                                                                                                                                                                                                                                                                                                                                                                                                                                                                                                                                                                                                                                                                                                                                                   | VOLCARIC BRECCIA; very fine-grained, dark coloured breccia-matrix containing clay minerals, fluorite, pyrite and xono/phenocrysts of X-feldspar, all of which display flow textures.                                                                                                 |          |                            |          |          |
|                                                                                                                                                                                                                                                                                                                                                                                                                                                                                                                                                                                                                                                                                                                                                                                                                                                                                                                                                                                                                                                                                                                                                                                                                                                                                                                                                                                                                                                                                                                                                                                                                                                                                                                                                                                                                                                                                                                                                                                                                                                                                                                                                                                                                                                                                                                                                                   | PHONOLITE XENOLITE: yellowish-grey, fine-grained nimmed by fluorite and                                                                                                                                                                                                              |          | CK.PY                      | ļ        | ×        |
|                                                                                                                                                                                                                                                                                                                                                                                                                                                                                                                                                                                                                                                                                                                                                                                                                                                                                                                                                                                                                                                                                                                                                                                                                                                                                                                                                                                                                                                                                                                                                                                                                                                                                                                                                                                                                                                                                                                                                                                                                                                                                                                                                                                                                                                                                                                                                                   | pyrite.<br>PHONOLITE XEMOLITH; reddish-grey with bluish coloured rims due to Mo-mine-<br>ralisation ((lsemanite).                                                                                                                                                                    | TIM      | ТМ,РҮ<br>FL,M0             |          | )<br>  x |
|                                                                                                                                                                                                                                                                                                                                                                                                                                                                                                                                                                                                                                                                                                                                                                                                                                                                                                                                                                                                                                                                                                                                                                                                                                                                                                                                                                                                                                                                                                                                                                                                                                                                                                                                                                                                                                                                                                                                                                                                                                                                                                                                                                                                                                                                                                                                                                   | K-FELDSPAR PHENOCRYSIS (0.5 $\pm$ 4 cm) in a fine-grained, green-grey matrix; extreme flow textures negletime, pyrite and fluorite only occurring along late fissures; sharp border to xenolith.                                                                                     | harrad   | (N,PY                      |          | x        |
|                                                                                                                                                                                                                                                                                                                                                                                                                                                                                                                                                                                                                                                                                                                                                                                                                                                                                                                                                                                                                                                                                                                                                                                                                                                                                                                                                                                                                                                                                                                                                                                                                                                                                                                                                                                                                                                                                                                                                                                                                                                                                                                                                                                                                                                                                                                                                                   | XENOLITH and PHENO/XENOCRYSTS in breccla-matrix displaying flow textures;<br>bluish coloured matrix due to Mo-mineralisation.                                                                                                                                                        | hundha   | CM. PY<br>FL , MO<br>CM    |          | ×        |
|                                                                                                                                                                                                                                                                                                                                                                                                                                                                                                                                                                                                                                                                                                                                                                                                                                                                                                                                                                                                                                                                                                                                                                                                                                                                                                                                                                                                                                                                                                                                                                                                                                                                                                                                                                                                                                                                                                                                                                                                                                                                                                                                                                                                                                                                                                                                                                   |                                                                                                                                                                                                                                                                                      | 日        | }```                       | ł        |          |

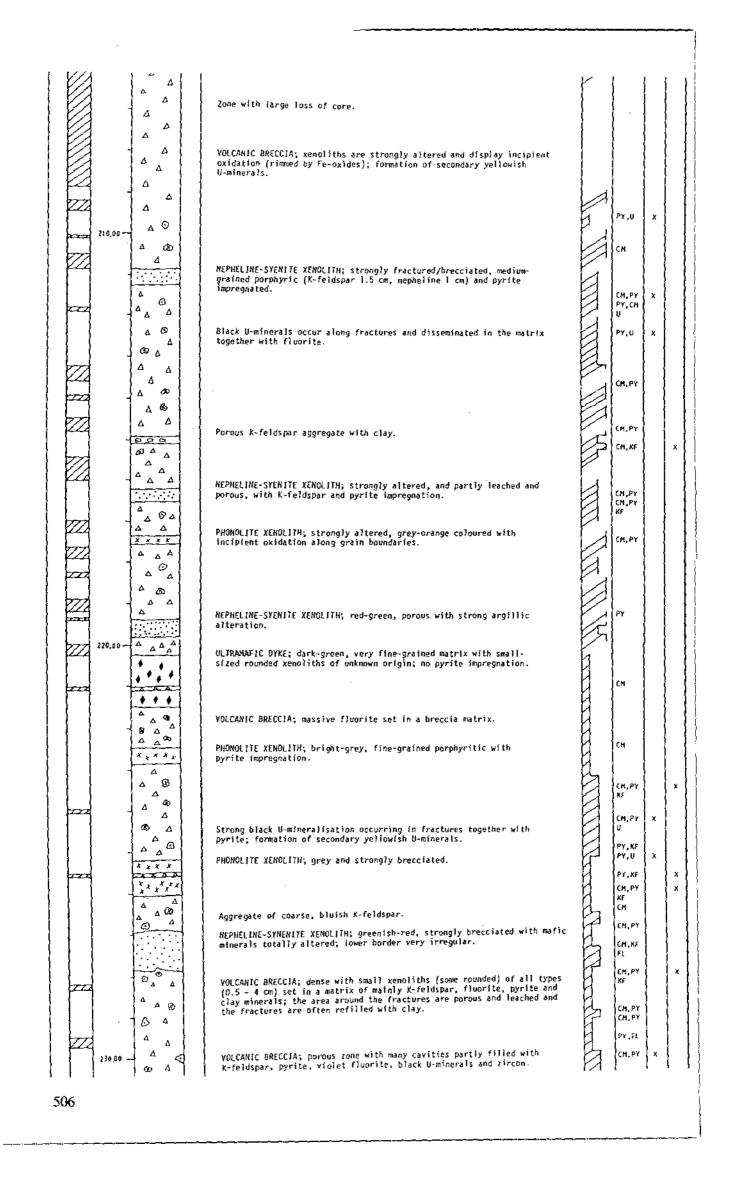






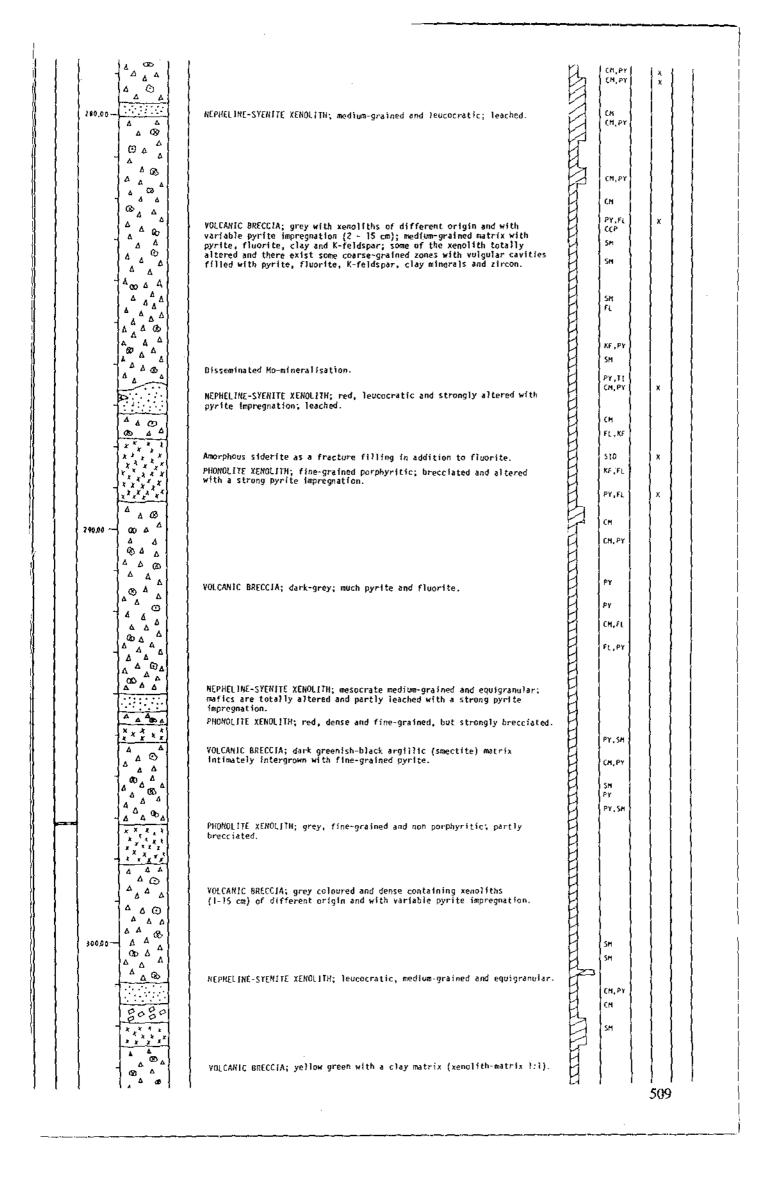






|          |        |                                                                                                                                                                                                                                                                                                                                                          | K     | CM, PY                                                                 |   |        |
|----------|--------|----------------------------------------------------------------------------------------------------------------------------------------------------------------------------------------------------------------------------------------------------------------------------------------------------------------------------------------------------------|-------|------------------------------------------------------------------------|---|--------|
|          |        | Extensive core loss.                                                                                                                                                                                                                                                                                                                                     |       |                                                                        |   |        |
|          |        | NEPHELINE-SYENITE XENOLITH; grey, medium-grained and equigranular with some coarser-grained K-feldspar; many replaced mafic minerals.                                                                                                                                                                                                                    | 1     |                                                                        |   |        |
|          |        | U-mineralisation occurs along fractures and as matrix disseminations<br>together with pyrite.                                                                                                                                                                                                                                                            |       | CM<br>EH.PY<br>KF.FL.P<br>CM<br>CM.PY<br>FL.U                          | × | x      |
|          |        | U-mineralisation around xenoliths.                                                                                                                                                                                                                                                                                                                       |       | PY                                                                     | x | x .    |
|          |        | Disseminated U- and Mo-mineralisation in breccia-matrix and concentrated at xenolith margins.                                                                                                                                                                                                                                                            |       | CM, KF<br>CM, Mo<br>CM, PY                                             | X |        |
| 260,00   |        | NEPHELINE-SYENITE XENOLITH; medium-grained with many mafics; intruded                                                                                                                                                                                                                                                                                    | TH A  | ісм<br>Існ.ру<br>Існ                                                   |   |        |
| -        |        | several times by cm-thick breccia-zones; around these and at both rims,<br>strong leaching and a change of colour from grey-red to red occurs (mafic<br>leached, K-feldspar stable).                                                                                                                                                                     | TITI  | CM,PY<br>KF,FL<br>CM,PY                                                |   |        |
|          |        | PHONOLITE XENOLITH; fine-grained porphyritic with pseudoleucite as phenocrysts.                                                                                                                                                                                                                                                                          | NH NT | СМ., РҮ<br>(СМ                                                         |   |        |
|          |        | U-mineralisation occurs in fractures together with an unidentified red<br>mineral; incipient oxidation is present along grain-boundaries with the<br>formation of secondary yellow U-minerals.                                                                                                                                                           |       | PY,U<br>PY,U<br>CM                                                     | x |        |
|          |        | NEPHELINE-SYENITE XENOLITH; reddish-grey, with strong pyrite impregnation.                                                                                                                                                                                                                                                                               | Prov  | CM                                                                     |   |        |
|          |        | VOLCANIC BRECCIA; fine- to medium-grained with a matrix consisting<br>mainly K-feldspar, pyrite and clay; all types of xenolith occur (1-15 cm),<br>mostly angular but some small ones slightly rounded; several K-feldspar<br>enrichments along fractures; phonolite and xenoliths occur with and<br>without large pseudoleucites; Ti-minerals present. |       | PY,KF<br>CM<br>PY,KF<br>CM,PY<br>FL,KF<br>CM,PY<br>FL                  |   | ×      |
| 250,00 - |        |                                                                                                                                                                                                                                                                                                                                                          |       | CM, PY<br>FL<br>PY, KF<br>CM, PY<br>FL<br>CM<br>CM, PY<br>FL, TI<br>KF |   | x<br>x |
|          |        |                                                                                                                                                                                                                                                                                                                                                          |       | CH, PY<br>KF, FL<br>CH, PY<br>CH, PY<br>TI<br>CM, PY<br>CM             |   | X      |
|          |        | NEPHELINE-SYENITE XENOLITH; leucocratic, red-grey and medium-grained.                                                                                                                                                                                                                                                                                    |       | CN<br>CM<br>CM                                                         |   |        |
| ł        | (∧ ବେ∖ | 1                                                                                                                                                                                                                                                                                                                                                        |       |                                                                        | • | 07     |

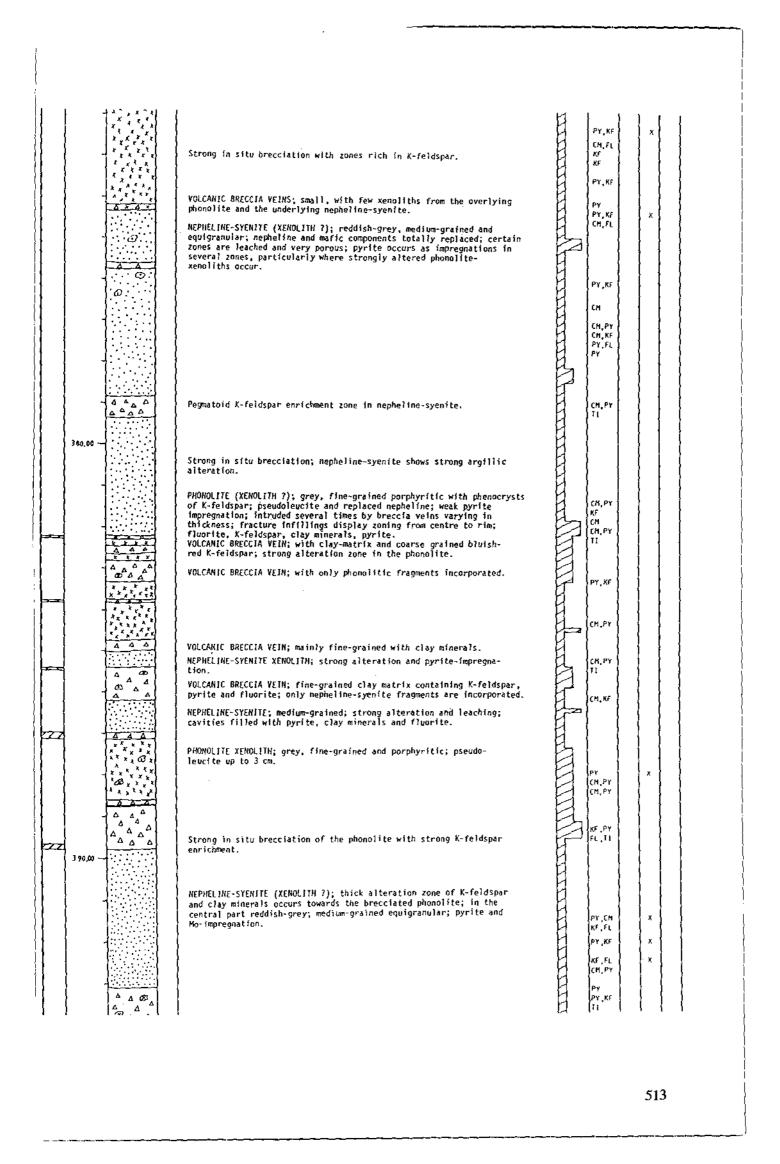
|         |                                                                                                                        |                                                                                                                                                                                                                   | CM<br>CM, PY<br>FL, KF                                       |   |
|---------|------------------------------------------------------------------------------------------------------------------------|-------------------------------------------------------------------------------------------------------------------------------------------------------------------------------------------------------------------|--------------------------------------------------------------|---|
| 222     | $\begin{array}{c c} x & x & x \\ \hline \Delta & \Delta \\ \hline \Delta & \Delta \\ \hline \Delta & A \\ \end{array}$ | NOLITE XENOLITH; fine-grained matrix containing nepheline and K-feldspar<br>nocrysts partly totally altered to clay; impregnated by fluorite.                                                                     | CH<br>CH,PY<br>FL,XF<br>CH,FL<br>CH,FL<br>CH,FL              |   |
|         | A A A NEPI                                                                                                             | (ELINE-SYENITE XENOLITH: red, medium-grained, porous, strongly altered Tactally rims) and infiltrated with clay and fluorite along fractures.                                                                     | CH<br>CH<br>CH<br>CH<br>CH<br>KF, PY<br>CM<br>CM<br>CM       | ł |
| 260.00- | A on K-fe                                                                                                              | CANIC BRECCIA; predominantly reddish-coloured with a dense matrix of<br>eldspar, pyrite, and some clay; non porous; xenoliths of different '<br>in occur with variable pyrite impregnation.                       |                                                              |   |
|         |                                                                                                                        | ANIC BRECCIA; grey (dark) and dense with a strong impregnation of<br>te and chalcopyrite (nearly massive sulphide type) but xenolith still<br>ble in matrix.                                                      | CH<br>CH,PY<br>PY,CCI                                        |   |
|         | A CD PHON                                                                                                              | OULTE XEMOLITH; dark-grey, several times intruded by small (5 cm)<br>icia zones; fine-grained porphyritic (K-feldspar-nepheline, 5 mm) with<br>ong pyrite impregnation.                                           | СМ<br>СМ<br>РҮ,ССІ<br>ТІ<br>РҮ,ССІ<br>РҮ,ССІ<br>РҮ,ССІ<br>СМ | p |
|         |                                                                                                                        | OLITE XENOLITH; grey, dense and nearly non-porphyritic.<br>IELINE-SYENITE XENOLITH; medium-grained, equigranular and dense<br>strongly disseminated U-mineralisation.                                             | CH, TI<br>PY<br>ICH, KF<br>(CH, PY                           |   |
|         |                                                                                                                        |                                                                                                                                                                                                                   | (KF<br> CM,PY<br> KF<br> CH                                  |   |
|         |                                                                                                                        | ELINE-SYENITE XENOLITH; strong U-mineralisation.<br>ELINE-SYENITE XENOLITH; red-white spotted phonolitic xenolith,<br>mineralised.                                                                                | CM<br>CM<br>CM                                               |   |
|         |                                                                                                                        | DLITE XENOLITH; strongly brecchated, grey and fine-grained                                                                                                                                                        | сн.кғ<br>а (                                                 |   |
|         | x x x x y porpl<br>x x x x x and b                                                                                     | yritic (K-feldspar ~1.5 cm; nepheline ~1 cm); strong pyrite<br>J-mineralisation, also along fractures.                                                                                                            | 1 (CM, PY<br>CM, PY<br>KF<br>CH, KF                          |   |
|         | prede                                                                                                                  | ELINE-SYENITE XENOLITH; red, fine-grained with K-feldspar<br>ominant; strong U-mineralisation.                                                                                                                    | CH, PY                                                       |   |
| 270,00  | 4 ¥ΟLC/<br>4<br>Δ Φ stroi                                                                                              | WIC BRECCIA; coarse-grained, pegmatitic with K-feldspar, pyrite,<br>Dine, fluorite and xenoliths; many open pores/cavities; xenoliths<br>ngly altered with abundant fluorite up to 3 cm; strong<br>neralisation.  | 2 KF,FL<br>FL,PY<br>2 CM,KF                                  |   |
|         |                                                                                                                        |                                                                                                                                                                                                                   | CH, FL                                                       |   |
|         | vi.tilohan                                                                                                             | OLITE XENOLITH; grey, with large X-feldspars and replaced nepheline<br>ocrysts; major minerals are fluorite, clay, pyrite and K-feldspar<br>g fractures is a red staining; porous and strong pyrite impregnation. | CM,PY                                                        |   |
|         |                                                                                                                        | OLITE XENOLITH; grey, very fine-grained, non-porphyritic with a strong te impregnation.                                                                                                                           | CM.PY                                                        |   |
|         | idia                                                                                                                   | AWAFIC DYKE; green-yellow, fine-grained with unidentified red<br>morphic phenocrysts up to 1 cm; rims are totally altered to clay<br>ough the centre better preserved (fresh biotite)?; within the dyke           | CH, PY                                                       |   |
|         | 4                                                                                                                      | I breccia zones occur which are very argillic and contain pyrite;<br>dyke itself is free of pyrite.                                                                                                               | CM, PY                                                       |   |
|         |                                                                                                                        | CANIC BRECCIA; strong pyrite mineralisation in breccia matrix.                                                                                                                                                    | СМ, РҮ<br>СМ, РҮ<br>СМ, Р                                    | γ |
|         |                                                                                                                        | RAMAFIC DYKE; totally altered to clay; free of pyrite.                                                                                                                                                            | FL<br>CM, P                                                  |   |



| $ \begin{array}{cccccccccccccccccccccccccccccccccccc$                                                                                                                                                                                                               |                                                                                                                                                                                                                                                                                                                                              | CM, PY                      |  |
|---------------------------------------------------------------------------------------------------------------------------------------------------------------------------------------------------------------------------------------------------------------------|----------------------------------------------------------------------------------------------------------------------------------------------------------------------------------------------------------------------------------------------------------------------------------------------------------------------------------------------|-----------------------------|--|
|                                                                                                                                                                                                                                                                     | NEPHELINE-SYENITE XENOLITH; leucocratic; mafics replaced by pyrite<br>and clay; nepheline is pseudomorphous and K-feldspar is partly altered.                                                                                                                                                                                                |                             |  |
|                                                                                                                                                                                                                                                                     | VOLCANIC BRECCIA; zones of strong argillic alteration.                                                                                                                                                                                                                                                                                       | РҮ, FL<br>ХК , ВА<br>СМ     |  |
| $\begin{array}{c} \begin{array}{c} \begin{array}{c} \begin{array}{c} \begin{array}{c} \begin{array}{c} \begin{array}{c} \end{array}{} \end{array}{} \end{array}{} \end{array}{} \end{array}{} \end{array}{} \end{array}{} \end{array}{} \end{array}{} \end{array}{$ |                                                                                                                                                                                                                                                                                                                                              |                             |  |
|                                                                                                                                                                                                                                                                     | NEPHELINE-SYENITE XENOLITH; grey, medium-grained, equigranular with pyrite-impregnation; amorphous siderite occurs in fractures.                                                                                                                                                                                                             | CM, SID                     |  |
| $ \begin{array}{c} \Delta & \Delta & \Delta & \Delta \\ \Delta & \Delta & \Delta & \Delta \\ \hline                                  $                                                                                                                              | PHONOLITE XENOLITH; grey, fine-grained and non-porphyritic; interupted<br>by a zone comprising only clay and idiomorphic violet fluorite.                                                                                                                                                                                                    | PY,KF<br>CH, S10            |  |
| $ \begin{array}{cccccccccccccccccccccccccccccccccccc$                                                                                                                                                                                                               | VOLCANIC BRECCIA; xenolith size is very heterogeneous and most are<br>strongly altered and porous; argililc zones exist with strong pyrite<br>impregnation; several thick fractures (pyrite, fluorite, clay,<br>K-feldspar) occur with cm-wide leaching zones around; several cases of<br>medium- to coarse-grained K-feldspar enrichment.   | CN<br>CN,PY<br>XF           |  |
| $ \begin{array}{c}                                     $                                                                                                                                                                                                            |                                                                                                                                                                                                                                                                                                                                              | CH, TI<br>PY, KF<br>FL, S10 |  |
| $ \begin{array}{c} \begin{array}{c} \begin{array}{c} \begin{array}{c} \begin{array}{c} \begin{array}{c} \begin{array}{c} \begin{array}{c}$                                                                                                                          | PHONOLITE XEMOLITH; grey, fine-grained and non-porphyritic; lower half<br>strongly affected by brecclation.                                                                                                                                                                                                                                  | КЕ.РҮ<br>РҮ.КЕ<br>КЕ.РҮ     |  |
|                                                                                                                                                                                                                                                                     | NEPHELINE-SYENITE XENOLITH; bright red, medium-grained and equigranular;<br>few mafics (pseudomorphically replaced).<br>NEPHELINE-SYENITE XENOLITH; red-yellow, medium-grained and equigranular;<br>few mafics; leaching has occurred at the rims and along fractures;<br>pyrite impregnation is present in the middle; intruded by breccia. |                             |  |
|                                                                                                                                                                                                                                                                     |                                                                                                                                                                                                                                                                                                                                              |                             |  |
|                                                                                                                                                                                                                                                                     | VOLCANIC BRECCIA; strongly altered and green-yellow in colour except for<br>a few visible xenoliths; medium-grained matrix; K-feldspar is totally<br>altered to clay minerals.                                                                                                                                                               | PY, KF                      |  |
|                                                                                                                                                                                                                                                                     |                                                                                                                                                                                                                                                                                                                                              | PY,FL                       |  |

|       | PHONOLITE XENOLITH; grey, fine-grained and non-porphyritic with pyrite                                                                                                                                                                                                                                                                                                   |        | PY,FL                      |   |  |
|-------|--------------------------------------------------------------------------------------------------------------------------------------------------------------------------------------------------------------------------------------------------------------------------------------------------------------------------------------------------------------------------|--------|----------------------------|---|--|
|       | impregnation; exists has a xenolith of porphyritic phonolite with a<br>distinct contact; not brecciated.<br>PHONOLITE XENOLITH; bright grey and fine- to medium-grained porphyritic;<br>K-feldspar and nepheline phenocrysts (0.5 cm) both altered to clay;<br>sharp contact with the dyke; not brecciated.                                                              |        | СМ                         |   |  |
|       | ULTRAMAFIC DYKE; yellow-green at the rims and dark black-green in the re-<br>latively well-preserved central part; in the fine-grained matrix blotite,<br>K-feldspar and pyroxene are present as crystals up to 3 mm; in the middle<br>of the dyke are well-preserved nepheline-syenite xenoliths up to 1.5 cm.                                                          | harrie | PY,KF                      |   |  |
|       | NEPHELINE-SYENITE XENOLITH; grey-rose-yellow, medium-grained and equi-                                                                                                                                                                                                                                                                                                   |        | CM.520                     |   |  |
|       | granular; K-feldspar (pink) is partly altered; nepheline is altered to<br>clay (white, yellow, grey); often the preserved core mafics are all<br>altered to green-yellow clay and pyrite impregnated; between 332.80 -<br>333.56 the nepheline is darker; more black fine-grained minerals and<br>large patches of dark black pseudomorphoses after pyroxene also occur. |        | KF.PY                      |   |  |
|       |                                                                                                                                                                                                                                                                                                                                                                          |        | кғ<br>см,рү<br>кғ<br>см,рү |   |  |
|       | Around the fractures is evidence of leaching and K-feldspar enrichment.                                                                                                                                                                                                                                                                                                  |        | CM<br>PY<br>PY,KF<br>PY,KF |   |  |
|       | YOLCANIC BRECCIA; breccia vein with fine-grained phonolitic matrix.                                                                                                                                                                                                                                                                                                      |        | PY, KF                     |   |  |
|       | Two leucosomes (5 cm, 2 cm thick); mainly K-feldspar with xenoliths<br>(1.5 cm).<br>Leucosomes as above.                                                                                                                                                                                                                                                                 |        |                            |   |  |
|       |                                                                                                                                                                                                                                                                                                                                                                          |        | PY,KF                      |   |  |
|       | PHONOLITIC DYKE; with sharp contacts and chilled margins; no xenoliths.                                                                                                                                                                                                                                                                                                  |        | CH, KF                     |   |  |
|       |                                                                                                                                                                                                                                                                                                                                                                          |        | см,рү<br>см                | x |  |
|       | VOLCANIC BRECCIA; displaying incipient oxidation along grain boundaries<br>and around xenoliths.                                                                                                                                                                                                                                                                         | That   | CM<br>KF                   |   |  |
| i0.n0 |                                                                                                                                                                                                                                                                                                                                                                          |        |                            |   |  |

|    | 350,00                                                                                                                                                                                                                                                                                                                                                                                                                                                                                                                                                                                                                                                                                                                                                                                                                                                                                                                                                                                                                                                                                                                                                                                                                                                                                                                                                                                                                                                                                                                                                                                                                                                                                                                                                                                                                                                                                                                                                                                                                                                                                                                                                                                                                                                                                                                                                                                                                                                                                                                                                                                                                                                                                                                                                                                                                                                                                                                                                                                                                                                                                                                                                                                                                                                                                                                                                                                                                                                                                                                                                                                                                                                                                                                                                                                                                                                                                                                                                                                                                                                                                                                                                                                                                                                        | PHONOLITE XENOLITH: reddish-grey, fine-grained and porphyritic;<br>reaction rim comprising clay minerals; pyrite and K-feldspar.                                                                                                                                                                                                                                                                                                   |           |                                                        |  |
|----|---------------------------------------------------------------------------------------------------------------------------------------------------------------------------------------------------------------------------------------------------------------------------------------------------------------------------------------------------------------------------------------------------------------------------------------------------------------------------------------------------------------------------------------------------------------------------------------------------------------------------------------------------------------------------------------------------------------------------------------------------------------------------------------------------------------------------------------------------------------------------------------------------------------------------------------------------------------------------------------------------------------------------------------------------------------------------------------------------------------------------------------------------------------------------------------------------------------------------------------------------------------------------------------------------------------------------------------------------------------------------------------------------------------------------------------------------------------------------------------------------------------------------------------------------------------------------------------------------------------------------------------------------------------------------------------------------------------------------------------------------------------------------------------------------------------------------------------------------------------------------------------------------------------------------------------------------------------------------------------------------------------------------------------------------------------------------------------------------------------------------------------------------------------------------------------------------------------------------------------------------------------------------------------------------------------------------------------------------------------------------------------------------------------------------------------------------------------------------------------------------------------------------------------------------------------------------------------------------------------------------------------------------------------------------------------------------------------------------------------------------------------------------------------------------------------------------------------------------------------------------------------------------------------------------------------------------------------------------------------------------------------------------------------------------------------------------------------------------------------------------------------------------------------------------------------------------------------------------------------------------------------------------------------------------------------------------------------------------------------------------------------------------------------------------------------------------------------------------------------------------------------------------------------------------------------------------------------------------------------------------------------------------------------------------------------------------------------------------------------------------------------------------------------------------------------------------------------------------------------------------------------------------------------------------------------------------------------------------------------------------------------------------------------------------------------------------------------------------------------------------------------------------------------------------------------------------------------------------------------------------------------|------------------------------------------------------------------------------------------------------------------------------------------------------------------------------------------------------------------------------------------------------------------------------------------------------------------------------------------------------------------------------------------------------------------------------------|-----------|--------------------------------------------------------|--|
|    | $\begin{array}{c} \mathbf{A} \\ \mathbf{A} \\ \mathbf{A} \\ \mathbf{X} \\ $ | VOLCANIC BRECCIA VEIN; xempliths from the overlying nepheline-syenite and<br>the underlying phonolite; matrix of bluish and reddish large K-feldspar<br>with pyrite, fluorite and clay minerals; the breccia vein followed a<br>small phonolitic dyke that intruded the nepheline-syenite.                                                                                                                                         |           | CH, PY<br>CH<br>PY, KF<br>PY, KF                       |  |
| W. | x x x x x x x x x x x x x x x x x x x                                                                                                                                                                                                                                                                                                                                                                                                                                                                                                                                                                                                                                                                                                                                                                                                                                                                                                                                                                                                                                                                                                                                                                                                                                                                                                                                                                                                                                                                                                                                                                                                                                                                                                                                                                                                                                                                                                                                                                                                                                                                                                                                                                                                                                                                                                                                                                                                                                                                                                                                                                                                                                                                                                                                                                                                                                                                                                                                                                                                                                                                                                                                                                                                                                                                                                                                                                                                                                                                                                                                                                                                                                                                                                                                                                                                                                                                                                                                                                                                                                                                                                                                                                                                                         | PHONOLITE (XENOLITH ?); grey, fine-grained and slightly porphyritic with<br>K-feldspar and replaced nepheline phenocrysts; pseudomorphosed mafic<br>minerals occur as minor components; inhomogeneous moderate to strong<br>pyrite impregnation; intruded several times by small sized breccia veins<br>(1 - 5 cm) which produced an alteration zone made out of K-feldspar; clay<br>minerals and minor pyrite and fluorite occur. |           | РТ., КГ<br>СМ, КГ<br>СМ<br>РҮ, КГ                      |  |
|    | $\begin{array}{c} a \\ x \\ x \\ z \\ \lambda \\ \lambda \\ z \\ x \\ x \\ \lambda \\ x \\ x \\ \lambda \\ x \\ x \\ \lambda \\ x \\ x$                                                                                                                                                                                                                                                                                                                                                                                                                                                                                                                                                                                                                                                                                                                                                                                                                                                                                                                                                                                                                                                                                                                                                                                                                                                                                                                                                                                                                                                                                                                                                                                                                                                                                                                                                                                                                                                                                                                                                                                                                                                                                                                                                                                                                                                                                                                                                                                                                                                                                                                                                                                                                                                                                                                                                                                                                                                                                                                                                                                                                                                                                                                                                                                                                                                                                                                                                                                                                                                                                                                                                                                                                                                                                                                                                                                                                                                                                                                                                                                                                                                                                                                       | Strong in situ brecciation of the phonolite matrix between the fragments,<br>mainly K-feldspar and pyrite.                                                                                                                                                                                                                                                                                                                         | TIT       | РҮ,СН<br>СН                                            |  |
|    | $360,00 \rightarrow \begin{array}{c} x & x & x \\ x & x & x \\ z & x & x \\ z & x & x \\ x & x & x \\ x & x & x \\ x & x &$                                                                                                                                                                                                                                                                                                                                                                                                                                                                                                                                                                                                                                                                                                                                                                                                                                                                                                                                                                                                                                                                                                                                                                                                                                                                                                                                                                                                                                                                                                                                                                                                                                                                                                                                                                                                                                                                                                                                                                                                                                                                                                                                                                                                                                                                                                                                                                                                                                                                                                                                                                                                                                                                                                                                                                                                                                                                                                                                                                                                                                                                                                                                                                                                                                                                                                                                                                                                                                                                                                                                                                                                                                                                                                                                                                                                                                                                                                                                                                                                                                                                                                                                   | Pegmatoid K-feldspar enrichment in the phonolite.                                                                                                                                                                                                                                                                                                                                                                                  |           | CM, PY<br>KF<br>CM, PY<br>KF                           |  |
|    | x x x<br>x x x x                                                                                                                                                                                                                                                                                                                                                                                                                                                                                                                                                                                                                                                                                                                                                                                                                                                                                                                                                                                                                                                                                                                                                                                                                                                                                                                                                                                                                                                                                                                                                                                                                                                                                                                                                                                                                                                                                                                                                                                                                                                                                                                                                                                                                                                                                                                                                                                                                                                                                                                                                                                                                                                                                                                                                                                                                                                                                                                                                                                                                                                                                                                                                                                                                                                                                                                                                                                                                                                                                                                                                                                                                                                                                              | Strong pyrite impregnation in the phonolite; along fractures occur<br>K-feldspar enrichments.                                                                                                                                                                                                                                                                                                                                      |           | CM, PY<br>- CM, PY<br>- KF<br>- KF<br>- KF , PY        |  |
|    | * x x x x x x x x x x x x x x x x x x x                                                                                                                                                                                                                                                                                                                                                                                                                                                                                                                                                                                                                                                                                                                                                                                                                                                                                                                                                                                                                                                                                                                                                                                                                                                                                                                                                                                                                                                                                                                                                                                                                                                                                                                                                                                                                                                                                                                                                                                                                                                                                                                                                                                                                                                                                                                                                                                                                                                                                                                                                                                                                                                                                                                                                                                                                                                                                                                                                                                                                                                                                                                                                                                                                                                                                                                                                                                                                                                                                                                                                                                                                                                                                                                                                                                                                                                                                                                                                                                                                                                                                                                                                                                                                       | VOLCANIC BRECCIA YEIN; large bluish K-feldspar, fluorite, pyrite and clay.                                                                                                                                                                                                                                                                                                                                                         |           | PY,KF                                                  |  |
|    |                                                                                                                                                                                                                                                                                                                                                                                                                                                                                                                                                                                                                                                                                                                                                                                                                                                                                                                                                                                                                                                                                                                                                                                                                                                                                                                                                                                                                                                                                                                                                                                                                                                                                                                                                                                                                                                                                                                                                                                                                                                                                                                                                                                                                                                                                                                                                                                                                                                                                                                                                                                                                                                                                                                                                                                                                                                                                                                                                                                                                                                                                                                                                                                                                                                                                                                                                                                                                                                                                                                                                                                                                                                                                                                                                                                                                                                                                                                                                                                                                                                                                                                                                                                                                                                               | Pegmatoid K-feldspar enrichment, in intersticles fluorite and pyrite.                                                                                                                                                                                                                                                                                                                                                              | Turner of | PY<br>CM, PY<br>CM, PY<br>PY, KF<br>CM<br>PY, KF<br>CH |  |
|    | $370.00 \qquad \begin{array}{c} x & y & x & y \\ y & x & x & y \\ x & x & x & x \\ x & x & x & x \\ \hline x & x & x & x \\ \hline x & x & x & x \\ \hline x & x & x & x \\ \hline x & x & x & x \\ x & x & x & x \\ x & x &$                                                                                                                                                                                                                                                                                                                                                                                                                                                                                                                                                                                                                                                                                                                                                                                                                                                                                                                                                                                                                                                                                                                                                                                                                                                                                                                                                                                                                                                                                                                                                                                                                                                                                                                                                                                                                                                                                                                                                                                                                                                                                                                                                                                                                                                                                                                                                                                                                                                                                                                                                                                                                                                                                                                                                                                                                                                                                                                                                                                                                                                                                                                                                                                                                                                                                                                                                                                                                                                                                                                                                                                                                                                                                                                                                                                                                                                                                                                                                                                                                                 | VOLCANIC BRECCIA VEINS; fine-grained clay matrix and K-feldspar phenocrysts.                                                                                                                                                                                                                                                                                                                                                       |           | (M.PY<br>KF,FL                                         |  |



|                                                                                                                                                                                                                                                                                                                                                                                                                                                                                                                                                                                                                                                                                                                                                                                                                                                                                                                                                                                                                                                                                                                                                                                                                                                                                                                                                                                                                                                                                                                                                                                                                                                                                                                                                                                                                                                                                                                                                                                                                                                                                                                                                                                                                                                                                                                                                                                                                                                                                                                                                                                                                                                                                                                                                                                                                                                                                                                                                                                                                                                                                                                                                                                                                                                                                                                                                                                                                                                                                                                                                                                                                                                                                                                                                                                                                                                                                                                                                                                                                                                                                                                                                                                                                                                                                                                                                | fluorite, pyrite; nepheline-syenitic xenoliths predominate; all the<br>xenoliths are strongly altered and impregnated with pyrite, fluorite<br>and K-feldspar.                                                                                                                    | CM<br>CH<br>TI<br>PY<br>KF | r.FL                                         |       |
|------------------------------------------------------------------------------------------------------------------------------------------------------------------------------------------------------------------------------------------------------------------------------------------------------------------------------------------------------------------------------------------------------------------------------------------------------------------------------------------------------------------------------------------------------------------------------------------------------------------------------------------------------------------------------------------------------------------------------------------------------------------------------------------------------------------------------------------------------------------------------------------------------------------------------------------------------------------------------------------------------------------------------------------------------------------------------------------------------------------------------------------------------------------------------------------------------------------------------------------------------------------------------------------------------------------------------------------------------------------------------------------------------------------------------------------------------------------------------------------------------------------------------------------------------------------------------------------------------------------------------------------------------------------------------------------------------------------------------------------------------------------------------------------------------------------------------------------------------------------------------------------------------------------------------------------------------------------------------------------------------------------------------------------------------------------------------------------------------------------------------------------------------------------------------------------------------------------------------------------------------------------------------------------------------------------------------------------------------------------------------------------------------------------------------------------------------------------------------------------------------------------------------------------------------------------------------------------------------------------------------------------------------------------------------------------------------------------------------------------------------------------------------------------------------------------------------------------------------------------------------------------------------------------------------------------------------------------------------------------------------------------------------------------------------------------------------------------------------------------------------------------------------------------------------------------------------------------------------------------------------------------------------------------------------------------------------------------------------------------------------------------------------------------------------------------------------------------------------------------------------------------------------------------------------------------------------------------------------------------------------------------------------------------------------------------------------------------------------------------------------------------------------------------------------------------------------------------------------------------------------------------------------------------------------------------------------------------------------------------------------------------------------------------------------------------------------------------------------------------------------------------------------------------------------------------------------------------------------------------------------------------------------------------------------------------------------------------------|-----------------------------------------------------------------------------------------------------------------------------------------------------------------------------------------------------------------------------------------------------------------------------------|----------------------------|----------------------------------------------|-------|
|                                                                                                                                                                                                                                                                                                                                                                                                                                                                                                                                                                                                                                                                                                                                                                                                                                                                                                                                                                                                                                                                                                                                                                                                                                                                                                                                                                                                                                                                                                                                                                                                                                                                                                                                                                                                                                                                                                                                                                                                                                                                                                                                                                                                                                                                                                                                                                                                                                                                                                                                                                                                                                                                                                                                                                                                                                                                                                                                                                                                                                                                                                                                                                                                                                                                                                                                                                                                                                                                                                                                                                                                                                                                                                                                                                                                                                                                                                                                                                                                                                                                                                                                                                                                                                                                                                                                                | LEUCOCRATIC DYKE (XENOLITH ?); grey, medium-grained with a trachytic<br>texture; K-feldspars show orientation; moderate pyrite impregnation.<br>NEPHELINE-SYENITE (XEHOLITH ?); red-grey, medium-grained and<br>equigranular; strong alteration and impregnation with K-feldspar. |                            |                                              |       |
|                                                                                                                                                                                                                                                                                                                                                                                                                                                                                                                                                                                                                                                                                                                                                                                                                                                                                                                                                                                                                                                                                                                                                                                                                                                                                                                                                                                                                                                                                                                                                                                                                                                                                                                                                                                                                                                                                                                                                                                                                                                                                                                                                                                                                                                                                                                                                                                                                                                                                                                                                                                                                                                                                                                                                                                                                                                                                                                                                                                                                                                                                                                                                                                                                                                                                                                                                                                                                                                                                                                                                                                                                                                                                                                                                                                                                                                                                                                                                                                                                                                                                                                                                                                                                                                                                                                                                | VOLCANIC BRECCIA; containing both nepheline-syenitic and phonolitic xenoliths; matrix rich in K-feldspar.                                                                                                                                                                         |                            |                                              |       |
| A K K K K K<br>K K K K K K<br>K K K K K K<br>K K K K                                                                                                                                                                                                                                                                                                                                                                                                                                                                                                                                                                                                                                                                                                                                                                                                                                                                                                                                                                                                                                                                                                                                                                                                                                                                                                                                                                                                                                                                                                                                                                                                                                                                                                                                                                                                                                                                                                                                                                                                                                                                                                                                                                                                                                                                                                                                                                                                                                                                                                                                                                                                                                                                                                                                                                                                                                                                                                                                                                                                                                                                                                                                                                                                                                                                                                                                                                                                                                                                                                                                                                                                                                                                                                                                                                                                                                                                                                                                                                                                                                                                                                                                                                                                                                                                                           | PHONOLITE XENOLITH; grey although red in zones with strong K-feld-<br>spar infiltration; fine-grained slightly porphyritic; porous and<br>leached; pyrite impregnated; efflorscence of yellow-green, secondary<br>U-minerals.                                                     |                            |                                              | x     |
|                                                                                                                                                                                                                                                                                                                                                                                                                                                                                                                                                                                                                                                                                                                                                                                                                                                                                                                                                                                                                                                                                                                                                                                                                                                                                                                                                                                                                                                                                                                                                                                                                                                                                                                                                                                                                                                                                                                                                                                                                                                                                                                                                                                                                                                                                                                                                                                                                                                                                                                                                                                                                                                                                                                                                                                                                                                                                                                                                                                                                                                                                                                                                                                                                                                                                                                                                                                                                                                                                                                                                                                                                                                                                                                                                                                                                                                                                                                                                                                                                                                                                                                                                                                                                                                                                                                                                | NEPHELINE-SYENITE XENOLITH; reddish-grey medium-grained and equigranular;<br>moderate alteration, particularly K-feldspar alteration.                                                                                                                                             | A NE                       | ,сн                                          |       |
| $\begin{array}{c} \Delta & \Delta & \alpha \\ \sigma & \Delta & \Delta \\ \Delta & \Delta & \Delta \\ \Delta & \alpha \\ \sigma & \alpha \\ \sigma & \alpha \end{array}$                                                                                                                                                                                                                                                                                                                                                                                                                                                                                                                                                                                                                                                                                                                                                                                                                                                                                                                                                                                                                                                                                                                                                                                                                                                                                                                                                                                                                                                                                                                                                                                                                                                                                                                                                                                                                                                                                                                                                                                                                                                                                                                                                                                                                                                                                                                                                                                                                                                                                                                                                                                                                                                                                                                                                                                                                                                                                                                                                                                                                                                                                                                                                                                                                                                                                                                                                                                                                                                                                                                                                                                                                                                                                                                                                                                                                                                                                                                                                                                                                                                                                                                                                                       | VOLCAMIC BRECCIA; mephelime-symmitic and phomolitic xemoliths; porous;<br>argillic matrix; some coarse K-feldspar, pyrite and fluorite.                                                                                                                                           | 1   PI                     | M, KF<br>Y<br>M, KF                          |       |
| $\begin{array}{c} \begin{array}{c} \begin{array}{c} \begin{array}{c} \begin{array}{c} \begin{array}{c} \end{array}{} \\ \end{array} \\ \end{array} \\ \end{array} \\ \begin{array}{c} \end{array} \\ \end{array} \\ \end{array} \\ \begin{array}{c} \end{array} \\ \end{array} \\ \end{array} \\ \end{array} \\ \begin{array}{c} \end{array} \\ \end{array} $                                                                                                                                                                                                                                                                                                                                                                                                                                                                                                                                                                                                                                                                                                                                                                                                                                                                                                                                                                                                                                                                                                                                                                                                                                                                                                                                                                                                                                                                                                                                                                                                                                                                                                                                                                                                                                                                                                                                                                                                                                                                                                                                                                                                                                                                                                                                                                                                                                                                                                                                                                                                                                                                                                                        | PHONOLITE XENOLITH.<br>VOLCANIC BRECCIA; 1 - 2 cm large idiomorphic K-feldspar crystals with<br>interstitial pyrite and clay; in cavities pyrite, clay, and some<br>fluorite; small xenoliths.                                                                                    |                            | Y,FL<br>F,PY                                 |       |
|                                                                                                                                                                                                                                                                                                                                                                                                                                                                                                                                                                                                                                                                                                                                                                                                                                                                                                                                                                                                                                                                                                                                                                                                                                                                                                                                                                                                                                                                                                                                                                                                                                                                                                                                                                                                                                                                                                                                                                                                                                                                                                                                                                                                                                                                                                                                                                                                                                                                                                                                                                                                                                                                                                                                                                                                                                                                                                                                                                                                                                                                                                                                                                                                                                                                                                                                                                                                                                                                                                                                                                                                                                                                                                                                                                                                                                                                                                                                                                                                                                                                                                                                                                                                                                                                                                                                                | NEPHELINE-SYENITE XENOLITH; red due to K-feldspar infiltration.                                                                                                                                                                                                                   | 1 1                        | M<br>F,PY<br>M,PY                            |       |
| $\begin{array}{c} A &  &  \\ \hline \\ & & \swarrow & X \\ \hline \\ & & & X \\ \hline \\ \\ \\ & & & X \\ \hline \\ \\ \\ \\ & & X \\ \hline \\ \\ \\ \\ & & X \\ \hline \\ \\ \\ \\ \\ \\ \\ \\ \\ \\ \\ \\ \\ \\ \\ \\ \\$                                                                                                                                                                                                                                                                                                                                                                                                                                                                                                                                                                                                                                                                                                                                                                                                                                                                                                                                                                                                                                                                                                                                                                                                                                                                                                                                                                                                                                                                                                                                                                                                                                                                                          | PHONOLITE XENOLITH.<br>VOLCANIC BRECCIA; mainly nepheline-symplex enoliths which display strong                                                                                                                                                                                   |                            |                                              |       |
|                                                                                                                                                                                                                                                                                                                                                                                                                                                                                                                                                                                                                                                                                                                                                                                                                                                                                                                                                                                                                                                                                                                                                                                                                                                                                                                                                                                                                                                                                                                                                                                                                                                                                                                                                                                                                                                                                                                                                                                                                                                                                                                                                                                                                                                                                                                                                                                                                                                                                                                                                                                                                                                                                                                                                                                                                                                                                                                                                                                                                                                                                                                                                                                                                                                                                                                                                                                                                                                                                                                                                                                                                                                                                                                                                                                                                                                                                                                                                                                                                                                                                                                                                                                                                                                                                                                                                | argillic alteration; K-feldspar infiltration and pyrite impregnation;<br>breccia matrix mainly composed of fine-grained clay, K-feldspar,<br>fluorite and pyrite.                                                                                                                 | 11                         | M. KF                                        |       |
| $ \begin{array}{c} \Delta & \Delta & \Delta \\ 410, 00 \\  & \Delta & \Delta & \Delta \\ \Delta & \Delta & \Delta \\  & \Delta & A & \Delta \\  & \Delta & A & A \\  & A & A $ | NEPHELIKE-SYENITE XENOLITH; medium-grained and equigranular;                                                                                                                                                                                                                      | 3                          | M,PY                                         | {     |
|                                                                                                                                                                                                                                                                                                                                                                                                                                                                                                                                                                                                                                                                                                                                                                                                                                                                                                                                                                                                                                                                                                                                                                                                                                                                                                                                                                                                                                                                                                                                                                                                                                                                                                                                                                                                                                                                                                                                                                                                                                                                                                                                                                                                                                                                                                                                                                                                                                                                                                                                                                                                                                                                                                                                                                                                                                                                                                                                                                                                                                                                                                                                                                                                                                                                                                                                                                                                                                                                                                                                                                                                                                                                                                                                                                                                                                                                                                                                                                                                                                                                                                                                                                                                                                                                                                                                                | strong K-feldspar infiltration.                                                                                                                                                                                                                                                   | 555555                     | M, PY<br>M, FL<br>M, PY<br>CP<br>M, PY<br>CP |       |
| $\begin{array}{c} A \\ A $                                                                                                                                                                                                                                                                                                                                                                                                                                                                                                                                                                                                                                                                                                                                                                                                                                                                                                                                                                                                                                                                                                                                                                                                                                                                                                                                                                                                                                                                                                                                                                                                                                                                                                                                                                                                                                                                                                                                                                                                                                                                                                                                                                                                                                                                                                                                                                                                                                                                                                                                                                                                                                                                                                                                                                                                                                                                                                                                                                                                                                                                                                                                                                                                                                                                                                                                                                                                                                                                                                                                                                                                                                                                                                                                                                                                                                                                                                                                                                                                                                                                                                                                                                                                                                                                             | Pegmatoid K-feldspar zone in nepheline-syenite.                                                                                                                                                                                                                                   |                            | Υ, ΚΕ<br>CP<br>F, FL                         |       |
|                                                                                                                                                                                                                                                                                                                                                                                                                                                                                                                                                                                                                                                                                                                                                                                                                                                                                                                                                                                                                                                                                                                                                                                                                                                                                                                                                                                                                                                                                                                                                                                                                                                                                                                                                                                                                                                                                                                                                                                                                                                                                                                                                                                                                                                                                                                                                                                                                                                                                                                                                                                                                                                                                                                                                                                                                                                                                                                                                                                                                                                                                                                                                                                                                                                                                                                                                                                                                                                                                                                                                                                                                                                                                                                                                                                                                                                                                                                                                                                                                                                                                                                                                                                                                                                                                                                                                | VOLCANIC BRECCIA; grey with much pyrite; coarser components in the matrix display flow texture.                                                                                                                                                                                   |                            | м  <br>М,РҮ  <br>                            |       |
| 416.76 ****                                                                                                                                                                                                                                                                                                                                                                                                                                                                                                                                                                                                                                                                                                                                                                                                                                                                                                                                                                                                                                                                                                                                                                                                                                                                                                                                                                                                                                                                                                                                                                                                                                                                                                                                                                                                                                                                                                                                                                                                                                                                                                                                                                                                                                                                                                                                                                                                                                                                                                                                                                                                                                                                                                                                                                                                                                                                                                                                                                                                                                                                                                                                                                                                                                                                                                                                                                                                                                                                                                                                                                                                                                                                                                                                                                                                                                                                                                                                                                                                                                                                                                                                                                                                                                                                                                                                    | PHONOLITE XENOLITH; grey, fine-grained and porphyritic; porous;<br>pyrite impregnated.<br>END OF HOLE                                                                                                                                                                             |                            | ł                                            | ł     |
| Fe - i                                                                                                                                                                                                                                                                                                                                                                                                                                                                                                                                                                                                                                                                                                                                                                                                                                                                                                                                                                                                                                                                                                                                                                                                                                                                                                                                                                                                                                                                                                                                                                                                                                                                                                                                                                                                                                                                                                                                                                                                                                                                                                                                                                                                                                                                                                                                                                                                                                                                                                                                                                                                                                                                                                                                                                                                                                                                                                                                                                                                                                                                                                                                                                                                                                                                                                                                                                                                                                                                                                                                                                                                                                                                                                                                                                                                                                                                                                                                                                                                                                                                                                                                                                                                                                                                                                                                         | ron KP - K-feldspar CM - clay mineral PY - pyrite                                                                                                                                                                                                                                 | -                          | )x                                           | oxide |
| Mn – 1<br>Mo – 1<br>Ti – 1                                                                                                                                                                                                                                                                                                                                                                                                                                                                                                                                                                                                                                                                                                                                                                                                                                                                                                                                                                                                                                                                                                                                                                                                                                                                                                                                                                                                                                                                                                                                                                                                                                                                                                                                                                                                                                                                                                                                                                                                                                                                                                                                                                                                                                                                                                                                                                                                                                                                                                                                                                                                                                                                                                                                                                                                                                                                                                                                                                                                                                                                                                                                                                                                                                                                                                                                                                                                                                                                                                                                                                                                                                                                                                                                                                                                                                                                                                                                                                                                                                                                                                                                                                                                                                                                                                                     | ron Kr - Ketelaşlar Cin - Edgi mentile CCP - Chalcopy<br>nanganese BA - barite SM - sincetite CCP - Chalcopy<br>nolytidenum SID - siderite ILL - illite GAL - galena<br>litanium ZR - zirconium KAOL - kaolinite PBL - pitchble<br>uranium FL - fluorite<br>ANH - anbydrite       | •                          |                                              |       |
| 514                                                                                                                                                                                                                                                                                                                                                                                                                                                                                                                                                                                                                                                                                                                                                                                                                                                                                                                                                                                                                                                                                                                                                                                                                                                                                                                                                                                                                                                                                                                                                                                                                                                                                                                                                                                                                                                                                                                                                                                                                                                                                                                                                                                                                                                                                                                                                                                                                                                                                                                                                                                                                                                                                                                                                                                                                                                                                                                                                                                                                                                                                                                                                                                                                                                                                                                                                                                                                                                                                                                                                                                                                                                                                                                                                                                                                                                                                                                                                                                                                                                                                                                                                                                                                                                                                                                                            |                                                                                                                                                                                                                                                                                   |                            |                                              |       |